Energy CAP

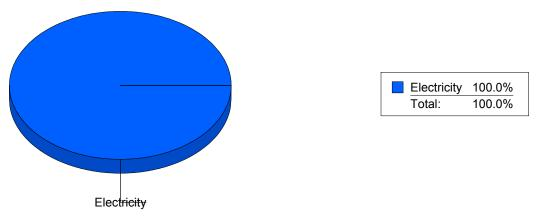
Cost Avoidance Program

Cost Summary Graph

Grouped by Energy Type

Energy Type	Use	Units	Meter Cost	Special Charges	Total Cost	Avg Unit Cost	% of Total Cost
Site: ALAMO ELEMENTA	RY SCH - ALAMO ELEM 2,750 K		CH \$348.57	\$0.00	\$348.57	0.1268	100.00%
	Total	Cost:	\$348.57	\$0.00	\$34	8.57	





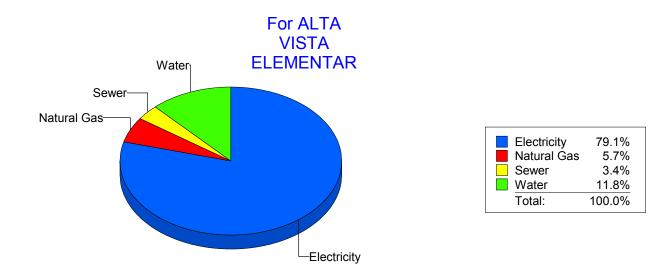
Energy CAP

Cost Avoidance Program

Cost Summary Graph

Grouped by Energy Type

Energy Type	Use	Units	Meter Cost	Special Charges	Total Cost	Avg Unit Cost	% of Total Cost
Site: ALTA VISTA ELEM	IENTAR - ALTA VISTA E		R				
Electricity	37,350	KWH	\$4,917.83	\$0.00	\$4,917.83	0.1317	79.05%
Natural Gas	445	CCF	\$357.07	\$0.00	\$357.07	0.8024	5.74%
Water	281	CCF	\$735.05	\$0.00	\$735.05	2.6158	11.82%
Sewer	104	CCF	\$210.84	\$0.00	\$210.84	2.0273	3.39%
	Το	al Cost:	\$6,220.79	\$0.00	\$6,22	0.79	



Energy CAP

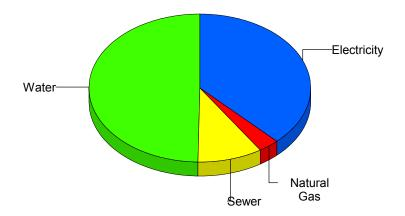
Cost Avoidance Program

Cost Summary Graph

Grouped by Energy Type

Energy Type	Use	Units	Meter Cost	Special Charges	Total Cost	Avg Unit Cost	% of Total Cost
Site: ANDRESS HIGH S	CHOOL - ANDRESS HI	GH SCHOO	L				
Electricity	35,097	KWH	\$4,181.45	\$0.00	\$4,181.45	0.1191	37.80%
Natural Gas	400	CCF	\$333.58	\$0.00	\$333.58	0.8340	3.02%
Water	2,002	CCF	\$5,496.70	\$0.00	\$5,496.70	2.7456	49.69%
Sewer	653	CCF	\$1,049.97	\$0.00	\$1,049.97	1.6079	9.49%
	То	al Cost:	\$11,061.70	\$0.00	\$11,06 [,]	1.70	





Electricity Natural Gas Sewer Water Total:	37.8% 3.0% 9.5% 49.7% 100.0%
--	--

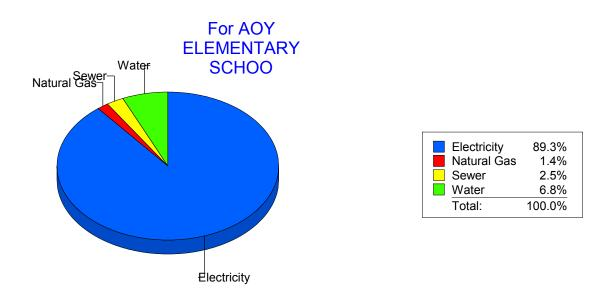
Energy CAP

Cost Avoidance Program

Cost Summary Graph

Grouped by Energy Type

Energy Type	Use	Units	Meter Cost	Special Charges	Total Cost	Avg Unit Cost	% of Total Cost
Site: AOY ELEMENTAR	RY SCHOO - AOY ELEM	ENTARY SC	ЮО				
Electricity	99,176	KWH	\$15,064.57	\$0.00	\$15,064.57	0.1519	89.30%
Natural Gas	232	CCF	\$238.66	\$0.00	\$238.66	1.0287	1.41%
Water	329	CCF	\$1,147.79	\$0.00	\$1,147.79	3.4887	6.80%
Sewer	98	CCF	\$417.98	\$0.00	\$417.98	4.2651	2.48%
	Το	al Cost:	\$16,869.00	\$0.00	\$16,86	\$16.869.00	



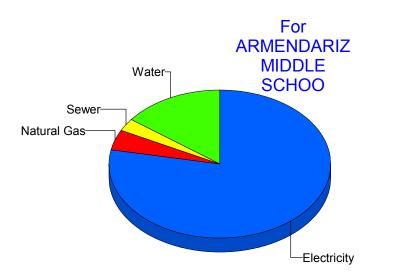
Energy CAP

Cost Avoidance Program

Cost Summary Graph

Grouped by Energy Type

Energy Type	Use	Units	Meter Cost	Special Charges	Total Cost	Avg Unit Cost	% of Total Cost
Site: ARMENDARIZ MI	DDLE SCHOO - ARMEN	DARIZ MID	DLE SCHOO				
Electricity	101,500	KWH	\$12,280.56	\$0.00	\$12,280.56	0.1210	78.00%
Natural Gas	1,205	CCF	\$715.22	\$0.00	\$715.22	0.5935	4.54%
Water	885	CCF	\$2,307.25	\$0.00	\$2,307.25	2.6071	14.65%
Sewer	154	CCF	\$441.75	\$0.00	\$441.75	2.8685	2.81%
	То	al Cost:	\$15,744.78	\$0.00	\$15,74	4.78	



Electricity Natural Gas Sewer Water Total:	78.0% 4.5% 2.8% 14.7% 100.0%
--	--

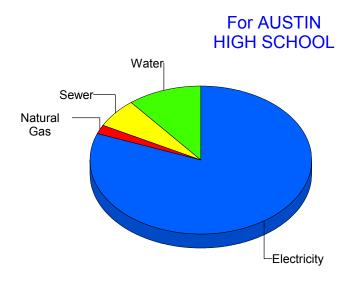
Energy CAP

Cost Avoidance Program

Cost Summary Graph

Grouped by Energy Type

Energy Type	Use	Units	Meter Cost	Special Charges	Total Cost	Avg Unit Cost	% of Total Cost
Site: AUSTIN HIGH SCI	HOOL - AUSTIN HIGH S	CHOOL					
Electricity	222,039	KWH	\$24,887.06	\$0.00	\$24,887.06	0.1121	80.71%
Natural Gas	861	CCF	\$639.94	\$0.00	\$639.94	0.7433	2.08%
Water	1,243	CCF	\$3,351.81	\$0.00	\$3,351.81	2.6965	10.87%
Sewer	988	CCF	\$1,956.54	\$0.00	\$1,956.54	1.9803	6.35%
	То	tal Cost:	\$30,835.35	\$0.00	\$30,83	5.35	



Electricity	80.7%
Natural Gas	2.1% 6.3%
Water	10.9%
Total:	100.0%

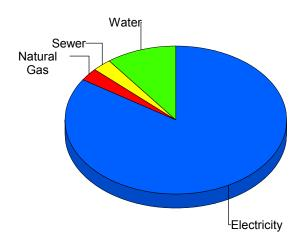
Energy CAP

Cost Avoidance Program

Cost Summary Graph

Grouped by Energy Type

Energy Type	Use	Units	Meter Cost	Special Charges	Total Cost	Avg Unit Cost	% of Total Cost
Site: BARRON - BARRON							
Electricity	82,503	KWH	\$10,548.98	\$0.00	\$10,548.98	0.1279	84.28%
Natural Gas	429	CCF	\$350.12	\$0.00	\$350.12	0.8161	2.80%
Water	242	CCF	\$1,279.65	\$0.00	\$1,279.65	5.2878	10.22%
Sewer	61	CCF	\$338.55	\$0.00	\$338.55	5.5500	2.70%
	Το	tal Cost:	\$12,517.30	\$0.00	\$12,51	7.30	



Electricity	84.3%
Natural Gas	2.8%
Sewer	2.7%
Water	10.2%
Total:	100.0%

For BARRON

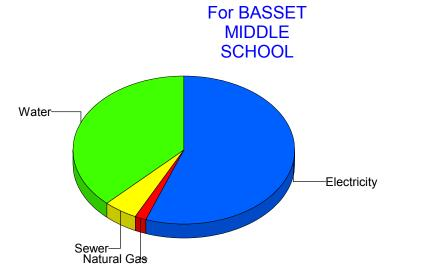
Energy CAP

Cost Avoidance Program

Cost Summary Graph

Grouped by Energy Type

Energy Type	Use	Units	Meter Cost	Special Charges	Total Cost	Avg Unit Cost	% of Total Cost
Site: BASSET MIDDLE	SCHOOL - BASSET MI	DDLE SCHO	DOL				
Electricity	73,138	KWH	\$8,746.99	\$0.00	\$8,746.99	0.1196	55.47%
Natural Gas	314	CCF	\$285.06	\$0.00	\$285.06	0.9078	1.81%
Water	1,869	CCF	\$5,970.42	\$0.00	\$5,970.42	3.1944	37.86%
Sewer	448	CCF	\$767.07	\$0.00	\$767.07	1.7122	4.86%
	То	tal Cost:	\$15,769.54	\$0.00	\$15,76	9.54	



		55.5% 1.8% 4.9% 37.9%
		0.1070
Tot	ai:	100.0%

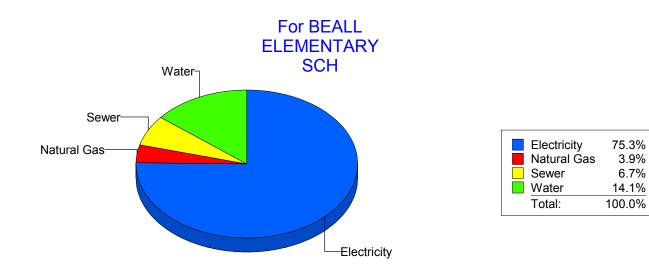
Energy CAP

Cost Avoidance Program

Cost Summary Graph

Grouped by Energy Type

Energy Type	Use	Units	Meter Cost	Special Charges	Total Cost	Avg Unit Cost	% of Total Cost
Site: BEALL ELEMENT	ARY SCH - BEALL ELE	MENTARY	SCH				
Electricity	26,880	KWH	\$3,419.01	\$0.00	\$3,419.01	0.1272	75.29%
Natural Gas	127	CCF	\$179.24	\$0.00	\$179.24	1.4113	3.95%
Water	244	CCF	\$641.11	\$0.00	\$641.11	2.6275	14.12%
Sewer	111	CCF	\$302.01	\$0.00	\$302.01	2.7208	6.65%
	То	al Cost:	\$4,541.37	\$0.00	\$4,54	1.37	



Energy CAP

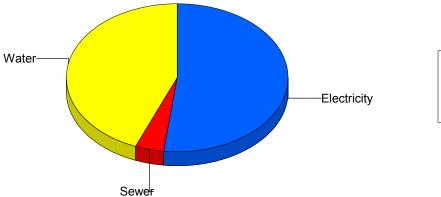
Cost Avoidance Program

Cost Summary Graph

Grouped by Energy Type

Energy Type	Use	Units	Meter Cost	Special Charges	Total Cost	Avg Unit Cost	% of Total Cost
Site: BLISS ELEMENTA	RY - BLISS ELEMENTA	RY					
Electricity	32,002	KWH	\$4,057.25	\$0.00	\$4,057.25	0.1268	52.00%
Water	811	CCF	\$3,427.27	\$0.00	\$3,427.27	4.2260	43.92%
Sewer	123	CCF	\$318.57	\$0.00	\$318.57	2.5900	4.08%
	Tot	al Cost:	\$7,803.09	\$0.00	\$7,80	3.09	

For BLISS ELEMENTARY



Electricity	52.0%
Sewer	4.1%
Water	43.9%
Total:	100.0%

Energy CAP

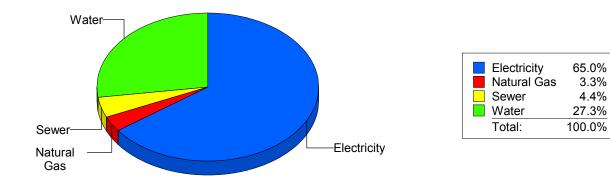
Cost Avoidance Program

Cost Summary Graph

Grouped by Energy Type

Energy Type	Use	Units	Meter Cost	Special Charges	Total Cost	Avg Unit Cost	% of Total Cost
Site: BOND - BOND ELI	EMENTARY						
Electricity	35,177	KWH	\$4,982.45	\$0.00	\$4,982.45	0.1416	65.02%
Natural Gas	261	CCF	\$254.78	\$0.00	\$254.78	0.9762	3.32%
Water	476	CCF	\$2,090.76	\$0.00	\$2,090.76	4.3924	27.28%
Sewer	86	CCF	\$334.83	\$0.00	\$334.83	3.8934	4.37%
	Tot	tal Cost:	\$7,662.82	\$0.00	\$7,66	2.82	

For BOND ELEMENTARY



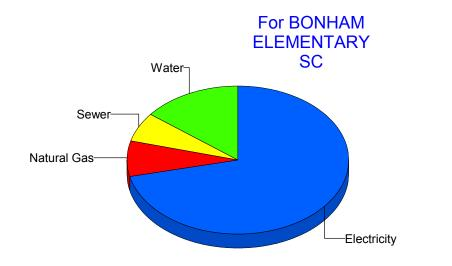
Energy CAP

Cost Avoidance Program

Cost Summary Graph

Grouped by Energy Type

Energy Type	Use	Units	Meter Cost	Special Charges	Total Cost	Avg Unit Cost	% of Total Cost
Site: BONHAM ELEMEN	ITARY SC - BONHAM E	LEMENTA	RY SC				
Electricity	27,489	KWH	\$3,898.97	\$0.00	\$3,898.97	0.1418	71.48%
Natural Gas	669	CCF	\$422.90	\$0.00	\$422.90	0.6321	7.75%
Water	327	CCF	\$789.94	\$0.00	\$789.94	2.4157	14.48%
Sewer	153	CCF	\$342.90	\$0.00	\$342.90	2.2412	6.29%
	Tot	al Cost:	\$5,454.71	\$0.00	\$5,45	4.71	



Electricity Natural Gas Sewer Water Total:	71.5% 7.8% 6.3% 14.5% 100.0%	
--	--	--

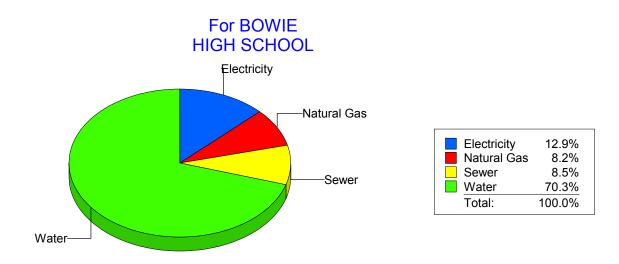
Energy CAP

Cost Avoidance Program

Cost Summary Graph

Grouped by Energy Type

Energy Type	Use	Units	Meter Cost	Special Charges	Total Cost	Avg Unit Cost	% of Total Cost
Site: BOWIE HIGH SCH	IOOL - BOWIE HIGH SC	HOOL					
Electricity	13,115	KWH	\$1,354.22	\$0.00	\$1,354.22	0.1033	12.89%
Natural Gas	1,378	CCF	\$864.31	\$0.00	\$864.31	0.6272	8.22%
Water	4,287	CCF	\$7,391.82	\$0.00	\$7,391.82	1.7242	70.34%
Sewer	328	CCF	\$898.02	\$0.00	\$898.02	2.7379	8.55%
	То	al Cost:	\$10,508.37	\$0.00	\$10,50	8.37	



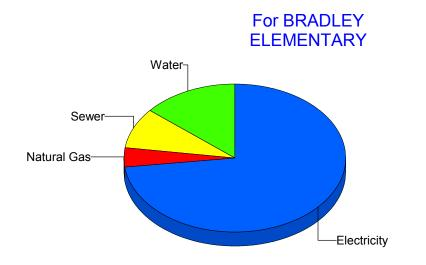
Energy CAP

Cost Avoidance Program

Cost Summary Graph

Grouped by Energy Type

Energy Type	Use	Units	Meter Cost	Special Charges	Total Cost	Avg Unit Cost	% of Total Cost
Site: BRADLEY ELEMEN	TARY - BRADLEY EL	EMENTARY					
Electricity	26,700	KWH	\$3,534.94	\$0.00	\$3,534.94	0.1324	73.08%
Natural Gas	276	CCF	\$204.02	\$0.00	\$204.02	0.7392	4.22%
Water	261	CCF	\$675.77	\$0.00	\$675.77	2.5892	13.97%
Sewer	140	CCF	\$422.43	\$0.00	\$422.43	3.0174	8.73%
	То	al Cost:	\$4,837.16	\$0.00	\$4,83	7.16	



Electricity Natural Gas Sewer Water Total:	73.1% 4.2% 8.7% 14.0% 100.0%
--	--

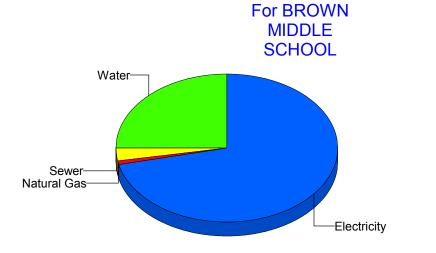
Energy CAP

Cost Avoidance Program

Cost Summary Graph

Grouped by Energy Type

Energy Type	Use	Units	Meter Cost	Special Charges	Total Cost	Avg Unit Cost	% of Total Cost
Site: BROWN MIDDLE	SCHOOL - BROWN MID	DLE SCHO	OL				
Electricity	149,000	KWH	\$15,094.77	\$0.00	\$15,094.77	0.1013	71.29%
Natural Gas	240	CCF	\$183.67	\$0.00	\$183.67	0.7653	0.87%
Water	1,387	CCF	\$5,268.46	\$0.00	\$5,268.46	3.7985	24.88%
Sewer	288	CCF	\$626.67	\$0.00	\$626.67	2.1759	2.96%
	То	tal Cost:	\$21,173.57	\$0.00	\$21,173	3.57	



Electricity Natural Gas Sewer Water	71.3% 0.9% 3.0% 24.9%
Total:	100.0%

Energy CAP

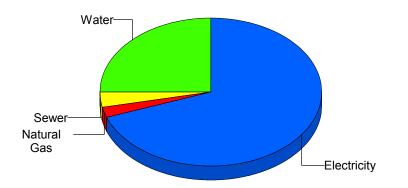
Cost Avoidance Program

Cost Summary Graph

Grouped by Energy Type

Energy Type	Use	Units	Meter Cost	Special Charges	Total Cost	Avg Unit Cost	% of Total Cost
Site: BURGES HIGH SO	CHOOL - BURGES HIGH	I SCHOOL					
Electricity	152,301	KWH	\$18,529.65	\$0.00	\$18,529.65	0.1217	69.56%
Natural Gas	654	CCF	\$531.96	\$0.00	\$531.96	0.8134	2.00%
Water	1,967	CCF	\$6,684.02	\$0.00	\$6,684.02	3.3981	25.09%
Sewer	373	CCF	\$892.80	\$0.00	\$892.80	2.3936	3.35%
	То	tal Cost:	\$26,638.43	\$0.00	\$26,63	8.43	

For BURGES HIGH SCHOOL



Electricity Natural Gas Sewer Water Total:	69.6% 2.0% 3.4% 25.1% 100.0%
--	--

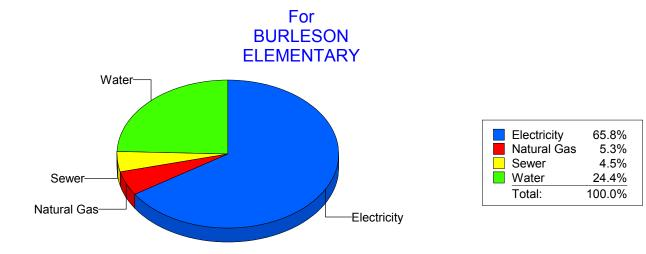
Energy CAP

Cost Avoidance Program

Cost Summary Graph

Grouped by Energy Type

Energy Type	Use	Units	Meter Cost	Special Charges	Total Cost	Avg Unit Cost	% of Total Cost
Site: BURLESON ELEM	MENTARY - BURLESON	ELEMENTA	RY				
Electricity	28,812	KWH	\$3,813.29	\$0.00	\$3,813.29	0.1324	65.80%
Natural Gas	255	CCF	\$309.32	\$0.00	\$309.32	1.2130	5.34%
Water	603	CCF	\$1,411.47	\$0.00	\$1,411.47	2.3407	24.35%
Sewer	92	CCF	\$261.60	\$0.00	\$261.60	2.8435	4.51%
	То	tal Cost:	\$5,795.68	\$0.00	\$5,79	5.68	



Energy CAP

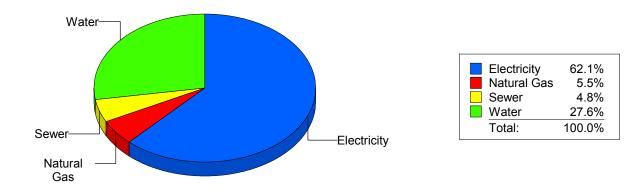
Cost Avoidance Program

Cost Summary Graph

Grouped by Energy Type

Energy Type	Use	Units	Meter Cost	Special Charges	Total Cost	Avg Unit Cost	% of Total Cost
Site: BURNET ELEMEN	NTARY - BURNET ELEN	IENTARY					
Electricity	27,309	кwн	\$3,470.00	\$0.00	\$3,470.00	0.1271	62.07%
Natural Gas	257	CCF	\$310.19	\$0.00	\$310.19	1.2070	5.55%
Water	413	CCF	\$1,544.53	\$0.00	\$1,544.53	3.7398	27.63%
Sewer	95	CCF	\$265.74	\$0.00	\$265.74	2.7973	4.75%
	То	tal Cost:	\$5,590.46	\$0.00	\$5,59	0.46	

For BURNET ELEMENTARY



Energy CAP

Cost Avoidance Program

Cost Summary Graph

Grouped by Energy Type

Energy Type	Use	Units	Meter Cost	Special Charges	Total Cost	Avg Unit Cost	% of Total Cost
Site: BUTTERFIELDTR	AILWAREHOUSE - BUT	TERFIELD T	RAIL WAREHOUSE				
Electricity	6,800	KWH	\$928.98	\$0.00	\$928.98	0.1366	93.85%
Natural Gas	3	CCF	\$60.88	\$0.00	\$60.88	20.2933	6.15%
	Tot	al Cost:	\$989.86	\$0.00	\$98	9.86	



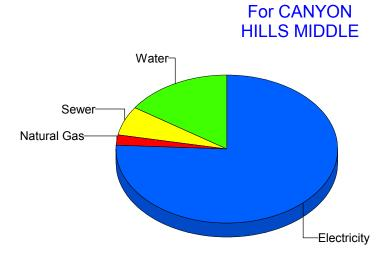
Energy CAP

Cost Avoidance Program

Cost Summary Graph

Grouped by Energy Type

Energy Type	Use	Units	Meter Cost	Special Charges	Total Cost	Avg Unit Cost	% of Total Cost
Site: CANYON HILLS M	IDDLE - CANYON HILL	S MIDDLE					
Electricity	76,060	KWH	\$9,079.22	\$0.00	\$9,079.22	0.1194	75.90%
Natural Gas	289	CCF	\$269.56	\$0.00	\$269.56	0.9327	2.25%
Water	590	CCF	\$1,845.01	\$0.00	\$1,845.01	3.1271	15.42%
Sewer	225	CCF	\$768.96	\$0.00	\$768.96	3.4176	6.43%
	Tot	al Cost:	\$11,962.75	\$0.00	\$11,96	2.75	



Electricity Natural Gas Sewer Water Total:	75.9% 2.3% 6.4% 15.4% 100.0%
--	--

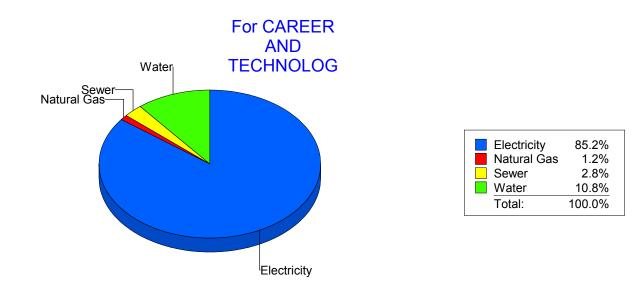
Energy CAP

Cost Avoidance Program

Cost Summary Graph

Grouped by Energy Type

Energy Type	Use	Units	Meter Cost	Special Charges	Total Cost	Avg Unit Cost	% of Total Cost
Site: CAREER AND TE	CHNOLOG - CAREER A	ND TECHN	OLOG				
Electricity	114,385	кwн	\$12,663.98	\$0.00	\$12,663.98	0.1107	85.20%
Natural Gas	241	CCF	\$184.23	\$0.00	\$184.23	0.7644	1.24%
Water	493	CCF	\$1,606.12	\$0.00	\$1,606.12	3.2578	10.81%
Sewer	150	CCF	\$409.34	\$0.00	\$409.34	2.7289	2.75%
	Tota	al Cost:	\$14,863.67	\$0.00	\$14,86	3.67	



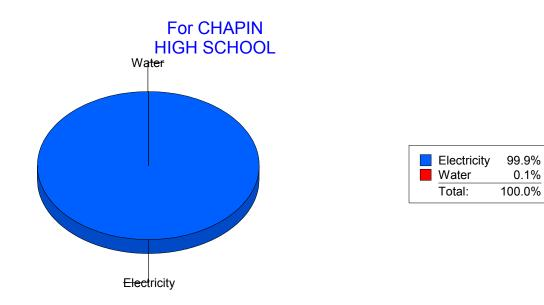
Energy CAP

Cost Avoidance Program

Cost Summary Graph

Grouped by Energy Type

Energy Type	Use	Units	Meter Cost	Special Charges	Total Cost	Avg Unit Cost	% of Total Cost
Site: CHAPIN HIGH SCH	OOL - CHAPIN HIGH S	CHOOL					
Electricity	327,633	KWH	\$37,519.09	\$0.00	\$37,519.09	0.1145	99.87%
Water	0	CCF	\$47.20	\$0.00	\$47.20	0.0000	0.13%
	Tot	al Cost:	\$37,566.29	\$0.00	\$37,56	6.29	



Filters: Cost Center Name Not Equal To DoNotReport; Billing Period Equal To 201309All Meter CodesAll Group Names

0.1%

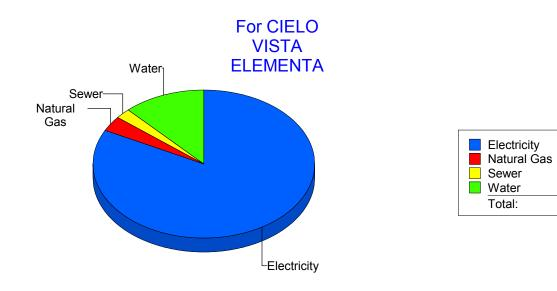
Energy CAP

Cost Avoidance Program

Cost Summary Graph

Grouped by Energy Type

Energy Type	Use	Units	Meter Cost	Special Charges	Total Cost	Avg Unit Cost	% of Total Cost
Site: CIELO VISTA ELE	EMENTA - CIELO VISTA	ELEMENTA					
Electricity	64,380	KWH	\$8,109.07	\$0.00	\$8,109.07	0.1260	82.48%
Natural Gas	392	CCF	\$317.54	\$0.00	\$317.54	0.8101	3.23%
Water	478	CCF	\$1,164.05	\$0.00	\$1,164.05	2.4353	11.84%
Sewer	67	CCF	\$241.29	\$0.00	\$241.29	3.6013	2.45%
	Το	al Cost:	\$9,831.95	\$0.00	\$9.83	1.95	



Filters: Cost Center Name Not Equal To DoNotReport; Billing Period Equal To 201309All Meter CodesAll Group Names

82.5%

3.2%

2.5%

11.8%

100.0%

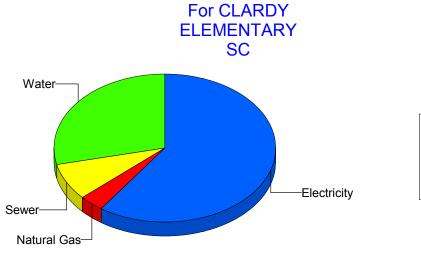
Energy CAP

Cost Avoidance Program

Cost Summary Graph

Grouped by Energy Type

Energy Type	Use	Units	Meter Cost	Special Charges	Total Cost	Avg Unit Cost	% of Total Cost
Site: CLARDY ELEMEN	ITARY SC - CLARDY EL	EMENTAR	r sc				
Electricity	32,432	KWH	\$4,593.48	\$0.00	\$4,593.48	0.1416	59.61%
Natural Gas	309	CCF	\$282.21	\$0.00	\$282.21	0.9133	3.66%
Water	822	CCF	\$2,205.71	\$0.00	\$2,205.71	2.6833	28.62%
Sewer	296	CCF	\$624.63	\$0.00	\$624.63	2.1102	8.11%
	То	al Cost:	\$7,706.03	\$0.00	\$7,70	6.03	



Electricity Natural Gas Sewer Water	59.6% 3.7% 8.1% 28.6%
Total:	100.0%

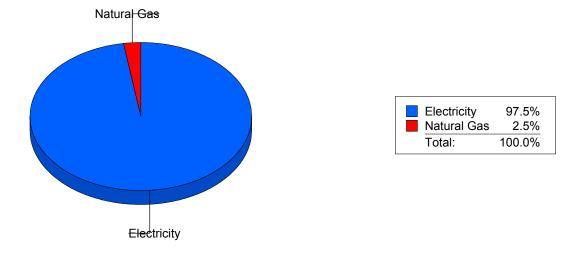
Energy CAP

Cost Avoidance Program

Cost Summary Graph

Grouped by Energy Type

Energy Type	Use	Units	Meter Cost	Special Charges	Total Cost	Avg Unit Cost	% of Total Cost
Site: CLENDININ - CLENDININ							
Electricity	60,900	кwн	\$7,941.27	\$0.00	\$7,941.27	0.1304	97.48%
Natural Gas	278	CCF	\$205.14	\$0.00	\$205.14	0.7379	2.52%
	Tot	al Cost:	\$8,146.41	\$0.00	\$8,14	6.41	





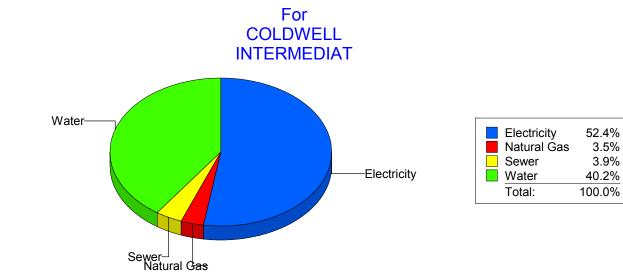
Energy CAP

Cost Avoidance Program

Cost Summary Graph

Grouped by Energy Type

Energy Type	Use	Units	Meter Cost	Special Charges	Total Cost	Avg Unit Cost	% of Total Cost
Site: COLDWELL INTE	RMEDIAT - COLDWELL	INTERMED	IAT				
Electricity	35,872	KWH	\$4,455.36	\$0.00	\$4,455.36	0.1242	52.37%
Natural Gas	234	CCF	\$299.31	\$0.00	\$299.31	1.2791	3.52%
Water	729	CCF	\$3,422.45	\$0.00	\$3,422.45	4.6947	40.23%
Sewer	103	CCF	\$330.29	\$0.00	\$330.29	3.2067	3.88%
	Το	al Cost:	\$8,507.41	\$0.00	\$8,50	7.41	



Energy CAP

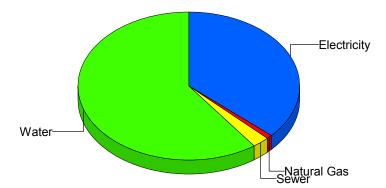
Cost Avoidance Program

Cost Summary Graph

Grouped by Energy Type

Energy Type	Use	Units	Meter Cost	Special Charges	Total Cost	Avg Unit Cost	% of Total Cost
Site: COLLINS ELEMEN	NTARY - COLLINS ELEI	MENTARY					
Electricity	50,049	KWH	\$6,368.10	\$0.00	\$6,368.10	0.1272	36.80%
Natural Gas	1	CCF	\$119.50	\$0.00	\$119.50	119.5000	0.69%
Water	2,254	CCF	\$10,365.19	\$0.00	\$10,365.19	4.5986	59.89%
Sewer	221	CCF	\$453.81	\$0.00	\$453.81	2.0534	2.62%
	То	tal Cost:	\$17,306.60	\$0.00	\$17,30	6.60	





Electricity	36.8%
Natural Gas	0.7%
Sewer	2.6%
Water	59.9%
Total:	100.0%

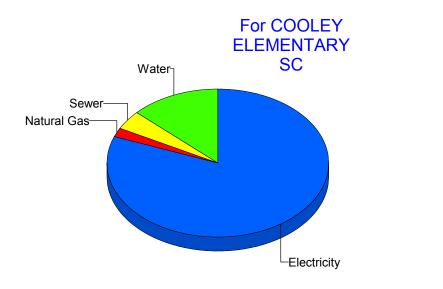
Energy CAP

Cost Avoidance Program

Cost Summary Graph

Grouped by Energy Type

Energy Type	Use	Units	Meter Cost	Special Charges	Total Cost	Avg Unit Cost	% of Total Cost
Site: COOLEY ELEMEN	NTARY SC - COOLEY EI	EMENTAR	Y SC				
Electricity	94,200	KWH	\$13,266.91	\$0.00	\$13,266.91	0.1408	80.85%
Natural Gas	340	CCF	\$299.76	\$0.00	\$299.76	0.8816	1.83%
Water	625	CCF	\$2,136.20	\$0.00	\$2,136.20	3.4179	13.02%
Sewer	219	CCF	\$706.52	\$0.00	\$706.52	3.2261	4.31%
	Tot	al Cost:	\$16,409.39	\$0.00	\$16,40	9.39	



Electricity Natural Gas Sewer Water Total:	80.8% 1.8% 4.3% 13.0% 100.0%
--	--

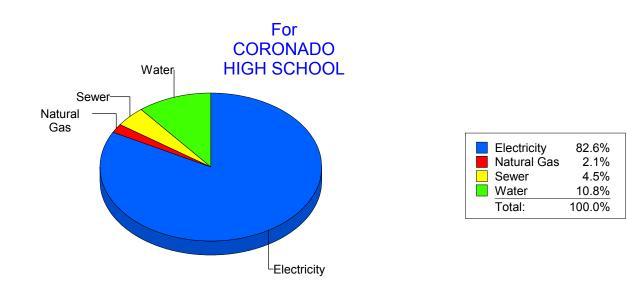
Energy CAP

Cost Avoidance Program

Cost Summary Graph

Grouped by Energy Type

Energy Type	Use	Units	Meter Cost	Special Charges	Total Cost	Avg Unit Cost	% of Total Cost
Site: CORONADO HIGH	SCHOOL - CORONAD	O HIGH SC	HOOL				
Electricity	302,561	KWH	\$34,978.51	\$0.00	\$34,978.51	0.1156	82.65%
Natural Gas	1,294	CCF	\$879.16	\$0.00	\$879.16	0.6794	2.08%
Water	3,037	CCF	\$4,572.13	\$0.00	\$4,572.13	1.5055	10.80%
Sewer	1,141	CCF	\$1,892.99	\$0.00	\$1,892.99	1.6591	4.47%
	Tot	al Cost:	\$42,322.79	\$0.00	\$42,32	2.79	



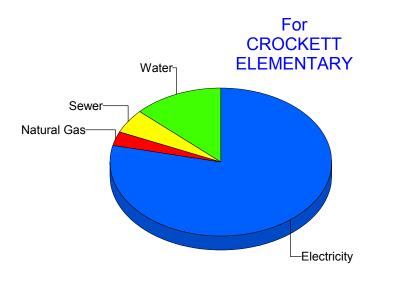
Energy CAP

Cost Avoidance Program

Cost Summary Graph

Grouped by Energy Type

Energy Type	Use	Units	Meter Cost	Special Charges	Total Cost	Avg Unit Cost	% of Total Cost
Site: CROCKETT - CRO	OCKETT ELEMENTARY						
Electricity	35,600	KWH	\$4,739.27	\$0.00	\$4,739.27	0.1331	78.51%
Natural Gas	245	CCF	\$186.49	\$0.00	\$186.49	0.7612	3.09%
Water	265	CCF	\$794.96	\$0.00	\$794.96	2.9998	13.17%
Sewer	131	CCF	\$315.42	\$0.00	\$315.42	2.4078	5.23%
	То	tal Cost:	\$6,036.14	\$0.00	\$6,03	6.14	



Electricity Natural Gas Sewer Water Total:	78.5% 3.1% 5.2% 13.2%
Total:	100.0%

Energy CAP

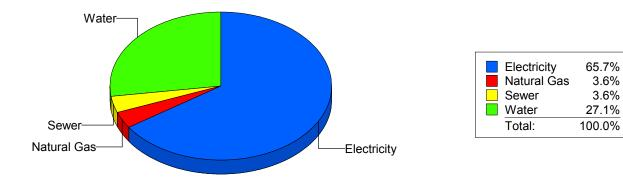
Cost Avoidance Program

Cost Summary Graph

Grouped by Energy Type

Energy Type	Use	Units	Meter Cost	Special Charges	Total Cost	Avg Unit Cost	% of Total Cost
Site: CROSBY ELEMEN	NTARY - CROSBY ELEN	IENTARY					
Electricity	39,749	кwн	\$5,153.87	\$0.00	\$5,153.87	0.1297	65.67%
Natural Gas	313	CCF	\$284.48	\$0.00	\$284.48	0.9089	3.62%
Water	539	CCF	\$2,127.99	\$0.00	\$2,127.99	3.9480	27.11%
Sewer	107	CCF	\$282.30	\$0.00	\$282.30	2.6383	3.60%
	То	tal Cost:	\$7,848.64	\$0.00	\$7,84	8.64	

For CROSBY **ELEMENTARY**



Filters: Cost Center Name Not Equal To DoNotReport; Billing Period Equal To 201309All Meter CodesAll Group Names

3.6%

3.6%

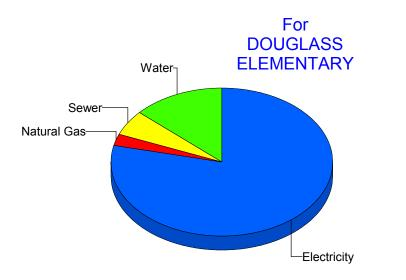
Energy CAP

Cost Avoidance Program

Cost Summary Graph

Grouped by Energy Type

Energy Type	Use	Units	Meter Cost	Special Charges	Total Cost	Avg Unit Cost	% of Total Cost
Site: DOUGLASS ELEN	IENTARY - DOUGLASS	ELEMENTA	ARY				
Electricity	43,529	KWH	\$5,282.92	\$0.00	\$5,282.92	0.1214	78.57%
Natural Gas	105	CCF	\$166.69	\$0.00	\$166.69	1.5875	2.48%
Water	341	CCF	\$892.55	\$0.00	\$892.55	2.6174	13.27%
Sewer	142	CCF	\$381.63	\$0.00	\$381.63	2.6875	5.68%
	То	al Cost:	\$6,723.79	\$0.00	\$6,72	3.79	



Electricity Natural Gas Sewer Water Total:	78.6% 2.5% 5.7% 13.3% 100.0%
--	--

Energy CAP

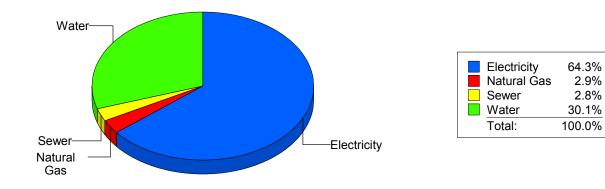
Cost Avoidance Program

Cost Summary Graph

Grouped by Energy Type

Energy Type	Use	Units	Meter Cost	Special Charges	Total Cost	Avg Unit Cost	% of Total Cost
Site: DOWELL ELEMEN	NTARY - DOWELL ELEN	MENTARY					
Electricity	25,051	КШН	\$3,295.70	\$0.00	\$3,295.70	0.1316	64.26%
Natural Gas	176	CCF	\$147.43	\$0.00	\$147.43	0.8377	2.87%
Water	654	CCF	\$1,544.09	\$0.00	\$1,544.09	2.3610	30.10%
Sewer	64	CCF	\$141.83	\$0.00	\$141.83	2.2161	2.77%
	То	tal Cost:	\$5,129.05	\$0.00	\$5,12	9.05	

For DOWELL ELEMENTARY



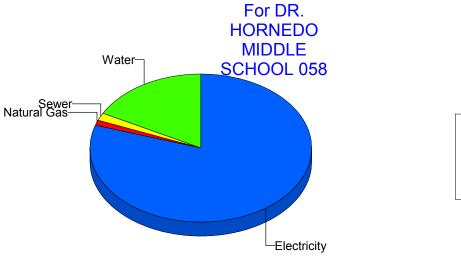
Energy CAP

Cost Avoidance Program

Cost Summary Graph

Grouped by Energy Type

Energy Type	Use	Units	Meter Cost	Special Charges	Total Cost	Avg Unit Cost	% of Total Cost
Site: DRHORNEDOMID	DLESCHOOL - DR. HO	RNEDO MID	DLE SCHOOL 058				
Electricity	113,200	KWH	\$17,598.59	\$0.00	\$17,598.59	0.1555	80.08%
Natural Gas	358	CCF	\$250.42	\$0.00	\$250.42	0.6995	1.14%
Water	1,011	CCF	\$3,763.30	\$0.00	\$3,763.30	3.7224	17.13%
Sewer	97	CCF	\$363.09	\$0.00	\$363.09	3.7432	1.65%
	Tot	al Cost:	\$21,975.40	\$0.00	\$21,97	5.40	



Electricity Natural Gas Sewer Water	80.1% 1.1% 1.7% 17.1%
Total:	100.0%

Energy CAP

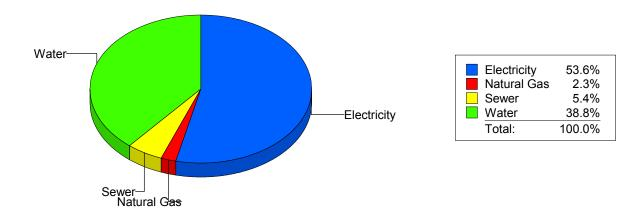
Cost Avoidance Program

Cost Summary Graph

Grouped by Energy Type

Energy Type	Use	Units	Meter Cost	Special Charges	Total Cost	Avg Unit Cost	% of Total Cost
Site: DR. L.A. NIXON E	LEME - DR. L.A. NIXON	ELEME					
Electricity	43,120	KWH	\$5,419.86	\$0.00	\$5,419.86	0.1257	53.57%
Natural Gas	219	CCF	\$231.31	\$0.00	\$231.31	1.0562	2.29%
Water	995	CCF	\$3,923.73	\$0.00	\$3,923.73	3.9434	38.79%
Sewer	197	CCF	\$541.52	\$0.00	\$541.52	2.7488	5.35%
	То	tal Cost:	\$10,116.42	\$0.00	\$10,116.42		

For DR. L.A. NIXON ELEME



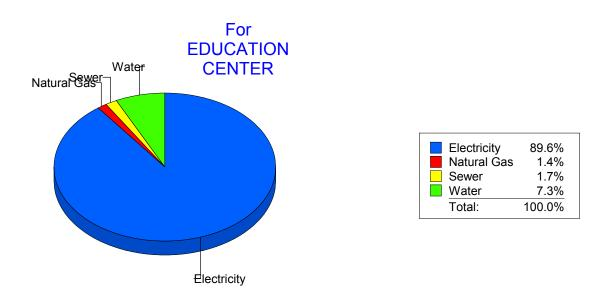
Energy CAP

Cost Avoidance Program

Cost Summary Graph

Grouped by Energy Type

Energy Type	Use	Units	Meter Cost	Special Charges	Total Cost	Avg Unit Cost	% of Total Cost
Site: EDUCATION CEN	TER - EDUCATION CEN	ITER					
Electricity	317,304	KWH	\$33,200.52	\$0.00	\$33,200.52	0.1046	89.58%
Natural Gas	842	CCF	\$517.28	\$0.00	\$517.28	0.6143	1.40%
Water	908	CCF	\$2,708.72	\$0.00	\$2,708.72	2.9832	7.31%
Sewer	264	CCF	\$633.98	\$0.00	\$633.98	2.4014	1.71%
	Το	al Cost:	\$37,060.50	\$0.00	\$37.06	0.50	



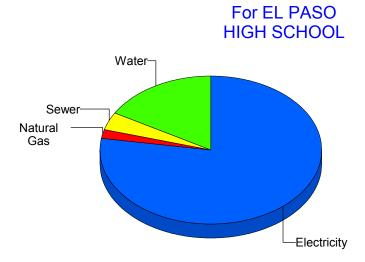
Energy CAP

Cost Avoidance Program

Cost Summary Graph

Grouped by Energy Type

Energy Type	Use	Units	Meter Cost	Special Charges	Total Cost	Avg Unit Cost	% of Total Cost
Site: EL PASO HIGH SO	CHOOL - EL PASO HIGI	I SCHOOL					
Electricity	191,753	KWH	\$23,026.66	\$0.00	\$23,026.66	0.1201	77.47%
Natural Gas	531	CCF	\$620.96	\$0.00	\$620.96	1.1694	2.09%
Water	1,726	CCF	\$4,914.44	\$0.00	\$4,914.44	2.8473	16.53%
Sewer	518	CCF	\$1,160.22	\$0.00	\$1,160.22	2.2398	3.90%
	То	al Cost:	\$29,722.28	\$0.00	\$29,72	2.28	



Electricity Natural Gas Sewer Water Total:	77.5% 2.1% 3.9% 16.5% 100.0%
--	--

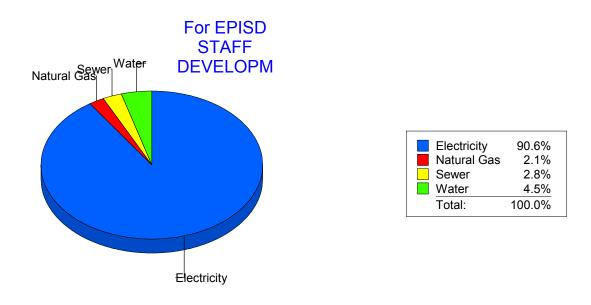
Energy CAP

Cost Avoidance Program

Cost Summary Graph

Grouped by Energy Type

Energy Type	Use	Units	Meter Cost	Special Charges	Total Cost	Avg Unit Cost	% of Total Cost
Site: EPISD STAFF DE	VELOPM - EPISD STAF	F DEVELOP	м				
Electricity	21,400	KWH	\$2,764.34	\$0.00	\$2,764.34	0.1292	90.61%
Natural Gas	13	CCF	\$65.35	\$0.00	\$65.35	5.0269	2.14%
Water	40	CCF	\$136.00	\$0.00	\$136.00	3.4000	4.46%
Sewer	23	CCF	\$85.25	\$0.00	\$85.25	3.7065	2.79%
	То	tal Cost:	\$3,050.94	\$0.00	\$3.05	0.94	



Energy CAP

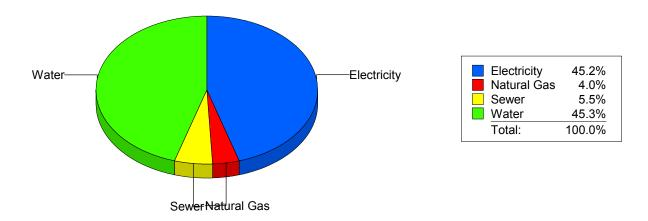
Cost Avoidance Program

Cost Summary Graph

Grouped by Energy Type

Energy Type	Use	Units	Meter Cost	Special Charges	Total Cost	Avg Unit Cost	% of Total Cost
Site: FANNIN ELEMEN	TARY - FANNIN ELEME	NTARY					
Electricity	24,625	KWH	\$3,284.77	\$0.00	\$3,284.77	0.1334	45.25%
Natural Gas	220	CCF	\$289.74	\$0.00	\$289.74	1.3170	3.99%
Water	954	CCF	\$3,288.04	\$0.00	\$3,288.04	3.4466	45.29%
Sewer	131	CCF	\$396.93	\$0.00	\$396.93	3.0300	5.47%
	То	tal Cost:	\$7,259.48	\$0.00	\$7,25	9.48	

For FANNIN ELEMENTARY



Energy CAP

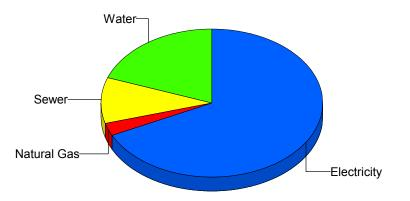
Cost Avoidance Program

Cost Summary Graph

Grouped by Energy Type

Energy Type	Use	Units	Meter Cost	Special Charges	Total Cost	Avg Unit Cost	% of Total Cost
Site: FINE ARTS/MULT	IMEDIA - FINE ARTS/MU	JLTIMEDIA					
Electricity	12,188	KWH	\$1,505.59	\$0.00	\$1,505.59	0.1235	67.78%
Natural Gas	6	CCF	\$62.21	\$0.00	\$62.21	10.3683	2.80%
Water	206	CCF	\$431.49	\$0.00	\$431.49	2.0946	19.43%
Sewer	112	CCF	\$221.88	\$0.00	\$221.88	1.9811	9.99%
	Tot	al Cost:	\$2,221.17	\$0.00	\$2,22	1.17	

For FINE ARTS/MULTIMEDIA



Electricity Natural Gas Sewer Water Total:	67.8% 2.8% 10.0% 19.4% 100.0%
--	---

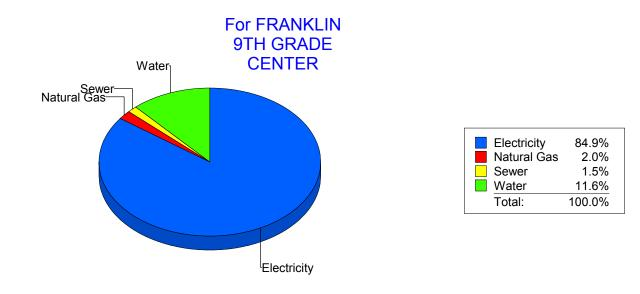
Energy CAP

Cost Avoidance Program

Cost Summary Graph

Grouped by Energy Type

Energy Type	Use	Units	Meter Cost	Special Charges	Total Cost	Avg Unit Cost	% of Total Cost
Site: FRANKLIN9THGR	ADECENTER - FRANK	LIN 9TH GR	ADE CENTER				
Electricity	175,000	KWH	\$20,495.20	\$0.00	\$20,495.20	0.1171	84.89%
Natural Gas	794	CCF	\$491.09	\$0.00	\$491.09	0.6185	2.03%
Water	1,805	CCF	\$2,796.71	\$0.00	\$2,796.71	1.5494	11.58%
Sewer	95	CCF	\$360.33	\$0.00	\$360.33	3.7929	1.49%
	Tot	al Cost:	\$24,143.33	\$0.00	\$24,14	3.33	



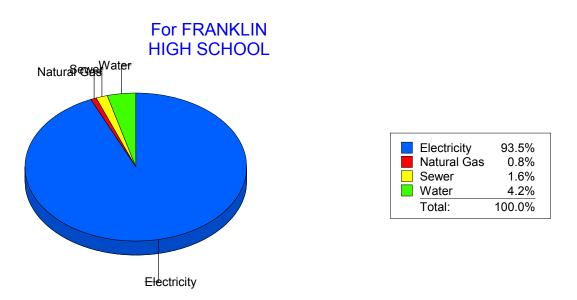
Energy CAP

Cost Avoidance Program

Cost Summary Graph

Grouped by Energy Type

Energy Type	Use	Units	Meter Cost	Special Charges	Total Cost	Avg Unit Cost	% of Total Cost
Site: FRANKLIN HIGH	SCHOOL - FRANKLIN H	іідн ѕсно	OL				
Electricity	384,214	KWH	\$38,271.58	\$0.00	\$38,271.58	0.0996	93.47%
Natural Gas	391	CCF	\$317.09	\$0.00	\$317.09	0.8110	0.77%
Water	689	CCF	\$1,711.37	\$0.00	\$1,711.37	2.4838	4.18%
Sewer	303	CCF	\$647.37	\$0.00	\$647.37	2.1365	1.58%
	То	tal Cost:	\$40,947.41	\$0.00	\$40.94	7.41	



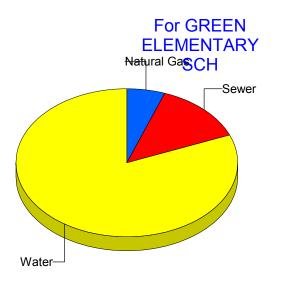
Energy CAP

Cost Avoidance Program

Cost Summary Graph

Grouped by Energy Type

Energy Type	Use	Units	Meter Cost	Special Charges	Total Cost	Avg Unit Cost	% of Total Cost
Site: GREEN ELEMENTAR	RY SCH - GREEN ELEM	ENTARY	SCH				
Natural Gas	180 C	CF	\$209.24	\$0.00	\$209.24	1.1624	5.48%
Water	772 C	CF	\$3,094.19	\$0.00	\$3,094.19	4.0080	80.98%
Sewer	160 C	CF	\$517.35	\$0.00	\$517.35	3.2334	13.54%
	Total	Cost:	\$3,820.78	\$0.00	\$3,82	0.78	



Natural Ga	s 5.5% 13.5%
Water	81.0%
Total:	100.0%

Energy CAP

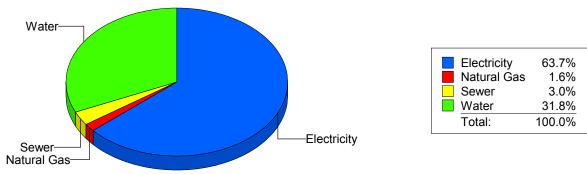
Cost Avoidance Program

Cost Summary Graph

Grouped by Energy Type

Energy Type	Use	Units	Meter Cost	Special Charges	Total Cost	Avg Unit Cost	% of Total Cost
Site: GUILLEN MIDDLE	SCHOO - GUILLEN MI	DDLE SCHO	00				
Electricity	109,014	KWH	\$12,834.23	\$0.00	\$12,834.23	0.1177	63.65%
Natural Gas	363	CCF	\$312.77	\$0.00	\$312.77	0.8616	1.55%
Water	1,824	CCF	\$6,403.46	\$0.00	\$6,403.46	3.5107	31.76%
Sewer	287	CCF	\$612.21	\$0.00	\$612.21	2.1331	3.04%
	То	tal Cost:	\$20,162.67	\$0.00	\$20,16	2.67	





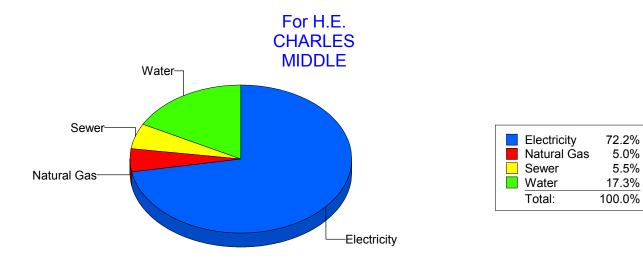
Energy CAP

Cost Avoidance Program

Cost Summary Graph

Grouped by Energy Type

Energy Type	Use	Units	Meter Cost	Special Charges	Total Cost	Avg Unit Cost	% of Total Cost
Site: H.E. CHARLES MI	DDLE - H.E. CHARLES	MIDDLE					
Electricity	91,785	KWH	\$11,577.72	\$0.00	\$11,577.72	0.1261	72.22%
Natural Gas	1,252	CCF	\$800.38	\$0.00	\$800.38	0.6393	4.99%
Water	1,146	CCF	\$2,766.85	\$0.00	\$2,766.85	2.4144	17.26%
Sewer	476	CCF	\$886.11	\$0.00	\$886.11	1.8616	5.53%
	Το	tal Cost:	\$16,031.06	\$0.00	\$16,03	1.06	



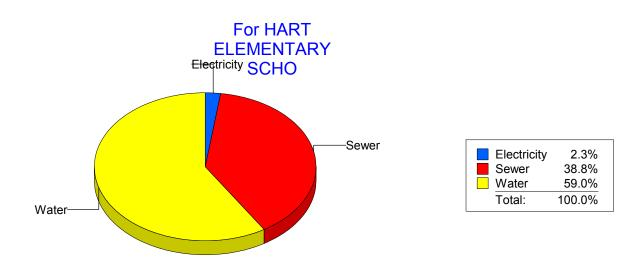
Energy CAP

Cost Avoidance Program

Cost Summary Graph

Grouped by Energy Type

Energy Type	Use	Units	Meter Cost	Special Charges	Total Cost	Avg Unit Cost	% of Total Cost
Site: HART ELEMENTA	RY SCHO - HART ELEI	MENTARY S	СНО				
Electricity	0	KWH	\$16.69	\$0.00	\$16.69	0.0000	2.26%
Water	165	CCF	\$436.16	\$0.00	\$436.16	2.6434	58.97%
Sewer	92	CCF	\$286.72	\$0.00	\$286.72	3.1165	38.77%
	То	tal Cost:	\$739.57	\$0.00	\$73	9.57	



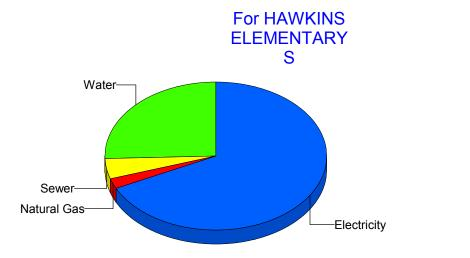
Energy CAP

Cost Avoidance Program

Cost Summary Graph

Grouped by Energy Type

Energy Type	Use	Units	Meter Cost	Special Charges	Total Cost	Avg Unit Cost	% of Total Cost
Site: HAWKINS ELEME	NTARY S - HAWKINS E	LEMENTAF	RY S				
Electricity	27,641	KWH	\$3,277.35	\$0.00	\$3,277.35	0.1186	67.79%
Natural Gas	105	CCF	\$107.28	\$0.00	\$107.28	1.0217	2.22%
Water	280	CCF	\$1,242.18	\$0.00	\$1,242.18	4.4364	25.69%
Sewer	53	CCF	\$207.78	\$0.00	\$207.78	3.9204	4.30%
	Total Cost:		\$4,834.59	\$0.00	\$4,83	4.59	



	er	67.8% 2.2% 4.3% 25.7% 100.0%
lota	al:	100.0%

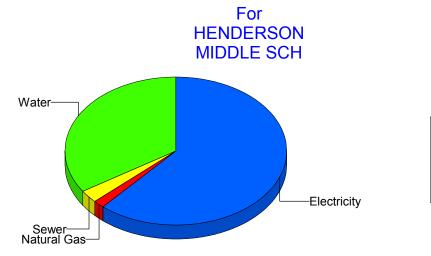
Energy CAP

Cost Avoidance Program

Cost Summary Graph

Grouped by Energy Type

Energy Type	Use	Units	Meter Cost	Special Charges	Total Cost	Avg Unit Cost	% of Total Cost
Site: HENDERSON MID	DLE SCH - HENDERSON		SCH				
Electricity	60,879	KWH	\$7,708.95	\$0.00	\$7,708.95	0.1266	61.44%
Natural Gas	251	CCF	\$189.89	\$0.00	\$189.89	0.7565	1.51%
Water	1,348	CCF	\$4,298.80	\$0.00	\$4,298.80	3.1890	34.26%
Sewer	204	CCF	\$348.84	\$0.00	\$348.84	1.7100	2.78%
	Tota	I Cost:	\$12,546.48	\$0.00	\$12,54	6.48	



Electricity	61.4% 1.5%
Sewer	2.8%
Water	34.3%
Total:	100.0%

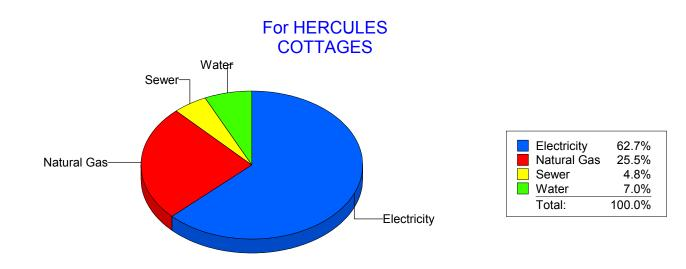
Energy CAP

Cost Avoidance Program

Cost Summary Graph

Grouped by Energy Type

Energy Type	Use	Units	Meter Cost	Special Charges	Total Cost	Avg Unit Cost	% of Total Cost
Site: HERCULES COTT	AGES - HERCULES CO	TTAGES					
Electricity	4,261	KWH	\$736.04	\$0.00	\$736.04	0.1727	62.67%
Natural Gas	4	CCF	\$299.40	\$0.00	\$299.40	74.8500	25.49%
Water	23	CCF	\$82.78	\$0.00	\$82.78	3.5991	7.05%
Sewer	16	CCF	\$56.25	\$0.00	\$56.25	3.5156	4.79%
	То	tal Cost:	\$1,174.47	\$0.00	\$1,17	4.47	



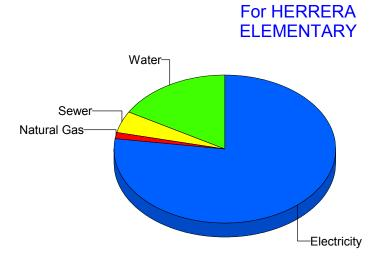
Energy CAP

Cost Avoidance Program

Cost Summary Graph

Grouped by Energy Type

Energy Type	Use	Units	Meter Cost	Special Charges	Total Cost	Avg Unit Cost	% of Total Cost
Site: HERRERA - HERF	RERA ELEMENTARY						
Electricity	82,600	кwн	\$9,637.11	\$0.00	\$9,637.11	0.1167	77.33%
Natural Gas	213	CCF	\$168.36	\$0.00	\$168.36	0.7904	1.35%
Water	684	CCF	\$2,065.98	\$0.00	\$2,065.98	3.0204	16.58%
Sewer	262	CCF	\$590.79	\$0.00	\$590.79	2.2549	4.74%
	То	tal Cost:	\$12,462.24	\$0.00	\$12,46	2.24	



Electricity Natural Gas Sewer Water	77.3% 1.4% 4.7% 16.6%
Total:	100.0%

Energy CAP

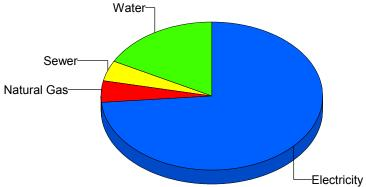
Cost Avoidance Program

Cost Summary Graph

Grouped by Energy Type

Energy Type	Use	Units	Meter Cost	Special Charges	Total Cost	Avg Unit Cost	% of Total Cost
Site: HILLSIDE ELEME	NTARY - HILLSIDE ELE	MENTARY					
Electricity	45,260	KWH	\$5,927.90	\$0.00	\$5,927.90	0.1310	73.60%
Natural Gas	304	CCF	\$385.32	\$0.00	\$385.32	1.2675	4.78%
Water	375	CCF	\$1,386.49	\$0.00	\$1,386.49	3.6973	17.22%
Sewer	100	CCF	\$354.15	\$0.00	\$354.15	3.5415	4.40%
	То	tal Cost:	\$8,053.86	\$0.00	\$8,05	3.86	





Electricity Natural Gas Sewer Water Total:	73.6% 4.8% 4.4% 17.2% 100.0%
--	--

Energy CAP

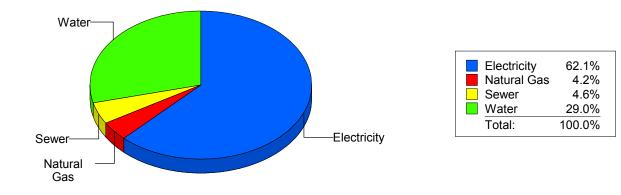
Cost Avoidance Program

Cost Summary Graph

Grouped by Energy Type

Energy Type	Use	Units	Meter Cost	Special Charges	Total Cost	Avg Unit Cost	% of Total Cost
Site: HOUSTON INTER	MEDIATE - HOUSTON I	NTERMEDI	ATE				
Electricity	42,469	KWH	\$4,919.75	\$0.00	\$4,919.75	0.1158	62.14%
Natural Gas	298	CCF	\$335.28	\$0.00	\$335.28	1.1251	4.23%
Water	546	CCF	\$2,297.64	\$0.00	\$2,297.64	4.2081	29.02%
Sewer	100	CCF	\$365.08	\$0.00	\$365.08	3.6508	4.61%
	То	tal Cost:	\$7,917.75	\$0.00	\$7,91	7.75	

For HOUSTON INTERMEDIATE



Energy CAP

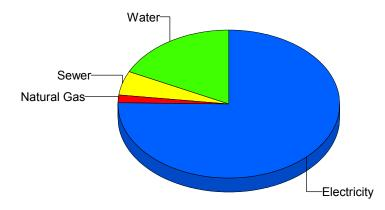
Cost Avoidance Program

Cost Summary Graph

Grouped by Energy Type

Energy Type	Use	Units	Meter Cost	Special Charges	Total Cost	Avg Unit Cost	% of Total Cost
Site: MOYE - HR MOYE							
Electricity	78,840	KWH	\$9,356.11	\$0.00	\$9,356.11	0.1187	75.36%
Natural Gas	259	CCF	\$194.42	\$0.00	\$194.42	0.7507	1.57%
Water	476	CCF	\$2,219.21	\$0.00	\$2,219.21	4.6622	17.87%
Sewer	302	CCF	\$645.99	\$0.00	\$645.99	2.1390	5.20%
	То	tal Cost:	\$12,415.73	\$0.00	\$12,41	5.73	





Electricity Natural Gas Sewer Water	75.4% 1.6% 5.2% 17.9%
Total:	100.0%

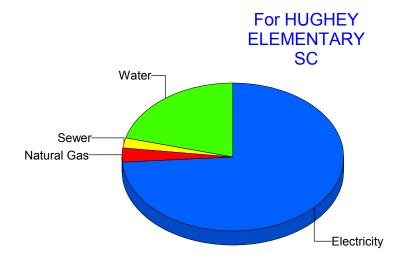
Energy CAP

Cost Avoidance Program

Cost Summary Graph

Grouped by Energy Type

Energy Type	Use	Units	Meter Cost	Special Charges	Total Cost	Avg Unit Cost	% of Total Cost
Site: HUGHEY ELEME	NTARY SC - HUGHEY E	LEMENTAR	Y SC				
Electricity	49,436	KWH	\$6,681.71	\$0.00	\$6,681.71	0.1352	73.85%
Natural Gas	182	CCF	\$269.89	\$0.00	\$269.89	1.4829	2.98%
Water	387	CCF	\$1,887.15	\$0.00	\$1,887.15	4.8764	20.86%
Sewer	54	CCF	\$209.16	\$0.00	\$209.16	3.8733	2.31%
	То	tal Cost:	\$9,047.91	\$0.00	\$9,04	7.91	



Electricity Natural Gas Sewer Water Total:	73.8% 3.0% 2.3% 20.9% 100.0%
Total:	100.0%

Energy CAP

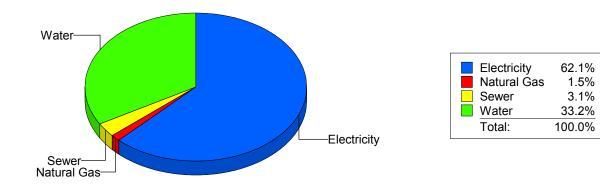
Cost Avoidance Program

Cost Summary Graph

Grouped by Energy Type

Energy Type	Use	Units	Meter Cost	Special Charges	Total Cost	Avg Unit Cost	% of Total Cost
Site: IRVIN HIGH SCHC	OL - IRVIN HIGH SCHO	OL					
Electricity	146,422	KWH	\$17,133.39	\$0.00	\$17,133.39	0.1170	62.13%
Natural Gas	553	CCF	\$419.18	\$0.00	\$419.18	0.7580	1.52%
Water	2,490	CCF	\$9,165.03	\$0.00	\$9,165.03	3.6807	33.23%
Sewer	515	CCF	\$859.53	\$0.00	\$859.53	1.6690	3.12%
	То	al Cost:	\$27,577.13	\$0.00	\$27,57	7.13	

For IRVIN HIGH SCHOOL



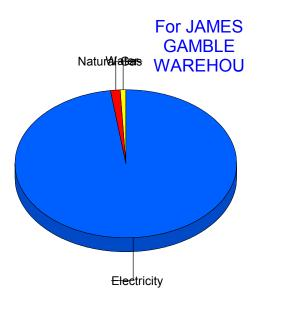
Energy CAP

Cost Avoidance Program

Cost Summary Graph

Grouped by Energy Type

Energy Type	Use	Units	Meter Cost	Special Charges	Total Cost	Avg Unit Cost	% of Total Cost
Site: JAMES GAMBLE V	VAREHOU - JAMES G		REHOU				
Electricity	33,400	KWH	\$4,703.16	\$0.00	\$4,703.16	0.1408	97.90%
Natural Gas	4	CCF	\$61.36	\$0.00	\$61.36	15.3400	1.28%
Water	0	CCF	\$39.32	\$0.00	\$39.32	0.0000	0.82%
	Το	al Cost:	\$4,803.84	\$0.00	\$4,80	3.84	



Electricity Natural Gas Water Total:	97.9% 1.3% 0.8% 100.0%
--------------------------------------	---------------------------------

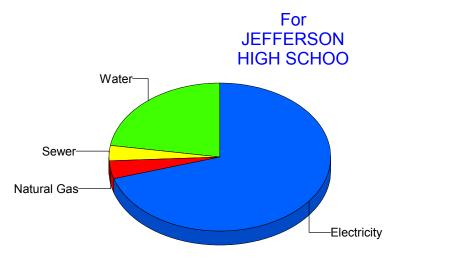
Energy CAP

Cost Avoidance Program

Cost Summary Graph

Grouped by Energy Type

Energy Type	Use	Units	Meter Cost	Special Charges	Total Cost	Avg Unit Cost	% of Total Cost
Site: JEFFERSON HIGI	H SCHOO - JEFFERSON	I HIGH SCH	100				
Electricity	143,453	KWH	\$16,887.22	\$0.00	\$16,887.22	0.1177	70.33%
Natural Gas	907	CCF	\$934.53	\$0.00	\$934.53	1.0304	3.89%
Water	1,877	CCF	\$5,375.07	\$0.00	\$5,375.07	2.8636	22.38%
Sewer	321	CCF	\$815.65	\$0.00	\$815.65	2.5410	3.40%
	Tot	al Cost:	\$24,012.47	\$0.00	\$24,01	2.47	



Electricit Natural Sewer Water	
Total:	100.0%

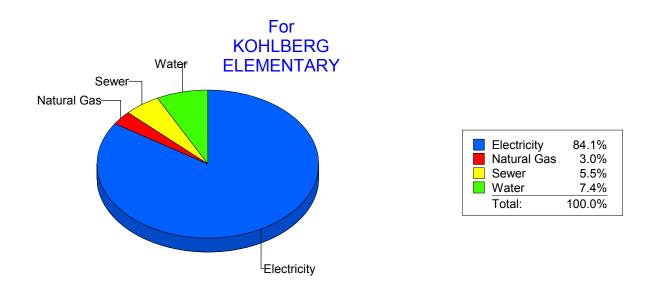
Energy CAP

Cost Avoidance Program

Cost Summary Graph

Grouped by Energy Type

Energy Type	Use	Units	Meter Cost	Special Charges	Total Cost	Avg Unit Cost	% of Total Cost
Site: KOHLBERG ELE	MENTARY - KOHLBERG	ELEMENT	ARY				
Electricity	57,060	KWH	\$7,041.94	\$0.00	\$7,041.94	0.1234	84.10%
Natural Gas	253	CCF	\$250.22	\$0.00	\$250.22	0.9890	2.99%
Water	265	CCF	\$618.15	\$0.00	\$618.15	2.3326	7.38%
Sewer	189	CCF	\$463.16	\$0.00	\$463.16	2.4506	5.53%
	Tot	al Cost:	\$8,373.47	\$0.00	\$8,37	3.47	



Energy CAP

Cost Avoidance Program

Cost Summary Graph

Grouped by Energy Type

Energy Type	Use	Units	Meter Cost	Special Charges	Total Cost	Avg Unit Cost	% of Total Cost
Site: L. B. JOHNSON E	LEMEN - L. B. JOHNSC	N ELEMEN					
Electricity	16,000	KWH	\$2,006.51	\$0.00	\$2,006.51	0.1254	63.60%
Natural Gas	424	CCF	\$347.29	\$0.00	\$347.29	0.8191	11.01%
Water	247	CCF	\$456.36	\$0.00	\$456.36	1.8476	14.46%
Sewer	142	CCF	\$344.79	\$0.00	\$344.79	2.4281	10.93%
	Tot	al Cost:	\$3,154.95	\$0.00	\$3,15	4.95	



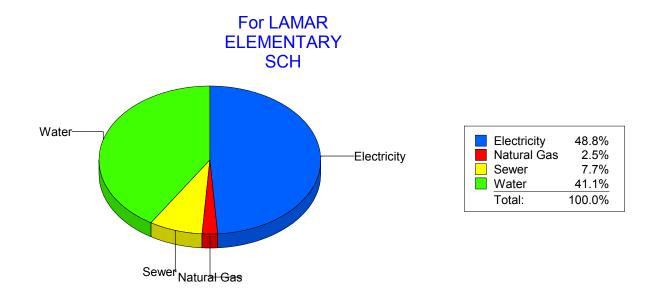
Energy CAP

Cost Avoidance Program

Cost Summary Graph

Grouped by Energy Type

Energy Type	Use	Units	Meter Cost	Special Charges	Total Cost	Avg Unit Cost	% of Total Cost
Site: LAMAR ELEMEN	TARY SCH - LAMAR EL	EMENTARY	SCH				
Electricity	38,400	кwн	\$4,846.23	\$0.00	\$4,846.23	0.1262	48.77%
Natural Gas	139	CCF	\$245.57	\$0.00	\$245.57	1.7667	2.47%
Water	1,135	CCF	\$4,084.95	\$0.00	\$4,084.95	3.5991	41.11%
Sewer	287	CCF	\$761.04	\$0.00	\$761.04	2.6517	7.66%
	То	tal Cost:	\$9,937.79	\$0.00	\$9,93	7.79	



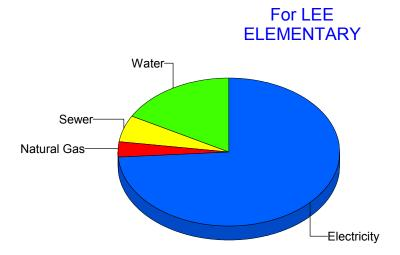
Energy CAP

Cost Avoidance Program

Cost Summary Graph

Grouped by Energy Type

Energy Type	Use	Units	Meter Cost	Special Charges	Total Cost	Avg Unit Cost	% of Total Cost
Site: LEE ELEMENTAR	Y - LEE ELEMENTARY						
Electricity	39,060	KWH	\$5,306.32	\$0.00	\$5,306.32	0.1359	73.86%
Natural Gas	334	CCF	\$236.83	\$0.00	\$236.83	0.7091	3.30%
Water	300	CCF	\$1,208.92	\$0.00	\$1,208.92	4.0297	16.83%
Sewer	108	CCF	\$431.78	\$0.00	\$431.78	3.9980	6.01%
	То	tal Cost:	\$7,183.85	\$0.00	\$7,18	3.85	



Electricity Natural Gas Sewer Water Total:	73.9% 3.3% 6.0% 16.8% 100.0%
--	--

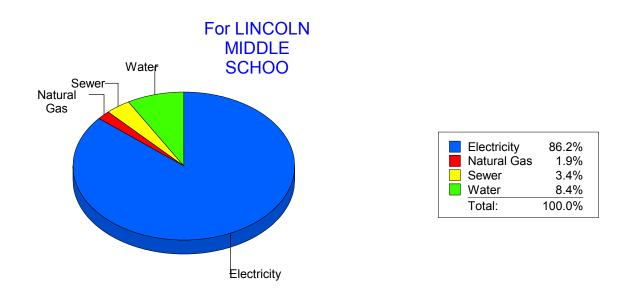
Energy CAP

Cost Avoidance Program

Cost Summary Graph

Grouped by Energy Type

Energy Type	Use	Units	Meter Cost	Special Charges	Total Cost	Avg Unit Cost	% of Total Cost
Site: LINCOLN MIDDLE	SCHOO - LINCOLN M	DDLE SCH	00				
Electricity	135,900	KWH	\$16,446.13	\$0.00	\$16,446.13	0.1210	86.23%
Natural Gas	574	CCF	\$371.11	\$0.00	\$371.11	0.6465	1.95%
Water	746	CCF	\$1,610.79	\$0.00	\$1,610.79	2.1592	8.45%
Sewer	359	CCF	\$644.25	\$0.00	\$644.25	1.7946	3.38%
	То	tal Cost:	\$19,072.28	\$0.00	\$19.07	2.28	



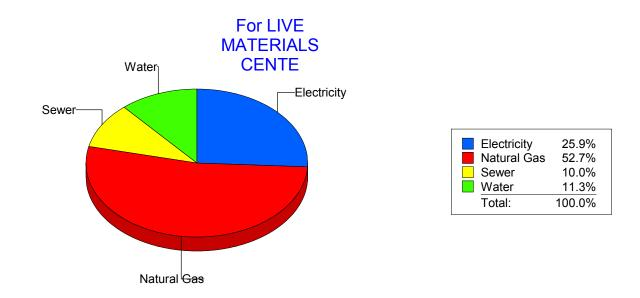
Energy CAP

Cost Avoidance Program

Cost Summary Graph

Grouped by Energy Type

Energy Type	Use	Units	Meter Cost	Special Charges	Total Cost	Avg Unit Cost	% of Total Cost
Site: LIVE MATERIALS	CENTE - LIVE MATERI	ALS CENTE					
Electricity	221	KWH	\$60.04	\$0.00	\$60.04	0.2717	25.91%
Natural Gas	7	CCF	\$122.18	\$0.00	\$122.18	17.4543	52.73%
Water	2	CCF	\$26.26	\$0.00	\$26.26	13.1300	11.33%
Sewer	1	CCF	\$23.24	\$0.00	\$23.24	23.2400	10.03%
	То	tal Cost:	\$231.72	\$0.00	\$23	1.72	



Energy CAP

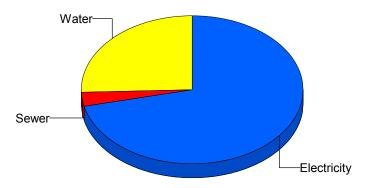
Cost Avoidance Program

Cost Summary Graph

Grouped by Energy Type

Energy Type	Use	Units	Meter Cost	Special Charges	Total Cost	Avg Unit Cost	% of Total Cost
Site: LOGAN ELEMENTA	RY - LOGAN ELEMEN	ITARY					
Electricity	31,020	KWH	\$4,044.73	\$0.00	\$4,044.73	0.1304	71.32%
Water	375	CCF	\$1,457.27	\$0.00	\$1,457.27	3.8861	25.69%
Sewer	74	CCF	\$169.44	\$0.00	\$169.44	2.2897	2.99%
	Tot	al Cost:	\$5,671.44	\$0.00	\$5,67	1.44	

For LOGAN ELEMENTARY



Electricity Sewer Water	71.3% 3.0% 25.7%
Total:	100.0%

Energy CAP

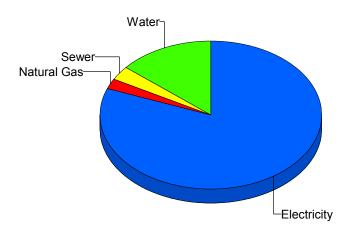
Cost Avoidance Program

Cost Summary Graph

Grouped by Energy Type

Energy Type	Use	Units	Meter Cost	Special Charges	Total Cost	Avg Unit Cost	% of Total Cost
Site: LUNDY - LUNDY							
Electricity	66,200	KWH	\$9,233.32	\$0.00	\$9,233.32	0.1395	80.90%
Natural Gas	242	CCF	\$234.89	\$0.00	\$234.89	0.9706	2.06%
Water	439	CCF	\$1,577.78	\$0.00	\$1,577.78	3.5940	13.82%
Sewer	100	CCF	\$367.23	\$0.00	\$367.23	3.6723	3.22%
	Tot	al Cost:	\$11,413.22	\$0.00	\$11,41	3.22	





 Electricity Natural Gas Sewer Water Total: 	80.9% 2.1% 3.2% 13.8% 100.0%
--	--

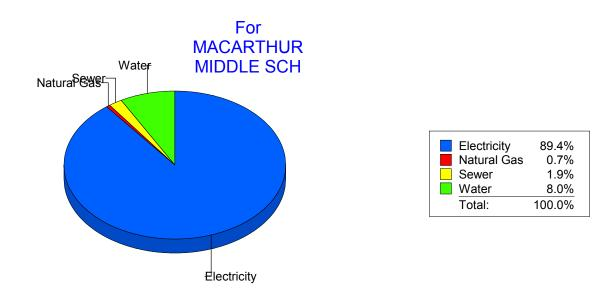
Energy CAP

Cost Avoidance Program

Cost Summary Graph

Grouped by Energy Type

Energy Type	Use	Units	Meter Cost	Special Charges	Total Cost	Avg Unit Cost	% of Total Cost
Site: MACARTHUR MI	DDLE SCH - MACARTHU	JR MIDDLE	SCH				
Electricity	111,080	KWH	\$14,997.81	\$0.00	\$14,997.81	0.1350	89.40%
Natural Gas	112	CCF	\$111.24	\$0.00	\$111.24	0.9932	0.66%
Water	377	CCF	\$1,348.80	\$0.00	\$1,348.80	3.5777	8.04%
Sewer	123	CCF	\$318.57	\$0.00	\$318.57	2.5900	1.90%
	Tot	al Cost:	\$16,776.42	\$0.00	\$16.77	6.42	



Energy CAP

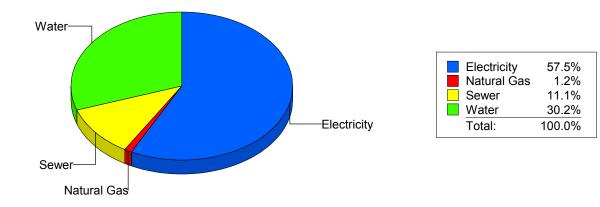
Cost Avoidance Program

Cost Summary Graph

Grouped by Energy Type

Energy Type	Use	Units	Meter Cost	Special Charges	Total Cost	Avg Unit Cost	% of Total Cost
Site: MAGOFFIN MIDD	LE SCHO - MAGOFFIN	MIDDLE SC	но				
Electricity	23,994	KWH	\$2,956.44	\$0.00	\$2,956.44	0.1232	57.45%
Natural Gas	9	CCF	\$63.61	\$0.00	\$63.61	7.0678	1.24%
Water	616	CCF	\$1,554.51	\$0.00	\$1,554.51	2.5236	30.21%
Sewer	248	CCF	\$571.47	\$0.00	\$571.47	2.3043	11.11%
	Tot	al Cost:	\$5,146.03	\$0.00	\$5,14	6.03	

For MAGOFFIN MIDDLE SCHO



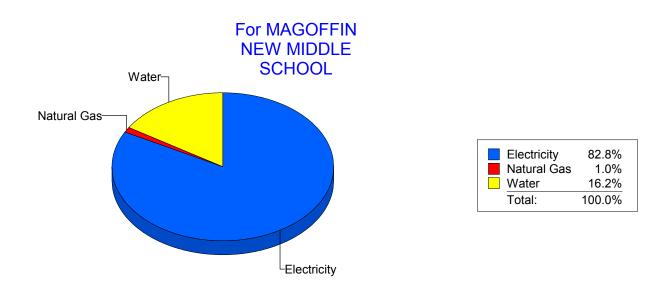
Energy CAP

Cost Avoidance Program

Cost Summary Graph

Grouped by Energy Type

Energy Type	Use	Units	Meter Cost	Special Charges	Total Cost	Avg Unit Cost	% of Total Cost
Site: MAGOFFINMIDDL	ESCHOOLN047 - MAG	OFFIN NEW	MIDDLE SCHOOL				
Electricity	151,000	KWH	\$14,481.75	\$0.00	\$14,481.75	0.0959	82.79%
Natural Gas	220	CCF	\$172.34	\$0.00	\$172.34	0.7834	0.99%
Water	708	CCF	\$2,838.29	\$0.00	\$2,838.29	4.0089	16.23%
	То	tal Cost:	\$17,492.38	\$0.00	\$17,49	2.38	



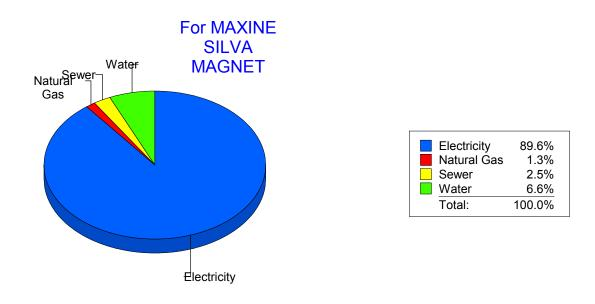
Energy CAP

Cost Avoidance Program

Cost Summary Graph

Grouped by Energy Type

Energy Type	Use	Units	Meter Cost	Special Charges	Total Cost	Avg Unit Cost	% of Total Cost
Site: MAXINE SILVA M	AGNET - MAXINE SILVA	MAGNET					
Electricity	79,500	KWH	\$9,371.87	\$0.00	\$9,371.87	0.1179	89.56%
Natural Gas	160	CCF	\$138.40	\$0.00	\$138.40	0.8650	1.32%
Water	224	CCF	\$690.75	\$0.00	\$690.75	3.0837	6.60%
Sewer	83	CCF	\$263.37	\$0.00	\$263.37	3.1731	2.52%
	То	al Cost:	\$10,464.39	\$0.00	\$10.46	4.39	



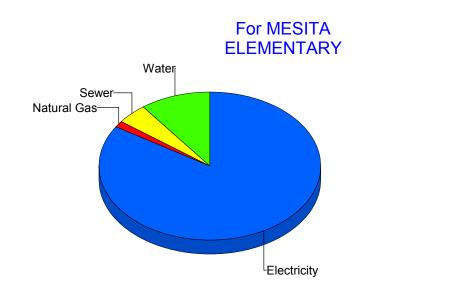
Energy CAP

Cost Avoidance Program

Cost Summary Graph

Grouped by Energy Type

Energy Type	Use	Units	Meter Cost	Special Charges	Total Cost	Avg Unit Cost	% of Total Cost
Site: MESITA ELEMEN	TARY - MESITA ELEME	NTARY					
Electricity	113,040	KWH	\$13,208.34	\$0.00	\$13,208.34	0.1168	83.87%
Natural Gas	232	CCF	\$238.66	\$0.00	\$238.66	1.0287	1.52%
Water	602	CCF	\$1,609.28	\$0.00	\$1,609.28	2.6732	10.22%
Sewer	335	CCF	\$691.53	\$0.00	\$691.53	2.0643	4.39%
	То	al Cost:	\$15,747.81	\$0.00	\$15,74	7.81	



Electricity	83.9% 1.5%
Sewer	4.4%
Water	10.2%
Total:	100.0%

Energy CAP

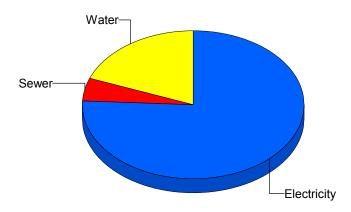
Cost Avoidance Program

Cost Summary Graph

Grouped by Energy Type

Energy Type	Use	Units	Meter Cost	Special Charges	Total Cost	Avg Unit Cost	% of Total Cost
Site: MILAM ELEMENT	ARY - MILAM ELEMEN	ARY					
Electricity	27,000	KWH	\$3,442.99	\$0.00	\$3,442.99	0.1275	75.89%
Water	221	CCF	\$870.76	\$0.00	\$870.76	3.9401	19.19%
Sewer	54	CCF	\$223.35	\$0.00	\$223.35	4.1361	4.92%
	Tot	al Cost:	\$4,537.10	\$0.00	\$4,53	7.10	

For MILAM ELEMENTARY



Electricity	75.9%
Sewer	4.9%
Water	19.2%
Total:	100.0%

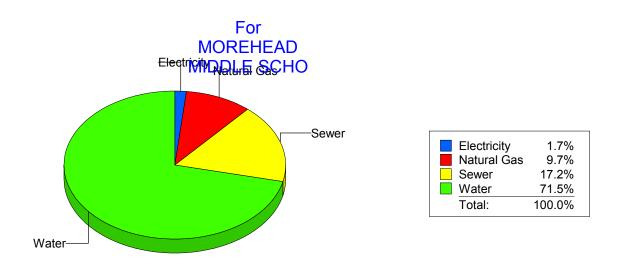
Energy CAP

Cost Avoidance Program

Cost Summary Graph

Grouped by Energy Type

Energy Type	Use	Units	Meter Cost	Special Charges	Total Cost	Avg Unit Cost	% of Total Cost
Site: MOREHEAD MID	DLE SCHO - MOREHEA	D MIDDLE S	СНО				
Electricity	454	KWH	\$52.99	\$0.00	\$52.99	0.1167	1.68%
Natural Gas	457	CCF	\$306.42	\$0.00	\$306.42	0.6705	9.70%
Water	1,136	CCF	\$2,258.28	\$0.00	\$2,258.28	1.9879	71.46%
Sewer	227	CCF	\$542.49	\$0.00	\$542.49	2.3898	17.17%
	Tot	al Cost:	\$3,160.18	\$0.00	\$3,16	0.18	



Energy CAP

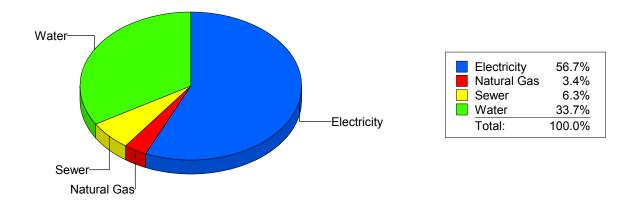
Cost Avoidance Program

Cost Summary Graph

Grouped by Energy Type

Energy Type	Use	Units	Meter Cost	Special Charges	Total Cost	Avg Unit Cost	% of Total Cost
Site: NEWMAN ELEME	NTARY - NEWMAN ELE	MENTARY					
Electricity	28,580	KWH	\$3,922.83	\$0.00	\$3,922.83	0.1373	56.69%
Natural Gas	115	CCF	\$231.97	\$0.00	\$231.97	2.0171	3.35%
Water	753	CCF	\$2,330.71	\$0.00	\$2,330.71	3.0952	33.68%
Sewer	227	CCF	\$434.09	\$0.00	\$434.09	1.9123	6.27%
	То	tal Cost:	\$6,919.60	\$0.00	\$6,91	9.60	

For NEWMAN ELEMENTARY



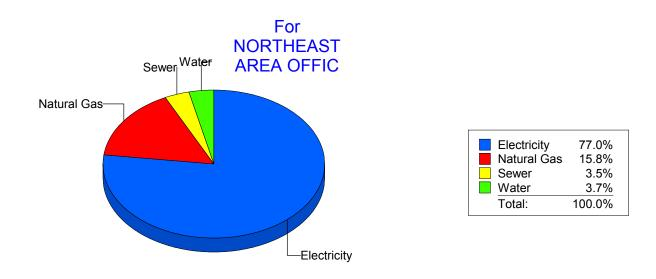
Energy CAP

Cost Avoidance Program

Cost Summary Graph

Grouped by Energy Type

Energy Type	Use	Units	Meter Cost	Special Charges	Total Cost	Avg Unit Cost	% of Total Cost
Site: NORTHEAST ARE	A OFFIC - NORTHEAS	T AREA OFI	FIC				
Electricity	9,280	KWH	\$1,199.29	\$0.00	\$1,199.29	0.1292	77.03%
Natural Gas	17	CCF	\$245.74	\$0.00	\$245.74	14.4553	15.78%
Water	7	CCF	\$57.20	\$0.00	\$57.20	8.1714	3.67%
Sewer	8	CCF	\$54.76	\$0.00	\$54.76	6.8450	3.52%
	Το	al Cost:	\$1,556.99	\$0.00	\$1,55	6.99	



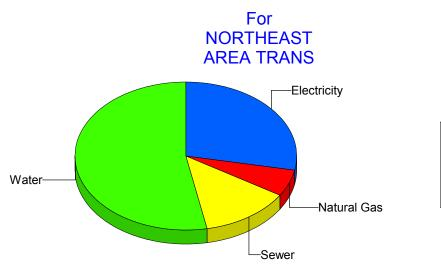
Energy CAP

Cost Avoidance Program

Cost Summary Graph

Grouped by Energy Type

Energy Type	Use	Units	Meter Cost	Special Charges	Total Cost	Avg Unit Cost	% of Total Cost
Site: NORTHEAST ARE	A TRANS - NORTHEA	ST AREA TR	ANS				
Electricity	6,225	кwн	\$616.84	\$0.00	\$616.84	0.0991	27.99%
Natural Gas	20	CCF	\$128.03	\$0.00	\$128.03	6.4015	5.81%
Water	249	CCF	\$1,169.03	\$0.00	\$1,169.03	4.6949	53.04%
Sewer	44	CCF	\$289.95	\$0.00	\$289.95	6.5898	13.16%
	То	tal Cost:	\$2,203.85	\$0.00	\$2,20	3.85	



Electricity Natural Gas	28.0% 5.8%
Sewer	13.2%
Water Total:	53.0% 100.0%

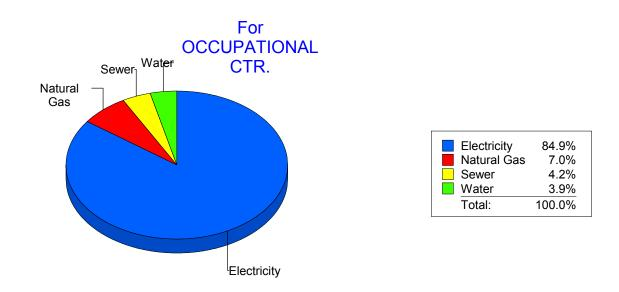
Energy CAP

Cost Avoidance Program

Cost Summary Graph

Grouped by Energy Type

Energy Type	Use	Units	Meter Cost	Special Charges	Total Cost	Avg Unit Cost	% of Total Cost
Site: OCCUPATIONAL	CTR OCCUPATIONAL	CTR.					
Electricity	8,200	KWH	\$1,197.87	\$0.00	\$1,197.87	0.1461	84.89%
Natural Gas	88	CCF	\$99.06	\$0.00	\$99.06	1.1257	7.02%
Water	6	CCF	\$55.12	\$0.00	\$55.12	9.1867	3.91%
Sewer	4	CCF	\$59.03	\$0.00	\$59.03	14.7575	4.18%
	То	tal Cost:	\$1,411.08	\$0.00	\$1,41 [,]	1.08	



Energy CAP

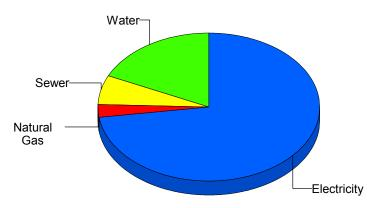
Cost Avoidance Program

Cost Summary Graph

Grouped by Energy Type

Energy Type	Use	Units	Meter Cost	Special Charges	Total Cost	Avg Unit Cost	% of Total Cost
Site: PARK ELEMENTA	RY - PARK ELEMENTA	RY					
Electricity	31,407	KWH	\$4,834.02	\$0.00	\$4,834.02	0.1539	72.70%
Natural Gas	137	CCF	\$183.20	\$0.00	\$183.20	1.3372	2.76%
Water	419	CCF	\$1,193.67	\$0.00	\$1,193.67	2.8489	17.95%
Sewer	181	CCF	\$437.93	\$0.00	\$437.93	2.4195	6.59%
	То	al Cost:	\$6,648.82	\$0.00	\$6,64	8.82	

For PARK ELEMENTARY



Electricity Natural Gas Sewer Water Total:	72.7% 2.8% 6.6% 18.0% 100.0%
--	--

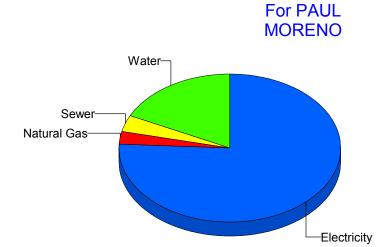
Energy CAP

Cost Avoidance Program

Cost Summary Graph

Grouped by Energy Type

Energy Type	Use	Units	Meter Cost	Special Charges	Total Cost	Avg Unit Cost	% of Total Cost
Site: PAUL MORENO -	PAUL MORENO						
Electricity	69,300	KWH	\$8,476.65	\$0.00	\$8,476.65	0.1223	75.95%
Natural Gas	346	CCF	\$303.15	\$0.00	\$303.15	0.8762	2.72%
Water	487	CCF	\$1,993.14	\$0.00	\$1,993.14	4.0927	17.86%
Sewer	134	CCF	\$387.26	\$0.00	\$387.26	2.8900	3.47%
	То	tal Cost:	\$11,160.20	\$0.00	\$11,16	0.20	



Electricity Natural Gas Sewer Water Total:	76.0% 2.7% 3.5% 17.9% 100.0%
--	--

Energy CAP

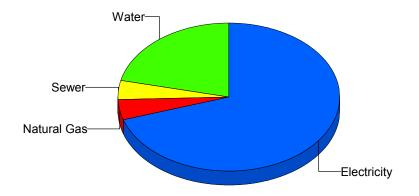
Cost Avoidance Program

Cost Summary Graph

Grouped by Energy Type

Energy Type	Use	Units	Meter Cost	Special Charges	Total Cost	Avg Unit Cost	% of Total Cost
Site: POLK ELEMENTA	RY - POLK ELEMENTA	RY					
Electricity	41,000	кwн	\$4,845.91	\$0.00	\$4,845.91	0.1182	69.98%
Natural Gas	364	CCF	\$313.32	\$0.00	\$313.32	0.8608	4.52%
Water	397	CCF	\$1,488.76	\$0.00	\$1,488.76	3.7500	21.50%
Sewer	93	CCF	\$277.17	\$0.00	\$277.17	2.9803	4.00%
	То	tal Cost:	\$6,925.16	\$0.00	\$6,92	5.16	

For POLK ELEMENTARY



 Electricity Natural Gas Sewer Water 	70.0% 4.5% 4.0% 21.5%

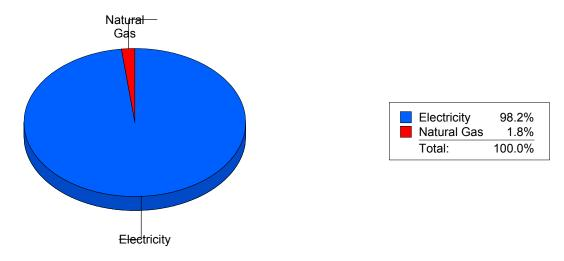
Energy CAP

Cost Avoidance Program

Cost Summary Graph

Grouped by Energy Type

Energy Type	Use	Units	Meter Cost	Special Charges	Total Cost	Avg Unit Cost	% of Total Cost
Site: POWELL - POWELL							
Electricity	74,520	KWH	\$11,140.52	\$0.00	\$11,140.52	0.1495	98.18%
Natural Gas	280	CCF	\$206.29	\$0.00	\$206.29	0.7368	1.82%
	Tot	al Cost:	\$11,346.81	\$0.00	\$11,34	6.81	





Energy CAP

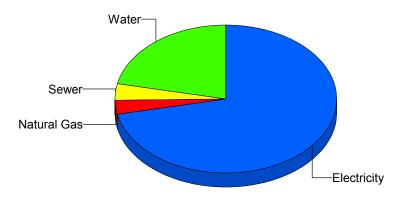
Cost Avoidance Program

Cost Summary Graph

Grouped by Energy Type

Energy Type	Use	Units	Meter Cost	Special Charges	Total Cost	Avg Unit Cost	% of Total Cost
Site: PUTNAM ELEMEN	NTARY - PUTNAM ELEN	IENTARY					
Electricity	36,249	KWH	\$4,965.80	\$0.00	\$4,965.80	0.1370	71.66%
Natural Gas	200	CCF	\$220.54	\$0.00	\$220.54	1.1027	3.18%
Water	447	CCF	\$1,505.93	\$0.00	\$1,505.93	3.3690	21.73%
Sewer	115	CCF	\$237.35	\$0.00	\$237.35	2.0639	3.43%
	То	tal Cost:	\$6,929.62	\$0.00	\$6,92	9.62	





Electricity Natural Gas Sewer Water Total:	71.7% 3.2% 3.4% 21.7%
Total:	100.0%

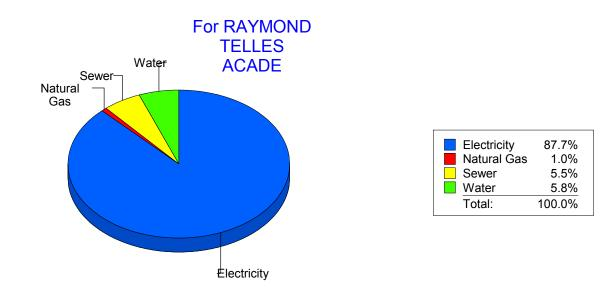
Energy CAP

Cost Avoidance Program

Cost Summary Graph

Grouped by Energy Type

Energy Type	Use	Units	Meter Cost	Special Charges	Total Cost	Avg Unit Cost	% of Total Cost
Site: RAYMOND TELLE	ES ACADE - RAYMOND	TELLES AC	ADE				
Electricity	39,400	KWH	\$5,147.43	\$0.00	\$5,147.43	0.1306	87.72%
Natural Gas	0	CCF	\$59.52	\$0.00	\$59.52	0.0000	1.01%
Water	115	CCF	\$338.39	\$0.00	\$338.39	2.9425	5.77%
Sewer	126	CCF	\$322.71	\$0.00	\$322.71	2.5612	5.50%
	Το	al Cost:	\$5,868.05	\$0.00	\$5,86	8.05	



Energy CAP

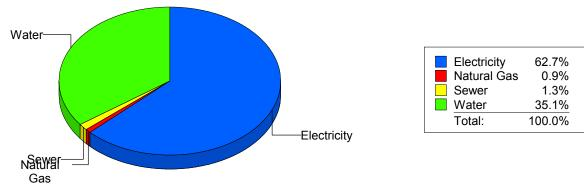
Cost Avoidance Program

Cost Summary Graph

Grouped by Energy Type

Energy Type	Use	Units	Meter Cost	Special Charges	Total Cost	Avg Unit Cost	% of Total Cost
Site: RICHARDSON MII	DDLE - RICHARDSON	/IDDLE					
Electricity	117,900	KWH	\$13,867.14	\$0.00	\$13,867.14	0.1176	62.70%
Natural Gas	281	CCF	\$206.85	\$0.00	\$206.85	0.7361	0.94%
Water	1,545	CCF	\$7,764.24	\$0.00	\$7,764.24	5.0254	35.11%
Sewer	93	CCF	\$277.17	\$0.00	\$277.17	2.9803	1.25%
	То	al Cost:	\$22,115.40	\$0.00	\$22,11	5.40	





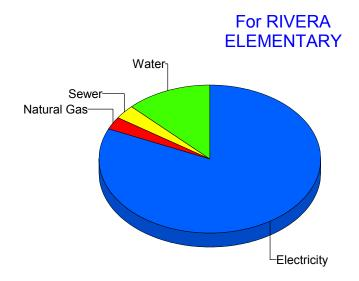
Energy CAP

Cost Avoidance Program

Cost Summary Graph

Grouped by Energy Type

Energy Type	Use	Units	Meter Cost	Special Charges	Total Cost	Avg Unit Cost	% of Total Cost
Site: RIVERA ELEMEN	TARY - RIVERA ELEME	NTARY					
Electricity	68,280	KWH	\$9,175.36	\$0.00	\$9,175.36	0.1344	81.79%
Natural Gas	417	CCF	\$283.81	\$0.00	\$283.81	0.6806	2.53%
Water	469	CCF	\$1,392.68	\$0.00	\$1,392.68	2.9695	12.41%
Sewer	158	CCF	\$366.87	\$0.00	\$366.87	2.3220	3.27%
	То	tal Cost:	\$11,218.72	\$0.00	\$11,21	8.72	



Electricity Natural Gas Sewer Water	81.8% 2.5% 3.3% 12.4%
Total:	100.0%

Energy CAP

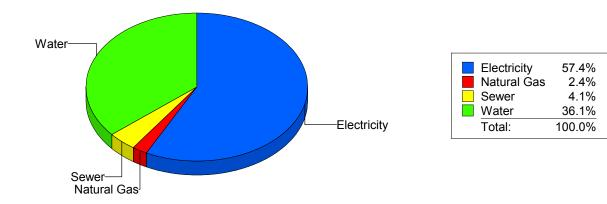
Cost Avoidance Program

Cost Summary Graph

Grouped by Energy Type

Energy Type	Use	Units	Meter Cost	Special Charges	Total Cost	Avg Unit Cost	% of Total Cost
Site: ROBERTS ELEME	NTARY - ROBERTS EL	EMENTARY	,				
Electricity	48,067	KWH	\$5,715.70	\$0.00	\$5,715.70	0.1189	57.37%
Natural Gas	239	CCF	\$241.09	\$0.00	\$241.09	1.0087	2.42%
Water	934	CCF	\$3,595.65	\$0.00	\$3,595.65	3.8497	36.09%
Sewer	182	CCF	\$410.92	\$0.00	\$410.92	2.2578	4.12%
	То	al Cost:	\$9,963.36	\$0.00	\$9,96	3.36	

For ROBERTS ELEMENTARY



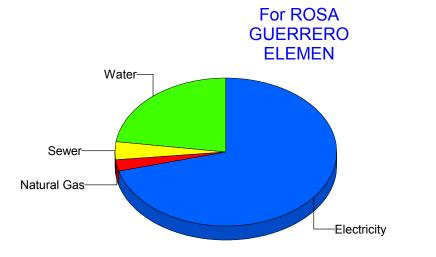
Energy CAP

Cost Avoidance Program

Cost Summary Graph

Grouped by Energy Type

Energy Type	Use	Units	Meter Cost	Special Charges	Total Cost	Avg Unit Cost	% of Total Cost
Site: ROSA GUERRER	D ELEMEN - ROSA GUE	ERRERO EL	EMEN				
Electricity	47,900	KWH	\$6,747.28	\$0.00	\$6,747.28	0.1409	70.93%
Natural Gas	196	CCF	\$217.90	\$0.00	\$217.90	1.1117	2.29%
Water	869	CCF	\$2,170.90	\$0.00	\$2,170.90	2.4982	22.82%
Sewer	116	CCF	\$376.23	\$0.00	\$376.23	3.2434	3.96%
	То	al Cost:	\$9,512.31	\$0.00	\$9,51	2.31	



Electricity Natural Gas Sewer Water	70.9% 2.3% 4.0% 22.8%
Total:	100.0%

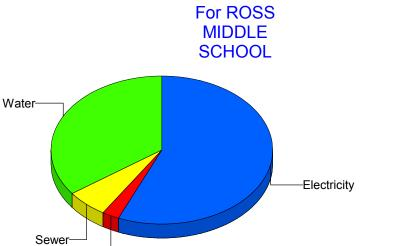
Energy CAP

Cost Avoidance Program

Cost Summary Graph

Grouped by Energy Type

Energy Type	Use	Units	Meter Cost	Special Charges	Total Cost	Avg Unit Cost	% of Total Cost
Site: ROSS MIDDLE SC	HOOL - ROSS MIDDLE	SCHOOL					
Electricity	73,528	KWH	\$9,532.07	\$0.00	\$9,532.07	0.1296	56.48%
Natural Gas	597	CCF	\$383.66	\$0.00	\$383.66	0.6426	2.27%
Water	2,093	CCF	\$5,899.42	\$0.00	\$5,899.42	2.8186	34.95%
Sewer	662	CCF	\$1,062.39	\$0.00	\$1,062.39	1.6048	6.29%
	Το	al Cost:	\$16,877.54	\$0.00	\$16,87	7.54	



Electricity Natural Gas Sewer Water	56.5% 2.3% 6.3% 35.0%
Total:	100.0%

Filters: Cost Center Name Not Equal To DoNotReport; Billing Period Equal To 201309All Meter CodesAll Group Names

Natural Gas

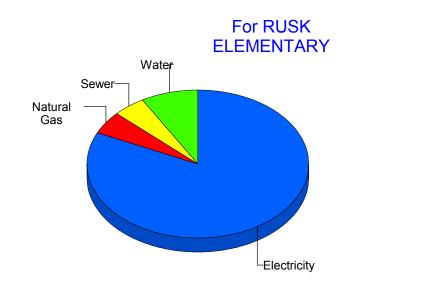
Energy CAP

Cost Avoidance Program

Cost Summary Graph

Grouped by Energy Type

Energy Type	Use	Units	Meter Cost	Special Charges	Total Cost	Avg Unit Cost	% of Total Cost
Site: RUSK ELEMENTA	RY - RUSK ELEMENTA	RY					
Electricity	33,660	KWH	\$4,392.68	\$0.00	\$4,392.68	0.1305	82.04%
Natural Gas	161	CCF	\$256.85	\$0.00	\$256.85	1.5953	4.80%
Water	163	CCF	\$439.47	\$0.00	\$439.47	2.6961	8.21%
Sewer	87	CCF	\$265.63	\$0.00	\$265.63	3.0532	4.96%
	То	tal Cost:	\$5,354.63	\$0.00	\$5,35	4.63	



Electricity Natural Gas Sewer Water Total:	82.0% 4.8% 5.0% 8.2% 100.0%
--	---

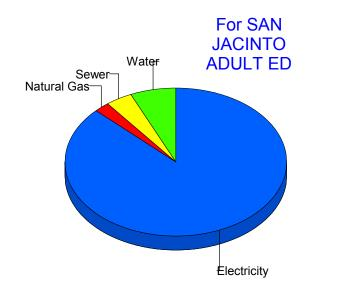
Energy CAP

Cost Avoidance Program

Cost Summary Graph

Grouped by Energy Type

Energy Type	Use	Units	Meter Cost	Special Charges	Total Cost	Avg Unit Cost	% of Total Cost
Site: SAN JACINTO AD	OULT ED - SAN JACINT) ADULT ED)				
Electricity	15,500	KWH	\$2,427.88	\$0.00	\$2,427.88	0.1566	87.18%
Natural Gas	0	CCF	\$59.52	\$0.00	\$59.52	0.0000	2.14%
Water	64	CCF	\$184.53	\$0.00	\$184.53	2.8833	6.63%
Sewer	33	CCF	\$112.86	\$0.00	\$112.86	3.4200	4.05%
	То	tal Cost:	\$2,784.79	\$0.00	\$2.78	4.79	



Electricity Natural Gas Sewer Water Total:	87.2% 2.1% 4.1% 6.6% 100.0%
--	---

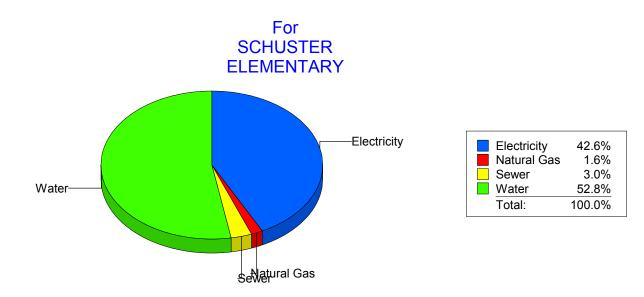
Energy CAP

Cost Avoidance Program

Cost Summary Graph

Grouped by Energy Type

Energy Type	Use	Units	Meter Cost	Special Charges	Total Cost	Avg Unit Cost	% of Total Cost
Site: SCHUSTER ELEN	IENTARY - SCHUSTER	ELEMENTA	RY				
Electricity	21,281	KWH	\$2,590.67	\$0.00	\$2,590.67	0.1217	42.61%
Natural Gas	88	CCF	\$99.06	\$0.00	\$99.06	1.1257	1.63%
Water	720	CCF	\$3,209.17	\$0.00	\$3,209.17	4.4572	52.79%
Sewer	82	CCF	\$180.48	\$0.00	\$180.48	2.2010	2.97%
	То	tal Cost:	\$6,079.38	\$0.00	\$6,07	9.38	



Energy CAP

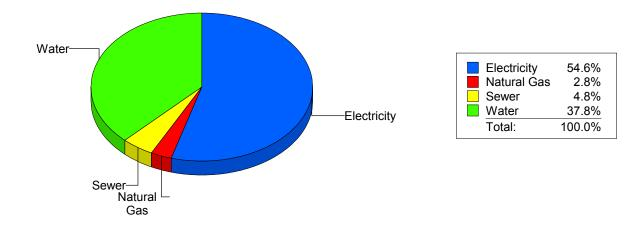
Cost Avoidance Program

Cost Summary Graph

Grouped by Energy Type

Energy Type	Use	Units	Meter Cost	Special Charges	Total Cost	Avg Unit Cost	% of Total Cost
Site: STANTON ELEME	NTARY - STANTON ELE	MENTARY					
Electricity	32,785	KWH	\$4,551.65	\$0.00	\$4,551.65	0.1388	54.56%
Natural Gas	224	CCF	\$233.96	\$0.00	\$233.96	1.0445	2.80%
Water	884	CCF	\$3,155.14	\$0.00	\$3,155.14	3.5692	37.82%
Sewer	203	CCF	\$400.97	\$0.00	\$400.97	1.9752	4.81%
	Tot	al Cost:	\$8,341.72	\$0.00	\$8,34	1.72	





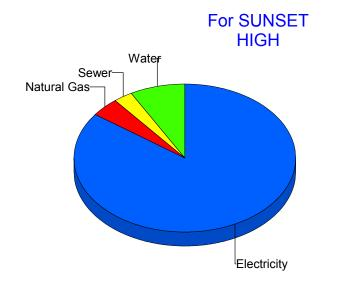
Energy CAP

Cost Avoidance Program

Cost Summary Graph

Grouped by Energy Type

Energy Type	Use	Units	Meter Cost	Special Charges	Total Cost	Avg Unit Cost	% of Total Cost
Site: SUNSET HIGH - S	SUNSET HIGH						
Electricity	22,400	KWH	\$2,826.66	\$0.00	\$2,826.66	0.1262	85.08%
Natural Gas	159	CCF	\$137.84	\$0.00	\$137.84	0.8669	4.15%
Water	64	CCF	\$267.21	\$0.00	\$267.21	4.1752	8.04%
Sewer	17	CCF	\$90.78	\$0.00	\$90.78	5.3400	2.73%
	То	tal Cost:	\$3,322.49	\$0.00	\$3,32	2.49	



Electricity Natural Gas	85.1% 4.1%
Sewer	2.7%
Water	8.0%
Total:	100.0%

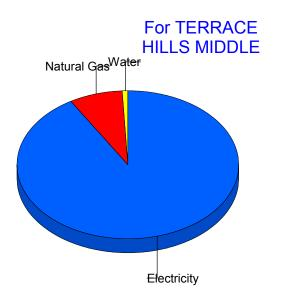
Energy CAP

Cost Avoidance Program

Cost Summary Graph

Grouped by Energy Type

Energy Type	Use	Units	Meter Cost	Special Charges	Total Cost	Avg Unit Cost	% of Total Cost
Site: TERRACE HILLS	MIDDLE - TERRACE HI	LLS MIDDLI	E				
Electricity	39,450	KWH	\$4,899.74	\$0.00	\$4,899.74	0.1242	91.49%
Natural Gas	566	CCF	\$416.15	\$0.00	\$416.15	0.7352	7.77%
Water	0	CCF	\$39.32	\$0.00	\$39.32	0.0000	0.73%
	Tot	al Cost:	\$5,355.21	\$0.00	\$5,35	5.21	



Electricity Natural Gas Water Total:	91.5% 7.8% 0.7% 100.0%
--------------------------------------	---------------------------------

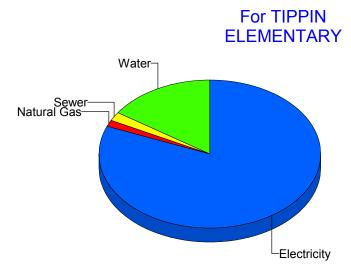
Energy CAP

Cost Avoidance Program

Cost Summary Graph

Grouped by Energy Type

Energy Type	Use	Units	Meter Cost	Special Charges	Total Cost	Avg Unit Cost	% of Total Cost
Site: TIPPIN - TIPPIN E	LEMENTARY						
Electricity	93,840	KWH	\$12,497.85	\$0.00	\$12,497.85	0.1332	81.16%
Natural Gas	242	CCF	\$184.80	\$0.00	\$184.80	0.7636	1.20%
Water	565	CCF	\$2,395.66	\$0.00	\$2,395.66	4.2401	15.56%
Sewer	124	CCF	\$319.95	\$0.00	\$319.95	2.5802	2.08%
	То	tal Cost:	\$15,398.26	\$0.00	\$15,39	8.26	



Energy CAP

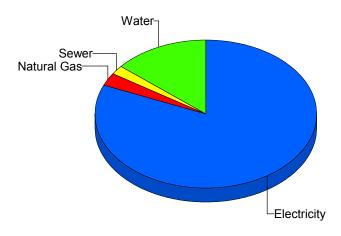
Cost Avoidance Program

Cost Summary Graph

Grouped by Energy Type

Energy Type	Use	Units	Meter Cost	Special Charges	Total Cost	Avg Unit Cost	% of Total Cost
Site: TOMLEA - TOM LEA							
Electricity	85,080	кwн	\$10,549.96	\$0.00	\$10,549.96	0.1240	81.38%
Natural Gas	528	CCF	\$346.02	\$0.00	\$346.02	0.6553	2.67%
Water	504	CCF	\$1,814.32	\$0.00	\$1,814.32	3.5998	14.00%
Sewer	76	CCF	\$253.71	\$0.00	\$253.71	3.3383	1.96%
	То	tal Cost:	\$12,964.01	\$0.00	\$12,96	4.01	





81.4%
2.7%
2.0%
14.0%
100.0%

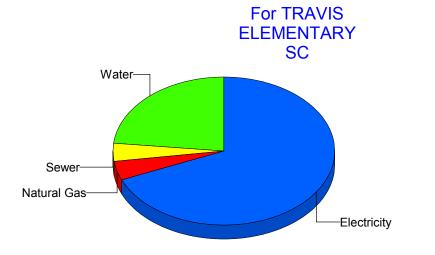
Energy CAP

Cost Avoidance Program

Cost Summary Graph

Grouped by Energy Type

Energy Type	Use	Units	Meter Cost	Special Charges	Total Cost	Avg Unit Cost	% of Total Cost
Site: TRAVIS ELEMEN	TARY SC - TRAVIS ELE	MENTARY S	С				
Electricity	30,603	KWH	\$3,971.47	\$0.00	\$3,971.47	0.1298	68.65%
Natural Gas	219	CCF	\$231.31	\$0.00	\$231.31	1.0562	4.00%
Water	382	CCF	\$1,345.70	\$0.00	\$1,345.70	3.5228	23.26%
Sewer	84	CCF	\$236.75	\$0.00	\$236.75	2.8185	4.09%
	То	al Cost:	\$5,785.23	\$0.00	\$5,78	5.23	



Electricity Natural Gas Sewer Water Total:	68.6% 4.0% 4.1% 23.3% 100.0%
--	--

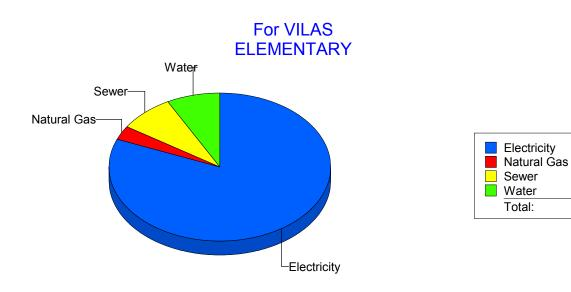
Energy CAP

Cost Avoidance Program

Cost Summary Graph

Grouped by Energy Type

Energy Type	Use	Units	Meter Cost	Special Charges	Total Cost	Avg Unit Cost	% of Total Cost
Site: VILAS ELEMENTA	ARY - VILAS ELEMENTA	ARY					
Electricity	56,750	KWH	\$7,165.80	\$0.00	\$7,165.80	0.1263	81.23%
Natural Gas	154	CCF	\$254.06	\$0.00	\$254.06	1.6497	2.88%
Water	214	CCF	\$686.38	\$0.00	\$686.38	3.2074	7.78%
Sewer	323	CCF	\$715.02	\$0.00	\$715.02	2.2137	8.11%
	То	tal Cost:	\$8,821.26	\$0.00	\$8,82	1.26	



Filters: Cost Center Name Not Equal To DoNotReport; Billing Period Equal To 201309All Meter CodesAll Group Names

81.2%

2.9%

8.1%

7.8%

100.0%

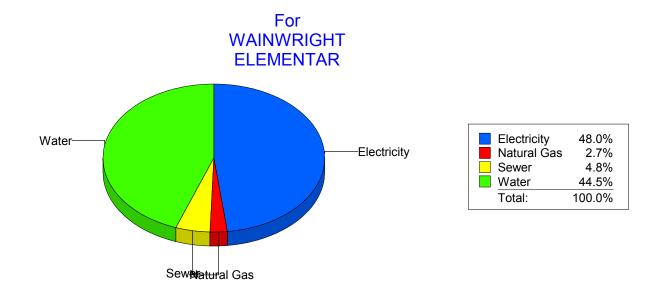
Energy CAP

Cost Avoidance Program

Cost Summary Graph

Grouped by Energy Type

Energy Type	Use	Units	Meter Cost	Special Charges	Total Cost	Avg Unit Cost	% of Total Cost
Site: WAINWRIGHT ELEM	ENTAR - WAINWRIGH	IT ELEME	NTAR				
Electricity	16,206	KWH	\$2,122.13	\$0.00	\$2,122.13	0.1309	47.97%
Natural Gas	2	CCF	\$119.94	\$0.00	\$119.94	59.9700	2.71%
Water	433	CCF	\$1,970.05	\$0.00	\$1,970.05	4.5498	44.53%
Sewer	56	CCF	\$211.92	\$0.00	\$211.92	3.7843	4.79%
	Tota	al Cost:	\$4,424.04	\$0.00	\$4,42	4.04	



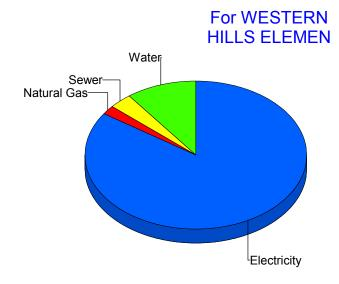
Energy CAP

Cost Avoidance Program

Cost Summary Graph

Grouped by Energy Type

Energy Type	Use	Units	Meter Cost	Special Charges	Total Cost	Avg Unit Cost	% of Total Cost
Site: WESTERN HILLS	ELEMEN - WESTERN H	ILLS ELEM	EN				
Electricity	63,960	KWH	\$8,383.21	\$0.00	\$8,383.21	0.1311	84.47%
Natural Gas	230	CCF	\$178.00	\$0.00	\$178.00	0.7739	1.79%
Water	473	CCF	\$1,018.62	\$0.00	\$1,018.62	2.1535	10.26%
Sewer	84	CCF	\$345.15	\$0.00	\$345.15	4.1089	3.48%
	То	tal Cost:	\$9,924.98	\$0.00	\$9,92	4.98	



Electricity	84.5%
Natural Gas	1.8%
Sewer	3.5%
Water	10.3%
Total:	100.0%

Energy CAP

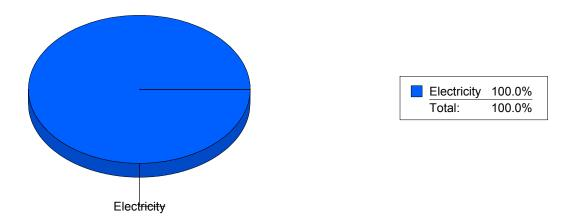
Cost Avoidance Program

Cost Summary Graph

Grouped by Energy Type

Energy Type	Use	Units	Meter Cost	Special Charges	Total Cost	Avg Unit Cost	% of Total Cost
Site: WESTSIDE TRANSF	PORTAT - WESTSIDE TR 2,556 KV		AT \$341.86	\$0.00	\$341.86	0.1337	100.00%
	Total	Cost:	\$341.86	\$0.00	\$34 [,]	1.86	





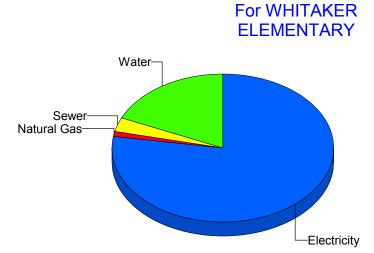
Energy CAP

Cost Avoidance Program

Cost Summary Graph

Grouped by Energy Type

Energy Type	Use	Units	Meter Cost	Special Charges	Total Cost	Avg Unit Cost	% of Total Cost
Site: WHITAKER ELEM	ENTARY - WHITAKER E	ELEMENTA	RY				
Electricity	86,880	KWH	\$11,106.44	\$0.00	\$11,106.44	0.1278	77.43%
Natural Gas	217	CCF	\$170.65	\$0.00	\$170.65	0.7864	1.19%
Water	1,209	CCF	\$2,649.52	\$0.00	\$2,649.52	2.1915	18.47%
Sewer	194	CCF	\$416.55	\$0.00	\$416.55	2.1472	2.90%
	То	tal Cost:	\$14,343.16	\$0.00	\$14,34	3.16	



Electricity Natural Gas Sewer Water Total:	77.4% 1.2% 2.9% 18.5% 100.0%
--	--

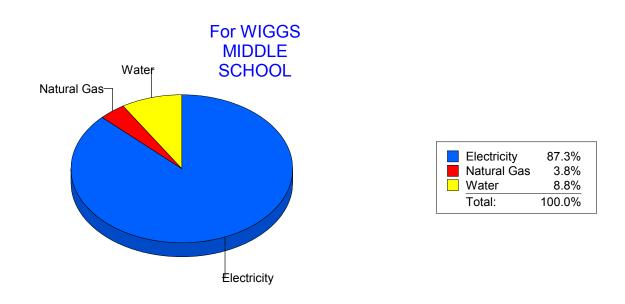
Energy CAP

Cost Avoidance Program

Cost Summary Graph

Grouped by Energy Type

Energy Type	Use	Units	Meter Cost	Special Charges	Total Cost	Avg Unit Cost	% of Total Cost
Site: WIGGS MIDDLE SO	CHOOL - WIGGS MIDD	LE SCHOO	L				
Electricity	66,760	KWH	\$7,898.89	\$0.00	\$7,898.89	0.1183	87.32%
Natural Gas	529	CCF	\$346.59	\$0.00	\$346.59	0.6552	3.83%
Water	294	CCF	\$800.19	\$0.00	\$800.19	2.7217	8.85%
	Tot	al Cost:	\$9,045.67	\$0.00	\$9,04	5.67	



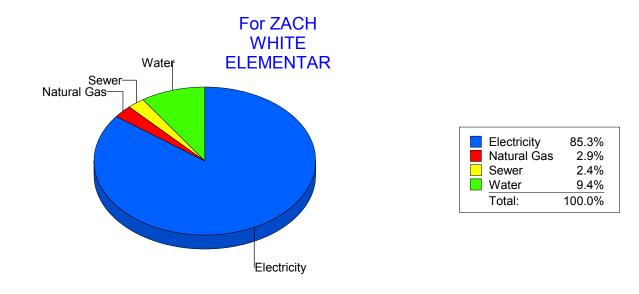
Energy CAP

Cost Avoidance Program

Cost Summary Graph

Grouped by Energy Type

Energy Type	Use	Units	Meter Cost	Special Charges	Total Cost	Avg Unit Cost	% of Total Cost
Site: ZACH WHITE ELE	MENTAR - ZACH WHIT	E ELEMEN	TAR				
Electricity	73,200	KWH	\$9,640.61	\$0.00	\$9,640.61	0.1317	85.32%
Natural Gas	380	CCF	\$322.38	\$0.00	\$322.38	0.8484	2.85%
Water	436	CCF	\$1,064.29	\$0.00	\$1,064.29	2.4410	9.42%
Sewer	99	CCF	\$271.48	\$0.00	\$271.48	2.7422	2.40%
	Το	al Cost:	\$11,298.76	\$0.00	\$11,29	8.76	



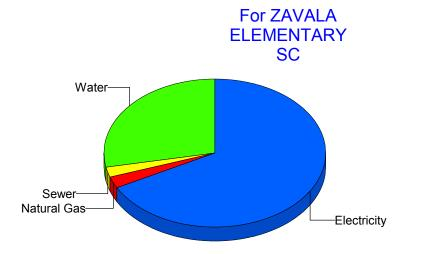
Energy CAP

Cost Avoidance Program

Cost Summary Graph

Grouped by Energy Type

Energy Type	Use	Units	Meter Cost	Special Charges	Total Cost	Avg Unit Cost	% of Total Cost
Site: ZAVALA ELEMEN	TARY SC - ZAVALA ELI	MENTARY	SC				
Electricity	31,250	KWH	\$3,570.23	\$0.00	\$3,570.23	0.1142	67.22%
Natural Gas	141	CCF	\$127.66	\$0.00	\$127.66	0.9054	2.40%
Water	323	CCF	\$1,485.22	\$0.00	\$1,485.22	4.5982	27.96%
Sewer	44	CCF	\$128.04	\$0.00	\$128.04	2.9100	2.41%
	То	tal Cost:	\$5,311.15	\$0.00	\$5,31 [°]	1.15	



Electricity Natural Gas Sewer Water Total:	67.2% 2.4% 2.4% 28.0% 100.0%
--	--

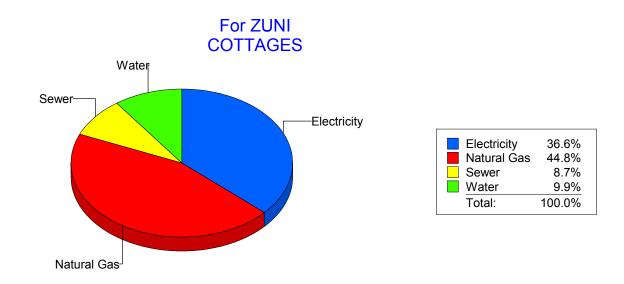
Energy CAP

Cost Avoidance Program

Cost Summary Graph

Grouped by Energy Type

Energy Type	Use	Units	Meter Cost	Special Charges	Total Cost	Avg Unit Cost	% of Total Cost
Site: ZUNI COTTAGES	- ZUNI COTTAGES						
Electricity	505	KWH	\$97.45	\$0.00	\$97.45	0.1930	36.64%
Natural Gas	0	CCF	\$119.04	\$0.00	\$119.04	0.0000	44.75%
Water	2	CCF	\$26.26	\$0.00	\$26.26	13.1300	9.87%
Sewer	1	CCF	\$23.24	\$0.00	\$23.24	23.2400	8.74%
	То	tal Cost:	\$265.99	\$0.00	\$26	5.99	



Energy CAP

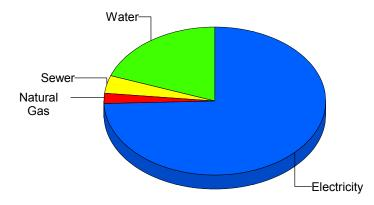
Cost Avoidance Program

Cost Summary Graph

Grouped by Energy Type

Energy Type	Use	Units	Meter Cost	Special Charges	Total Cost	Avg Unit Cost	% of Total Cost
All Sites							
Electricity	7,042,234	KWH	\$856,388.03	\$0.00	\$856,388.03	0.1216	74.40%
Natural Gas	30,772	CCF	\$27,181.89	\$0.00	\$27,181.89	0.8833	2.36%
Water	72,094	CCF	\$225,088.62	\$0.00	\$225,088.62	3.1222	19.56%
Sewer	17,823	CCF	\$42,345.53	\$0.00	\$42,345.53	2.3759	3.68%
	Tot	al Cost:	\$1,151,004.07	\$0.00	\$1,151,004	4.07	





Electricity Natural Gas Sewer Water	74.4% 2.4% 3.7% 19.6%
Total:	100.0%