**Energy CAP** 

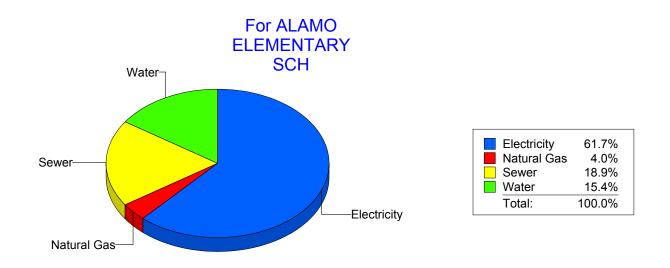
**Cost Avoidance Program** 

#### **Cost Summary Graph**

**Grouped by Energy Type** 

Energy Type	Use	Units	Total Cost	Avg Unit Cost	% of Total Cost
te: ALAMO ELEMENTAR	Y SCH - ALAMO ELEMEI	NTARY SCH			
Electricity	3,250	KWH	\$492.92	0.1517	61.70%
Natural Gas	6	CCF	\$31.84	5.3067	3.99%
Water	0	CCF	\$123.24	0.0000	15.43%
Sewer	29	CCF	\$150.85	5.2017	18.88%

**Total Cost:** \$798.85



**Energy CAP** 

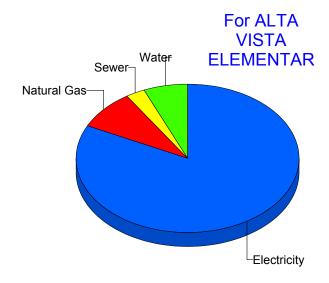
**Cost Avoidance Program** 

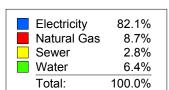
#### **Cost Summary Graph**

**Grouped by Energy Type** 

Energy Type	Use	Units	Total Cost	Avg Unit Cost	% of Total Cost
ite: ALTA VISTA ELEMEN	TAR - ALTA VISTA ELEN	/IENTAR			
Electricity	36,900	KWH	\$4,838.40	0.1311	82.11%
Natural Gas	727	CCF	\$511.63	0.7038	8.68%
Water	190	CCF	\$376.26	1.9803	6.39%
Sewer	91	CCF	\$166.46	1.8292	2.82%

**Total Cost:** \$5,892.75





**Energy CAP** 

**Cost Avoidance Program** 

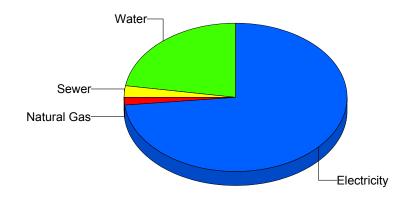
# **Cost Summary Graph**

**Grouped by Energy Type** 

Energy Type	Use	Units	Total Cost	Avg Unit Cost	% of Total Cost
Site: ANDRESS HIGH SCHO	OOL - ANDRESS HIGH S	CHOOL			
Electricity	214,413	KWH	\$23,244.46	0.1084	73.28%
Natural Gas	787	CCF	\$577.49	0.7338	1.82%
Water	2,271	CCF	\$7,146.08	3.1467	22.53%
Sewer	523	CCF	\$750.98	1.4359	2.37%

**Total Cost:** \$31,719.01

# For ANDRESS **HIGH SCHOOL**



Electricity	73.3%
Natural Gas	1.8%
Sewer	2.4%
Water	22.5%
Total:	100.0%

**Energy CAP** 

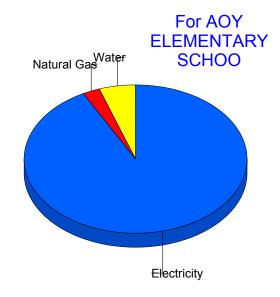
**Cost Avoidance Program** 


# **Cost Summary Graph**

**Grouped by Energy Type** 

Energy Type	Use	Units	Total Cost	Avg Unit Cost	% of Total Cost
ite: AOY ELEMENTARY S	CHOO - AOY ELEMENTA	ARY SCHOO			
Electricity	111,909	KWH	\$12,783.24	0.1142	92.14%
Natural Gas	501	CCF	\$371.71	0.7419	2.68%
Water	260	CCF	\$718.95	2.7652	5.18%

**Total Cost:** \$13,873.90





Filters: Cost Center Name Not One Of ADMINISTRATIVE RATE, BARCELONA COTTAGES, BLUE FLAME BUILDING, BRANON COTTAGES, Buildings imported from Faser 5 Dataset, EARLY SCHOOL START, NEW COMPUTERS, NORTHEAST BOOK DEPOS, PARKDALE COTTAGES, REFUNDS AND REBATES, REMCON COTTAGES; Site Name Not One Of ADMINISTRATIVE RATE, BARCELONA/CLARDY COT, BLUE FLAME BUILDING , BRANON COTTAGES , EARLY SCHOOL START , NEW COMPUTERS , NORTHEAST BOOK DEPOS, PARKDALE/ COOLEY COST STATINGTY GRAND REBATES , REMCON/HILLSIDE COTT; Billing Period Equal To 200709

**Energy CAP** 

**Cost Avoidance Program** 

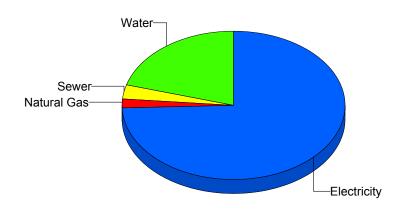
#### **Cost Summary Graph**

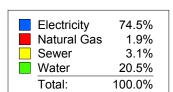
**Grouped by Energy Type** 

Energy Type	Use	Units	Total Cost	Avg Unit Cost	% of Total Cost
Site: AUSTIN HIGH SCHOO	L - AUSTIN HIGH SCHO	OL			
Electricity	297,378	KWH	\$29,740.99	0.1000	74.55%
Natural Gas	1,063	CCF	\$748.36	0.7040	1.88%
Water	2,539	CCF	\$8,169.83	3.2177	20.48%
Sewer	545	CCF	\$1,236.02	2.2679	3.10%

**Total Cost:** \$39,895.20

# For AUSTIN **HIGH SCHOOL**





**Energy CAP** 

**Cost Avoidance Program** 

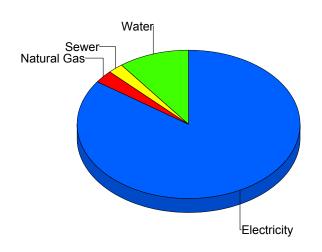
# **Cost Summary Graph**

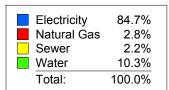
**Grouped by Energy Type** 

Energy Type	Use	Units	Total Cost	Avg Unit Cost	% of Total Cost
Site: BARRON - BARRON					
Electricity	96,523	KWH	\$11,898.33	0.1233	84.73%
Natural Gas	526	CCF	\$386.74	0.7352	2.75%
Water	314	CCF	\$1,443.33	4.5966	10.28%
Sewer	80	CCF	\$315.00	3.9375	2.24%

**Total Cost:** \$14,043.40

#### For BARRON





**Energy CAP** 

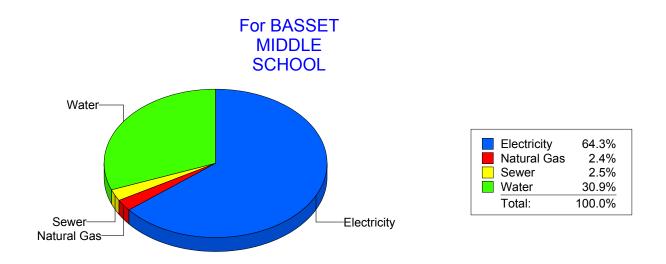
**Cost Avoidance Program** 

# **Cost Summary Graph**

**Grouped by Energy Type** 

Energy Type	Use	Units	Total Cost	Avg Unit Cost	% of Total Cost
ite: BASSET MIDDLE SCH	OOL - BASSET MIDDLE	SCHOOL			
Electricity	79,241	KWH	\$9,107.36	0.1149	64.26%
Natural Gas	409	CCF	\$340.55	0.8326	2.40%
Water	1,263	CCF	\$4,375.82	3.4646	30.88%
Sewer	185	CCF	\$348.76	1.8852	2.46%

**Total Cost:** \$14,172.49



**Energy CAP** 

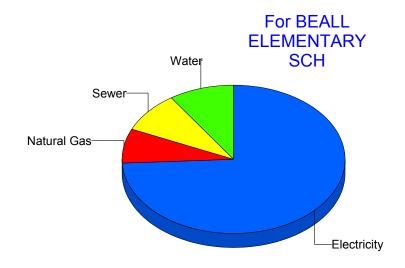
**Cost Avoidance Program** 

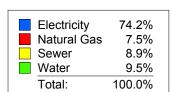
#### **Cost Summary Graph**

**Grouped by Energy Type** 

Energy Type	Use	Units	Total Cost	Avg Unit Cost	% of Total Cost
te: BEALL ELEMENTARY	SCH - BEALL ELEMEN	TARY SCH			
Electricity	29,360	KWH	\$2,300.60	0.0784	74.16%
Natural Gas	331	CCF	\$232.63	0.7028	7.50%
Water	140	CCF	\$293.98	2.0999	9.48%
Sewer	123	CCF	\$274.98	2.2356	8.86%

**Total Cost:** \$3,102.19





**Energy CAP** 

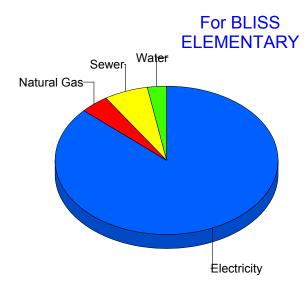
**Cost Avoidance Program** 

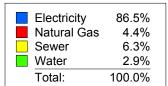
# **Cost Summary Graph**

**Grouped by Energy Type** 

Energy Type	Use	Units	Total Cost	Avg Unit Cost	% of Total Cost
Site: BLISS ELEMENTARY	- BLISS ELEMENTARY				
Electricity	28,100	KWH	\$3,732.68	0.1328	86.53%
Natural Gas	24	CCF	\$187.71	7.8213	4.35%
Water	0	CCF	\$123.18	0.0000	2.86%
Sewer	119	CCF	\$270.22	2.2708	6.26%

**Total Cost:** \$4,313.79





Filters: Cost Center Name Not One Of ADMINISTRATIVE RATE, BARCELONA COTTAGES, BLUE FLAME BUILDING, BRANON COTTAGES, Buildings imported from Faser 5 Dataset, EARLY SCHOOL START, NEW COMPUTERS, NORTHEAST BOOK DEPOS, PARKDALE COTTAGES, REFUNDS AND REBATES, REMCON COTTAGES; Site Name Not One Of ADMINISTRATIVE RATE, BARCELONA/CLARDY COT, BLUE FLAME BUILDING , BRANON COTTAGES , EARLY SCHOOL START , NEW COMPUTERS , NORTHEAST BOOK DEPOS, PARKDALE/ COOLEY COST STATING Period Equal To 200709

**Energy CAP** 

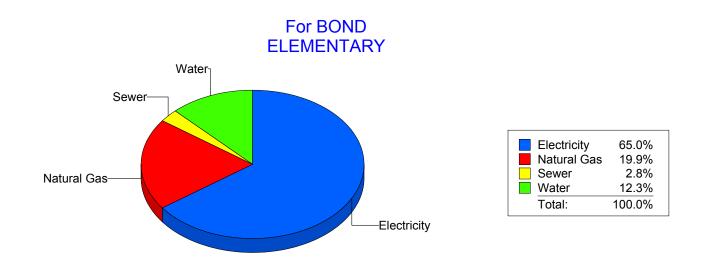
**Cost Avoidance Program** 

#### **Cost Summary Graph**

**Grouped by Energy Type** 

Energy Type	Use	Units	Total Cost	Avg Unit Cost	% of Total Cost
Site: BOND - BOND ELEMENTARY					
Electricity	47,783	KWH	\$7,836.37	0.1640	65.03%
Natural Gas	390	CCF	\$2,399.65	6.1529	19.91%
Water	550	CCF	\$1,482.13	2.6948	12.30%
Sewer	171	CCF	\$332.10	1.9421	2.76%

**Total Cost:** \$12,050.25



**Energy CAP** 

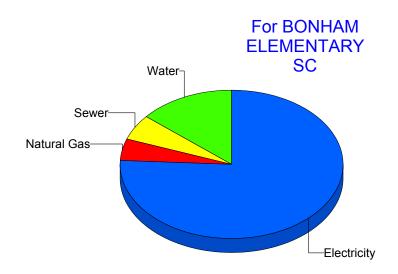
**Cost Avoidance Program** 

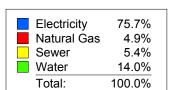
# **Cost Summary Graph**

**Grouped by Energy Type** 

Energy Type	Use	Units	Total Cost	Avg Unit Cost	% of Total Cost
Site: BONHAM ELEMENTAF	RY SC - BONHAM ELEM	ENTARY SC	;		
Electricity	25,646	KWH	\$3,491.19	0.1361	75.70%
Natural Gas	279	CCF	\$226.43	0.8116	4.91%
Water	329	CCF	\$644.34	1.9585	13.97%
Sewer	153	CCF	\$249.69	1.6320	5.41%

**Total Cost:** \$4,611.65





**Energy CAP** 

**Cost Avoidance Program** 

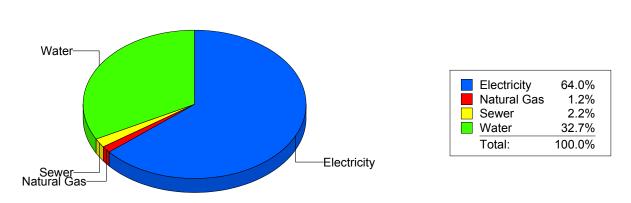
# **Cost Summary Graph**

**Grouped by Energy Type** 

Energy Type	Use	Units	Total Cost	Avg Unit Cost	% of Total Cost
Site: BOWIE HIGH SCHOOL	- BOWIE HIGH SCHOO	L			
Electricity	256,433	KWH	\$22,865.58	0.0892	63.95%
Natural Gas	596	CCF	\$431.56	0.7241	1.21%
Water	8,524	CCF	\$11,682.09	1.3705	32.67%
Sewer	327	CCF	\$773.99	2.3669	2.16%

**Total Cost:** \$35,753.22

## For BOWIE **HIGH SCHOOL**



**Energy CAP** 

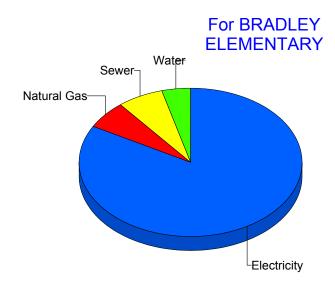
**Cost Avoidance Program** 

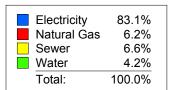
#### **Cost Summary Graph**

**Grouped by Energy Type** 

Energy Type	Use	Units	Total Cost	Avg Unit Cost	% of Total Cost
ite: BRADLEY ELEMENTA	RY - BRADLEY ELEMEI	NTARY			
Electricity	34,300	KWH	\$4,286.06	0.1250	83.06%
Natural Gas	463	CCF	\$318.43	0.6878	6.17%
Water	22	CCF	\$217.32	9.8782	4.21%
Sewer	118	CCF	\$338.50	2.8686	6.56%

**Total Cost:** \$5,160.31





Filters: Cost Center Name Not One Of ADMINISTRATIVE RATE, BARCELONA COTTAGES, BLUE FLAME BUILDING, BRANON COTTAGES, Buildings imported from Faser 5 Dataset, EARLY SCHOOL START, NEW COMPUTERS, NORTHEAST BOOK DEPOS, PARKDALE COTTAGES, REFUNDS AND REBATES, REMCON COTTAGES; Site Name Not One Of ADMINISTRATIVE RATE, BARCELONA/CLARDY COT, BLUE FLAME BUILDING , BRANON COTTAGES , EARLY SCHOOL START , NEW COMPUTERS , NORTHEAST BOOK DEPOS, PARKDALE/ COOLEY COST STATINGTY GRAND REBATES , REMCON/HILLSIDE COTT; Billing Period Equal To 200709

**Energy CAP** 

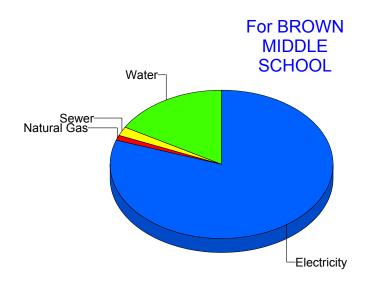
**Cost Avoidance Program** 

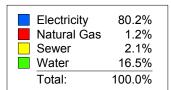
#### **Cost Summary Graph**

**Grouped by Energy Type** 

Energy Type	Use	Units	Total Cost	Avg Unit Cost	% of Total Cost
Site: BROWN MIDDLE SCH	OOL - BROWN MIDDLE	SCHOOL			
Electricity	166,800	KWH	\$17,783.85	0.1066	80.15%
Natural Gas	341	CCF	\$260.14	0.7629	1.17%
Water	675	CCF	\$3,667.73	5.4337	16.53%
Sewer	233	CCF	\$475.35	2.0401	2.14%

**Total Cost:** \$22,187.07





Filters: Cost Center Name Not One Of ADMINISTRATIVE RATE, BARCELONA COTTAGES, BLUE FLAME BUILDING, BRANON COTTAGES, Buildings imported from Faser 5 Dataset, EARLY SCHOOL START, NEW COMPUTERS, NORTHEAST BOOK DEPOS, PARKDALE COTTAGES, REFUNDS AND REBATES, REMCON COTTAGES; Site Name Not One Of ADMINISTRATIVE RATE, BARCELONA/CLARDY COT, BLUE FLAME BUILDING , BRANON COTTAGES , EARLY SCHOOL START , NEW COMPUTERS , NORTHEAST BOOK DEPOS, PARKDALE/ COOLEY COST STATINGTY GRAND REBATES , REMCON/HILLSIDE COTT; Billing Period Equal To 200709

**Energy CAP** 

**Cost Avoidance Program** 

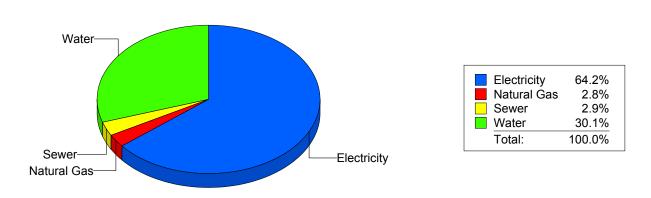
# **Cost Summary Graph**

**Grouped by Energy Type** 

Energy Type	Use	Units	Total Cost	Avg Unit Cost	% of Total Cost
Site: BURGES HIGH SCHOO	OL - BURGES HIGH SCH	IOOL			
Electricity	138,412	KWH	\$15,712.78	0.1135	64.24%
Natural Gas	994	CCF	\$682.32	0.6864	2.79%
Water	2,152	CCF	\$7,356.13	3.4183	30.07%
Sewer	429	CCF	\$708.59	1.6517	2.90%

**Total Cost:** \$24,459.82

## For BURGES **HIGH SCHOOL**



**Energy CAP** 

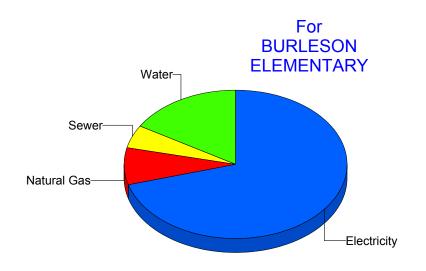
**Cost Avoidance Program** 

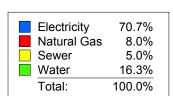
#### **Cost Summary Graph**

**Grouped by Energy Type** 

Energy Type	Use	Units	Total Cost	Avg Unit Cost	% of Total Cost
Site: BURLESON ELEMENT	ARY - BURLESON ELEI	MENTARY			
Electricity	33,432	KWH	\$4,144.98	0.1240	70.68%
Natural Gas	568	CCF	\$468.13	0.8242	7.98%
Water	407	CCF	\$955.50	2.3477	16.29%
Sewer	151	CCF	\$296.03	1.9605	5.05%

**Total Cost:** \$5,864.64





Filters: Cost Center Name Not One Of ADMINISTRATIVE RATE, BARCELONA COTTAGES, BLUE FLAME BUILDING, BRANON COTTAGES, Buildings imported from Faser 5 Dataset, EARLY SCHOOL START, NEW COMPUTERS, NORTHEAST BOOK DEPOS, PARKDALE COTTAGES, REFUNDS AND REBATES, REMCON COTTAGES; Site Name Not One Of ADMINISTRATIVE RATE, BARCELONA/CLARDY COT, BLUE FLAME BUILDING, BRANON COTTAGES , EARLY SCHOOL START , NEW COMPUTERS , NORTHEAST BOOK DEPOS, PARKDALE/ COOLEY COST STEPPING FAMOR REBATES , REMCON/HILLSIDE COTT; Billing Period Equal To 200709

**Energy CAP** 

**Cost Avoidance Program** 

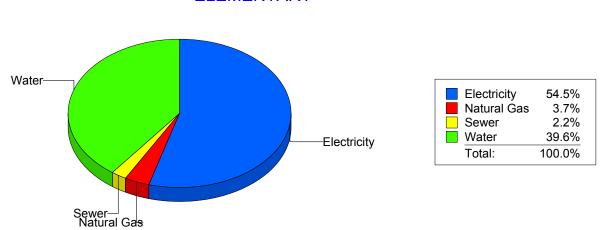
# **Cost Summary Graph**

**Grouped by Energy Type** 

Energy Type	Use	Units	Total Cost	Avg Unit Cost	% of Total Cost
ite: BURNET ELEMENTAR	Y - BURNET ELEMENTA	ARY			
Electricity	28,401	KWH	\$3,808.27	0.1341	54.47%
Natural Gas	333	CCF	\$260.08	0.7810	3.72%
Water	681	CCF	\$2,772.05	4.0706	39.65%
Sewer	78	CCF	\$150.99	1.9358	2.16%

**Total Cost:** \$6,991.39

## For BURNET **ELEMENTARY**



**Energy CAP** 


**Cost Avoidance Program** 

#### **Cost Summary Graph**

**Grouped by Energy Type** 

Energy Type	Use	Units	Total Cost	Avg Unit Cost	% of Total Cost
Site - DUTTEDELE DEDAU	WAREHOUSE - BUTTERF	IELD TOAII	WAREHOUSE		
oite: Bui lekrieldi kail	WAKEHOUSE - BUTTERF	IELD IKAIL	WAREHOUSE		
Electricity	6,000	KWH	\$826.09	0.1377	95.33%

**Total Cost:** \$866.55



Electricity 95.3% Natural Gas 4.7% Total: 100.0%

**Energy CAP** 

**Cost Avoidance Program** 

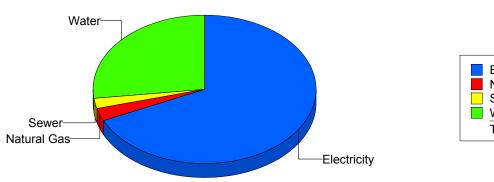
#### **Cost Summary Graph**

**Grouped by Energy Type** 

Energy Type	Use	Units	Total Cost	Avg Unit Cost	% of Total Cost
Site: CANYON HILLS MIDDL	E - CANYON HILLS MI	DDLE			
Electricity	83,950	KWH	\$10,270.56	0.1223	68.16%
Natural Gas	536	CCF	\$392.95	0.7331	2.61%
Water	1,013	CCF	\$4,040.37	3.9885	26.81%
Sewer	140	CCF	\$364.68	2.6049	2.42%

**Total Cost:** \$15,068.56

## For CANYON HILLS MIDDLE



Electricity 68.2% Natural Gas 2.6% Sewer 2.4% Water 26.8% Total: 100.0%

Filters: Cost Center Name Not One Of ADMINISTRATIVE RATE, BARCELONA COTTAGES, BLUE FLAME BUILDING, BRANON COTTAGES, Buildings imported from Faser 5 Dataset, EARLY SCHOOL START, NEW COMPUTERS, NORTHEAST BOOK DEPOS, PARKDALE COTTAGES, REFUNDS AND REBATES, REMCON COTTAGES; Site Name Not One Of ADMINISTRATIVE RATE, BARCELONA/CLARDY COT, BLUE FLAME BUILDING, BRANON COTTAGES, EARLY SCHOOL START, NEW COMPUTERS, NORTHEAST BOOK DEPOS, PARKDALE/ COOLEY COST STATING Period Equal To 200709

**Energy CAP** 

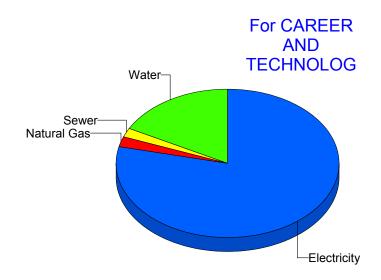
**Cost Avoidance Program** 

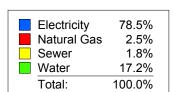
#### **Cost Summary Graph**

**Grouped by Energy Type** 

Energy Type	Use	Units	Total Cost	Avg Unit Cost	% of Total Cost
Site: CAREER AND TECHN	OLOG - CAREER AND T	ECHNOLOG	<b>)</b>		
Electricity	134,644	KWH	\$14,572.32	0.1082	78.49%
Natural Gas	683	CCF	\$457.76	0.6702	2.47%
Water	812	CCF	\$3,195.83	3.9358	17.21%
Sewer	138	CCF	\$339.07	2.4570	1.83%

**Total Cost:** \$18,564.98





**Energy CAP** 

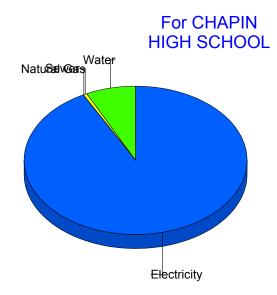
**Cost Avoidance Program** 

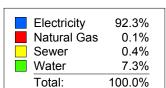
#### **Cost Summary Graph**

**Grouped by Energy Type** 

Energy Type	Use	Units	Total Cost	Avg Unit Cost	% of Total Cost
ite: CHAPIN HIGH SCHOO	L - CHAPIN HIGH SCHO	OL			
Electricity	347,550	KWH	\$37,918.51	0.1091	92.28%
Natural Gas	0	CCF	\$25.67	0.0000	0.06%
Water	1,087	CCF	\$2,988.65	2.7494	7.27%
Sewer	68	CCF	\$157.05	2.3096	0.38%

**Total Cost:** \$41,089.88





**Energy CAP** 

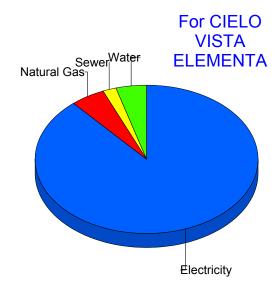
**Cost Avoidance Program** 

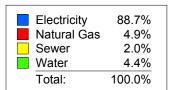
#### **Cost Summary Graph**

**Grouped by Energy Type** 

Energy Type	Use	Units	Total Cost	Avg Unit Cost	% of Total Cost
Site: CIELO VISTA ELEMEN	ITA - CIELO VISTA ELEI	/IENTA			
Electricity	78,080	KWH	\$9,614.29	0.1231	88.66%
Natural Gas	758	CCF	\$527.65	0.6961	4.87%
Water	171	CCF	\$480.62	2.8106	4.43%
Sewer	78	CCF	\$221.43	2.8388	2.04%

**Total Cost:** \$10,843.99





**Energy CAP** 

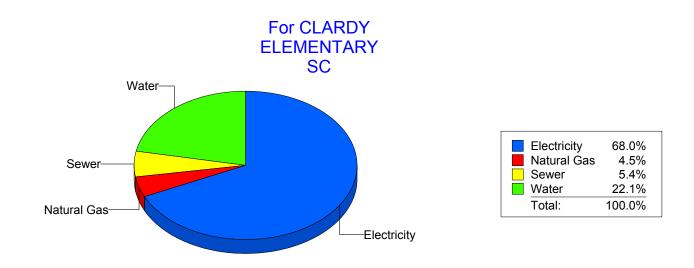
**Cost Avoidance Program** 

#### **Cost Summary Graph**

**Grouped by Energy Type** 

Energy Type	Use	Units	Total Cost	Avg Unit Cost	% of Total Cost
Site: CLARDY ELEMENTAR	Y SC - CLARDY ELEME	NTARY SC			
Electricity	34,440	KWH	\$4,470.91	0.1298	68.01%
Natural Gas	382	CCF	\$294.39	0.7707	4.48%
Water	491	CCF	\$1,450.88	2.9549	22.07%
Sewer	144	CCF	\$358.14	2.4871	5.45%

**Total Cost:** \$6,574.32



**Energy CAP** 

**Cost Avoidance Program** 

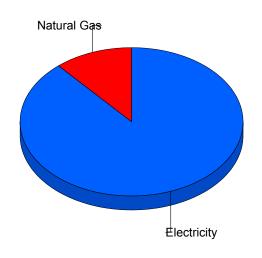
#### **Cost Summary Graph**


**Grouped by Energy Type** 

Energy Type	Use	Units	Total Cost	Avg Unit Cost	% of Total Cost
Site: CLENDININ - CLENDININ					
Electricity	89,250	KWH	\$10,150.25	0.1137	88.57%
Natural Gas	2,036	CCF	\$1,310.19	0.6435	11.43%

**Total Cost:** \$11,460.44

# For CLENDININ





Filters: Cost Center Name Not One Of ADMINISTRATIVE RATE, BARCELONA COTTAGES, BLUE FLAME BUILDING, BRANON COTTAGES, Buildings imported from Faser 5 Dataset, EARLY SCHOOL START, NEW COMPUTERS, NORTHEAST BOOK DEPOS, PARKDALE COTTAGES, REFUNDS AND REBATES, REMCON COTTAGES; Site Name Not One Of ADMINISTRATIVE RATE, BARCELONA/CLARDY COT, BLUE FLAME BUILDING, BRANON COTTAGES , EARLY SCHOOL START , NEW COMPUTERS , NORTHEAST BOOK DEPOS, PARKDALE/ COOLEY COST STATING PROPERTY STATING RAPP REBATES, REMCON/HILLSIDE COTT; Billing Period Equal To 200709

**Energy CAP** 

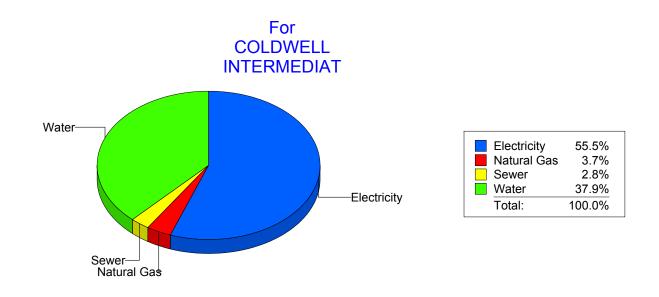
**Cost Avoidance Program** 

# **Cost Summary Graph**

**Grouped by Energy Type** 

Energy Type	Use	Units	Total Cost	Avg Unit Cost	% of Total Cost
Site: COLDWELL INTERME	DIAT - COLDWELL INTE	RMEDIAT			
Electricity	30,925	KWH	\$3,772.15	0.1220	55.54%
Natural Gas	314	CCF	\$250.19	0.7968	3.68%
Water	608	CCF	\$2,577.52	4.2393	37.95%
Sewer	74	CCF	\$192.47	2.6009	2.83%

**Total Cost:** \$6,792.33



**Energy CAP** 

**Cost Avoidance Program** 

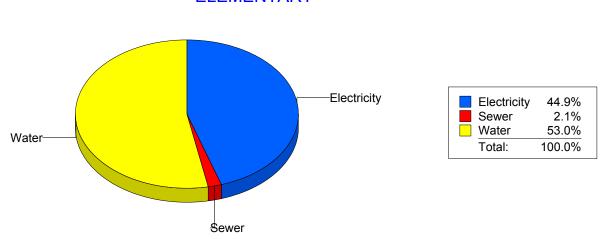
#### **Cost Summary Graph**

**Grouped by Energy Type** 

Energy Type	Use	Units	Total Cost	Avg Unit Cost	% of Total Cost
Site: COLLINS ELEMENTAR	Y - COLLINS ELEMENT	ARY			
Electricity	64,280	KWH	\$7,462.61	0.1161	44.93%
Water	2,058	CCF	\$8,794.47	4.2733	52.95%
Sewer	187	CCF	\$351.14	1.8778	2.11%

**Total Cost:** \$16,608.22





**Energy CAP** 

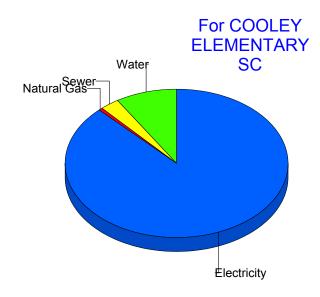
**Cost Avoidance Program** 

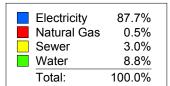
# **Cost Summary Graph**

**Grouped by Energy Type** 

Energy Type	Use	Units	Total Cost	Avg Unit Cost	% of Total Cost
Site: COOLEY ELEMENTAR	Y SC - COOLEY ELEME	NTARY SC			
Electricity	116,760	KWH	\$13,260.49	0.1136	87.73%
Natural Gas	76	CCF	\$69.55	0.9151	0.46%
Water	462	CCF	\$1,332.42	2.8840	8.82%
Sewer	184	CCF	\$451.98	2.4564	2.99%

**Total Cost:** \$15,114.44





Filters: Cost Center Name Not One Of ADMINISTRATIVE RATE, BARCELONA COTTAGES, BLUE FLAME BUILDING, BRANON COTTAGES, Buildings imported from Faser 5 Dataset, EARLY SCHOOL START, NEW COMPUTERS, NORTHEAST BOOK DEPOS, PARKDALE COTTAGES, REFUNDS AND REBATES, REMCON COTTAGES; Site Name Not One Of ADMINISTRATIVE RATE, BARCELONA/CLARDY COT, BLUE FLAME BUILDING , BRANON COTTAGES , EARLY SCHOOL START , NEW COMPUTERS , NORTHEAST BOOK DEPOS, PARKDALE/ COOLEY COST STATINGTY GRAND REBATES , REMCON/HILLSIDE COTT; Billing Period Equal To 200709

**Energy CAP** 

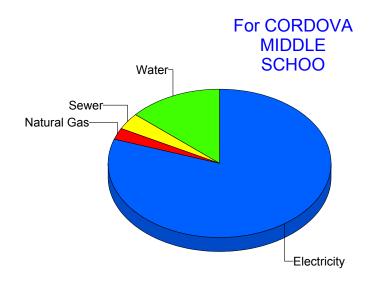
**Cost Avoidance Program** 

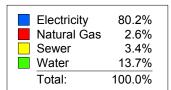
# **Cost Summary Graph**

**Grouped by Energy Type** 

Energy Type	Use	Units	Total Cost	Avg Unit Cost	% of Total Cost
Site: CORDOVA MIDDLE SC	HOO - CORDOVA MIDE	LE SCHOO			
Electricity	97,500	KWH	\$10,481.02	0.1075	80.18%
Natural Gas	505	CCF	\$345.63	0.6844	2.64%
Water	912	CCF	\$1,796.86	1.9702	13.75%
Sewer	174	CCF	\$447.98	2.5746	3.43%

**Total Cost:** \$13,071.49





Filters: Cost Center Name Not One Of ADMINISTRATIVE RATE, BARCELONA COTTAGES, BLUE FLAME BUILDING, BRANON COTTAGES, Buildings imported from Faser 5 Dataset, EARLY SCHOOL START, NEW COMPUTERS, NORTHEAST BOOK DEPOS, PARKDALE COTTAGES, REFUNDS AND REBATES, REMCON COTTAGES; Site Name Not One Of ADMINISTRATIVE RATE, BARCELONA/CLARDY COT, BLUE FLAME BUILDING, BRANON COTTAGES , EARLY SCHOOL START , NEW COMPUTERS , NORTHEAST BOOK DEPOS, PARKDALE/ COOLEY COST STEINLY SAMP REBATES , REMCON/HILLSIDE COTT; Billing Period Equal To 200709

**Energy CAP** 

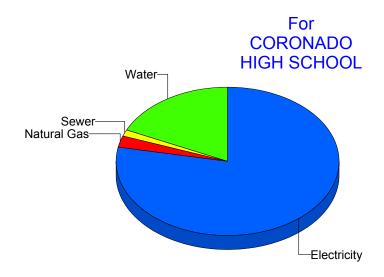
**Cost Avoidance Program** 

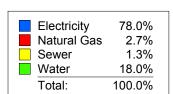
#### **Cost Summary Graph**

**Grouped by Energy Type** 

Energy Type	Use	Units	Total Cost	Avg Unit Cost	% of Total Cost
Site: CORONADO HIGH SC	HOOL - CORONADO HIG	H SCHOOL			
Electricity	297,780	KWH	\$31,333.21	0.1052	77.96%
Natural Gas	1,584	CCF	\$1,080.34	0.6820	2.69%
Water	3,990	CCF	\$7,250.39	1.8171	18.04%
Sewer	222	CCF	\$529.88	2.3868	1.32%

**Total Cost:** \$40,193.82





Filters: Cost Center Name Not One Of ADMINISTRATIVE RATE, BARCELONA COTTAGES, BLUE FLAME BUILDING, BRANON COTTAGES, Buildings imported from Faser 5 Dataset, EARLY SCHOOL START, NEW COMPUTERS, NORTHEAST BOOK DEPOS, PARKDALE COTTAGES, REFUNDS AND REBATES, REMCON COTTAGES; Site Name Not One Of ADMINISTRATIVE RATE, BARCELONA/CLARDY COT, BLUE FLAME BUILDING, BRANON COTTAGES , EARLY SCHOOL START , NEW COMPUTERS , NORTHEAST BOOK DEPOS, PARKDALE/ COOLEY COST SUFFICIENCY GRAND REBATES, REMCON/HILLSIDE COTT; Billing Period Equal To 200709

**Energy CAP** 

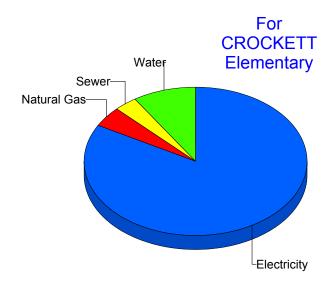
**Cost Avoidance Program** 

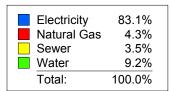
# **Cost Summary Graph**

**Grouped by Energy Type** 

Energy Type	Use	Units	Total Cost	Avg Unit Cost	% of Total Cost
Site: CROCKETT - CROCK	ETT Elementary				
Electricity	42,600	KWH	\$5,366.80	0.1260	83.08%
Natural Gas	401	CCF	\$278.13	0.6936	4.31%
Water	223	CCF	\$591.55	2.6527	9.16%
Sewer	91	CCF	\$223.63	2.4575	3.46%

**Total Cost:** \$6,460.11





Filters: Cost Center Name Not One Of ADMINISTRATIVE RATE, BARCELONA COTTAGES, BLUE FLAME BUILDING, BRANON COTTAGES, Buildings imported from Faser 5 Dataset, EARLY SCHOOL START, NEW COMPUTERS, NORTHEAST BOOK DEPOS, PARKDALE COTTAGES, REFUNDS AND REBATES, REMCON COTTAGES; Site Name Not One Of ADMINISTRATIVE RATE, BARCELONA/CLARDY COT, BLUE FLAME BUILDING, BRANON COTTAGES , EARLY SCHOOL START , NEW COMPUTERS , NORTHEAST BOOK DEPOS, PARKDALE/ COOLEY COST STEPPING PRODUCT START , REMCON/HILLSIDE COTT; Billing Period Equal To 200709

**Energy CAP** 

**Cost Avoidance Program** 

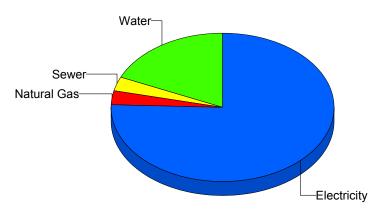
#### **Cost Summary Graph**

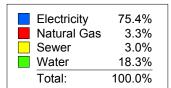
**Grouped by Energy Type** 

Energy Type	Use	Units	Total Cost	Avg Unit Cost	% of Total Cost
Site: CROSBY ELEMENTAR	Y - CROSBY ELEMENT	ARY			
Electricity	46,079	KWH	\$5,617.58	0.1219	75.43%
Natural Gas	306	CCF	\$244.98	0.8006	3.29%
Water	397	CCF	\$1,362.13	3.4311	18.29%
Sewer	89	CCF	\$222.25	2.4972	2.98%

**Total Cost:** \$7,446.94

# For CROSBY **ELEMENTARY**





**Energy CAP** 

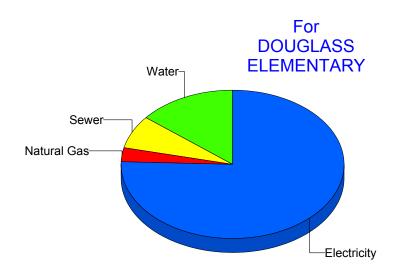
**Cost Avoidance Program** 

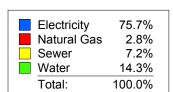
#### **Cost Summary Graph**

**Grouped by Energy Type** 

Energy Type	Use	Units	Total Cost	Avg Unit Cost	% of Total Cost
Site: DOUGLASS ELEMENT	ARY - DOUGLASS ELE	MENTARY			
Electricity	49,585	KWH	\$6,046.16	0.1219	75.69%
Natural Gas	275	CCF	\$223.16	0.8115	2.79%
Water	606	CCF	\$1,140.52	1.8820	14.28%
Sewer	351	CCF	\$578.13	1.6471	7.24%

**Total Cost:** \$7,987.97





**Energy CAP** 

**Cost Avoidance Program** 

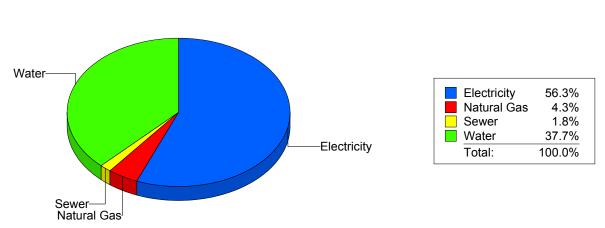
# **Cost Summary Graph**

**Grouped by Energy Type** 

Energy Type	Use	Units	Total Cost	Avg Unit Cost	% of Total Cost
ite: DOWELL ELEMENTAR	RY - DOWELL ELEMENT	ARY			
Electricity	33,280	KWH	\$3,698.86	0.1111	56.25%
Natural Gas	408	CCF	\$282.57	0.6926	4.30%
Water	858	CCF	\$2,477.82	2.8879	37.68%
Sewer	59	CCF	\$116.45	1.9737	1.77%

**Total Cost:** \$6,575.70

## For DOWELL **ELEMENTARY**



Filters: Cost Center Name Not One Of ADMINISTRATIVE RATE, BARCELONA COTTAGES, BLUE FLAME BUILDING, BRANON COTTAGES, Buildings imported from Faser 5 Dataset, EARLY SCHOOL START, NEW COMPUTERS, NORTHEAST BOOK DEPOS, PARKDALE COTTAGES, REFUNDS AND REBATES, REMCON COTTAGES; Site Name Not One Of ADMINISTRATIVE RATE, BARCELONA/CLARDY COT, BLUE FLAME BUILDING, BRANON COTTAGES, EARLY SCHOOL START, NEW COMPUTERS, NORTHEAST BOOK DEPOS, PARKDALE/ COOLEY COST STERMINARY SAMP REBATES, REMCON/HILLSIDE COTT; Billing Period Equal To 200709

**Energy CAP** 

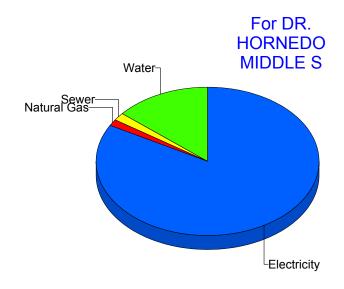
**Cost Avoidance Program** 

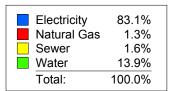
# **Cost Summary Graph**

**Grouped by Energy Type** 

Energy Type	Use	Units	Total Cost	Avg Unit Cost	% of Total Cost
Site: DR. HORNEDO MIDDL	E S - DR. HORNEDO MI	DDLE S			
Electricity	191,000	KWH	\$20,675.40	0.1082	83.10%
Natural Gas	479	CCF	\$328.82	0.6865	1.32%
Water	3,326	CCF	\$3,467.45	1.0425	13.94%
Sewer	178	CCF	\$409.90	2.3028	1.65%

**Total Cost:** \$24,881.57





Filters: Cost Center Name Not One Of ADMINISTRATIVE RATE, BARCELONA COTTAGES, BLUE FLAME BUILDING, BRANON COTTAGES, Buildings imported from Faser 5 Dataset, EARLY SCHOOL START, NEW COMPUTERS, NORTHEAST BOOK DEPOS, PARKDALE COTTAGES, REFUNDS AND REBATES, REMCON COTTAGES; Site Name Not One Of ADMINISTRATIVE RATE, BARCELONA/CLARDY COT, BLUE FLAME BUILDING, BRANON COTTAGES , EARLY SCHOOL START , NEW COMPUTERS , NORTHEAST BOOK DEPOS, PARKDALE/ COOLEY COST SUFFICIALLY GRAND REBATES, REMCON/HILLSIDE COTT; Billing Period Equal To 200709

**Energy CAP** 

**Cost Avoidance Program** 

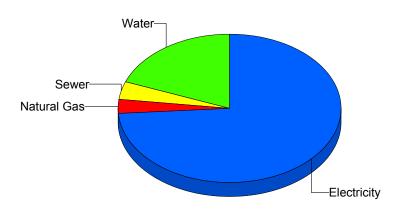
# **Cost Summary Graph**

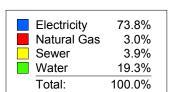
**Grouped by Energy Type** 

Energy Type	Use	Units	Total Cost	Avg Unit Cost	% of Total Cost
ite: DR. L.A. NIXON ELEM	E - DR. L.A. NIXON ELEI	ИE			
Electricity	61,000	KWH	\$7,136.31	0.1170	73.79%
Natural Gas	380	CCF	\$293.09	0.7713	3.03%
Water	600	CCF	\$1,862.58	3.1043	19.26%
Sewer	162	CCF	\$379.56	2.3430	3.92%

**Total Cost:** \$9,671.54







Filters: Cost Center Name Not One Of ADMINISTRATIVE RATE, BARCELONA COTTAGES, BLUE FLAME BUILDING, BRANON COTTAGES, Buildings imported from Faser 5 Dataset, EARLY SCHOOL START, NEW COMPUTERS, NORTHEAST BOOK DEPOS, PARKDALE COTTAGES, REFUNDS AND REBATES, REMCON COTTAGES; Site Name Not One Of ADMINISTRATIVE RATE, BARCELONA/CLARDY COT, BLUE FLAME BUILDING, BRANON COTTAGES , EARLY SCHOOL START , NEW COMPUTERS , NORTHEAST BOOK DEPOS, PARKDALE/ COOLEY COST SUFFICIALLY GRAND REBATES, REMCON/HILLSIDE COTT; Billing Period Equal To 200709

**Energy CAP** 

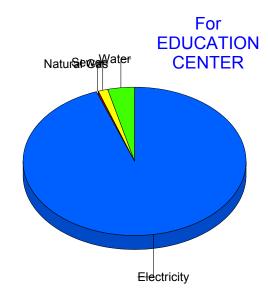
**Cost Avoidance Program** 

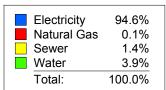
#### **Cost Summary Graph**

**Grouped by Energy Type** 

Energy Type	Use	Units	Total Cost	Avg Unit Cost	% of Total Cost
ite: EDUCATION CENTER	- EDUCATION CENTER				
Electricity	334,715	KWH	\$34,693.01	0.1036	94.57%
Natural Gas	33	CCF	\$46.38	1.4055	0.13%
Water	529	CCF	\$1,432.33	2.7076	3.90%
Sewer	186	CCF	\$512.53	2.7555	1.40%

**Total Cost:** \$36,684.25





**Energy CAP** 

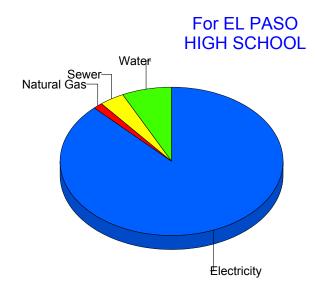
**Cost Avoidance Program** 

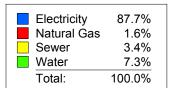
### **Cost Summary Graph**

**Grouped by Energy Type** 

Energy Type	Use	Units	Total Cost	Avg Unit Cost	% of Total Cost
Site: EL PASO HIGH SCHO	OL - EL PASO HIGH SCI	100L			
Electricity	218,481	KWH	\$25,699.45	0.1176	87.70%
Natural Gas	488	CCF	\$457.34	0.9372	1.56%
Water	948	CCF	\$2,152.22	2.2703	7.34%
Sewer	562	CCF	\$995.47	1.7713	3.40%

**Total Cost:** \$29,304.48





**Energy CAP** 

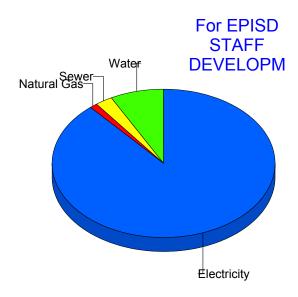
**Cost Avoidance Program** 

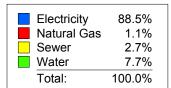
# **Cost Summary Graph**

**Grouped by Energy Type** 

Energy Type	Use	Units	Total Cost	Avg Unit Cost	% of Total Cost
Site: EPISD STAFF DEVELO	PM - EPISD STAFF DE	/ELOPM			
Electricity	26,720	KWH	\$2,867.51	0.1073	88.51%
Natural Gas	12	CCF	\$35.07	2.9225	1.08%
Water	92	CCF	\$250.41	2.7218	7.73%
Sewer	34	CCF	\$86.70	2.5500	2.68%

**Total Cost:** \$3,239.69





**Energy CAP** 

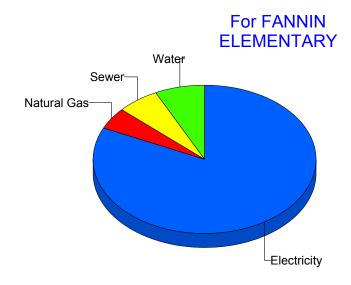
**Cost Avoidance Program** 

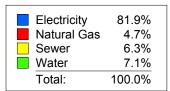
### **Cost Summary Graph**

**Grouped by Energy Type** 

Energy Type	Use	Units	Total Cost	Avg Unit Cost	% of Total Cost
te: FANNIN ELEMENTAR	Y - FANNIN ELEMENTAI	RY			
Electricity	35,235	KWH	\$4,454.35	0.1264	81.94%
Natural Gas	277	CCF	\$253.07	0.9136	4.66%
Water	58	CCF	\$387.24	6.6766	7.12%
Sewer	130	CCF	\$341.48	2.6268	6.28%

Total Cost: \$5,436.14





Filters: Cost Center Name Not One Of ADMINISTRATIVE RATE, BARCELONA COTTAGES, BLUE FLAME BUILDING, BRANON COTTAGES, Buildings imported from Faser 5 Dataset, EARLY SCHOOL START, NEW COMPUTERS, NORTHEAST BOOK DEPOS, PARKDALE COTTAGES, REFUNDS AND REBATES, REMCON COTTAGES; Site Name Not One Of ADMINISTRATIVE RATE, BARCELONA/CLARDY COT, BLUE FLAME BUILDING, BRANON COTTAGES, EARLY SCHOOL START, NEW COMPUTERS, NORTHEAST BOOK DEPOS, PARKDALE/ COOLEY

**Energy CAP** 

**Cost Avoidance Program** 

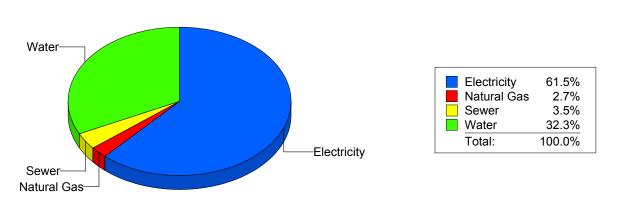
# **Cost Summary Graph**

**Grouped by Energy Type** 

Energy Type	Use	Units	Total Cost	Avg Unit Cost	% of Total Cost
Site: FINE ARTS/MULTIMED	DIA - FINE ARTS/MULTIN	/IEDIA			
Electricity	13,982	KWH	\$1,699.89	0.1216	61.54%
Natural Gas	83	CCF	\$73.32	0.8834	2.65%
Water	222	CCF	\$892.72	4.0213	32.32%
Sewer	32	CCF	\$96.25	3.0078	3.48%

**Total Cost:** \$2,762.18

# For FINE **ARTS/MULTIMEDIA**



Filters: Cost Center Name Not One Of ADMINISTRATIVE RATE, BARCELONA COTTAGES, BLUE FLAME BUILDING, BRANON COTTAGES, Buildings imported from Faser 5 Dataset, EARLY SCHOOL START, NEW COMPUTERS, NORTHEAST BOOK DEPOS, PARKDALE COTTAGES, REFUNDS AND REBATES, REMCON COTTAGES; Site Name Not One Of ADMINISTRATIVE RATE, BARCELONA/CLARDY COT, BLUE FLAME BUILDING, BRANON COTTAGES, EARLY SCHOOL START, NEW COMPUTERS, NORTHEAST BOOK DEPOS, PARKDALE/ COOLEY COST STATING Period Equal To 200709

**Energy CAP** 

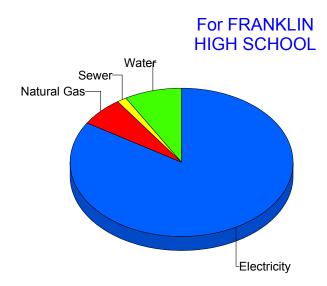
**Cost Avoidance Program** 

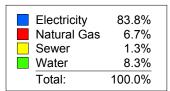
### **Cost Summary Graph**

**Grouped by Energy Type** 

Energy Type	Use	Units	Total Cost	Avg Unit Cost	% of Total Cost
Site: FRANKLIN HIGH SCHO	OOL - FRANKLIN HIGH	SCHOOL			
Electricity	449,500	KWH	\$44,015.10	0.0979	83.75%
Natural Gas	5,504	CCF	\$3,497.28	0.6354	6.65%
Water	1,491	CCF	\$4,360.38	2.9245	8.30%
Sewer	405	CCF	\$680.03	1.6791	1.29%

**Total Cost:** \$52,552.79





Filters: Cost Center Name Not One Of ADMINISTRATIVE RATE, BARCELONA COTTAGES, BLUE FLAME BUILDING, BRANON COTTAGES, Buildings imported from Faser 5 Dataset, EARLY SCHOOL START, NEW COMPUTERS, NORTHEAST BOOK DEPOS, PARKDALE COTTAGES, REFUNDS AND REBATES, REMCON COTTAGES; Site Name Not One Of ADMINISTRATIVE RATE, BARCELONA/CLARDY COT, BLUE FLAME BUILDING, BRANON COTTAGES, EARLY SCHOOL START, NEW COMPUTERS, NORTHEAST BOOK DEPOS, PARKDALE/ COOLEY COST STERMINARY SAMP REBATES, REMCON/HILLSIDE COTT; Billing Period Equal To 200709

**Energy CAP** 

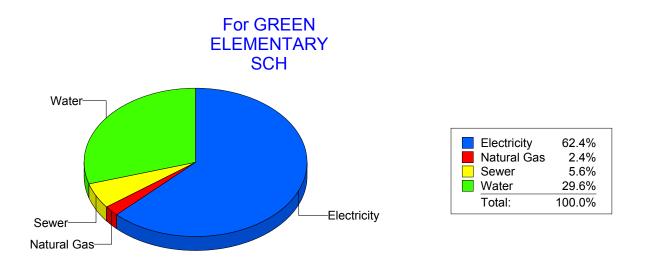
**Cost Avoidance Program** 

# **Cost Summary Graph**

**Grouped by Energy Type** 

Energy Type	Use	Units	Total Cost	Avg Unit Cost	% of Total Cost
te: GREEN ELEMENTARY	SCH - GREEN ELEMEN	ITARY SCH			
Electricity	42,600	KWH	\$4,895.55	0.1149	62.38%
Natural Gas	218	CCF	\$187.78	0.8614	2.39%
Water	660	CCF	\$2,324.75	3.5223	29.62%
Sewer	154	CCF	\$439.51	2.8540	5.60%

**Total Cost:** \$7,847.59



**Energy CAP** 

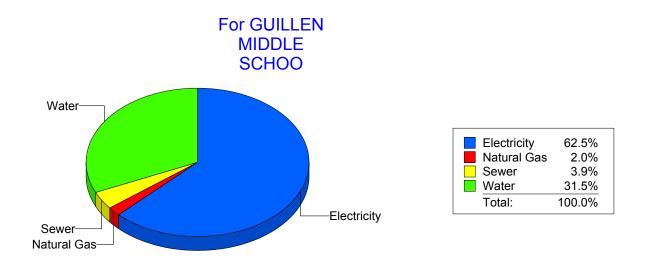
**Cost Avoidance Program** 

### **Cost Summary Graph**

**Grouped by Energy Type** 

Energy Type	Use	Units	Total Cost	Avg Unit Cost	% of Total Cost
Site: GUILLEN MIDDLE SCH	100 - GUILLEN MIDDLE	SCHOO			
Electricity	108,929	KWH	\$11,696.92	0.1074	62.55%
Natural Gas	508	CCF	\$374.84	0.7379	2.00%
Water	2,064	CCF	\$5,897.86	2.8575	31.54%
Sewer	457	CCF	\$730.61	1.5987	3.91%

**Total Cost:** \$18,700.23



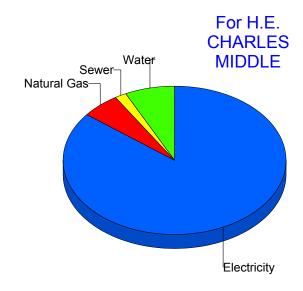
**Cost Avoidance Program** 

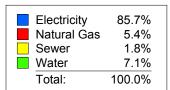
### **Cost Summary Graph**

**Grouped by Energy Type** 

Energy Type	Use	Units	Total Cost	Avg Unit Cost	% of Total Cost
ite: H.E. CHARLES MIDDL	E - H.E. CHARLES MIDD	LE			
Electricity	103,900	KWH	\$11,722.98	0.1128	85.66%
Natural Gas	1,138	CCF	\$744.43	0.6542	5.44%
Water	225	CCF	\$971.88	4.3195	7.10%
Sewer	41	CCF	\$246.87	6.0212	1.80%

**Total Cost:** \$13,686.16





Filters: Cost Center Name Not One Of ADMINISTRATIVE RATE, BARCELONA COTTAGES, BLUE FLAME BUILDING, BRANON COTTAGES, Buildings imported from Faser 5 Dataset, EARLY SCHOOL START, NEW COMPUTERS, NORTHEAST BOOK DEPOS, PARKDALE COTTAGES, REFUNDS AND REBATES, REMCON COTTAGES; Site Name Not One Of ADMINISTRATIVE RATE, BARCELONA/CLARDY COT, BLUE FLAME BUILDING , BRANON COTTAGES , EARLY SCHOOL START , NEW COMPUTERS , NORTHEAST BOOK DEPOS, PARKDALE/ COOLEY COST STATINGTY GRAND REBATES , REMCON/HILLSIDE COTT; Billing Period Equal To 200709

**Energy CAP** 

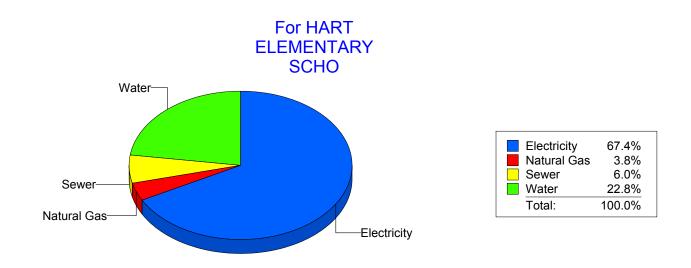
**Cost Avoidance Program** 

### **Cost Summary Graph**

**Grouped by Energy Type** 

Energy Type	Use	Units	Total Cost	Avg Unit Cost	% of Total Cost
te: HART ELEMENTARY S	SCHO - HART ELEMENT	ARY SCHO			
Electricity	33,036	KWH	\$4,409.59	0.1335	67.36%
Natural Gas	360	CCF	\$251.48	0.6986	3.84%
Water	615	CCF	\$1,492.59	2.4270	22.80%
Sewer	214	CCF	\$392.72	1.8351	6.00%

**Total Cost:** \$6,546.38



**Energy CAP** 

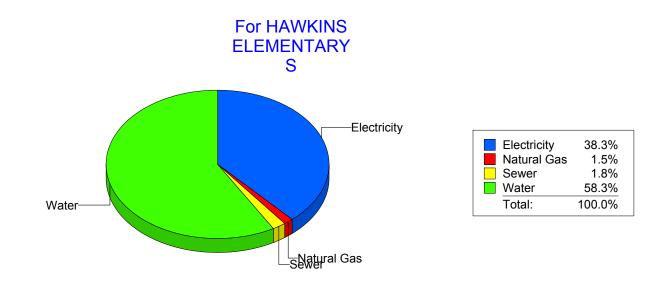
**Cost Avoidance Program** 

### **Cost Summary Graph**

**Grouped by Energy Type** 

Energy Type	Use	Units	Total Cost	Avg Unit Cost	% of Total Cost
ite: HAWKINS ELEMENTA	RY S - HAWKINS ELEM	ENTARY S			
Electricity	30,828	KWH	\$3,718.63	0.1206	38.32%
Natural Gas	197	CCF	\$145.52	0.7387	1.50%
Water	1,205	CCF	\$5,660.69	4.6977	58.34%
Sewer	52	CCF	\$178.22	3.4273	1.84%

**Total Cost:** \$9,703.06



Filters: Cost Center Name Not One Of ADMINISTRATIVE RATE, BARCELONA COTTAGES, BLUE FLAME BUILDING, BRANON COTTAGES, Buildings imported from Faser 5 Dataset, EARLY SCHOOL START, NEW COMPUTERS, NORTHEAST BOOK DEPOS, PARKDALE COTTAGES, REFUNDS AND REBATES, REMCON COTTAGES; Site Name Not One Of ADMINISTRATIVE RATE, BARCELONA/CLARDY COT, BLUE FLAME BUILDING, BRANON COTTAGES, EARLY SCHOOL START, NEW COMPUTERS, NORTHEAST BOOK DEPOS, PARKDALE/ COOLEY COST STERMINARY SAMP REBATES, REMCON/HILLSIDE COTT; Billing Period Equal To 200709

**Energy CAP** 

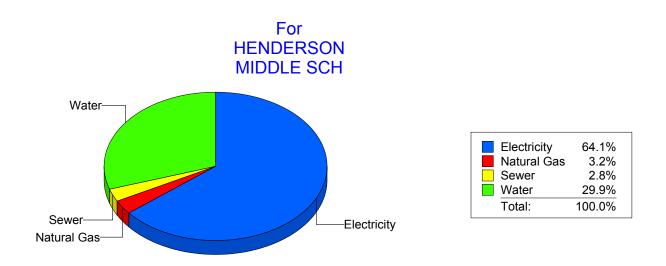
**Cost Avoidance Program** 

### **Cost Summary Graph**

**Grouped by Energy Type** 

Energy Type	Use	Units	Total Cost	Avg Unit Cost	% of Total Cost
Site: HENDERSON MIDDLE	SCH - HENDERSON MI	DDLE SCH			
Electricity	78,107	KWH	\$8,675.27	0.1111	64.09%
Natural Gas	654	CCF	\$439.49	0.6720	3.25%
Water	1,438	CCF	\$4,046.46	2.8139	29.89%
Sewer	266	CCF	\$374.71	1.4087	2.77%

**Total Cost:** \$13,535.93



Filters: Cost Center Name Not One Of ADMINISTRATIVE RATE, BARCELONA COTTAGES, BLUE FLAME BUILDING, BRANON COTTAGES, Buildings imported from Faser 5 Dataset, EARLY SCHOOL START, NEW COMPUTERS, NORTHEAST BOOK DEPOS, PARKDALE COTTAGES, REFUNDS AND REBATES, REMCON COTTAGES; Site Name Not One Of ADMINISTRATIVE RATE, BARCELONA/CLARDY COT, BLUE FLAME BUILDING, BRANON COTTAGES , EARLY SCHOOL START , NEW COMPUTERS , NORTHEAST BOOK DEPOS, PARKDALE/ COOLEY COST STEINLY SAMP REBATES , REMCON/HILLSIDE COTT; Billing Period Equal To 200709

**Energy CAP** 

**Cost Avoidance Program** 

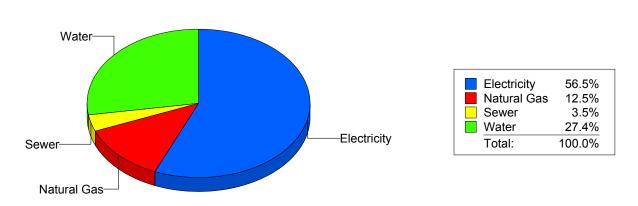
# **Cost Summary Graph**

**Grouped by Energy Type** 

Energy Type	Use	Units	Total Cost	Avg Unit Cost	% of Total Cost
Site: HERCULES COTTAGE	S - HERCULES COTTA	GES			
Electricity	3,726	KWH	\$659.46	0.1770	56.49%
Natural Gas	6	CCF	\$146.28	24.3800	12.53%
Water	79	CCF	\$320.19	4.0530	27.43%
Sewer	11	CCF	\$41.44	3.7673	3.55%

**Total Cost:** \$1,167.37

# For HERCULES **COTTAGES**



**Energy CAP** 

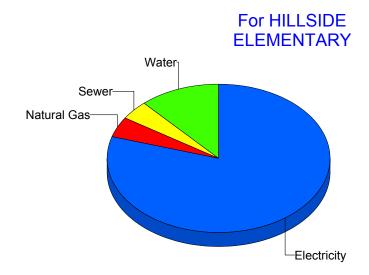
**Cost Avoidance Program** 

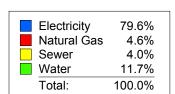
# **Cost Summary Graph**

**Grouped by Energy Type** 

Energy Type	Use	Units	Total Cost	Avg Unit Cost	% of Total Cost
te: HILLSIDE ELEMENTAF	RY - HILLSIDE ELEMEN	TARY			
Electricity	51,895	KWH	\$6,793.34	0.1309	79.63%
Natural Gas	466	CCF	\$394.10	0.8457	4.62%
Water	375	CCF	\$1,000.07	2.6669	11.72%
Sewer	132	CCF	\$343.86	2.6050	4.03%

**Total Cost:** \$8,531.37





Filters: Cost Center Name Not One Of ADMINISTRATIVE RATE, BARCELONA COTTAGES, BLUE FLAME BUILDING, BRANON COTTAGES, Buildings imported from Faser 5 Dataset, EARLY SCHOOL START, NEW COMPUTERS, NORTHEAST BOOK DEPOS, PARKDALE COTTAGES, REFUNDS AND REBATES, REMCON COTTAGES; Site Name Not One Of ADMINISTRATIVE RATE, BARCELONA/CLARDY COT, BLUE FLAME , NORTHEAST BOOK DEPOS, PARKDALE/ COOLEY

**Energy CAP** 

**Cost Avoidance Program** 

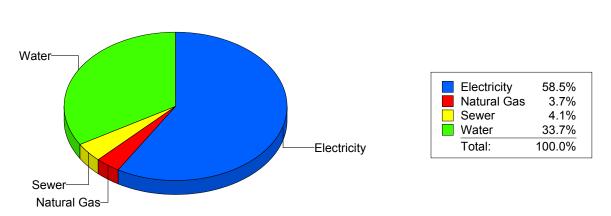
# **Cost Summary Graph**

**Grouped by Energy Type** 

Energy Type	Use	Units	Total Cost	Avg Unit Cost	% of Total Cost
Site: HOUSTON INTERMEDI	ATE - HOUSTON INTER	RMEDIATE			
Electricity	35,724	KWH	\$4,361.34	0.1221	58.52%
Natural Gas	318	CCF	\$274.53	0.8633	3.68%
Water	628	CCF	\$2,508.61	3.9946	33.66%
Sewer	94	CCF	\$308.09	3.2776	4.13%

**Total Cost:** \$7,452.57

# For HOUSTON **INTERMEDIATE**



**Energy CAP** 

**Cost Avoidance Program** 

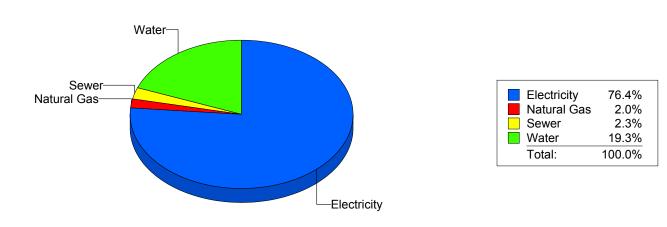
#### **Cost Summary Graph**

**Grouped by Energy Type** 

Energy Type	Use	Units	Total Cost	Avg Unit Cost	% of Total Cost
Site: MOYE - HR Moye					
Electricity	79,320	KWH	\$9,491.85	0.1197	76.43%
Natural Gas	347	CCF	\$243.02	0.7003	1.96%
Water	531	CCF	\$2,395.63	4.5115	19.29%
Sewer	76	CCF	\$288.52	3.7963	2.32%

**Total Cost:** \$12,419.02

# For HR Moye



**Energy CAP** 

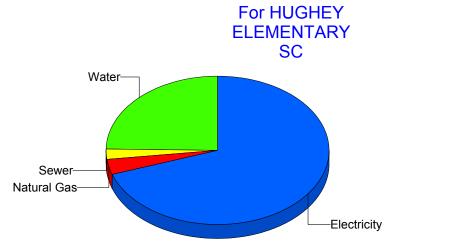
**Cost Avoidance Program** 

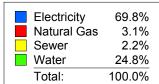
### **Cost Summary Graph**

**Grouped by Energy Type** 

Energy Type	Use	Units	Total Cost	Avg Unit Cost	% of Total Cost
ite: HUGHEY ELEMENTAR	Y SC - HUGHEY ELEME	NTARY SC			
Electricity	38,920	KWH	\$5,318.63	0.1367	69.84%
Natural Gas	341	CCF	\$239.12	0.7012	3.14%
Water	520	CCF	\$1,890.75	3.6361	24.83%
Sewer	91	CCF	\$166.46	1.8292	2.19%

**Total Cost:** \$7,614.96





Filters: Cost Center Name Not One Of ADMINISTRATIVE RATE, BARCELONA COTTAGES, BLUE FLAME BUILDING, BRANON COTTAGES, Buildings imported from Faser 5 Dataset, EARLY SCHOOL START, NEW COMPUTERS, NORTHEAST BOOK DEPOS, PARKDALE COTTAGES, REFUNDS AND REBATES, REMCON COTTAGES; Site Name Not One Of ADMINISTRATIVE RATE, BARCELONA/CLARDY COT, BLUE FLAME BUILDING, BRANON COTTAGES , EARLY SCHOOL START , NEW COMPUTERS , NORTHEAST BOOK DEPOS, PARKDALE/ COOLEY COST STEINLY SAMP REBATES , REMCON/HILLSIDE COTT; Billing Period Equal To 200709

**Energy CAP** 

**Cost Avoidance Program** 

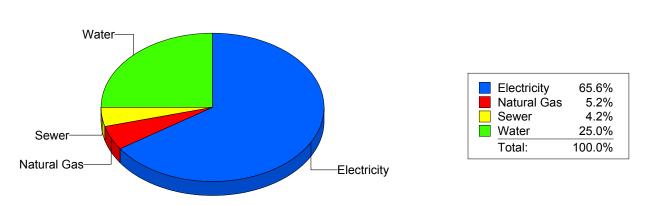
# **Cost Summary Graph**

**Grouped by Energy Type** 

Energy Type	Use	Units	Total Cost	Avg Unit Cost	% of Total Cost
Site: IRVIN HIGH SCHOOL	- IRVIN HIGH SCHOOL				
Electricity	158,506	KWH	\$17,767.41	0.1121	65.59%
Natural Gas	2,131	CCF	\$1,398.65	0.6563	5.16%
Water	2,718	CCF	\$6,781.10	2.4949	25.03%
Sewer	852	CCF	\$1,142.49	1.3410	4.22%

**Total Cost:** \$27,089.65

# For IRVIN HIGH **SCHOOL**



**Energy CAP** 

**Cost Avoidance Program** 


### **Cost Summary Graph**

**Grouped by Energy Type** 

Energy Type	Use	Units	Total Cost	Avg Unit Cost	% of Total Cost
ite: JAMES GAMBLE WA	REHOU - JAMES GAMBL	E WAREHO	U		
Electricity	43,200	KWH	\$5,366.02	0.1242	98.74%
Natural Gas	11	CCF	\$34.49	3.1355	0.63%
Water	0	CCF	\$33.98	0.0000	0.63%

**Total Cost:** \$5,434.49





Filters: Cost Center Name Not One Of ADMINISTRATIVE RATE, BARCELONA COTTAGES, BLUE FLAME BUILDING, BRANON COTTAGES, Buildings imported from Faser 5 Dataset, EARLY SCHOOL START, NEW COMPUTERS, NORTHEAST BOOK DEPOS, PARKDALE COTTAGES, REFUNDS AND REBATES, REMCON COTTAGES; Site Name Not One Of ADMINISTRATIVE RATE, BARCELONA/CLARDY COT, BLUE FLAME BUILDING , BRANON COTTAGES , EARLY SCHOOL START , NEW COMPUTERS , NORTHEAST BOOK DEPOS, PARKDALE/ COOLEY COST STATINGTY GRAND REBATES , REMCON/HILLSIDE COTT; Billing Period Equal To 200709

**Energy CAP** 

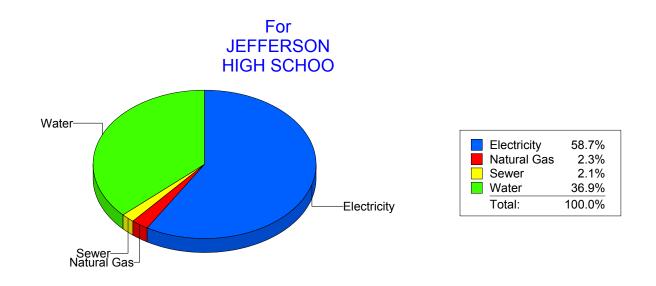
**Cost Avoidance Program** 

### **Cost Summary Graph**

**Grouped by Energy Type** 

Energy Type	Use	Units	Total Cost	Avg Unit Cost	% of Total Cost
Site: JEFFERSON HIGH SC	HOO - JEFFERSON HIG	н ѕсноо			
Electricity	164,980	KWH	\$18,204.82	0.1103	58.74%
Natural Gas	798	CCF	\$704.70	0.8831	2.27%
Water	2,705	CCF	\$11,445.44	4.2312	36.93%
Sewer	264	CCF	\$636.18	2.4098	2.05%

**Total Cost:** \$30,991.14



Filters: Cost Center Name Not One Of ADMINISTRATIVE RATE, BARCELONA COTTAGES, BLUE FLAME BUILDING, BRANON COTTAGES, REFUNDS AND REBATES, REMCON COTTAGES; Site Name Not One Of ADMINISTRATIVE RATE, BARCELONA/CLARDY COT, BLUE FLAME BUILDING, BRANON COTTAGES, REMCON START, NEW COMPUTERS, NORTHEAST BOOK DEPOS, PARKDALE/ COOLEY COST START REMCON/HILLSIDE COTT; Billing Period Equal To 200709 Buildings imported from Faser 5 Dataset, EARLY SCHOOL START, NEW COMPUTERS, NORTHEAST BOOK DEPOS, PARKDALE COTTAGES,

**Energy CAP** 

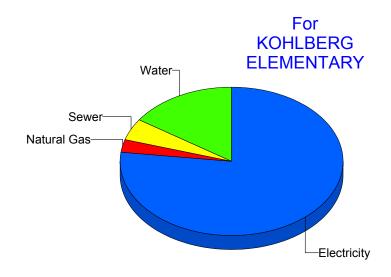
**Cost Avoidance Program** 

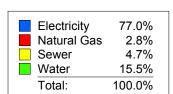
### **Cost Summary Graph**

**Grouped by Energy Type** 

Energy Type	Use	Units	Total Cost	Avg Unit Cost	% of Total Cost
Site: KOHLBERG ELEMENT	ARY - KOHLBERG ELE	MENTARY			
Electricity	62,620	KWH	\$7,460.97	0.1191	77.03%
Natural Gas	384	CCF	\$267.07	0.6955	2.76%
Water	633	CCF	\$1,504.49	2.3768	15.53%
Sewer	234	CCF	\$453.31	1.9372	4.68%

**Total Cost:** \$9,685.84





Filters: Cost Center Name Not One Of ADMINISTRATIVE RATE, BARCELONA COTTAGES, BLUE FLAME BUILDING, BRANON COTTAGES, REFUNDS AND REBATES, REMCON COTTAGES; Site Name Not One Of ADMINISTRATIVE RATE, BARCELONA/CLARDY COT, BLUE FLAME BUILDING, BRANON COTTAGES, REMCON START, NEW COMPUTERS, NORTHEAST BOOK DEPOS, PARKDALE/ COOLEY COST START REMCON/HILLSIDE COTT; Billing Period Equal To 200709 Buildings imported from Faser 5 Dataset, EARLY SCHOOL START, NEW COMPUTERS, NORTHEAST BOOK DEPOS, PARKDALE COTTAGES,

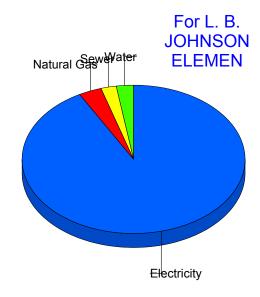
**Cost Avoidance Program** 

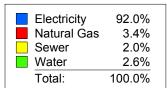
#### **Cost Summary Graph**

**Grouped by Energy Type** 

Energy Type	Use	Units	Total Cost	Avg Unit Cost	% of Total Cost
Site: L. B. JOHNSON ELEME	N - L. B. JOHNSON EL	EMEN			
Electricity	98,250	KWH	\$12,333.45	0.1255	92.01%
Natural Gas	629	CCF	\$451.90	0.7184	3.37%
Water	184	CCF	\$347.29	1.8874	2.59%
Sewer	120	CCF	\$271.41	2.2618	2.02%

Total Cost: \$13,404.05





Filters: Cost Center Name Not One Of ADMINISTRATIVE RATE, BARCELONA COTTAGES, BLUE FLAME BUILDING, BRANON COTTAGES, Buildings imported from Faser 5 Dataset, EARLY SCHOOL START, NEW COMPUTERS, NORTHEAST BOOK DEPOS, PARKDALE COTTAGES, REFUNDS AND REBATES, REMCON COTTAGES; Site Name Not One Of ADMINISTRATIVE RATE, BARCELONA/CLARDY COT, BLUE FLAME BUILDING, BRANON COTTAGES, EARLY SCHOOL START, NEW COMPUTERS, NORTHEAST BOOK DEPOS, PARKDALE/ COOLEY

**Energy CAP** 

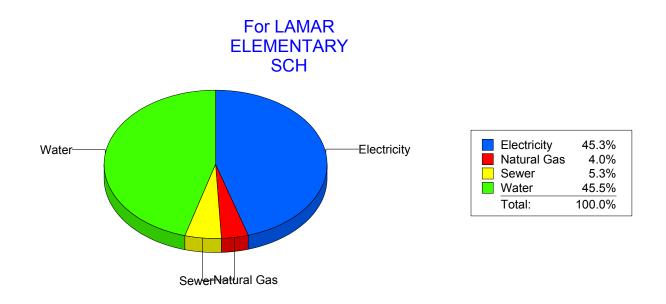
**Cost Avoidance Program** 

# **Cost Summary Graph**

**Grouped by Energy Type** 

Energy Type	Use	Units	Total Cost	Avg Unit Cost	% of Total Cost
Site: LAMAR ELEMENTAR	SCH - LAMAR ELEMEN	TARY SCH			
Electricity	42,600	KWH	\$5,090.55	0.1195	45.30%
Natural Gas	571	CCF	\$444.43	0.7783	3.96%
Water	1,356	CCF	\$5,108.23	3.7671	45.46%
Sewer	300	CCF	\$593.85	1.9795	5.28%

**Total Cost:** \$11,237.06



Filters: Cost Center Name Not One Of ADMINISTRATIVE RATE, BARCELONA COTTAGES, BLUE FLAME BUILDING, BRANON COTTAGES, REFUNDS AND REBATES, REMCON COTTAGES; Site Name Not One Of ADMINISTRATIVE RATE, BARCELONA/CLARDY COT, BLUE FLAME BUILDING, BRANON COTTAGES, REMCON START, NEW COMPUTERS, NORTHEAST BOOK DEPOS, PARKDALE/ COOLEY COST START REMCON/HILLSIDE COTT; Billing Period Equal To 200709 Buildings imported from Faser 5 Dataset, EARLY SCHOOL START, NEW COMPUTERS, NORTHEAST BOOK DEPOS, PARKDALE COTTAGES,

**Energy CAP** 

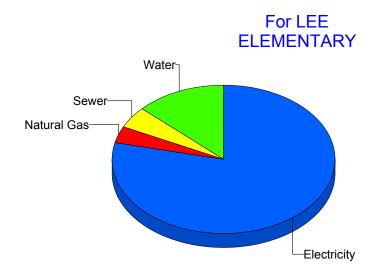
**Cost Avoidance Program** 

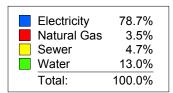
# **Cost Summary Graph**

**Grouped by Energy Type** 

Energy Type	Use	Units	Total Cost	Avg Unit Cost	% of Total Cost
ite: LEE ELEMENTARY - L	EE ELEMENTARY				
Electricity	47,743	KWH	\$6,424.08	0.1346	78.71%
Natural Gas	348	CCF	\$288.95	0.8303	3.54%
Water	374	CCF	\$1,063.26	2.8429	13.03%
Sewer	103	CCF	\$385.79	3.7455	4.73%

**Total Cost:** \$8,162.08





Filters: Cost Center Name Not One Of ADMINISTRATIVE RATE, BARCELONA COTTAGES, BLUE FLAME BUILDING, BRANON COTTAGES, REFUNDS AND REBATES, REMCON COTTAGES; Site Name Not One Of ADMINISTRATIVE RATE, BARCELONA/CLARDY COT, BLUE FLAME BUILDING, BRANON COTTAGES, REMCON START, NEW COMPUTERS, NORTHEAST BOOK DEPOS, PARKDALE/ COOLEY COST START REMCON/HILLSIDE COTT; Billing Period Equal To 200709 Buildings imported from Faser 5 Dataset, EARLY SCHOOL START, NEW COMPUTERS, NORTHEAST BOOK DEPOS, PARKDALE COTTAGES,

**Energy CAP** 

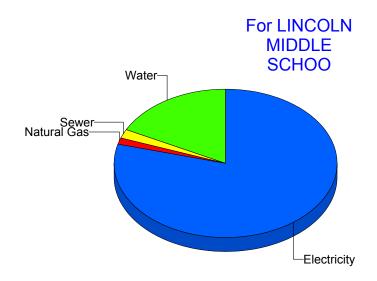
**Cost Avoidance Program** 

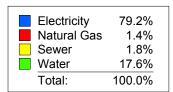
### **Cost Summary Graph**

**Grouped by Energy Type** 

Energy Type	Use	Units	Total Cost	Avg Unit Cost	% of Total Cost
Site: LINCOLN MIDDLE SC	HOO - LINCOLN MIDDLE	: scноо			
Electricity	212,900	KWH	\$21,242.96	0.0998	79.20%
Natural Gas	566	CCF	\$385.05	0.6803	1.44%
Water	1,417	CCF	\$4,709.46	3.3235	17.56%
Sewer	300	CCF	\$485.61	1.6187	1.81%

**Total Cost:** \$26,823.08





Filters: Cost Center Name Not One Of ADMINISTRATIVE RATE, BARCELONA COTTAGES, BLUE FLAME BUILDING, BRANON COTTAGES, Buildings imported from Faser 5 Dataset, EARLY SCHOOL START, NEW COMPUTERS, NORTHEAST BOOK DEPOS, PARKDALE COTTAGES, REFUNDS AND REBATES, REMCON COTTAGES; Site Name Not One Of ADMINISTRATIVE RATE, BARCELONA/CLARDY COT, BLUE FLAME BUILDING, BRANON COTTAGES , EARLY SCHOOL START , NEW COMPUTERS , NORTHEAST BOOK DEPOS, PARKDALE/ COOLEY COST SUFFICIALLY GRAND REBATES, REMCON/HILLSIDE COTT; Billing Period Equal To 200709

**Energy CAP** 

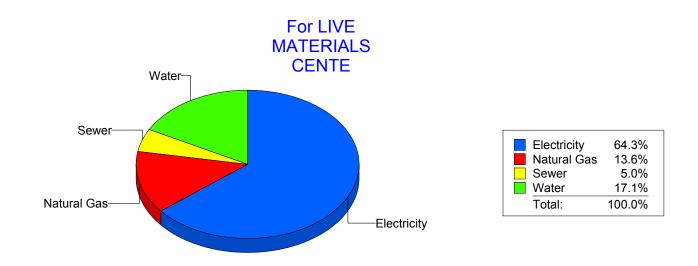
**Cost Avoidance Program** 

# **Cost Summary Graph**

**Grouped by Energy Type** 

Energy Type	Use	Units	Total Cost	Avg Unit Cost	% of Total Cost
ite: LIVE MATERIALS CEN	TE - LIVE MATERIALS (	CENTE			
Electricity	1,554	KWH	\$271.36	0.1746	64.30%
Natural Gas	0	CCF	\$57.22	0.0000	13.56%
Water	20	CCF	\$72.15	3.6075	17.10%
Sewer	2	CCF	\$21.28	10.6400	5.04%

**Total Cost:** \$422.01



**Energy CAP** 

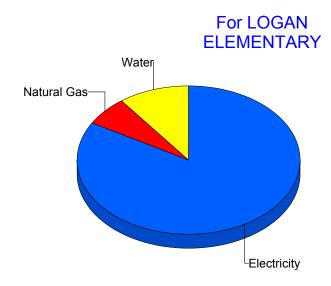
**Cost Avoidance Program** 


# **Cost Summary Graph**

**Grouped by Energy Type** 

Energy Type	Use	Units	Total Cost	Avg Unit Cost	% of Total Cost
ite: LOGAN ELEMENTAR	Y - LOGAN ELEMENTAR	Υ			
Electricity	30,800	KWH	\$3,980.26	0.1292	83.23%
Natural Gas	42	CCF	\$312.30	7.4357	6.53%
Water	351	CCF	\$489.84	1.3956	10.24%

**Total Cost:** \$4,782.40





Filters: Cost Center Name Not One Of ADMINISTRATIVE RATE, BARCELONA COTTAGES, BLUE FLAME BUILDING, BRANON COTTAGES, Buildings imported from Faser 5 Dataset, EARLY SCHOOL START, NEW COMPUTERS, NORTHEAST BOOK DEPOS, PARKDALE COTTAGES, REFUNDS AND REBATES, REMCON COTTAGES; Site Name Not One Of ADMINISTRATIVE RATE, BARCELONA/CLARDY COT, BLUE FLAME BUILDING , BRANON COTTAGES , EARLY SCHOOL START , NEW COMPUTERS , NEW CON/HILLSIDE COTT; Billing Period Equal To 200709 , NORTHEAST BOOK DEPOS, PARKDALE/ COOLEY

**Energy CAP** 

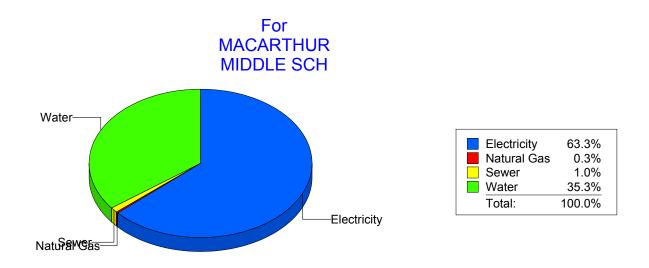
**Cost Avoidance Program** 

### **Cost Summary Graph**

**Grouped by Energy Type** 

Energy Type	Use	Units	Total Cost	Avg Unit Cost	% of Total Cost
Site: MACARTHUR MIDDLE	SCH - MACARTHUR MI	DDLE SCH			
Electricity	188,320	KWH	\$17,703.42	0.0940	63.31%
Natural Gas	116	CCF	\$92.87	0.8006	0.33%
Water	2,282	CCF	\$9,876.47	4.3280	35.32%
Sewer	137	CCF	\$291.64	2.1288	1.04%

**Total Cost:** \$27,964.40



**Energy CAP** 

**Cost Avoidance Program** 

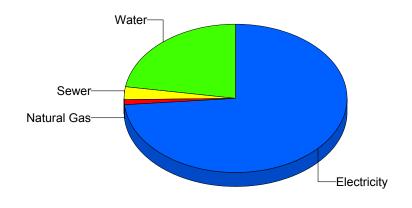
### **Cost Summary Graph**

**Grouped by Energy Type** 

Energy Type	Use	Units	<b>Total Cost</b>	Avg Unit Cost	% of Total Cost
ite: MAGOFFIN MIDDLE S	CHO - MAGOFFIN MIDD	LE SCHO			
Electricity	162,754	KWH	\$19,670.56	0.1209	73.50%
Natural Gas	489	CCF	\$352.76	0.7214	1.32%
Water	2,179	CCF	\$6,025.02	2.7650	22.51%
Sewer	434	CCF	\$714.54	1.6464	2.67%

**Total Cost:** \$26,762.88

# For MAGOFFIN **MIDDLE SCHO**



Electricity Natural Gas	73.5% 1.3%
Sewer	2.7%
Water	22.5%
Total:	100.0%

Filters: Cost Center Name Not One Of ADMINISTRATIVE RATE, BARCELONA COTTAGES, BLUE FLAME BUILDING, BRANON COTTAGES, REFUNDS AND REBATES, REMCON COTTAGES; Site Name Not One Of ADMINISTRATIVE RATE, BARCELONA/CLARDY COT, BLUE FLAME BUILDING, BRANON COTTAGES, REMCON START, NEW COMPUTERS, NORTHEAST BOOK DEPOS, PARKDALE/ COOLEY COST START REMCON/HILLSIDE COTT; Billing Period Equal To 200709 Buildings imported from Faser 5 Dataset, EARLY SCHOOL START, NEW COMPUTERS, NORTHEAST BOOK DEPOS, PARKDALE COTTAGES,

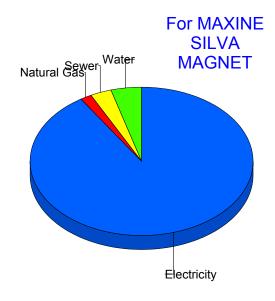
**Cost Avoidance Program** 

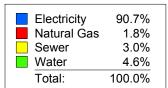
### **Cost Summary Graph**

**Grouped by Energy Type** 

Energy Type	Use	Units	Total Cost	Avg Unit Cost	% of Total Cost
Site: MAXINE SILVA MAGN	ET - MAXINE SILVA MA	GNET			
Electricity	80,700	KWH	\$9,040.77	0.1120	90.71%
Natural Gas	244	CCF	\$176.08	0.7216	1.77%
Water	241	CCF	\$455.04	1.8881	4.57%
Sewer	140	CCF	\$295.21	2.1086	2.96%

**Total Cost:** \$9,967.10





Filters: Cost Center Name Not One Of ADMINISTRATIVE RATE, BARCELONA COTTAGES, BLUE FLAME BUILDING, BRANON COTTAGES, Buildings imported from Faser 5 Dataset, EARLY SCHOOL START, NEW COMPUTERS, NORTHEAST BOOK DEPOS, PARKDALE COTTAGES, REFUNDS AND REBATES, REMCON COTTAGES; Site Name Not One Of ADMINISTRATIVE RATE, BARCELONA/CLARDY COT, BLUE FLAME BUILDING , BRANON COTTAGES , EARLY SCHOOL START , NEW COMPUTERS , NORTHEAST BOOK DEPOS, PARKDALE/ COOLEY COST STATINGTY GRAND REBATES , REMCON/HILLSIDE COTT; Billing Period Equal To 200709

**Energy CAP** 

**Cost Avoidance Program** 


# **Cost Summary Graph**

**Grouped by Energy Type** 

Energy Type	Use	Units	Total Cost	Avg Unit Cost	% of Total Cost
Site: MESITA ELEMENTAR	Y - MESITA ELEMENTAI	₹Y			
Electricity	43,921	KWH	\$6,588.04	0.1500	96.97%
	000	CCF	\$205.97	0.7102	3.03%

**Total Cost:** \$6,794.01





Filters: Cost Center Name Not One Of ADMINISTRATIVE RATE, BARCELONA COTTAGES, BLUE FLAME BUILDING, BRANON COTTAGES, Buildings imported from Faser 5 Dataset, EARLY SCHOOL START, NEW COMPUTERS, NORTHEAST BOOK DEPOS, PARKDALE COTTAGES, REFUNDS AND REBATES, REMCON COTTAGES; Site Name Not One Of ADMINISTRATIVE RATE, BARCELONA/CLARDY COT, BLUE FLAME BUILDING, BRANON COTTAGES , EARLY SCHOOL START , NEW COMPUTERS , NORTHEAST BOOK DEPOS, PARKDALE/ COOLEY COST STEPPING PRODUCT START , REMCON/HILLSIDE COTT; Billing Period Equal To 200709

**Energy CAP** 

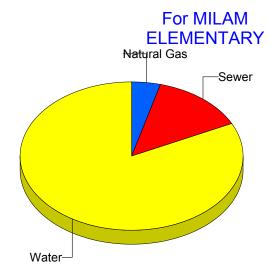
**Cost Avoidance Program** 

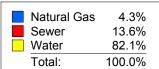
# **Cost Summary Graph**

**Grouped by Energy Type** 

Energy Type	Use	Units	Total Cost	Avg Unit Cost	% of Total Cost
Site: MILAM ELEMENTARY	- MILAM ELEMENTARY	,			
Natural Gas	6	CCF	\$59.33	9.8883	4.26%
Water	291	CCF	\$1,142.66	3.9267	82.13%
Sewer	51	CCF	\$189.30	3.7118	13.61%

**Total Cost:** \$1,391.29





Filters: Cost Center Name Not One Of ADMINISTRATIVE RATE, BARCELONA COTTAGES, BLUE FLAME BUILDING, BRANON COTTAGES, Buildings imported from Faser 5 Dataset, EARLY SCHOOL START, NEW COMPUTERS, NORTHEAST BOOK DEPOS, PARKDALE COTTAGES, REFUNDS AND REBATES, REMCON COTTAGES; Site Name Not One Of ADMINISTRATIVE RATE, BARCELONA/CLARDY COT, BLUE FLAME BUILDING , BRANON COTTAGES , EARLY SCHOOL START , NEW COMPUTERS , NORTHEAST BOOK DEPOS, PARKDALE/ COOLEY COST STATINGTY GRAND REBATES , REMCON/HILLSIDE COTT; Billing Period Equal To 200709

**Energy CAP** 

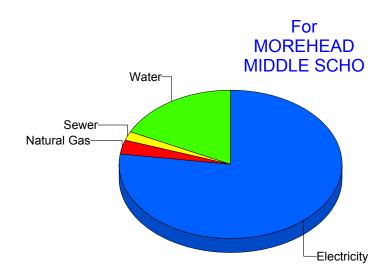
**Cost Avoidance Program** 

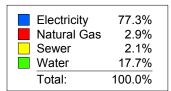
### **Cost Summary Graph**

**Grouped by Energy Type** 

Energy Type	Use	Units	Total Cost	Avg Unit Cost	% of Total Cost
Site: MOREHEAD MIDDLE	SCHO - MOREHEAD MID	DLE SCHO			
Electricity	148,469	KWH	\$15,823.55	0.1066	77.26%
Natural Gas	902	CCF	\$595.74	0.6605	2.91%
Water	1,817	CCF	\$3,631.71	1.9987	17.73%
Sewer	194	CCF	\$428.94	2.2110	2.09%

**Total Cost:** \$20,479.94





Filters: Cost Center Name Not One Of ADMINISTRATIVE RATE, BARCELONA COTTAGES, BLUE FLAME BUILDING, BRANON COTTAGES, Buildings imported from Faser 5 Dataset, EARLY SCHOOL START, NEW COMPUTERS, NORTHEAST BOOK DEPOS, PARKDALE COTTAGES, REFUNDS AND REBATES, REMCON COTTAGES; Site Name Not One Of ADMINISTRATIVE RATE, BARCELONA/CLARDY COT, BLUE FLAME BUILDING, BRANON COTTAGES, EARLY SCHOOL START, NEW COMPUTERS, NORTHEAST BOOK DEPOS, PARKDALE/ COOLEY COST STERMINARY SAMP REBATES, REMCON/HILLSIDE COTT; Billing Period Equal To 200709

**Energy CAP** 

**Cost Avoidance Program** 

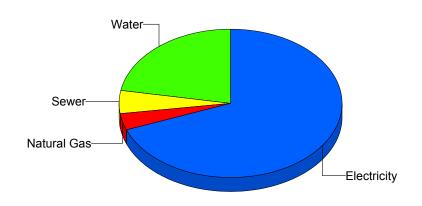
# **Cost Summary Graph**

**Grouped by Energy Type** 

Energy Type	Use	Units	Total Cost	Avg Unit Cost	% of Total Cost
te: NEWMAN ELEMENTAI	RY - NEWMAN ELEMEN	TARY			
Electricity	36,880	KWH	\$4,609.24	0.1250	69.14%
Natural Gas	302	CCF	\$240.72	0.7971	3.61%
Water	662	CCF	\$1,479.86	2.2354	22.20%
Sewer	234	CCF	\$336.63	1.4386	5.05%

**Total Cost:** \$6,666.45

# For NEWMAN **ELEMENTARY**



	Electricity Natural Gas	69.1% 3.6%
	Sewer	5.0%
١	Water	22.2%
-	Total:	100.0%

Filters: Cost Center Name Not One Of ADMINISTRATIVE RATE, BARCELONA COTTAGES, BLUE FLAME BUILDING, BRANON COTTAGES, REFUNDS AND REBATES, REMCON COTTAGES; Site Name Not One Of ADMINISTRATIVE RATE, BARCELONA/CLARDY COT, BLUE FLAME BUILDING, BRANON COTTAGES, REMCON START, NEW COMPUTERS, NORTHEAST BOOK DEPOS, PARKDALE/ COOLEY COST START REMCON/HILLSIDE COTT; Billing Period Equal To 200709 Buildings imported from Faser 5 Dataset, EARLY SCHOOL START, NEW COMPUTERS, NORTHEAST BOOK DEPOS, PARKDALE COTTAGES,

**Energy CAP** 

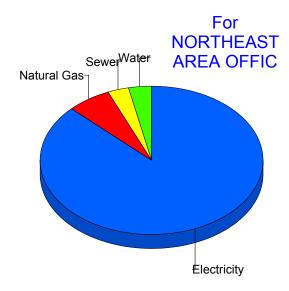
**Cost Avoidance Program** 

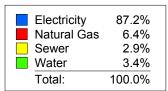
#### **Cost Summary Graph**

**Grouped by Energy Type** 

Energy Type	Use	Units	Total Cost	Avg Unit Cost	% of Total Cost
te: NORTHEAST AREA OI	FIC - NORTHEAST ARE	A OFFIC			
Electricity	9,560	KWH	\$1,279.29	0.1338	87.24%
Natural Gas	16	CCF	\$94.44	5.9025	6.44%
Water	7	CCF	\$50.10	7.1571	3.42%
Sewer	4	CCF	\$42.56	10.6400	2.90%

**Total Cost:** \$1,466.39





**Energy CAP** 

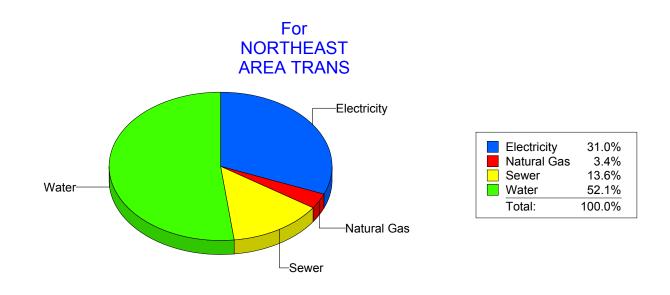
**Cost Avoidance Program** 

# **Cost Summary Graph**

**Grouped by Energy Type** 

Energy Type	Use	Units	Total Cost	Avg Unit Cost	% of Total Cost
ite: NORTHEAST AREA TR	ANS - NORTHEAST AR	REA TRANS			
Electricity	6,612	KWH	\$709.56	0.1073	30.98%
Natural Gas	37	CCF	\$77.15	2.0851	3.37%
Water	357	CCF	\$1,192.90	3.3415	52.07%
Sewer	237	CCF	\$311.13	1.3128	13.58%

**Total Cost:** \$2,290.74



**Energy CAP** 

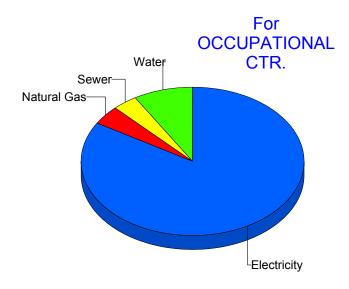
**Cost Avoidance Program** 

# **Cost Summary Graph**

**Grouped by Energy Type** 

Energy Type	Use	Units	Total Cost	Avg Unit Cost	% of Total Cost
Site: OCCUPATIONAL CTR.	OCCUPATIONAL CTR	<b>.</b>			
Electricity	14,300	KWH	\$1,694.76	0.1185	83.55%
Natural Gas	109	CCF	\$88.32	0.8103	4.35%
Water	40	CCF	\$174.06	4.3515	8.58%
Sewer	21	CCF	\$71.23	3,3919	3.51%

**Total Cost:** \$2,028.37



Electricity	83.6%
Natural Gas	4.4%
Sewer	3.5%
Water	8.6%
Total:	100.0%

Filters: Cost Center Name Not One Of ADMINISTRATIVE RATE, BARCELONA COTTAGES, BLUE FLAME BUILDING, BRANON COTTAGES, REFUNDS AND REBATES, REMCON COTTAGES; Site Name Not One Of ADMINISTRATIVE RATE, BARCELONA/CLARDY COT, BLUE FLAME BUILDING, BRANON COTTAGES, REMCON START, NEW COMPUTERS, NORTHEAST BOOK DEPOS, PARKDALE/ COOLEY COST START REMCON/HILLSIDE COTT; Billing Period Equal To 200709 Buildings imported from Faser 5 Dataset, EARLY SCHOOL START, NEW COMPUTERS, NORTHEAST BOOK DEPOS, PARKDALE COTTAGES,

**Energy CAP** 

**Cost Avoidance Program** 

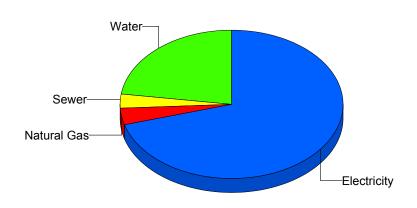
# **Cost Summary Graph**

**Grouped by Energy Type** 

Energy Type	Use	Units	Total Cost	Avg Unit Cost	% of Total Cost
ite: PARK ELEMENTARY -	PARK ELEMENTARY				
Electricity	34,853	KWH	\$5,047.38	0.1448	70.63%
Natural Gas	281	CCF	\$253.25	0.9012	3.54%
Water	378	CCF	\$1,621.06	4.2885	22.68%
Sewer	52	CCF	\$224.46	4.3165	3.14%

**Total Cost:** \$7,146.15

# For PARK **ELEMENTARY**



Electricity	70.6%
Natural Gas	3.5%
Sewer	3.1%
Water	22.7%
Total:	100.0%

Filters: Cost Center Name Not One Of ADMINISTRATIVE RATE, BARCELONA COTTAGES, BLUE FLAME BUILDING, BRANON COTTAGES, Buildings imported from Faser 5 Dataset, EARLY SCHOOL START, NEW COMPUTERS, NORTHEAST BOOK DEPOS, PARKDALE COTTAGES, REFUNDS AND REBATES, REMCON COTTAGES; Site Name Not One Of ADMINISTRATIVE RATE, BARCELONA/CLARDY COT, BLUE FLAME BUILDING, BRANON COTTAGES , EARLY SCHOOL START , NEW COMPUTERS , NORTHEAST BOOK DEPOS, PARKDALE/ COOLEY COST STATING PROPERTY STATING RAPP REBATES, REMCON/HILLSIDE COTT; Billing Period Equal To 200709

**Energy CAP** 

**Cost Avoidance Program** 

#### **Cost Summary Graph**

Sewer-Natural Gas-


**Grouped by Energy Type** 

Energy Type	Use	Units	Total Cost	Avg Unit Cost	% of Total Cost
Site: PAUL MORENO - PA	UL MORENO				
Electricity	81,000	KWH	\$9,153.25	0.1130	69.77%
Natural Gas	329	CCF	\$231.33	0.7031	1.76%
Water	801	CCF	\$3,513.92	4.3869	26.79%
Sewer	77	CCF	\$220.24	2.8603	1.68%

**Total Cost:** \$13,118.74

-Electricity





**Energy CAP** 

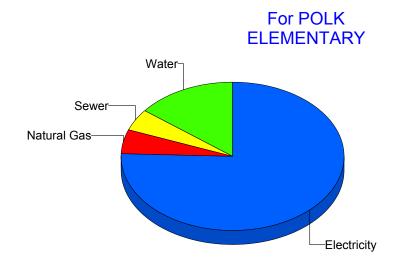
**Cost Avoidance Program** 

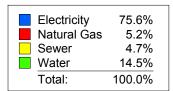
# **Cost Summary Graph**

**Grouped by Energy Type** 

Energy Type	Use	Units	Total Cost	Avg Unit Cost	% of Total Cost
ite: POLK ELEMENTARY	- POLK ELEMENTARY				
Electricity	40,650	KWH	\$5,291.29	0.1302	75.64%
Natural Gas	492	CCF	\$363.76	0.7393	5.20%
Water	439	CCF	\$1,014.10	2.3100	14.50%
Sewer	166	CCF	\$326.15	1.9648	4.66%

**Total Cost:** \$6,995.30





Filters: Cost Center Name Not One Of ADMINISTRATIVE RATE, BARCELONA COTTAGES, BLUE FLAME BUILDING, BRANON COTTAGES, Buildings imported from Faser 5 Dataset, EARLY SCHOOL START, NEW COMPUTERS, NORTHEAST BOOK DEPOS, PARKDALE COTTAGES, REFUNDS AND REBATES, REMCON COTTAGES; Site Name Not One Of ADMINISTRATIVE RATE, BARCELONA/CLARDY COT, BLUE FLAME BUILDING, BRANON COTTAGES , EARLY SCHOOL START , NEW COMPUTERS , NORTHEAST BOOK DEPOS, PARKDALE/ COOLEY COST SUFFICIALLY SCHOOL START , NEW COMPUTERS , NORTHEAST BOOK DEPOS, PARKDALE/ COOLEY COST SUFFICIALLY SCHOOL START , NEW COMPUTERS , NORTHEAST BOOK DEPOS, PARKDALE/ COOLEY COST SUFFICIALLY SCHOOL START , NEW COMPUTERS , NORTHEAST BOOK DEPOS, PARKDALE/ COOLEY COST SUFFICIALLY SCHOOL START , NEW COMPUTERS , NORTHEAST BOOK DEPOS, PARKDALE/ COOLEY COST SUFFICIALLY SCHOOL START , NEW COMPUTERS , NORTHEAST BOOK DEPOS, PARKDALE/ COOLEY COST SUFFICIALLY SCHOOL START , NEW COMPUTERS , NORTHEAST BOOK DEPOS, PARKDALE/ COOLEY COST SUFFICIALLY SCHOOL START , NEW COMPUTERS , NORTHEAST BOOK DEPOS, PARKDALE/ COOLEY COST SUFFICIALLY SCHOOL START , NEW COMPUTERS , NORTHEAST BOOK DEPOS, PARKDALE/ COOLEY COST SUFFICIALLY SCHOOL START , NEW COMPUTERS , NORTHEAST BOOK DEPOS, PARKDALE/ COOLEY COST SUFFICIALLY SCHOOL START , NEW COMPUTERS , NORTHEAST BOOK DEPOS, PARKDALE/ COOLEY COST SUFFICIALLY SCHOOL START , NEW COMPUTERS , NORTHEAST BOOK DEPOS, PARKDALE/ COOLEY COST SUFFICIALLY SCHOOL START , NEW COMPUTERS , NORTHEAST BOOK DEPOS, PARKDALE/ COOLEY COST SUFFICIALLY SCHOOL START , NEW COMPUTERS , NORTHEAST BOOK DEPOS, PARKDALE/ COOLEY COST SUFFICIALLY SCHOOL START , NEW COMPUTERS , NORTHEAST BOOK DEPOS SUFFICIALLY SCHOOL START , NEW COMPUTERS , NORTHEAST SUFFICIAL SCHOOL START SUFFICIAL SCHOOL START SUFFICIAL SCHOOL SCHOOL START SUFFICIAL SCHOOL SCHOOL START SUFFICIAL SCHOOL SCHOOL

**Energy CAP** 

**Cost Avoidance Program** 

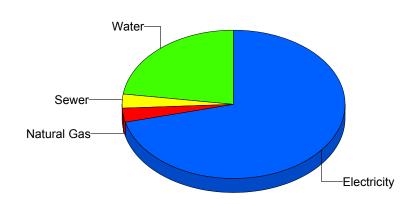
# **Cost Summary Graph**

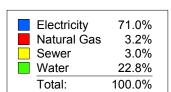
**Grouped by Energy Type** 

Energy Type	Use	Units	Total Cost	Avg Unit Cost	% of Total Cost
Site: PUTNAM ELEMENTAR	Y - PUTNAM ELEMENT	ARY			
Electricity	45,840	KWH	\$5,664.92	0.1236	71.00%
Natural Gas	325	CCF	\$257.04	0.7909	3.22%
Water	590	CCF	\$1,816.54	3.0789	22.77%
Sewer	145	CCF	\$240.51	1.6587	3.01%

**Total Cost:** \$7,979.01

### For PUTNAM **ELEMENTARY**





Filters: Cost Center Name Not One Of ADMINISTRATIVE RATE, BARCELONA COTTAGES, BLUE FLAME BUILDING, BRANON COTTAGES, REFUNDS AND REBATES, REMCON COTTAGES; Site Name Not One Of ADMINISTRATIVE RATE, BARCELONA/CLARDY COT, BLUE FLAME BUILDING, BRANON COTTAGES, REMCON START, NEW COMPUTERS, NORTHEAST BOOK DEPOS, PARKDALE/ COOLEY COST START REMCON/HILLSIDE COTT; Billing Period Equal To 200709 Buildings imported from Faser 5 Dataset, EARLY SCHOOL START, NEW COMPUTERS, NORTHEAST BOOK DEPOS, PARKDALE COTTAGES,

**Energy CAP** 

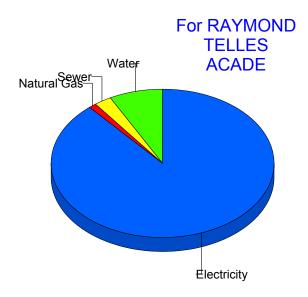
**Cost Avoidance Program** 

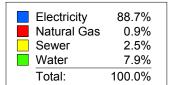
#### **Cost Summary Graph**

**Grouped by Energy Type** 

Energy Type	Use	Units	Total Cost	Avg Unit Cost	% of Total Cost
ite: RAYMOND TELLES A	CADE - RAYMOND TELL	ES ACADE			
Electricity	52,000	KWH	\$5,901.24	0.1135	88.72%
Natural Gas	54	CCF	\$57.70	1.0685	0.87%
Water	133	CCF	\$523.73	3.9378	7.87%
Sewer	34	CCF	\$169.07	4,9726	2.54%

**Total Cost:** \$6,651.74





Filters: Cost Center Name Not One Of ADMINISTRATIVE RATE, BARCELONA COTTAGES, BLUE FLAME BUILDING, BRANON COTTAGES, Buildings imported from Faser 5 Dataset, EARLY SCHOOL START, NEW COMPUTERS, NORTHEAST BOOK DEPOS, PARKDALE COTTAGES, REFUNDS AND REBATES, REMCON COTTAGES; Site Name Not One Of ADMINISTRATIVE RATE, BARCELONA/CLARDY COT, BLUE FLAME BUILDING, BRANON COTTAGES , EARLY SCHOOL START , NEW COMPUTERS , NORTHEAST BOOK DEPOS, PARKDALE/ COOLEY COST SUFFICIALLY GRAND REBATES, REMCON/HILLSIDE COTT; Billing Period Equal To 200709

**Energy CAP** 

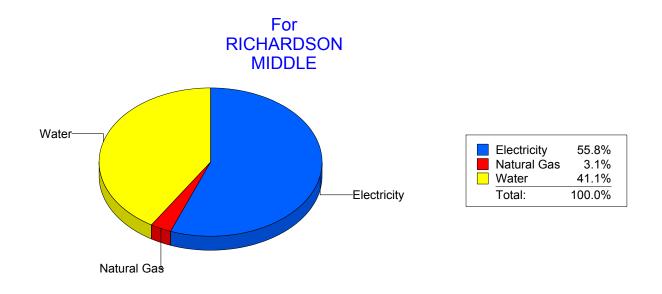
**Cost Avoidance Program** 

#### **Cost Summary Graph**

**Grouped by Energy Type** 

Energy Type	Use	Units	Total Cost	Avg Unit Cost	% of Total Cost
ite: RICHARDSON MIDDLI	E - RICHARDSON MIDDL	E			
Electricity	113,400	KWH	\$12,428.81	0.1096	55.82%
Natural Gas	1,037	CCF	\$680.80	0.6565	3.06%
Water	1,950	CCF	\$9,157.22	4.6960	41.12%

**Total Cost:** \$22,266.83



**Energy CAP** 

**Cost Avoidance Program** 

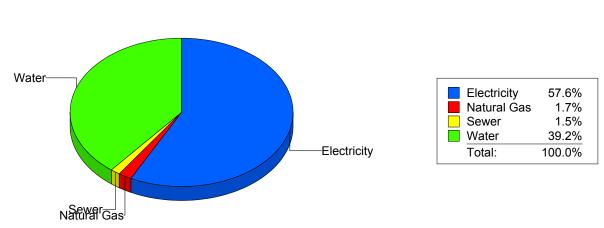
#### **Cost Summary Graph**

**Grouped by Energy Type** 

Energy Type	Use	Units	Total Cost	Avg Unit Cost	% of Total Cost
Site: RIVERA ELEMENTAR	Y - RIVERA ELEMENTAF	RY			
Electricity	77,400	KWH	\$9,363.47	0.1210	57.62%
Natural Gas	363	CCF	\$279.69	0.7705	1.72%
Water	1,437	CCF	\$6,362.54	4.4277	39.15%
Sewer	98	CCF	\$245.33	2.5034	1.51%

**Total Cost:** \$16,251.03

### For RIVERA **ELEMENTARY**



Filters: Cost Center Name Not One Of ADMINISTRATIVE RATE, BARCELONA COTTAGES, BLUE FLAME BUILDING, BRANON COTTAGES, REFUNDS AND REBATES, REMCON COTTAGES; Site Name Not One Of ADMINISTRATIVE RATE, BARCELONA/CLARDY COT, BLUE FLAME BUILDING, BRANON COTTAGES, REMCON START, NEW COMPUTERS, NORTHEAST BOOK DEPOS, PARKDALE/ COOLEY COST START REMCON/HILLSIDE COTT; Billing Period Equal To 200709 Buildings imported from Faser 5 Dataset, EARLY SCHOOL START, NEW COMPUTERS, NORTHEAST BOOK DEPOS, PARKDALE COTTAGES,

**Energy CAP** 

**Cost Avoidance Program** 

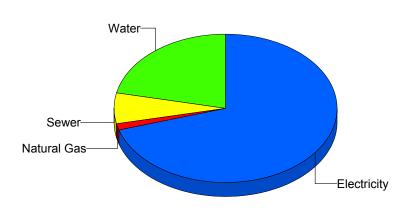
# **Cost Summary Graph**

**Grouped by Energy Type** 

Energy Type	Use	Units	Total Cost	Avg Unit Cost	% of Total Cost
ite: ROBERTS ELEMENTA	RY - ROBERTS ELEME	NTARY			
Electricity	61,369	KWH	\$6,851.34	0.1116	70.29%
Natural Gas	130	CCF	\$128.02	0.9848	1.31%
Water	998	CCF	\$2,109.26	2.1135	21.64%
Sewer	438	CCF	\$659.28	1.5052	6.76%

**Total Cost:** \$9,747.90

# For ROBERTS **ELEMENTARY**



Electricity	70.3%
Natural Gas	1.3%
Sewer	6.8%
Water	21.6%
Total:	100.0%

Filters: Cost Center Name Not One Of ADMINISTRATIVE RATE, BARCELONA COTTAGES, BLUE FLAME BUILDING, BRANON COTTAGES, REFUNDS AND REBATES, REMCON COTTAGES; Site Name Not One Of ADMINISTRATIVE RATE, BARCELONA/CLARDY COT, BLUE FLAME BUILDING, BRANON COTTAGES, REMCON START, NEW COMPUTERS, NORTHEAST BOOK DEPOS, PARKDALE/ COOLEY COST START REMCON/HILLSIDE COTT; Billing Period Equal To 200709 Buildings imported from Faser 5 Dataset, EARLY SCHOOL START, NEW COMPUTERS, NORTHEAST BOOK DEPOS, PARKDALE COTTAGES,

**Energy CAP** 

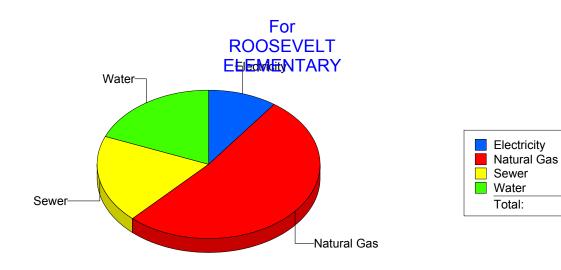
**Cost Avoidance Program** 

# **Cost Summary Graph**

**Grouped by Energy Type** 

Energy Type	Use	Units	Total Cost	Avg Unit Cost	% of Total Cost
ite: ROOSEVELT ELEMEN	ITARY - ROOSEVELT EL	.EMENTARY	,		
Electricity	8	KWH	\$5.45	0.6813	9.89%
Natural Gas	0	CCF	\$28.61	0.0000	51.93%
Water	0	CCF	\$10.39	0.0000	18.86%
Sewer	1	CCF	\$10.64	10.6400	19.31%

**Total Cost:** \$55.09



9.9%

51.9%

19.3%

18.9%

100.0%

**Energy CAP** 

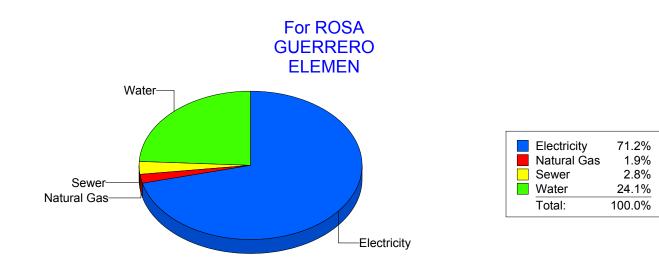
**Cost Avoidance Program** 

# **Cost Summary Graph**

**Grouped by Energy Type** 

Energy Type	Use	Units	Total Cost	Avg Unit Cost	% of Total Cost
Site: ROSA GUERRERO EL	EMEN - ROSA GUERRE	RO ELEMEN	ı		
Electricity	74,700	KWH	\$8,589.86	0.1150	71.16%
Natural Gas	285	CCF	\$231.34	0.8117	1.92%
Water	1,137	CCF	\$2,907.10	2.5568	24.08%
Sewer	131	CCF	\$342.67	2.6158	2.84%

**Total Cost:** \$12,070.97



**Energy CAP** 

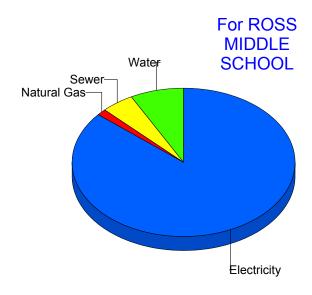
**Cost Avoidance Program** 

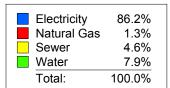
# **Cost Summary Graph**

**Grouped by Energy Type** 

Energy Type	Use	Units	Total Cost	Avg Unit Cost	% of Total Cost
Site: ROSS MIDDLE SCHOO	L - ROSS MIDDLE SCH	OOL			
Electricity	65,635	KWH	\$7,887.64	0.1202	86.21%
Natural Gas	160	CCF	\$121.47	0.7592	1.33%
Water	438	CCF	\$718.58	1.6406	7.85%
Sewer	246	CCF	\$421.35	1.7128	4.61%

**Total Cost:** \$9,149.04





Filters: Cost Center Name Not One Of ADMINISTRATIVE RATE, BARCELONA COTTAGES, BLUE FLAME BUILDING, BRANON COTTAGES, REFUNDS AND REBATES, REMCON COTTAGES; Site Name Not One Of ADMINISTRATIVE RATE, BARCELONA/CLARDY COT, BLUE FLAME BUILDING, BRANON COTTAGES, REMCON START, NEW COMPUTERS, NORTHEAST BOOK DEPOS, PARKDALE/ COOLEY COST START REMCON/HILLSIDE COTT; Billing Period Equal To 200709 Buildings imported from Faser 5 Dataset, EARLY SCHOOL START, NEW COMPUTERS, NORTHEAST BOOK DEPOS, PARKDALE COTTAGES,

**Energy CAP** 

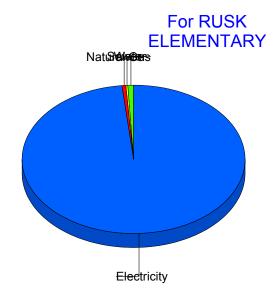
**Cost Avoidance Program** 

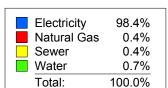
# **Cost Summary Graph**

**Grouped by Energy Type** 

Energy Type	Use	Units	Total Cost	Avg Unit Cost	% of Total Cost
Site: RUSK ELEMENTARY -	RUSK ELEMENTARY				
Electricity	39,326	KWH	\$42,431.91	1.0790	98.43%
Natural Gas	226	CCF	\$189.20	0.8372	0.44%
Water	163	CCF	\$321.01	1.9694	0.74%
Sewer	84	CCF	\$167.58	1.9950	0.39%

**Total Cost:** \$43,109.70





Filters: Cost Center Name Not One Of ADMINISTRATIVE RATE, BARCELONA COTTAGES, BLUE FLAME BUILDING, BRANON COTTAGES, Buildings imported from Faser 5 Dataset, EARLY SCHOOL START, NEW COMPUTERS, NORTHEAST BOOK DEPOS, PARKDALE COTTAGES, REFUNDS AND REBATES, REMCON COTTAGES; Site Name Not One Of ADMINISTRATIVE RATE, BARCELONA/CLARDY COT, BLUE FLAME BUILDING , BRANON COTTAGES , EARLY SCHOOL START , NEW COMPUTERS , NORTHEAST BOOK DEPOS, PARKDALE/ COOLEY COST STATINGTY GRAND REBATES , REMCON/HILLSIDE COTT; Billing Period Equal To 200709

**Energy CAP** 

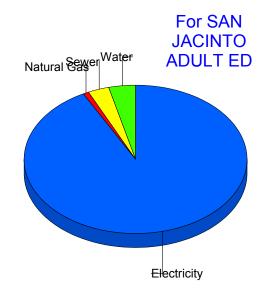
**Cost Avoidance Program** 

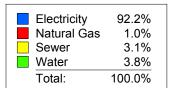
# **Cost Summary Graph**

**Grouped by Energy Type** 

Energy Type	Use	Units	Total Cost	Avg Unit Cost	% of Total Cost
ite: SAN JACINTO ADULT	ED - SAN JACINTO ADI	JLT ED			
Electricity	19,900	KWH	\$3,128.17	0.1572	92.17%
Natural Gas	10	CCF	\$33.75	3.3750	0.99%
Water	54	CCF	\$127.50	2.3611	3.76%
Sewer	39	CCF	\$104.58	2.6815	3.08%

**Total Cost:** \$3,394.00





Filters: Cost Center Name Not One Of ADMINISTRATIVE RATE, BARCELONA COTTAGES, BLUE FLAME BUILDING, BRANON COTTAGES, Buildings imported from Faser 5 Dataset, EARLY SCHOOL START, NEW COMPUTERS, NORTHEAST BOOK DEPOS, PARKDALE COTTAGES, REFUNDS AND REBATES, REMCON COTTAGES; Site Name Not One Of ADMINISTRATIVE RATE, BARCELONA/CLARDY COT, BLUE FLAME BUILDING, BRANON COTTAGES, EARLY SCHOOL START, NEW COMPUTERS, NORTHEAST BOOK DEPOS, PARKDALE/ COOLEY COST STIFFFINITY STAPP REBATES, REMCON/HILLSIDE COTT; Billing Period Equal To 200709

**Energy CAP** 

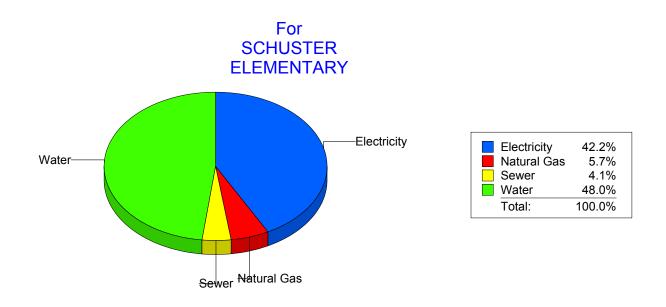
**Cost Avoidance Program** 

# **Cost Summary Graph**

**Grouped by Energy Type** 

Energy Type	Use	Units	Total Cost	Avg Unit Cost	% of Total Cost
Site: SCHUSTER ELEMENTA	ARY - SCHUSTER ELEN	MENTARY			
Electricity	19,600	KWH	\$2,364.68	0.1206	42.20%
Natural Gas	465	CCF	\$319.72	0.6876	5.71%
Water	767	CCF	\$2,690.83	3.5083	48.02%
Sewer	143	CCF	\$228.34	1.5968	4.07%

**Total Cost:** \$5,603.57



**Energy CAP** 

**Cost Avoidance Program** 

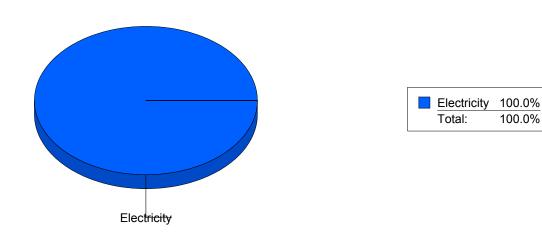
#### **Cost Summary Graph**

**Grouped by Energy Type** 

Energy Type	Use	Units	Total Cost	Avg Unit Cost	% of Total Cost
Site: SKYPARK - Skypark Electricity	2,780	KWH	\$450.66	0.1621	100.00%

**Total Cost:** \$450.66

# For Skypark



Filters: Cost Center Name Not One Of ADMINISTRATIVE RATE, BARCELONA COTTAGES, BLUE FLAME BUILDING, BRANON COTTAGES, Buildings imported from Faser 5 Dataset, EARLY SCHOOL START, NEW COMPUTERS, NORTHEAST BOOK DEPOS, PARKDALE COTTAGES, REFUNDS AND REBATES, REMCON COTTAGES; Site Name Not One Of ADMINISTRATIVE RATE, BARCELONA/CLARDY COT, BLUE FLAME BUILDING, BRANON COTTAGES , EARLY SCHOOL START , NEW COMPUTERS , NORTHEAST BOOK DEPOS, PARKDALE/ COOLEY COST STATING PROPERTY STATING RAPP REBATES, REMCON/HILLSIDE COTT; Billing Period Equal To 200709

**Energy CAP** 

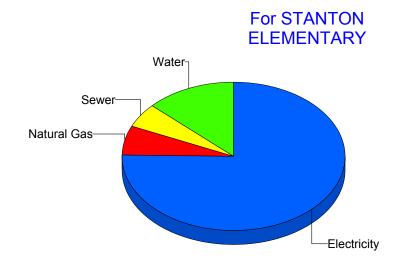
**Cost Avoidance Program** 

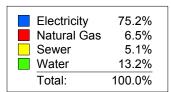
# **Cost Summary Graph**

**Grouped by Energy Type** 

Energy Type	Use	Units	Total Cost	Avg Unit Cost	% of Total Cost
ite: STANTON ELEMENTA	RY - STANTON ELEMEI	NTARY			
Electricity	34,215	KWH	\$4,619.23	0.1350	75.23%
Natural Gas	543	CCF	\$398.10	0.7331	6.48%
Water	395	CCF	\$808.11	2.0458	13.16%
Sewer	182	CCF	\$315.04	1.7310	5.13%

**Total Cost:** \$6,140.48





Filters: Cost Center Name Not One Of ADMINISTRATIVE RATE, BARCELONA COTTAGES, BLUE FLAME BUILDING, BRANON COTTAGES, Buildings imported from Faser 5 Dataset, EARLY SCHOOL START, NEW COMPUTERS, NORTHEAST BOOK DEPOS, PARKDALE COTTAGES, REFUNDS AND REBATES, REMCON COTTAGES; Site Name Not One Of ADMINISTRATIVE RATE, BARCELONA/CLARDY COT, BLUE FLAME BUILDING, BRANON COTTAGES, EARLY SCHOOL START, NEW COMPUTERS, NORTHEAST BOOK DEPOS, PARKDALE/ COOLEY COST STATING Period Equal To 200709

**Energy CAP** 

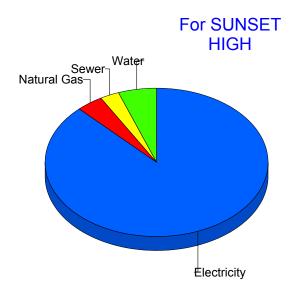
**Cost Avoidance Program** 

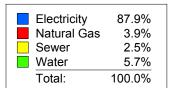
### **Cost Summary Graph**

**Grouped by Energy Type** 

Energy Type	Use	Units	<b>Total Cost</b>	Avg Unit Cost	% of Total Cost
Site: SUNSET HIGH - SUNSET HIGH					
Electricity	26,000	KWH	\$3,503.41	0.1347	87.89%
Natural Gas	211	CCF	\$154.90	0.7341	3.89%
Water	87	CCF	\$226.62	2.6048	5.69%
Sewer	36	CCF	\$101.01	2.8058	2.53%

**Total Cost:** \$3,985.94





Filters: Cost Center Name Not One Of ADMINISTRATIVE RATE, BARCELONA COTTAGES, BLUE FLAME BUILDING, BRANON COTTAGES, Buildings imported from Faser 5 Dataset, EARLY SCHOOL START, NEW COMPUTERS, NORTHEAST BOOK DEPOS, PARKDALE COTTAGES, REFUNDS AND REBATES, REMCON COTTAGES; Site Name Not One Of ADMINISTRATIVE RATE, BARCELONA/CLARDY COT, BLUE FLAME BUILDING , BRANON COTTAGES , EARLY SCHOOL START , NEW COMPUTERS , NORTHEAST BOOK DEPOS, PARKDALE/ COOLEY COST STATINGTY GRAND REBATES , REMCON/HILLSIDE COTT; Billing Period Equal To 200709

**Energy CAP** 

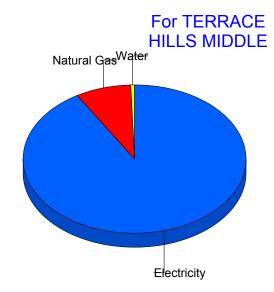
**Cost Avoidance Program** 


# **Cost Summary Graph**

**Grouped by Energy Type** 

Energy Type	Use	Units	Total Cost	Avg Unit Cost	% of Total Cost
ite: TERRACE HILLS MID	DLE - TERRACE HILLS N	IIDDLE			
Electricity	50,850	KWH	\$5,892.56	0.1159	91.47%
Natural Gas	740	CCF	\$515.56	0.6967	8.00%
Water	0	CCF	\$33.98	0.0000	0.53%

**Total Cost:** \$6,442.10





Filters: Cost Center Name Not One Of ADMINISTRATIVE RATE, BARCELONA COTTAGES, BLUE FLAME BUILDING, BRANON COTTAGES, Buildings imported from Faser 5 Dataset, EARLY SCHOOL START, NEW COMPUTERS, NORTHEAST BOOK DEPOS, PARKDALE COTTAGES, REFUNDS AND REBATES, REMCON COTTAGES; Site Name Not One Of ADMINISTRATIVE RATE, BARCELONA/CLARDY COT, BLUE FLAME BUILDING, BRANON COTTAGES , EARLY SCHOOL START , NEW COMPUTERS , NORTHEAST BOOK DEPOS, PARKDALE/ COOLEY COST SUFFICIALLY SCHOOL START , NEW COMPUTERS , NORTHEAST BOOK DEPOS, PARKDALE/ COOLEY COST SUFFICIALLY SCHOOL START , NEW COMPUTERS , NORTHEAST BOOK DEPOS, PARKDALE/ COOLEY COST SUFFICIALLY SCHOOL START , NEW COMPUTERS , NORTHEAST BOOK DEPOS, PARKDALE/ COOLEY COST SUFFICIALLY SCHOOL START , NEW COMPUTERS , NORTHEAST BOOK DEPOS, PARKDALE/ COOLEY COST SUFFICIALLY SCHOOL START , NEW COMPUTERS , NORTHEAST BOOK DEPOS, PARKDALE/ COOLEY COST SUFFICIALLY SCHOOL START , NEW COMPUTERS , NORTHEAST BOOK DEPOS, PARKDALE/ COOLEY COST SUFFICIALLY SCHOOL START , NEW COMPUTERS , NORTHEAST BOOK DEPOS, PARKDALE/ COOLEY COST SUFFICIALLY SCHOOL START , NEW COMPUTERS , NORTHEAST BOOK DEPOS, PARKDALE/ COOLEY COST SUFFICIALLY SCHOOL START , NEW COMPUTERS , NORTHEAST BOOK DEPOS, PARKDALE/ COOLEY COST SUFFICIALLY SCHOOL START , NEW COMPUTERS , NORTHEAST BOOK DEPOS, PARKDALE/ COOLEY COST SUFFICIALLY SCHOOL START , NEW COMPUTERS , NORTHEAST BOOK DEPOS, PARKDALE/ COOLEY COST SUFFICIALLY SCHOOL START , NEW COMPUTERS , NORTHEAST BOOK DEPOS, PARKDALE/ COOLEY COST SUFFICIALLY SCHOOL START , NEW COMPUTERS , NORTHEAST BOOK DEPOS, PARKDALE/ COOLEY COST SUFFICIALLY SCHOOL START , NEW COMPUTERS , NORTHEAST BOOK DEPOS SUFFICIALLY SCHOOL START , NEW COMPUTERS , NORTHEAST SUFFICIAL SCHOOL START SUFFICIAL SCHOOL START SUFFICIAL SCHOOL SCHOOL START SUFFICIAL SCHOOL SCHOOL START SUFFICIAL SCHOOL SCHOOL

**Energy CAP** 

**Cost Avoidance Program** 

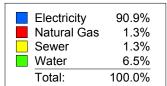
#### **Cost Summary Graph**

**Grouped by Energy Type** 

Energy Type	Use	Units	Total Cost	Avg Unit Cost	% of Total Cost
Site: TIPPIN - TIPPIN ELEMENTARY					
Electricity	105,720	KWH	\$13,264.02	0.1255	90.94%
Natural Gas	258	CCF	\$185.18	0.7178	1.27%
Water	319	CCF	\$947.49	2.9702	6.50%
Sewer	50	CCF	\$188.11	3.7622	1.29%

**Total Cost:** \$14,584.80





Filters: Cost Center Name Not One Of ADMINISTRATIVE RATE, BARCELONA COTTAGES, BLUE FLAME BUILDING, BRANON COTTAGES, Buildings imported from Faser 5 Dataset, EARLY SCHOOL START, NEW COMPUTERS, NORTHEAST BOOK DEPOS, PARKDALE COTTAGES, REFUNDS AND REBATES, REMCON COTTAGES; Site Name Not One Of ADMINISTRATIVE RATE, BARCELONA/CLARDY COT, BLUE FLAME BUILDING , BRANON COTTAGES , EARLY SCHOOL START , NEW COMPUTERS , NORTHEAST BOOK DEPOS, PARKDALE/ COOLEY COST STATINGTY GRAND REBATES , REMCON/HILLSIDE COTT; Billing Period Equal To 200709

**Energy CAP** 

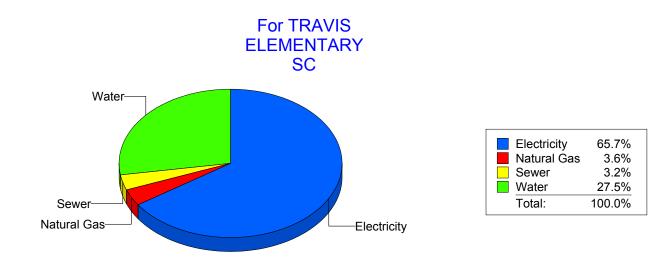
**Cost Avoidance Program** 

# **Cost Summary Graph**

**Grouped by Energy Type** 

Energy Type	Use	Units	Total Cost	Avg Unit Cost	% of Total Cost
te: TRAVIS ELEMENTARY	SC - TRAVIS ELEMEN	TARY SC			
Electricity	35,954	KWH	\$4,378.80	0.1218	65.68%
Natural Gas	302	CCF	\$240.83	0.7975	3.61%
Water	523	CCF	\$1,833.52	3.5058	27.50%
Sewer	92	CCF	\$213.89	2.3249	3.21%

**Total Cost:** \$6,667.04



Filters: Cost Center Name Not One Of ADMINISTRATIVE RATE, BARCELONA COTTAGES, BLUE FLAME BUILDING, BRANON COTTAGES, Buildings imported from Faser 5 Dataset, EARLY SCHOOL START, NEW COMPUTERS, NORTHEAST BOOK DEPOS, PARKDALE COTTAGES, REFUNDS AND REBATES, REMCON COTTAGES; Site Name Not One Of ADMINISTRATIVE RATE, BARCELONA/CLARDY COT, BLUE FLAME BUILDING, BRANON COTTAGES , EARLY SCHOOL START , NEW COMPUTERS , NORTHEAST BOOK DEPOS, PARKDALE/ COOLEY COST STEINLY SAMP REBATES , REMCON/HILLSIDE COTT; Billing Period Equal To 200709

**Energy CAP** 

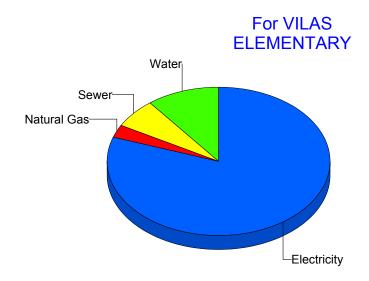
**Cost Avoidance Program** 

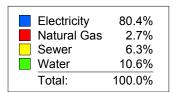
# **Cost Summary Graph**

**Grouped by Energy Type** 

Energy Type	Use	Units	Total Cost	Avg Unit Cost	% of Total Cost
ite: VILAS ELEMENTARY	- VILAS ELEMENTARY				
Electricity	65,870	KWH	\$7,849.80	0.1192	80.36%
Natural Gas	248	CCF	\$262.35	1.0579	2.69%
Water	378	CCF	\$1,037.62	2.7450	10.62%
Sewer	316	CCF	\$618.17	1.9562	6.33%

Total Cost: \$9,767.94





Filters: Cost Center Name Not One Of ADMINISTRATIVE RATE, BARCELONA COTTAGES, BLUE FLAME BUILDING, BRANON COTTAGES, Buildings imported from Faser 5 Dataset, EARLY SCHOOL START, NEW COMPUTERS, NORTHEAST BOOK DEPOS, PARKDALE COTTAGES, REFUNDS AND REBATES, REMCON COTTAGES; Site Name Not One Of ADMINISTRATIVE RATE, BARCELONA/CLARDY COT, BLUE FLAME BUILDING, BRANON COTTAGES, EARLY SCHOOL START, NEW COMPUTERS, NORTHEAST BOOK DEPOS, PARKDALE/ COOLEY

**Energy CAP** 

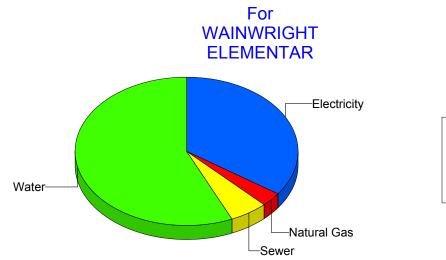
**Cost Avoidance Program** 

# **Cost Summary Graph**

**Grouped by Energy Type** 

Energy Type	Use	Units	Total Cost	Avg Unit Cost	% of Total Cost
Site: WAINWRIGHT ELEMEI	NTAR - WAINWRIGHT E	LEMENTAR			
Electricity	9,078	KWH	\$1,455.45	0.1603	34.69%
Natural Gas	12	CCF	\$132.30	11.0250	3.15%
Water	591	CCF	\$2,380.21	4.0274	56.72%
Sewer	86	CCF	\$228.13	2.6527	5.44%

**Total Cost:** \$4,196.09



Electricity	34.7%
Natural Gas	3.2%
Sewer	5.4%
Water	56.7%
Total:	100.0%

Filters: Cost Center Name Not One Of ADMINISTRATIVE RATE, BARCELONA COTTAGES, BLUE FLAME BUILDING, BRANON COTTAGES, REFUNDS AND REBATES, REMCON COTTAGES; Site Name Not One Of ADMINISTRATIVE RATE, BARCELONA/CLARDY COT, BLUE FLAME BUILDING, BRANON COTTAGES, REMCON START, NEW COMPUTERS, NORTHEAST BOOK DEPOS, PARKDALE/ COOLEY COST START REMCON/HILLSIDE COTT; Billing Period Equal To 200709 Buildings imported from Faser 5 Dataset, EARLY SCHOOL START, NEW COMPUTERS, NORTHEAST BOOK DEPOS, PARKDALE COTTAGES,

**Energy CAP** 

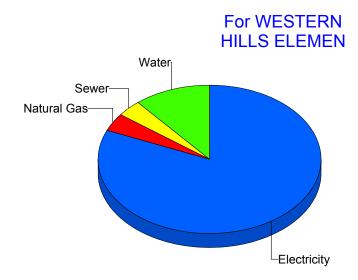
**Cost Avoidance Program** 

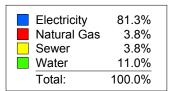
#### **Cost Summary Graph**

**Grouped by Energy Type** 

Energy Type	Use	Units	Total Cost	Avg Unit Cost	% of Total Cost
ite: WESTERN HILLS ELE	MEN - WESTERN HILLS	ELEMEN			
Electricity	67,800	KWH	\$7,551.54	0.1114	81.35%
Natural Gas	455	CCF	\$352.23	0.7741	3.79%
Water	223	CCF	\$1,025.00	4.5964	11.04%
Sewer	53	CCF	\$354.30	6.6849	3.82%

Total Cost: \$9,283.07





Filters: Cost Center Name Not One Of ADMINISTRATIVE RATE, BARCELONA COTTAGES, BLUE FLAME BUILDING, BRANON COTTAGES, Buildings imported from Faser 5 Dataset, EARLY SCHOOL START, NEW COMPUTERS, NORTHEAST BOOK DEPOS, PARKDALE COTTAGES, REFUNDS AND REBATES, REMCON COTTAGES; Site Name Not One Of ADMINISTRATIVE RATE, BARCELONA/CLARDY COT, BLUE FLAME BUILDING, BRANON COTTAGES, EARLY SCHOOL START, NEW COMPUTERS, NORTHEAST BOOK DEPOS, PARKDALE/ COOLEY

**Energy CAP** 

**Cost Avoidance Program** 

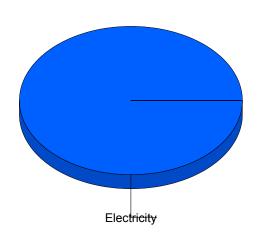
# **Cost Summary Graph**

**Grouped by Energy Type** 

Energy Type	Use	Units	Total Cost	Avg Unit Cost	% of Total Cost
Site: WESTSIDE TRANSPO	RTAT - WESTSIDE TRA	NSPORTAT			
Electricity	1,759	KWH	\$303.25	0.1724	100.00%

**Total Cost:** \$303.25

# For WESTSIDE **TRANSPORTAT**



Electricity 100.0% Total: 100.0%

Filters: Cost Center Name Not One Of ADMINISTRATIVE RATE, BARCELONA COTTAGES, BLUE FLAME BUILDING, BRANON COTTAGES, REFUNDS AND REBATES, REMCON COTTAGES; Site Name Not One Of ADMINISTRATIVE RATE, BARCELONA/CLARDY COT, BLUE FLAME BUILDING, BRANON COTTAGES, REMCON START, NEW COMPUTERS, NORTHEAST BOOK DEPOS, PARKDALE/ COOLEY COST START REMCON/HILLSIDE COTT; Billing Period Equal To 200709 Buildings imported from Faser 5 Dataset, EARLY SCHOOL START, NEW COMPUTERS, NORTHEAST BOOK DEPOS, PARKDALE COTTAGES,

96

**Energy CAP** 

**Cost Avoidance Program** 

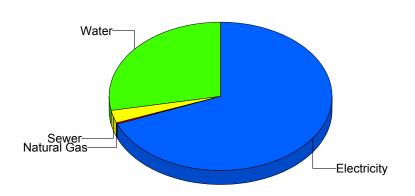
# **Cost Summary Graph**

**Grouped by Energy Type** 

Energy Type	Use	Units	Total Cost	Avg Unit Cost	% of Total Cost
te: WHITAKER ELEMENT	ARY - WHITAKER ELEN	ENTARY			
Electricity	53,640	KWH	\$6,145.64	0.1146	68.98%
Natural Gas	0	CCF	\$28.61	0.0000	0.32%
Water	967	CCF	\$2,497.01	2.5822	28.03%
Sewer	92	CCF	\$238.09	2.5879	2.67%

**Total Cost:** \$8,909.35

### For WHITAKER **ELEMENTARY**



Electricity 69.0% Natural Gas 0.3% Sewer 2.7% Water 28.0% Total: 100.0%

Filters: Cost Center Name Not One Of ADMINISTRATIVE RATE, BARCELONA COTTAGES, BLUE FLAME BUILDING, BRANON COTTAGES, Buildings imported from Faser 5 Dataset, EARLY SCHOOL START, NEW COMPUTERS, NORTHEAST BOOK DEPOS, PARKDALE COTTAGES, REFUNDS AND REBATES, REMCON COTTAGES; Site Name Not One Of ADMINISTRATIVE RATE, BARCELONA/CLARDY COT, BLUE FLAME BUILDING, BRANON COTTAGES , EARLY SCHOOL START , NEW COMPUTERS , NORTHEAST BOOK DEPOS, PARKDALE/ COOLEY COST SUFFICIALLY SCHOOL START , NEW COMPUTERS , NORTHEAST BOOK DEPOS, PARKDALE/ COOLEY COST SUFFICIALLY SCHOOL START , NEW COMPUTERS , NORTHEAST BOOK DEPOS, PARKDALE/ COOLEY COST SUFFICIALLY SCHOOL START , NEW COMPUTERS , NORTHEAST BOOK DEPOS, PARKDALE/ COOLEY COST SUFFICIALLY SCHOOL START , NEW COMPUTERS , NORTHEAST BOOK DEPOS, PARKDALE/ COOLEY COST SUFFICIALLY SCHOOL START , NEW COMPUTERS , NORTHEAST BOOK DEPOS, PARKDALE/ COOLEY COST SUFFICIALLY SCHOOL START , NEW COMPUTERS , NORTHEAST BOOK DEPOS, PARKDALE/ COOLEY COST SUFFICIALLY SCHOOL START , NEW COMPUTERS , NORTHEAST BOOK DEPOS, PARKDALE/ COOLEY COST SUFFICIALLY SCHOOL START , NEW COMPUTERS , NORTHEAST BOOK DEPOS, PARKDALE/ COOLEY COST SUFFICIALLY SCHOOL START , NEW COMPUTERS , NORTHEAST BOOK DEPOS, PARKDALE/ COOLEY COST SUFFICIALLY SCHOOL START , NEW COMPUTERS , NORTHEAST BOOK DEPOS, PARKDALE/ COOLEY COST SUFFICIALLY SCHOOL START , NEW COMPUTERS , NORTHEAST BOOK DEPOS, PARKDALE/ COOLEY COST SUFFICIALLY SCHOOL START , NEW COMPUTERS , NORTHEAST BOOK DEPOS, PARKDALE/ COOLEY COST SUFFICIALLY SCHOOL START , NEW COMPUTERS , NORTHEAST BOOK DEPOS, PARKDALE/ COOLEY COST SUFFICIALLY SCHOOL START , NEW COMPUTERS , NORTHEAST BOOK DEPOS SUFFICIALLY SCHOOL START , NEW COMPUTERS , NORTHEAST SUFFICIAL SCHOOL START SUFFICIAL SCHOOL START SUFFICIAL SCHOOL SCHOOL START SUFFICIAL SCHOOL SCHOOL START SUFFICIAL SCHOOL SCHOOL

**Energy CAP** 

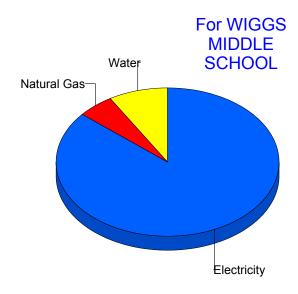
**Cost Avoidance Program** 


# **Cost Summary Graph**

**Grouped by Energy Type** 

Energy Type	Use	Units	Total Cost	Avg Unit Cost	% of Total Cost
ite: WIGGS MIDDLE SCHO	OOL - WIGGS MIDDLE S	CHOOL			
Electricity	73,420	KWH	\$8,235.66	0.1122	86.19%
Natural Gas	742	CCF	\$494.94	0.6670	5.18%
Water	375	CCF	\$825.13	2.2003	8.63%

**Total Cost:** \$9,555.73





Filters: Cost Center Name Not One Of ADMINISTRATIVE RATE, BARCELONA COTTAGES, BLUE FLAME BUILDING, BRANON COTTAGES, Buildings imported from Faser 5 Dataset, EARLY SCHOOL START, NEW COMPUTERS, NORTHEAST BOOK DEPOS, PARKDALE COTTAGES, REFUNDS AND REBATES, REMCON COTTAGES; Site Name Not One Of ADMINISTRATIVE RATE, BARCELONA/CLARDY COT, BLUE FLAME BUILDING, BRANON COTTAGES, EARLY SCHOOL START, NEW COMPUTERS, NORTHEAST BOOK DEPOS, PARKDALE/ COOLEY COST STATING Period Equal To 200709

**Energy CAP** 

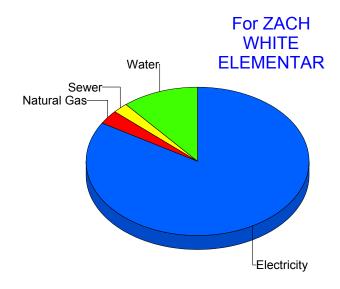
**Cost Avoidance Program** 

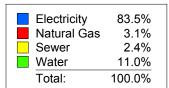
# **Cost Summary Graph**

**Grouped by Energy Type** 

Energy Type	Use	Units	Total Cost	Avg Unit Cost	% of Total Cost
Site: ZACH WHITE ELEMEN	ITAR - ZACH WHITE ELI	EMENTAR			
Electricity	81,600	KWH	\$9,393.46	0.1151	83.53%
Natural Gas	464	CCF	\$347.68	0.7493	3.09%
Water	505	CCF	\$1,239.97	2.4554	11.03%
Sewer	125	CCF	\$265.09	2.1207	2.36%

**Total Cost:** \$11,246.20





Filters: Cost Center Name Not One Of ADMINISTRATIVE RATE, BARCELONA COTTAGES, BLUE FLAME BUILDING, BRANON COTTAGES, Buildings imported from Faser 5 Dataset, EARLY SCHOOL START, NEW COMPUTERS, NORTHEAST BOOK DEPOS, PARKDALE COTTAGES, REFUNDS AND REBATES, REMCON COTTAGES; Site Name Not One Of ADMINISTRATIVE RATE, BARCELONA/CLARDY COT, BLUE FLAME BUILDING, BRANON COTTAGES , EARLY SCHOOL START , NEW COMPUTERS , NORTHEAST BOOK DEPOS, PARKDALE/ COOLEY COST SUFFICIALLY SCHOOL START , NEW COMPUTERS , NORTHEAST BOOK DEPOS, PARKDALE/ COOLEY COST SUFFICIALLY SCHOOL START , NEW COMPUTERS , NORTHEAST BOOK DEPOS, PARKDALE/ COOLEY COST SUFFICIALLY SCHOOL START , NEW COMPUTERS , NORTHEAST BOOK DEPOS, PARKDALE/ COOLEY COST SUFFICIALLY SCHOOL START , NEW COMPUTERS , NORTHEAST BOOK DEPOS, PARKDALE/ COOLEY COST SUFFICIALLY SCHOOL START , NEW COMPUTERS , NORTHEAST BOOK DEPOS, PARKDALE/ COOLEY COST SUFFICIALLY SCHOOL START , NEW COMPUTERS , NORTHEAST BOOK DEPOS, PARKDALE/ COOLEY COST SUFFICIALLY SCHOOL START , NEW COMPUTERS , NORTHEAST BOOK DEPOS, PARKDALE/ COOLEY COST SUFFICIALLY SCHOOL START , NEW COMPUTERS , NORTHEAST BOOK DEPOS, PARKDALE/ COOLEY COST SUFFICIALLY SCHOOL START , NEW COMPUTERS , NORTHEAST BOOK DEPOS, PARKDALE/ COOLEY COST SUFFICIALLY SCHOOL START , NEW COMPUTERS , NORTHEAST BOOK DEPOS, PARKDALE/ COOLEY COST SUFFICIALLY SCHOOL START , NEW COMPUTERS , NORTHEAST BOOK DEPOS, PARKDALE/ COOLEY COST SUFFICIALLY SCHOOL START , NEW COMPUTERS , NORTHEAST BOOK DEPOS, PARKDALE/ COOLEY COST SUFFICIALLY SCHOOL START , NEW COMPUTERS , NORTHEAST BOOK DEPOS, PARKDALE/ COOLEY COST SUFFICIALLY SCHOOL START , NEW COMPUTERS , NORTHEAST BOOK DEPOS SUFFICIALLY SCHOOL START , NEW COMPUTERS , NORTHEAST SUFFICIAL SCHOOL START SUFFICIAL SCHOOL START SUFFICIAL SCHOOL SCHOOL START SUFFICIAL SCHOOL SCHOOL START SUFFICIAL SCHOOL SCHOOL

**Energy CAP** 

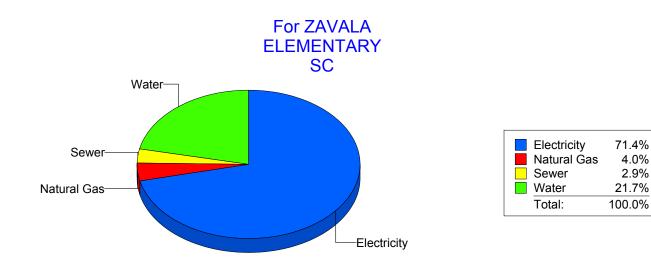
**Cost Avoidance Program** 

# **Cost Summary Graph**

**Grouped by Energy Type** 

Energy Type	Use	Units	Total Cost	Avg Unit Cost	% of Total Cost
ite: ZAVALA ELEMENTAR	Y SC - ZAVALA ELEME	NTARY SC			
Electricity	38,252	KWH	\$4,244.31	0.1110	71.41%
Natural Gas	337	CCF	\$236.53	0.7019	3.98%
Water	395	CCF	\$1,288.06	3.2609	21.67%
Sewer	98	CCF	\$174.79	1.7836	2.94%

**Total Cost:** \$5,943.69



4.0%

2.9%

**Energy CAP** 

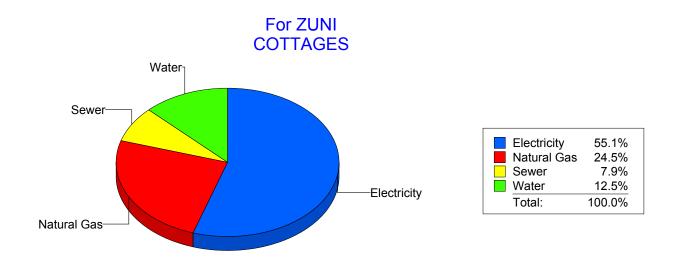
**Cost Avoidance Program** 

# **Cost Summary Graph**

**Grouped by Energy Type** 

Energy Type	Use	Units	Total Cost	Avg Unit Cost	% of Total Cost
Site: ZUNI COTTAGES - ZU	NI COTTAGES				
Electricity	783	KWH	\$149.08	0.1904	55.08%
Natural Gas	17	CCF	\$66.38	3.9047	24.52%
Water	9	CCF	\$33.94	3.7711	12.54%
Sewer	2	CCF	\$21.28	10.6400	7.86%

**Total Cost:** \$270.68



**Energy CAP** 

**Cost Avoidance Program** 

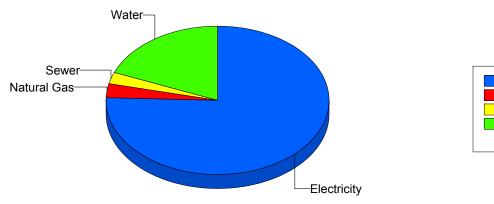
# **Cost Summary Graph**

**Grouped by Energy Type** 

Energy Type	Use	Units	Total Cost	Avg Unit Cost	% of Total Cost
All Sites					
Electricity	8,046,673	KWH	\$942,721.80	0.1172	75.63%
Natural Gas	44,910	CCF	\$35,603.39	0.7928	2.86%
Water	81,297	CCF	\$236,996.30	2.9152	19.01%
Sewer	15,044	CCF	\$31,154.92	2.0709	2.50%

**Total Cost:** \$1,246,476.41

#### For All Sites



Electricity 75.6% Natural Gas 2.9% Sewer 2.5% Water 19.0% Total: 100.0%