Energy CAP

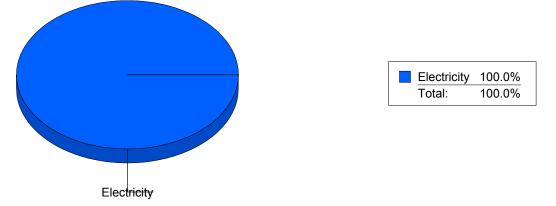
Cost Avoidance Program

## **Cost Summary Graph**

Grouped by Energy Type

Energy Type	Use	Units	Meter Cost	Special Charges	Total Cost	Avg Unit Cost	% of Total Cost
Site: ALAMO ELEMENTAR Electricity	Y SCH - ALAMO ELEN 4,000 K		CH \$664.91	\$0.00	\$664.91	0.1662	100.00%
	Total	Cost:	\$664.91	\$0.00	\$664	4.91	





Energy CAP

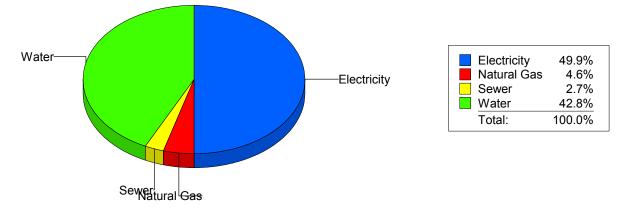
Cost Avoidance Program

## **Cost Summary Graph**

Grouped by Energy Type

Energy Type	Use	Units	Meter Cost	Special Charges	Total Cost	Avg Unit Cost	% of Total Cost
Site: ALTA VISTA ELEM	IENTAR - ALTA VISTA E	LEMENTAR	2				
Electricity	33,000	KWH	\$3,945.17	\$0.00	\$3,945.17	0.1196	49.89%
Natural Gas	262	CCF	\$364.26	\$0.00	\$364.26	1.3903	4.61%
Water	641	CCF	\$3,385.98	\$0.00	\$3,385.98	5.2823	42.82%
Sewer	80	CCF	\$212.71	\$0.00	\$212.71	2.6589	2.69%
	То	al Cost:	\$7,908.12	\$0.00	\$7,90	8.12	





Energy CAP

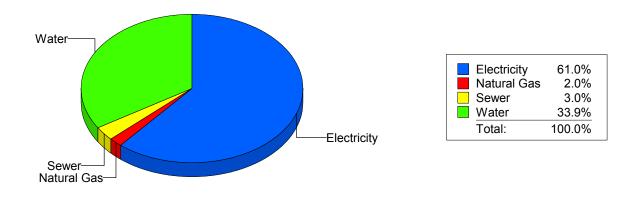
Cost Avoidance Program

## **Cost Summary Graph**

Grouped by Energy Type

Energy Type	Use	Units	Meter Cost	Special Charges	Total Cost	Avg Unit Cost	% of Total Cost
Site: ANDRESS HIGH S	CHOOL - ANDRESS HI	GH SCHOO	L				
Electricity	168,732	KWH	\$19,513.04	\$0.00	\$19,513.04	0.1156	61.01%
Natural Gas	586	CCF	\$653.47	\$0.00	\$653.47	1.1151	2.04%
Water	2,414	CCF	\$10,848.91	\$0.00	\$10,848.91	4.4942	33.92%
Sewer	479	CCF	\$968.77	\$0.00	\$968.77	2.0225	3.03%
	То	Total Cost:		\$0.00	\$31,984.19		





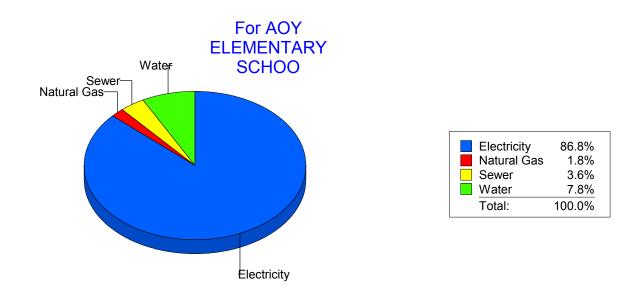
Energy CAP

Cost Avoidance Program

#### **Cost Summary Graph**

Grouped by Energy Type

Energy Type	Use	Units	Meter Cost	Special Charges	Total Cost	Avg Unit Cost	% of Total Cost
Site: AOY ELEMENTAR	Y SCHOO - AOY ELEM	ENTARY SO	СНОО				
Electricity	69,959	KWH	\$11,998.50	\$0.00	\$11,998.50	0.1715	86.76%
Natural Gas	31	CCF	\$248.00	\$0.00	\$248.00	8.0000	1.79%
Water	176	CCF	\$1,085.59	\$0.00	\$1,085.59	6.1681	7.85%
Sewer	96	CCF	\$497.35	\$0.00	\$497.35	5.1807	3.60%
	Tot	al Cost:	\$13,829.44	\$0.00	\$13,82	9.44	



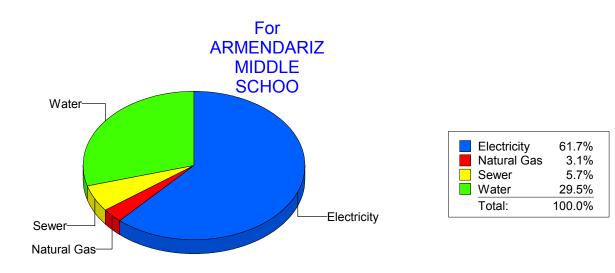
Energy CAP

Cost Avoidance Program

## **Cost Summary Graph**

Grouped by Energy Type

Energy Type	Use	Units	Meter Cost	Special Charges	Total Cost	Avg Unit Cost	% of Total Cost
Site: ARMENDARIZ MI	DDLE SCHOO - ARMEN	DARIZ MID	DLE SCHOO				
Electricity	116,000	KWH	\$6,818.75	\$0.00	\$6,818.75	0.0588	61.69%
Natural Gas	434	CCF	\$339.61	\$0.00	\$339.61	0.7825	3.07%
Water	1,123	CCF	\$3,260.64	\$0.00	\$3,260.64	2.9035	29.50%
Sewer	218	CCF	\$634.50	\$0.00	\$634.50	2.9106	5.74%
	Tot	al Cost:	\$11,053.50	\$0.00	\$11,05	3.50	



#### Energy CAP

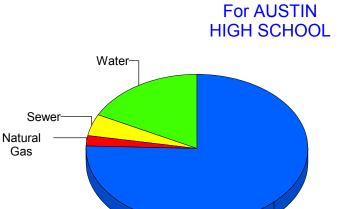
Cost Avoidance Program

### **Cost Summary Graph**

Grouped by Energy Type

Energy Type	Use	Units	Meter Cost	Special Charges	Total Cost	Avg Unit Cost	% of Total Cost
Site: AUSTIN HIGH SCH	HOOL - AUSTIN HIGH S	CHOOL					
Electricity	189,454	KWH	\$23,814.95	\$0.00	\$23,814.95	0.1257	75.66%
Natural Gas	536	CCF	\$627.05	\$0.00	\$627.05	1.1699	1.99%
Water	1,431	CCF	\$5,541.52	\$0.00	\$5,541.52	3.8725	17.60%
Sewer	475	CCF	\$1,494.77	\$0.00	\$1,494.77	3.1469	4.75%
	То	al Cost:	\$31,478.29	\$0.00	\$31,47	8.29	

Electricity



Electricity Natural Gas Sewer Water	75.7% 2.0% 4.7% 17.6%
Total:	100.0%

#### Energy CAP

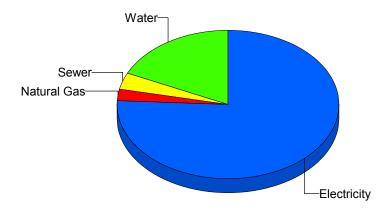
**Cost Avoidance Program** 

## **Cost Summary Graph**

Grouped by Energy Type

Energy Type	Use	Units	Meter Cost	Special Charges	Total Cost	Avg Unit Cost	% of Total Cost
Site: BARRON - BARRON							
Electricity	67,340	KWH	\$9,500.81	\$0.00	\$9,500.81	0.1411	75.88%
Natural Gas	141	CCF	\$298.92	\$0.00	\$298.92	2.1200	2.39%
Water	341	CCF	\$2,274.57	\$0.00	\$2,274.57	6.6703	18.17%
Sewer	86	CCF	\$446.84	\$0.00	\$446.84	5.1958	3.57%
	То	tal Cost:	\$12,521.14	\$0.00	\$12,52	1.14	





Electricity Natural Gas Sewer Water Total:	75.9% 2.4% 3.6% 18.2% 100.0%
--	--

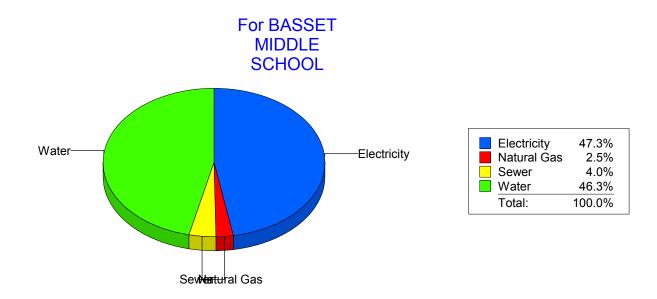
Energy CAP

Cost Avoidance Program

## **Cost Summary Graph**

Grouped by Energy Type

Energy Type	Use	Units	Meter Cost	Special Charges	Total Cost	Avg Unit Cost	% of Total Cost
Site: BASSET MIDDLE	SCHOOL - BASSET MI	DDLE SCHO	DOL				
Electricity	52,158	KWH	\$6,503.65	\$0.00	\$6,503.65	0.1247	47.28%
Natural Gas	217	CCF	\$339.97	\$0.00	\$339.97	1.5667	2.47%
Water	1,419	CCF	\$6,364.38	\$0.00	\$6,364.38	4.4851	46.27%
Sewer	223	CCF	\$546.37	\$0.00	\$546.37	2.4501	3.97%
	То	al Cost:	\$13,754.37	\$0.00	\$13,75	4.37	



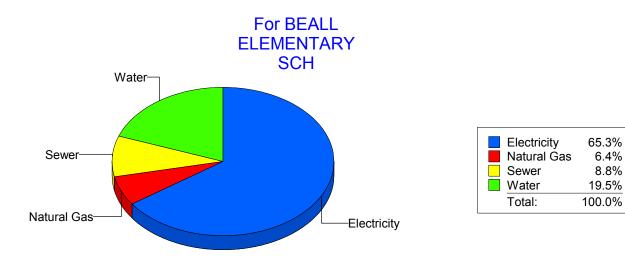
Energy CAP

Cost Avoidance Program

## **Cost Summary Graph**

Grouped by Energy Type

Energy Type	Use	Units	Meter Cost	Special Charges	Total Cost	Avg Unit Cost	% of Total Cost
Site: BEALL ELEMENT	ARY SCH - BEALL ELE	MENTARY S	СН				
Electricity	19,383	KWH	\$2,626.13	\$0.00	\$2,626.13	0.1355	65.27%
Natural Gas	56	CCF	\$258.43	\$0.00	\$258.43	4.6148	6.42%
Water	253	CCF	\$783.93	\$0.00	\$783.93	3.0985	19.48%
Sewer	107	CCF	\$354.97	\$0.00	\$354.97	3.3175	8.82%
	То	tal Cost:	\$4,023.46	\$0.00	\$4,02	3.46	



#### Energy CAP

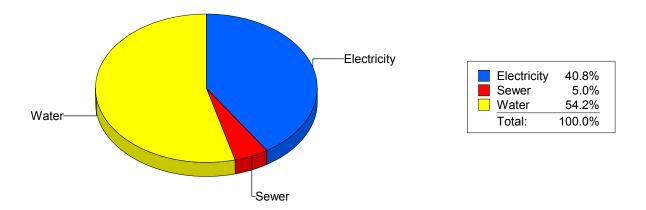
**Cost Avoidance Program** 

#### **Cost Summary Graph**

Grouped by Energy Type

Energy Type	Use	Units	Meter Cost	Special Charges	Total Cost	Avg Unit Cost	% of Total Cost
Site: BLISS ELEMENTA	ARY - BLISS ELEMENTA	ARY					
Electricity	26,948	КШН	\$3,714.41	\$0.00	\$3,714.41	0.1378	40.80%
Water	1,007	CCF	\$4,935.17	\$0.00	\$4,935.17	4.9009	54.21%
Sewer	167	CCF	\$453.97	\$0.00	\$453.97	2.7184	4.99%
	То	tal Cost:	\$9,103.55	\$0.00	\$9,10	3.55	

For BLISS ELEMENTARY



#### Energy CAP

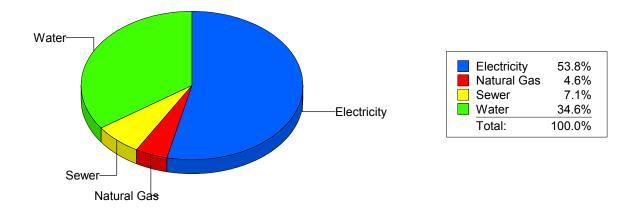
Cost Avoidance Program

## **Cost Summary Graph**

Grouped by Energy Type

Energy Type	Use	Units	Meter Cost	Special Charges	Total Cost	Avg Unit Cost	% of Total Cost
Site: BOND - BOND EL	EMENTARY						
Electricity	20,965	КШН	\$3,180.60	\$0.00	\$3,180.60	0.1517	53.75%
Natural Gas	89	CCF	\$272.06	\$0.00	\$272.06	3.0569	4.60%
Water	458	CCF	\$2,047.11	\$0.00	\$2,047.11	4.4697	34.60%
Sewer	96	CCF	\$417.53	\$0.00	\$417.53	4.3493	7.06%
	Το	tal Cost:	\$5,917.30	\$0.00	\$5,91 <sup>-</sup>	7.30	

For BOND ELEMENTARY



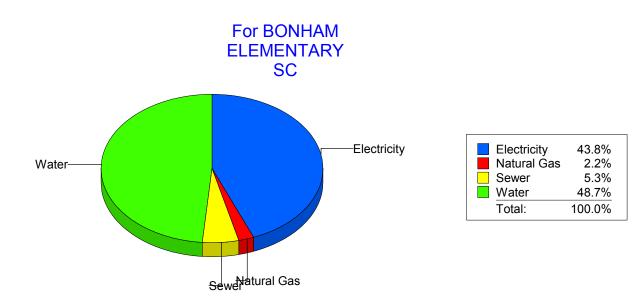
#### Energy CAP

Cost Avoidance Program

#### **Cost Summary Graph**

Grouped by Energy Type

Energy Type	Use	Units	Meter Cost	Special Charges	Total Cost	Avg Unit Cost	% of Total Cost
Site: BONHAM ELEME	NTARY SC - BONHAM E	ELEMENTA	RY SC				
Electricity	20,336	KWH	\$3,084.21	\$0.00	\$3,084.21	0.1517	43.76%
Natural Gas	95	CCF	\$157.17	\$0.00	\$157.17	1.6544	2.23%
Water	718	CCF	\$3,432.26	\$0.00	\$3,432.26	4.7803	48.70%
Sewer	58	CCF	\$374.11	\$0.00	\$374.11	6.4502	5.31%
	Το	al Cost:	\$7,047.75	\$0.00	\$7,04	7.75	



#### Energy CAP

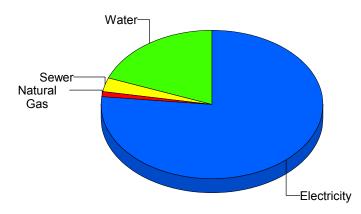
Cost Avoidance Program

### **Cost Summary Graph**

Grouped by Energy Type

Energy Type	Use	Units	Meter Cost	Special Charges	Total Cost	Avg Unit Cost	% of Total Cost
Site: BOWIE HIGH SCH	IOOL - BOWIE HIGH SC	HOOL					
Electricity	281,047	KWH	\$31,722.13	\$0.00	\$31,722.13	0.1129	76.74%
Natural Gas	345	CCF	\$405.28	\$0.00	\$405.28	1.1747	0.98%
Water	4,374	CCF	\$7,910.28	\$0.00	\$7,910.28	1.8085	19.14%
Sewer	463	CCF	\$1,297.88	\$0.00	\$1,297.88	2.8032	3.14%
	То	tal Cost:	\$41,335.57	\$0.00	\$41,33	5.57	

For BOWIE HIGH SCHOOL



Electricity Natural Gas Sewer Water	76.7% 1.0% 3.1% 19.1%
Total:	100.0%

Energy CAP

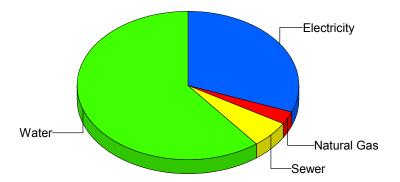
Cost Avoidance Program

## **Cost Summary Graph**

Grouped by Energy Type

Energy Type	Use	Units	Meter Cost	Special Charges	Total Cost	Avg Unit Cost	% of Total Cost
Site: BRADLEY ELEME	ENTARY - BRADLEY EL	EMENTARY					
Electricity	18,300	кwн	\$2,031.61	\$0.00	\$2,031.61	0.1110	30.96%
Natural Gas	134	CCF	\$177.62	\$0.00	\$177.62	1.3255	2.71%
Water	691	CCF	\$3,965.13	\$0.00	\$3,965.13	5.7382	60.43%
Sewer	68	CCF	\$387.00	\$0.00	\$387.00	5.6912	5.90%
	То	tal Cost:	\$6,561.36	\$0.00	\$6,56	1.36	





Electricity Natural Gas Sewer Water Total:	31.0% 2.7% 5.9% 60.4% 100.0%
--	--

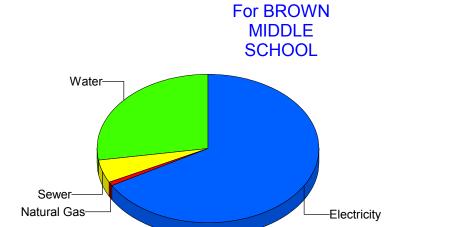
#### Energy CAP

Cost Avoidance Program

## **Cost Summary Graph**

Grouped by Energy Type

Energy Type	Use	Units	Meter Cost	Special Charges	Total Cost	Avg Unit Cost	% of Total Cost
Site: BROWN MIDDLE	SCHOOL - BROWN MID	DLE SCHO	OL				
Electricity	106,400	KWH	\$12,374.50	\$0.00	\$12,374.50	0.1163	66.70%
Natural Gas	55	CCF	\$140.48	\$0.00	\$140.48	2.5542	0.76%
Water	1,372	CCF	\$5,092.71	\$0.00	\$5,092.71	3.7119	27.45%
Sewer	406	CCF	\$944.70	\$0.00	\$944.70	2.3268	5.09%
	То	al Cost:	\$18,552.39	\$0.00	\$18,55	2.39	



Electricity	66.7%
Natural Gas	0.8%
Sewer	5.1%
Water	27.5%
Total:	100.0%

Energy CAP

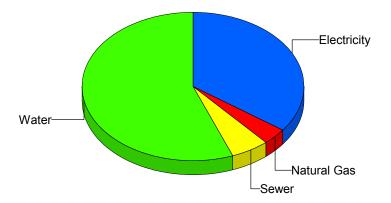
Cost Avoidance Program

## **Cost Summary Graph**

Grouped by Energy Type

Energy Type	Use	Units	Meter Cost	Special Charges	Total Cost	Avg Unit Cost	% of Total Cost
Site: BURGES HIGH SC	CHOOL - BURGES HIGH	I SCHOOL					
Electricity	39,913	KWH	\$5,587.59	\$0.00	\$5,587.59	0.1400	35.05%
Natural Gas	392	CCF	\$551.86	\$0.00	\$551.86	1.4078	3.46%
Water	2,152	CCF	\$8,913.17	\$0.00	\$8,913.17	4.1418	55.91%
Sewer	264	CCF	\$888.82	\$0.00	\$888.82	3.3667	5.58%
	Tot	al Cost:	\$15,941.44	\$0.00	\$15,94 <sup>°</sup>	1.44	





Electricity	35.1%
Natural Gas	3.5%
Sewer	5.6%
Water	55.9%
Total:	100.0%

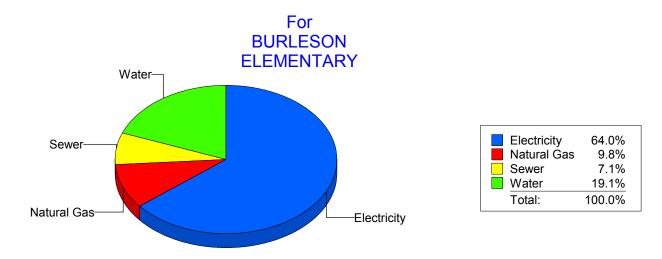
#### Energy CAP

**Cost Avoidance Program** 

### **Cost Summary Graph**

Grouped by Energy Type

Energy Type	Use	Units	Meter Cost	Special Charges	Total Cost	Avg Unit Cost	% of Total Cost
Site: BURLESON ELEM	ENTARY - BURLESON	ELEMENTA	RY				
Electricity	19,833	KWH	\$2,371.98	\$0.00	\$2,371.98	0.1196	64.04%
Natural Gas	22	CCF	\$361.77	\$0.00	\$361.77	16.4441	9.77%
Water	312	CCF	\$708.12	\$0.00	\$708.12	2.2696	19.12%
Sewer	61	CCF	\$262.07	\$0.00	\$262.07	4.2962	7.08%
	То	tal Cost:	\$3,703.94	\$0.00	\$3,70	3.94	



#### Energy CAP

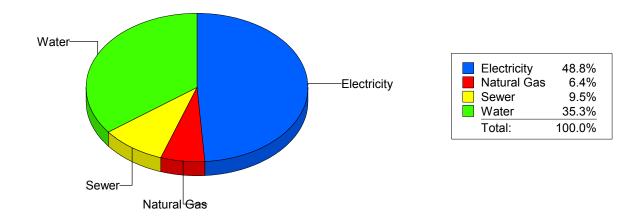
Cost Avoidance Program

## **Cost Summary Graph**

Grouped by Energy Type

Energy Type	Use	Units	Meter Cost	Special Charges	Total Cost	Avg Unit Cost	% of Total Cost
Site: BURNET ELEMEN	NTARY - BURNET ELEN	ENTARY					
Electricity	15,335	KWH	\$1,829.01	\$0.00	\$1,829.01	0.1193	48.80%
Natural Gas	12	CCF	\$240.18	\$0.00	\$240.18	20.0150	6.41%
Water	360	CCF	\$1,322.82	\$0.00	\$1,322.82	3.6745	35.29%
Sewer	4	CCF	\$356.12	\$0.00	\$356.12	89.0300	9.50%
	То	tal Cost:	\$3,748.13	\$0.00	\$3,74	8.13	

For BURNET ELEMENTARY



Energy CAP

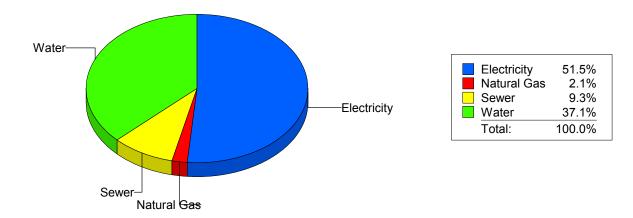
Cost Avoidance Program

### **Cost Summary Graph**

Grouped by Energy Type

Energy Type	Use	Units	Meter Cost	Special Charges	Total Cost	Avg Unit Cost	% of Total Cost
Site: CANYON HILLS M	IIDDLE - CANYON HILL	S MIDDLE					
Electricity	54,930	KWH	\$6,362.83	\$0.00	\$6,362.83	0.1158	51.52%
Natural Gas	57	CCF	\$258.69	\$0.00	\$258.69	4.5384	2.09%
Water	1,183	CCF	\$4,582.30	\$0.00	\$4,582.30	3.8735	37.11%
Water Sewer	361	CCF	\$1,145.25	\$0.00	\$1,145.25	3.1724	9.27%
	То	al Cost:	\$12,349.07	\$0.00	\$12,34	9.07	

For CANYON HILLS MIDDLE



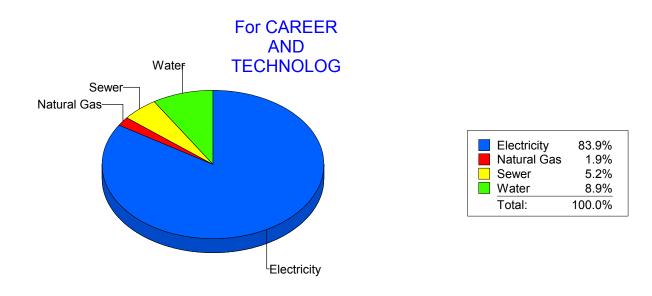
Energy CAP

**Cost Avoidance Program** 

## **Cost Summary Graph**

Grouped by Energy Type

Energy Type	Use	Units	Meter Cost	Special Charges	Total Cost	Avg Unit Cost	% of Total Cost
Site: CAREER AND TE	CHNOLOG - CAREER A	ND TECHN	OLOG				
Electricity	77,018	KWH	\$9,836.01	\$0.00	\$9,836.01	0.1277	83.95%
Natural Gas	218	CCF	\$223.10	\$0.00	\$223.10	1.0234	1.90%
Water	331	CCF	\$1,045.45	\$0.00	\$1,045.45	3.1585	8.92%
Sewer	224	CCF	\$612.17	\$0.00	\$612.17	2.7329	5.22%
	Tota	al Cost:	\$11,716.73	\$0.00	\$11,71	6.73	



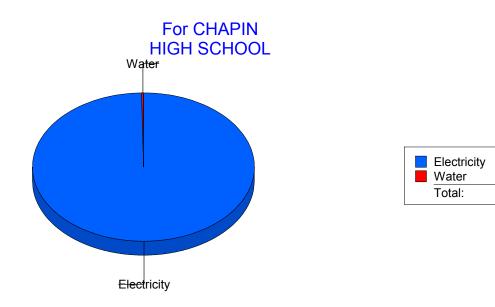
Energy CAP

Cost Avoidance Program

## **Cost Summary Graph**

Grouped by Energy Type

Energy Type	Use	Units	Meter Cost	Special Charges	Total Cost	Avg Unit Cost	% of Total Cost
Site: CHAPIN HIGH SCH	OOL - CHAPIN HIGH S	SCHOOL					
Electricity	325,500	KWH	\$37,163.98	\$0.00	\$37,163.98	0.1142	99.85%
Water	0	CCF	\$56.58	\$0.00	\$56.58	0.0000	0.15%
	Tot	al Cost:	\$37,220.56	\$0.00	\$37,22	0.56	



Filters: Cost Center Name Not Equal To DoNotReport; Billing Period Equal To 201608All Meter CodesAll Group Names

99.8%

100.0%

0.2%

#### Energy CAP

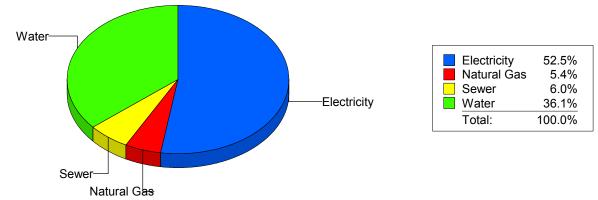
Cost Avoidance Program

## **Cost Summary Graph**

Grouped by Energy Type

Energy Type	Use	Units	Meter Cost	Special Charges	Total Cost	Avg Unit Cost	% of Total Cost
Site: CIELO VISTA ELE	MENTA - CIELO VISTA	ELEMENTA					
Electricity	20,520	KWH	\$2,606.51	\$0.00	\$2,606.51	0.1270	52.45%
Natural Gas	82	CCF	\$269.27	\$0.00	\$269.27	3.2838	5.42%
Water	600	CCF	\$1,796.21	\$0.00	\$1,796.21	2.9937	36.15%
Sewer	72	CCF	\$297.22	\$0.00	\$297.22	4.1281	5.98%
	То	tal Cost:	\$4,969.21	\$0.00	\$4,96	9.21	





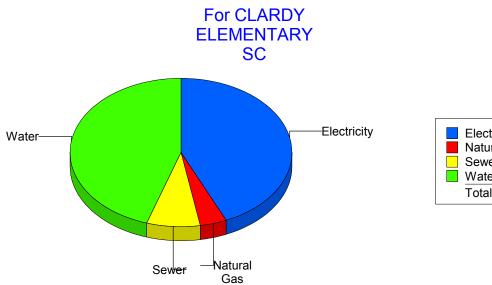
#### Energy CAP

Cost Avoidance Program

## **Cost Summary Graph**

Grouped by Energy Type

Energy Type	Use	Units	Meter Cost	Special Charges	Total Cost	Avg Unit Cost	% of Total Cost
Site: CLARDY ELEMEN	ITARY SC - CLARDY EI		( SC				
Electricity	22,243	KWH	\$2,871.30	\$0.00	\$2,871.30	0.1291	43.32%
Natural Gas	64	CCF	\$261.77	\$0.00	\$261.77	4.0902	3.95%
Water	666	CCF	\$2,980.86	\$0.00	\$2,980.86	4.4758	44.97%
Sewer	155	CCF	\$514.88	\$0.00	\$514.88	3.3218	7.77%
	То	tal Cost:	\$6,628.81	\$0.00	\$6,62	8.81	



Electricity Natural Gas	43.3% 3.9%
Sewer Water	7.8% 45.0%
Total:	100.0%

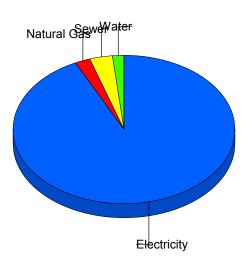
## Energy CAP

Cost Avoidance Program

## **Cost Summary Graph**

Grouped by Energy Type

Energy Type	Use	Units	Meter Cost	Special Charges	Total Cost	Avg Unit Cost	% of Total Cost
Site: CLENDININ - CLENDININ							
Electricity	39,672	KWH	\$6,380.96	\$0.00	\$6,380.96	0.1608	92.81%
Natural Gas	92	CCF	\$155.92	\$0.00	\$155.92	1.6948	2.27%
Water	0	CCF	\$113.92	\$0.00	\$113.92	0.0000	1.66%
Sewer	0	CCF	\$224.26	\$0.00	\$224.26	0.0000	3.26%
	Tot	al Cost:	\$6,875.06	\$0.00	\$6,87	5.06	



Electricity Natural Gas Sewer Water	92.8% 2.3% 3.3% 1.7%
Total:	100.0%

## For CLENDININ

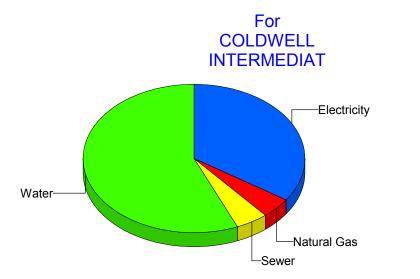
#### Energy CAP

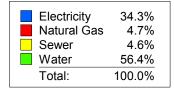
Cost Avoidance Program

## **Cost Summary Graph**

Grouped by Energy Type

Energy Type	Use	Units	Meter Cost	Special Charges	Total Cost	Avg Unit Cost	% of Total Cost
Site: COLDWELL INTE	RMEDIAT - COLDWELL	INTERMED	TAI				
Electricity	21,979	KWH	\$2,736.64	\$0.00	\$2,736.64	0.1245	34.32%
Natural Gas	48	CCF	\$372.61	\$0.00	\$372.61	7.7627	4.67%
Water	776	CCF	\$4,497.30	\$0.00	\$4,497.30	5.7955	56.40%
Sewer	86	CCF	\$367.47	\$0.00	\$367.47	4.2729	4.61%
	То	tal Cost:	\$7,974.02	\$0.00	\$7,97	4.02	





#### Energy CAP

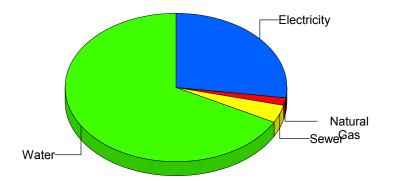
Cost Avoidance Program

## **Cost Summary Graph**

Grouped by Energy Type

Energy Type	Use	Units	Meter Cost	Special Charges	Total Cost	Avg Unit Cost	% of Total Cost
Site: COLLINS ELEMEN	NTARY - COLLINS ELEI	MENTARY					
Electricity	33,473	KWH	\$3,841.62	\$0.00	\$3,841.62	0.1148	27.23%
Natural Gas	0	CCF	\$235.06	\$0.00	\$235.06	0.0000	1.67%
Water	1,791	CCF	\$9,490.70	\$0.00	\$9,490.70	5.2991	67.26%
Sewer	221	CCF	\$543.07	\$0.00	\$543.07	2.4573	3.85%
	Το	al Cost:	\$14,110.45	\$0.00	\$14,11	0.45	

For COLLINS ELEMENTARY



Electricity Natural Gas Sewer Water	27.2% 1.7% 3.8% 67.3%
Total:	100.0%

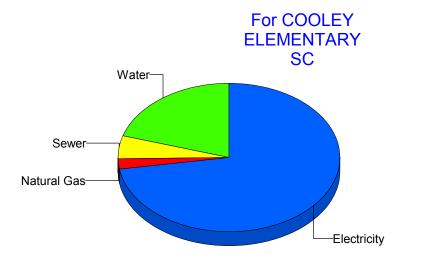
Energy CAP

Cost Avoidance Program

## **Cost Summary Graph**

Grouped by Energy Type

Energy Type	Use	Units	Meter Cost	Special Charges	Total Cost	Avg Unit Cost	% of Total Cost
Site: COOLEY ELEMEN	NTARY SC - COOLEY EI	EMENTAR	Y SC				
Electricity	82,400	KWH	\$11,153.90	\$0.00	\$11,153.90	0.1354	72.45%
Natural Gas	248	CCF	\$356.70	\$0.00	\$356.70	1.4383	2.32%
Water	566	CCF	\$3,127.83	\$0.00	\$3,127.83	5.5262	20.32%
Sewer	174	CCF	\$756.95	\$0.00	\$756.95	4.3503	4.92%
	То	al Cost:	\$15,395.38	\$0.00	\$15,39	5.38	



Electricity Natural Gas Sewer Water	72.4% 2.3% 4.9% 20.3%
Total:	100.0%

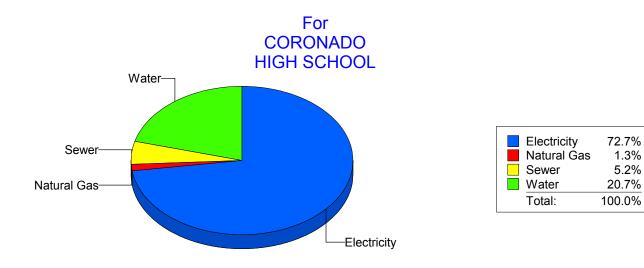
Energy CAP

Cost Avoidance Program

#### **Cost Summary Graph**

Grouped by Energy Type

Energy Type	Use	Units	Meter Cost	Special Charges	Total Cost	Avg Unit Cost	% of Total Cost
Site: CORONADO HIGH S	SCHOOL - CORONADO	HIGH SC	HOOL				
Electricity	234,441 K	(WH	\$29,941.70	\$0.00	\$29,941.70	0.1277	72.72%
Natural Gas	607 C	CF	\$547.33	\$0.00	\$547.33	0.9017	1.33%
Water	4,794 C	CF	\$8,532.75	\$0.00	\$8,532.75	1.7799	20.72%
Sewer	1,066 C	CF	\$2,153.71	\$0.00	\$2,153.71	2.0204	5.23%
	Total	Cost:	\$41,175.49	\$0.00	\$41,17	5.49	



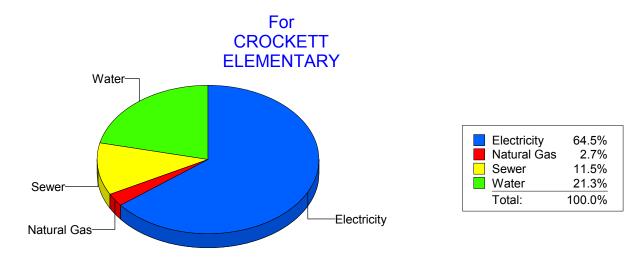
#### Energy CAP

Cost Avoidance Program

## **Cost Summary Graph**

Grouped by Energy Type

Energy Type	Use	Units	Meter Cost	Special Charges	Total Cost	Avg Unit Cost	% of Total Cost
Site: CROCKETT - CRO	OCKETT ELEMENTARY						
Electricity	24,129	KWH	\$3,126.92	\$0.00	\$3,126.92	0.1296	64.51%
Natural Gas	36	CCF	\$132.55	\$0.00	\$132.55	3.6819	2.73%
Water	223	CCF	\$1,030.61	\$0.00	\$1,030.61	4.6216	21.26%
Sewer	191	CCF	\$557.28	\$0.00	\$557.28	2.9177	11.50%
	То	al Cost:	\$4,847.36	\$0.00	\$4,84	7.36	



Energy CAP

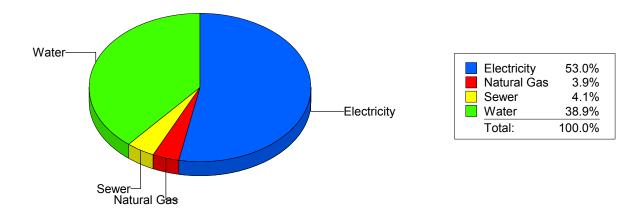
Cost Avoidance Program

### **Cost Summary Graph**

Grouped by Energy Type

Energy Type	Use	Units	Meter Cost	Special Charges	Total Cost	Avg Unit Cost	% of Total Cost
Site: CROSBY ELEME	NTARY - CROSBY ELEN	IENTARY					
Electricity	29,245	KWH	\$3,912.13	\$0.00	\$3,912.13	0.1338	53.01%
Natural Gas	125	CCF	\$290.28	\$0.00	\$290.28	2.3222	3.93%
Water	561	CCF	\$2,872.48	\$0.00	\$2,872.48	5.1203	38.92%
Sewer	87	CCF	\$304.97	\$0.00	\$304.97	3.5054	4.13%
	То	tal Cost:	\$7,379.86	\$0.00	\$7,37	9.86	





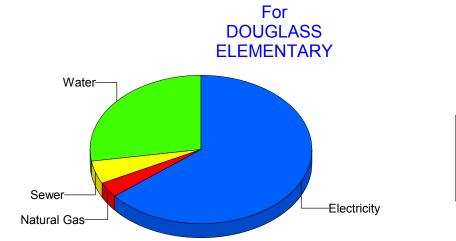
#### Energy CAP

**Cost Avoidance Program** 

### **Cost Summary Graph**

Grouped by Energy Type

Energy Type	Use	Units	Meter Cost	Special Charges	Total Cost	Avg Unit Cost	% of Total Cost
Site: DOUGLASS ELEN	IENTARY - DOUGLASS	ELEMENTA	RY				
Electricity	32,266	KWH	\$4,845.56	\$0.00	\$4,845.56	0.1502	64.20%
Natural Gas	51	CCF	\$256.33	\$0.00	\$256.33	5.0261	3.40%
Water	464	CCF	\$2,069.58	\$0.00	\$2,069.58	4.4603	27.42%
Sewer	93	CCF	\$376.04	\$0.00	\$376.04	4.0434	4.98%
	То	tal Cost:	\$7,547.51	\$0.00	\$7,54	7.51	



Electricity	64.2%
Natural Gas	3.4%
Sewer	5.0%
Water	27.4%
Total:	100.0%

#### Energy CAP

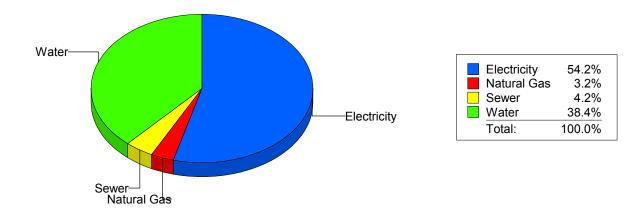
Cost Avoidance Program

### **Cost Summary Graph**

Grouped by Energy Type

Energy Type	Use	Units	Meter Cost	Special Charges	Total Cost	Avg Unit Cost	% of Total Cost
Site: DOWELL ELEMEN	NTARY - DOWELL ELEN	IENTARY					
Electricity	16,364	KWH	\$2,080.34	\$0.00	\$2,080.34	0.1271	54.17%
Natural Gas	15	CCF	\$123.78	\$0.00	\$123.78	8.2520	3.22%
Water	532	CCF	\$1,476.25	\$0.00	\$1,476.25	2.7749	38.44%
Sewer	58	CCF	\$159.85	\$0.00	\$159.85	2.7560	4.16%
	То	al Cost:	\$3,840.22	\$0.00	\$3,84	0.22	

For DOWELL ELEMENTARY



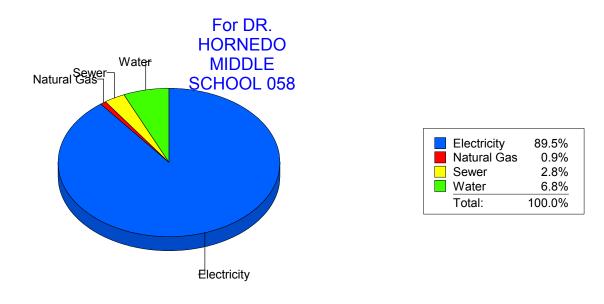
Energy CAP

Cost Avoidance Program

## **Cost Summary Graph**

Grouped by Energy Type

Energy Type	Use	Units	Meter Cost	Special Charges	Total Cost	Avg Unit Cost	% of Total Cost
Site: DRHORNEDOMID	DLESCHOOL - DR. HO	RNEDO MIC	DLE SCHOOL 058				
Electricity	78,363	KWH	\$20,272.74	\$0.00	\$20,272.74	0.2587	89.53%
Natural Gas	171	CCF	\$197.59	\$0.00	\$197.59	1.1555	0.87%
Water	299	CCF	\$1,534.38	\$0.00	\$1,534.38	5.1317	6.78%
Sewer	220	CCF	\$637.80	\$0.00	\$637.80	2.8991	2.82%
	То	tal Cost:	\$22,642.51	\$0.00	\$22,64	2.51	



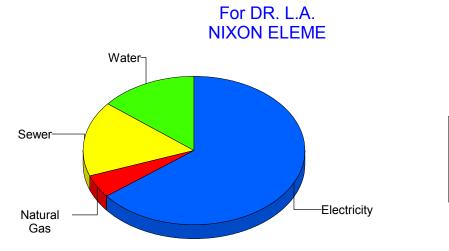
Energy CAP

Cost Avoidance Program

## **Cost Summary Graph**

Grouped by Energy Type

Energy Type	Use	Units	Meter Cost	Special Charges	Total Cost	Avg Unit Cost	% of Total Cost
Site: DR. L.A. NIXON E	LEME - DR. L.A. NIXON	ELEME					
Electricity	29,840	KWH	\$4,057.77	\$0.00	\$4,057.77	0.1360	64.38%
Natural Gas	171	CCF	\$315.12	\$0.00	\$315.12	1.8428	5.00%
Water	294	CCF	\$900.07	\$0.00	\$900.07	3.0615	14.28%
Sewer	428	CCF	\$1,029.48	\$0.00	\$1,029.48	2.4053	16.33%
	То	tal Cost:	\$6,302.44	\$0.00	\$6,30	2.44	



Electricity	64.4% 5.0%
Sewer	5.0% 16.3%
Water	14.3%
Total:	100.0%

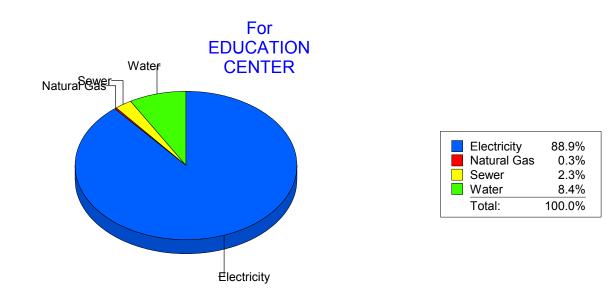
#### Energy CAP

Cost Avoidance Program

## **Cost Summary Graph**

Grouped by Energy Type

Energy Type	Use	Units	Meter Cost	Special Charges	Total Cost	Avg Unit Cost	% of Total Cost
Site: EDUCATION CEN	TER - EDUCATION CEN	ITER					
Electricity	308,954	KWH	\$36,021.63	\$0.00	\$36,021.63	0.1166	88.90%
Natural Gas	28	CCF	\$129.21	\$0.00	\$129.21	4.6146	0.32%
Water	828	CCF	\$3,423.59	\$0.00	\$3,423.59	4.1348	8.45%
Sewer	328	CCF	\$945.19	\$0.00	\$945.19	2.8817	2.33%
	То	al Cost:	\$40,519.62	\$0.00	\$40.51	9.62	



Energy CAP

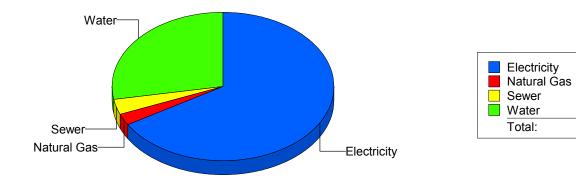
Cost Avoidance Program

## **Cost Summary Graph**

Grouped by Energy Type

Energy Type	Use	Units	Meter Cost	Special Charges	Total Cost	Avg Unit Cost	% of Total Cost
Site: EL PASO HIGH SC	HOOL - EL PASO HIGH	I SCHOOL					
Electricity	179,320	KWH	\$21,874.45	\$0.00	\$21,874.45	0.1220	66.31%
Natural Gas	261	CCF	\$815.33	\$0.00	\$815.33	3.1239	2.47%
Water	2,024	CCF	\$9,130.79	\$0.00	\$9,130.79	4.5113	27.68%
Sewer	332	CCF	\$1,169.18	\$0.00	\$1,169.18	3.5216	3.54%
	То	al Cost:	\$32,989.75	\$0.00	\$32,98	9.75	

For EL PASO HIGH SCHOOL



Filters: Cost Center Name Not Equal To DoNotReport; Billing Period Equal To 201608All Meter CodesAll Group Names

66.3%

27.7%

100.0%

2.5% 3.5%

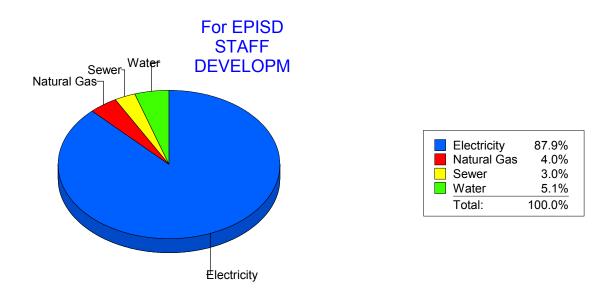
#### Energy CAP

Cost Avoidance Program

### **Cost Summary Graph**

Grouped by Energy Type

Energy Type	Use	Units	Meter Cost	Special Charges	Total Cost	Avg Unit Cost	% of Total Cost
Site: EPISD STAFF DE	VELOPM - EPISD STAF	F DEVELOP	M				
Electricity	23,280	KWH	\$2,693.84	\$0.00	\$2,693.84	0.1157	87.91%
Natural Gas	14	CCF	\$123.37	\$0.00	\$123.37	8.8121	4.03%
Water	33	CCF	\$154.78	\$0.00	\$154.78	4.6903	5.05%
Sewer	17	CCF	\$92.20	\$0.00	\$92.20	5.4235	3.01%
	То	tal Cost:	\$3,064.19	\$0.00	\$3,06	4.19	



#### Energy CAP

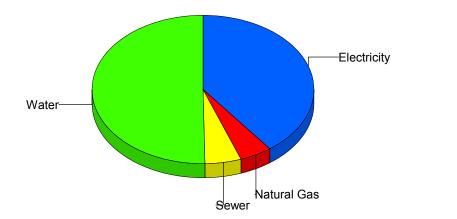
Cost Avoidance Program

### **Cost Summary Graph**

Grouped by Energy Type

Energy Type	Use	Units	Meter Cost	Special Charges	Total Cost	Avg Unit Cost	% of Total Cost
Site: FANNIN ELEMEN	TARY - FANNIN ELEME	NTARY					
Electricity	26,576	KWH	\$3,203.06	\$0.00	\$3,203.06	0.1205	39.79%
Natural Gas	50	CCF	\$373.45	\$0.00	\$373.45	7.4690	4.64%
Water	1,324	CCF	\$4,049.13	\$0.00	\$4,049.13	3.0583	50.30%
Sewer	100	CCF	\$424.13	\$0.00	\$424.13	4.2413	5.27%
	То	tal Cost:	\$8,049.77	\$0.00	\$8,04	9.77	

For FANNIN ELEMENTARY



Electricity Natural Gas Sewer Water	39.8% 4.6% 5.3% 50.3%
Total:	100.0%

#### Energy CAP

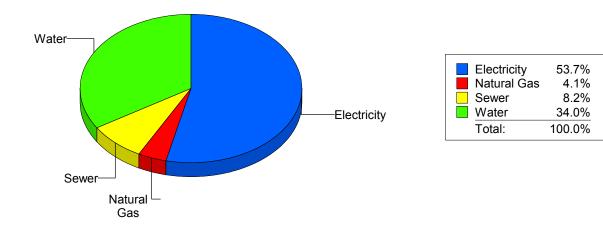
Cost Avoidance Program

### **Cost Summary Graph**

Grouped by Energy Type

Energy Type	Use	Units	Meter Cost	Special Charges	Total Cost	Avg Unit Cost	% of Total Cost
Site: FINE ARTS/MULT	IMEDIA - FINE ARTS/MI	JLTIMEDIA					
Electricity	11,133	KWH	\$1,570.67	\$0.00	\$1,570.67	0.1411	53.72%
Natural Gas	9	CCF	\$121.28	\$0.00	\$121.28	13.4756	4.15%
Water	290	CCF	\$992.65	\$0.00	\$992.65	3.4229	33.95%
Sewer	96	CCF	\$239.11	\$0.00	\$239.11	2.4907	8.18%
	Το	al Cost:	\$2,923.71	\$0.00	\$2,92	3.71	

For FINE ARTS/MULTIMEDIA



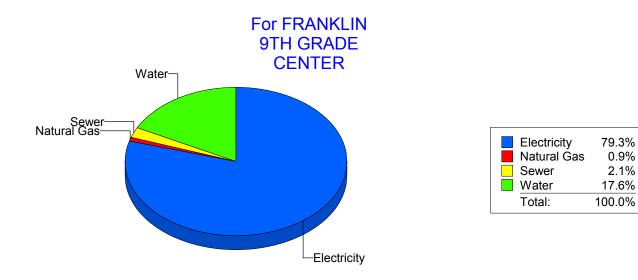
Energy CAP

Cost Avoidance Program

### **Cost Summary Graph**

Grouped by Energy Type

Energy Type	Use	Units	Meter Cost	Special Charges	Total Cost	Avg Unit Cost	% of Total Cost
Site: FRANKLIN9THGR	ADECENTER - FRANKI	IN 9TH GR	ADE CENTER				
Electricity	177,000	KWH	\$18,979.32	\$0.00	\$18,979.32	0.1072	79.34%
Natural Gas	214	CCF	\$220.81	\$0.00	\$220.81	1.0318	0.92%
Water	2,786	CCF	\$4,211.57	\$0.00	\$4,211.57	1.5117	17.61%
Sewer	142	CCF	\$509.10	\$0.00	\$509.10	3.5852	2.13%
	Tot	al Cost:	\$23,920.80	\$0.00	\$23,92	0.80	



Energy CAP

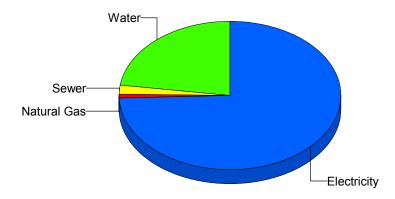
Cost Avoidance Program

### **Cost Summary Graph**

Grouped by Energy Type

Energy Type	Use	Units	Meter Cost	Special Charges	Total Cost	Avg Unit Cost	% of Total Cost
Site: FRANKLIN HIGH	SCHOOL - FRANKLIN H	IIGH SCHO	OL				
Electricity	301,243	KWH	\$35,752.99	\$0.00	\$35,752.99	0.1187	74.31%
Natural Gas	382	CCF	\$420.64	\$0.00	\$420.64	1.1012	0.87%
Water	2,297	CCF	\$11,007.43	\$0.00	\$11,007.43	4.7921	22.88%
Sewer	399	CCF	\$933.15	\$0.00	\$933.15	2.3387	1.94%
	То	tal Cost:	\$48,114.21	\$0.00	\$48,11 <sub>4</sub>	4.21	





۱ <mark>اا</mark> ا	Electricity Natural Gas Sewer	74.3% 0.9% 1.9%
ا	Vater	22.9%
- F	Fotal:	100.0%

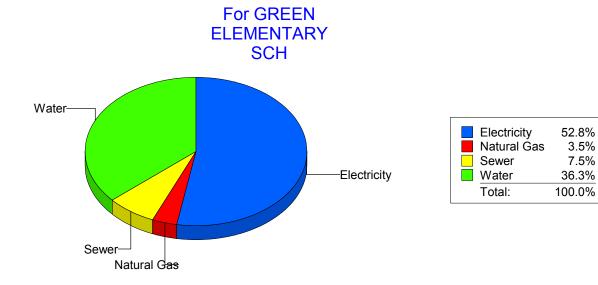
Energy CAP

Cost Avoidance Program

### **Cost Summary Graph**

Grouped by Energy Type

Energy Type	Use	Units	Meter Cost	Special Charges	Total Cost	Avg Unit Cost	% of Total Cost
Site: GREEN ELEMEN	TARY SCH - GREEN EL	EMENTARY	SCH				
Electricity	27,000	KWH	\$3,756.39	\$0.00	\$3,756.39	0.1391	52.77%
Natural Gas	38	CCF	\$250.92	\$0.00	\$250.92	6.6032	3.52%
Water	506	CCF	\$2,580.68	\$0.00	\$2,580.68	5.1002	36.25%
Sewer	106	CCF	\$530.41	\$0.00	\$530.41	5.0039	7.45%
	То	tal Cost:	\$7,118.40	\$0.00	\$7,11	8.40	



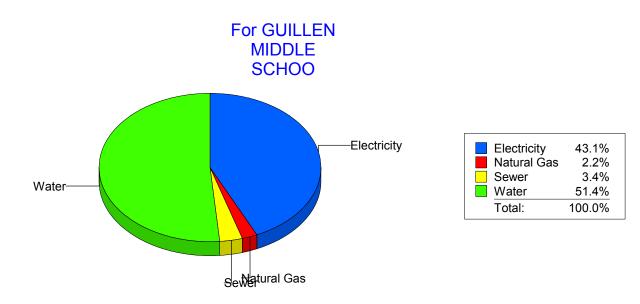
Energy CAP

Cost Avoidance Program

### **Cost Summary Graph**

Grouped by Energy Type

Energy Type	Use	Units	Meter Cost	Special Charges	Total Cost	Avg Unit Cost	% of Total Cost
Site: GUILLEN MIDDLE	SCHOO - GUILLEN MI	DDLE SCHO	00				
Electricity	87,523	KWH	\$8,621.66	\$0.00	\$8,621.66	0.0985	43.07%
Natural Gas	393	CCF	\$435.00	\$0.00	\$435.00	1.1069	2.17%
Water	2,213	CCF	\$10,285.25	\$0.00	\$10,285.25	4.6477	51.38%
Sewer	252	CCF	\$674.93	\$0.00	\$674.93	2.6783	3.37%
	То	tal Cost:	\$20,016.84	\$0.00	\$20,01	6.84	



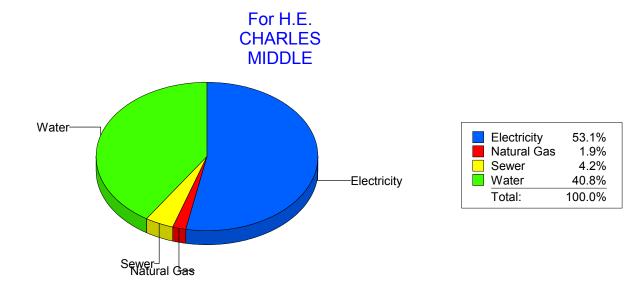
Energy CAP

Cost Avoidance Program

### **Cost Summary Graph**

Grouped by Energy Type

Energy Type	Use	Units	Meter Cost	Special Charges	Total Cost	Avg Unit Cost	% of Total Cost
Site: H.E. CHARLES MI	DDLE - H.E. CHARLES	MIDDLE					
Electricity	68,127	KWH	\$8,528.55	\$0.00	\$8,528.55	0.1252	53.13%
Natural Gas	150	CCF	\$303.78	\$0.00	\$303.78	2.0252	1.89%
Water	1,356	CCF	\$6,546.94	\$0.00	\$6,546.94	4.8281	40.79%
Sewer	241	CCF	\$672.45	\$0.00	\$672.45	2.7902	4.19%
	То	tal Cost:	\$16,051.72	\$0.00	\$16,05 <sup>4</sup>	1.72	



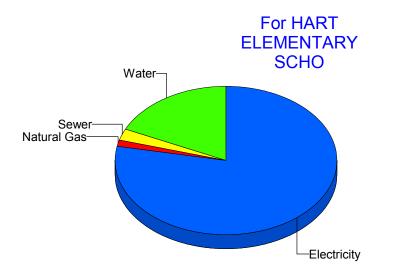
#### Energy CAP

**Cost Avoidance Program** 

# **Cost Summary Graph**

Grouped by Energy Type

Energy Type	Use	Units	Meter Cost	Special Charges	Total Cost	Avg Unit Cost	% of Total Cost
Site: HART ELEMENTA	RY SCHO - HART ELEN	MENTARY S	СНО				
Electricity	56,280	KWH	\$8,747.18	\$0.00	\$8,747.18	0.1554	77.97%
Natural Gas	117	CCF	\$168.60	\$0.00	\$168.60	1.4410	1.50%
Water	410	CCF	\$2,025.13	\$0.00	\$2,025.13	4.9393	18.05%
Sewer	60	CCF	\$277.42	\$0.00	\$277.42	4.6237	2.47%
	Tot	al Cost:	\$11,218.33	\$0.00	\$11,21	8.33	



Electricity Natural Gas Sewer Water	78.0% 1.5% 2.5% 18.1%
Total:	100.0%

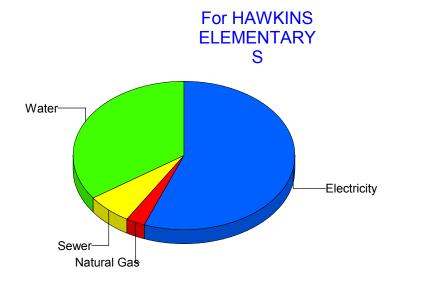
#### Energy CAP

Cost Avoidance Program

### **Cost Summary Graph**

Grouped by Energy Type

Energy Type	Use	Units	Meter Cost	Special Charges	Total Cost	Avg Unit Cost	% of Total Cost
Site: HAWKINS ELEME	NTARY S - HAWKINS E	LEMENTAR	RY S				
Electricity	20,969	KWH	\$2,530.20	\$0.00	\$2,530.20	0.1207	55.86%
Natural Gas	2	CCF	\$118.37	\$0.00	\$118.37	59.1850	2.61%
Water	348	CCF	\$1,573.98	\$0.00	\$1,573.98	4.5229	34.75%
Sewer	88	CCF	\$306.62	\$0.00	\$306.62	3.4843	6.77%
	То	tal Cost:	\$4,529.17	\$0.00	\$4,52	9.17	



Electricity Natural Gas Sewer Water	55.9% 2.6% 6.8% 34.8%
Total:	100.0%

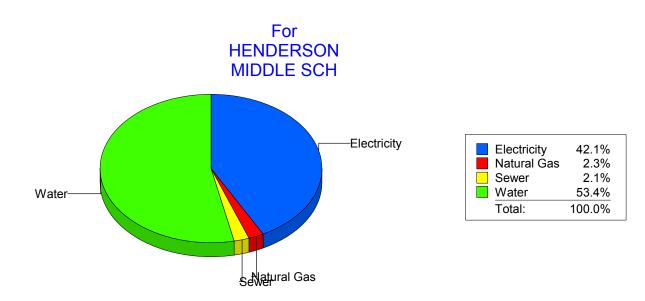
Energy CAP

Cost Avoidance Program

### **Cost Summary Graph**

Grouped by Energy Type

Energy Type	Use	Units	Meter Cost	Special Charges	Total Cost	Avg Unit Cost	% of Total Cost
Site: HENDERSON MID	DLE SCH - HENDERSC	N MIDDLE	SCH				
Electricity	46,932	KWH	\$5,478.95	\$0.00	\$5,478.95	0.1167	42.12%
Natural Gas	359	CCF	\$299.10	\$0.00	\$299.10	0.8331	2.30%
Water	1,618	CCF	\$6,950.53	\$0.00	\$6,950.53	4.2958	53.44%
Sewer	120	CCF	\$278.71	\$0.00	\$278.71	2.3226	2.14%
	Tot	al Cost:	\$13,007.29	\$0.00	\$13,00 <sup>-</sup>	7.29	



#### Energy CAP

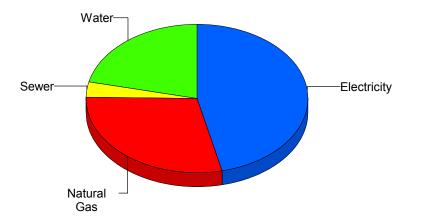
Cost Avoidance Program

### **Cost Summary Graph**

Grouped by Energy Type

Energy Type	Use	Units	Meter Cost	Special Charges	Total Cost	Avg Unit Cost	% of Total Cost
Site: HERCULES COTT	AGES - HERCULES CO	TTAGES					
Electricity	5,475	KWH	\$942.68	\$0.00	\$942.68	0.1722	46.27%
Natural Gas	6	CCF	\$590.15	\$0.00	\$590.15	98.3583	28.96%
Water	105	CCF	\$435.65	\$0.00	\$435.65	4.1490	21.38%
Sewer	18	CCF	\$69.00	\$0.00	\$69.00	3.8333	3.39%
	То	tal Cost:	\$2,037.48	\$0.00	\$2,03	7.48	





Electricity	46.3%
Natural Gas	29.0%
Sewer	3.4%
Water	21.4%
Total:	100.0%

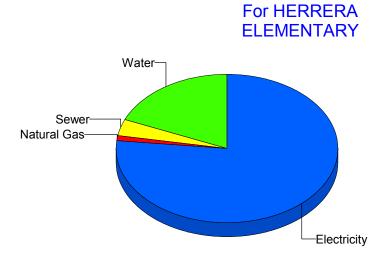
#### Energy CAP

Cost Avoidance Program

### **Cost Summary Graph**

Grouped by Energy Type

Energy Type	Use	Units	Meter Cost	Special Charges	Total Cost	Avg Unit Cost	% of Total Cost
Site: HERRERA - HERR	RERA ELEMENTARY						
Electricity	65,400	кwн	\$9,222.61	\$0.00	\$9,222.61	0.1410	76.54%
Natural Gas	90	CCF	\$155.09	\$0.00	\$155.09	1.7232	1.29%
Water	445	CCF	\$2,241.14	\$0.00	\$2,241.14	5.0363	18.60%
Sewer	94	CCF	\$429.90	\$0.00	\$429.90	4.5734	3.57%
	То	tal Cost:	\$12,048.74	\$0.00	\$12,04	8.74	



Electricity Natural Gas Sewer Water	76.5% 1.3% 3.6% 18.6%
Total:	100.0%

### Energy CAP

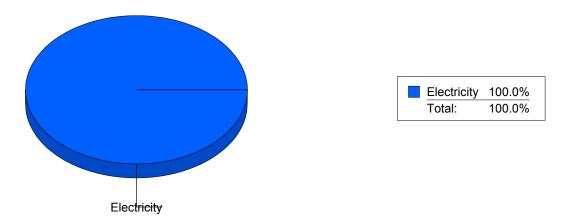
Cost Avoidance Program

### **Cost Summary Graph**

Grouped by Energy Type

Energy Type	Use Units	Meter Cost	Special Charges	Total Cost	Avg Unit Cost	% of Total Cost
Site: HIGHLAND/ANNEX Electricity	- HIGHLAND/ANNEX 9,400 KWH	\$1,294.21	\$0.00	\$1,294.21	0.1377	100.00%
	Total Cost:	\$1,294.21	\$0.00	\$1,29	4.21	

For HIGHLAND/ANNEX



#### Energy CAP

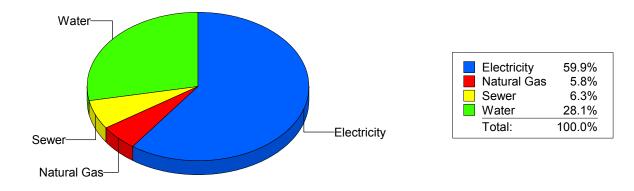
Cost Avoidance Program

### **Cost Summary Graph**

Grouped by Energy Type

Energy Type	Use	Units	Meter Cost	Special Charges	Total Cost	Avg Unit Cost	% of Total Cost
Site: HILLSIDE ELEMEN	NTARY - HILLSIDE ELE	MENTARY					
Electricity	36,613	KWH	\$4,037.89	\$0.00	\$4,037.89	0.1103	59.87%
Natural Gas	90	CCF	\$390.22	\$0.00	\$390.22	4.3358	5.79%
Water	442	CCF	\$1,892.26	\$0.00	\$1,892.26	4.2811	28.06%
Sewer	100	CCF	\$424.13	\$0.00	\$424.13	4.2413	6.29%
	То	al Cost:	\$6,744.50	\$0.00	\$6,74	4.50	

For HILLSIDE ELEMENTARY



#### Energy CAP

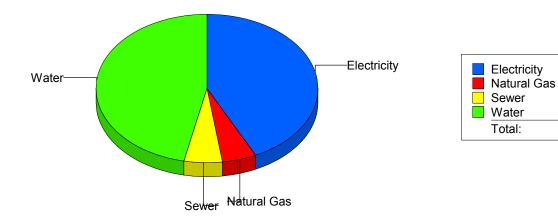
Cost Avoidance Program

### **Cost Summary Graph**

Grouped by Energy Type

Energy Type	Use	Units	Meter Cost	Special Charges	Total Cost	Avg Unit Cost	% of Total Cost
Site: HOUSTON INTER	MEDIATE - HOUSTON I	NTERMEDI	ATE				
Electricity	24,800	KWH	\$3,231.12	\$0.00	\$3,231.12	0.1303	42.74%
Natural Gas	59	CCF	\$377.21	\$0.00	\$377.21	6.3934	4.99%
Water	645	CCF	\$3,525.02	\$0.00	\$3,525.02	5.4651	46.62%
Sewer	94	CCF	\$427.33	\$0.00	\$427.33	4.5461	5.65%
	То	tal Cost:	\$7,560.68	\$0.00	\$7,56	0.68	

For HOUSTON INTERMEDIATE



Filters: Cost Center Name Not Equal To DoNotReport; Billing Period Equal To 201608All Meter CodesAll Group Names

42.7%

46.6%

100.0%

5.0% 5.7%

Energy CAP

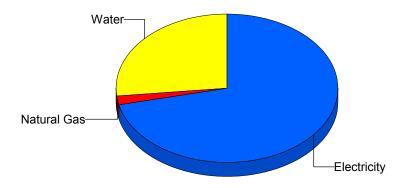
Cost Avoidance Program

# **Cost Summary Graph**

Grouped by Energy Type

Energy Type	Use	Units	Meter Cost	Special Charges	Total Cost	Avg Unit Cost	% of Total Cost
Site: MOYE - HR MOYE							
Electricity	65,160	KWH	\$10,242.31	\$0.00	\$10,242.31	0.1572	71.51%
Natural Gas	266	CCF	\$248.89	\$0.00	\$248.89	0.9357	1.74%
Water	603	CCF	\$3,832.35	\$0.00	\$3,832.35	6.3555	26.76%
	Το	tal Cost:	\$14,323.55	\$0.00	\$14,32	3.55	





Electricity Natural Gas Water Total:	71.5% 1.7% 26.8% 100.0%
--------------------------------------	----------------------------------

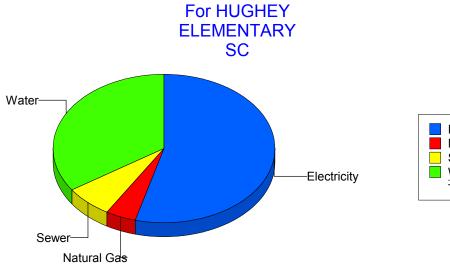
#### Energy CAP

**Cost Avoidance Program** 

### **Cost Summary Graph**

Grouped by Energy Type

Energy Type	Use	Units	Meter Cost	Special Charges	Total Cost	Avg Unit Cost	% of Total Cost
Site: HUGHEY ELEMEN	NTARY SC - HUGHEY E	LEMENTAR	Y SC				
Electricity	33,095	KWH	\$4,725.05	\$0.00	\$4,725.05	0.1428	54.26%
Natural Gas	46	CCF	\$371.84	\$0.00	\$371.84	8.0835	4.27%
Water	631	CCF	\$3,002.06	\$0.00	\$3,002.06	4.7576	34.48%
Sewer	163	CCF	\$608.79	\$0.00	\$608.79	3.7349	6.99%
	То	tal Cost:	\$8,707.74	\$0.00	\$8,70	7.74	



Electricity Natural Gas Sewer Water Total:	54.3% 4.3% 7.0% 34.5% 100.0%
Total:	100.0%

#### Energy CAP

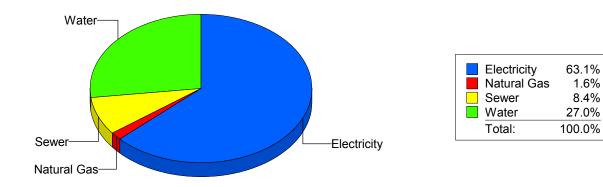
Cost Avoidance Program

### **Cost Summary Graph**

Grouped by Energy Type

Energy Type	Use	Units	Meter Cost	Special Charges	Total Cost	Avg Unit Cost	% of Total Cost
Site: IRVIN HIGH SCHC	OOL - IRVIN HIGH SCHO	OL					
Electricity	127,886	KWH	\$13,718.00	\$0.00	\$13,718.00	0.1073	63.05%
Natural Gas	226	CCF	\$344.83	\$0.00	\$344.83	1.5258	1.58%
Water	2,254	CCF	\$5,870.27	\$0.00	\$5,870.27	2.6044	26.98%
Sewer	997	CCF	\$1,823.47	\$0.00	\$1,823.47	1.8290	8.38%
	То	tal Cost:	\$21,756.57	\$0.00	\$21,75	6.57	

For IRVIN HIGH SCHOOL



#### Energy CAP

**Cost Avoidance Program** 

# **Cost Summary Graph**

Grouped by Energy Type

Energy Type	Use	Units	Meter Cost	Special Charges	Total Cost	Avg Unit Cost	% of Total Cost
Site: JAMES GAMBLE W	VAREHOU - JAMES G	MBLE WA	REHOU				
Electricity	37,000	KWH	\$5,000.21	\$0.00	\$5,000.21	0.1351	96.74%
Natural Gas	10	CCF	\$121.52	\$0.00	\$121.52	12.1520	2.35%
Water	0	CCF	\$47.14	\$0.00	\$47.14	0.0000	0.91%
	Το	al Cost:	\$5,168.87	\$0.00	\$5,16	8.87	



Electricity Natural Gas Water Total:	96.7% 2.4% 0.9% 100.0%
--------------------------------------	---------------------------------

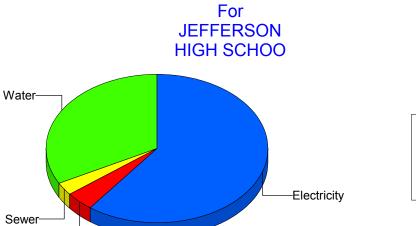
Energy CAP

Cost Avoidance Program

### **Cost Summary Graph**

Grouped by Energy Type

Energy Type	Use	Units	Meter Cost	Special Charges	Total Cost	Avg Unit Cost	% of Total Cost
Site: JEFFERSON HIGI	H SCHOO - JEFFERSOI	N HIGH SCH	100				
Electricity	144,347	KWH	\$15,685.05	\$0.00	\$15,685.05	0.1087	60.30%
Natural Gas	292	CCF	\$1,066.50	\$0.00	\$1,066.50	3.6524	4.10%
Water	2,241	CCF	\$8,538.18	\$0.00	\$8,538.18	3.8100	32.83%
Sewer	166	CCF	\$720.69	\$0.00	\$720.69	4.3415	2.77%
	Το	al Cost:	\$26,010.42	\$0.00	\$26,01	0.42	



60.3% 4.1% 2.8% 32.8%
100.0%

Filters: Cost Center Name Not Equal To DoNotReport; Billing Period Equal To 201608All Meter CodesAll Group Names

Natural Gas-

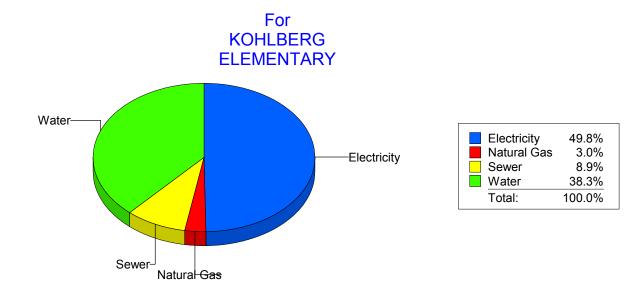
#### Energy CAP

Cost Avoidance Program

### **Cost Summary Graph**

Grouped by Energy Type

Energy Type	Use	Units	Meter Cost	Special Charges	Total Cost	Avg Unit Cost	% of Total Cost
Site: KOHLBERG ELEN	IENTARY - KOHLBERG	ELEMENT	ARY				
Electricity	38,160	KWH	\$4,305.77	\$0.00	\$4,305.77	0.1128	49.84%
Natural Gas	50	CCF	\$255.92	\$0.00	\$255.92	5.1184	2.96%
Water	960	CCF	\$3,306.17	\$0.00	\$3,306.17	3.4439	38.27%
Sewer	320	CCF	\$770.57	\$0.00	\$770.57	2.4080	8.92%
	То	al Cost:	\$8,638.43	\$0.00	\$8,63	8.43	



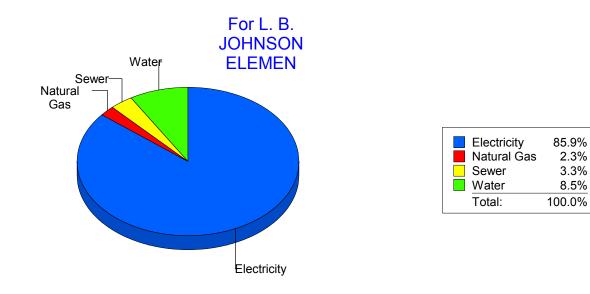
Energy CAP

Cost Avoidance Program

### **Cost Summary Graph**

Grouped by Energy Type

Energy Type	Use	Units	Meter Cost	Special Charges	Total Cost	Avg Unit Cost	% of Total Cost
Site: L. B. JOHNSON E	LEMEN - L. B. JOHNSC	N ELEMEN					
Electricity	65,500	KWH	\$9,079.87	\$0.00	\$9,079.87	0.1386	85.93%
Natural Gas	8	CCF	\$238.40	\$0.00	\$238.40	29.8000	2.26%
Water	484	CCF	\$899.55	\$0.00	\$899.55	1.8586	8.51%
Sewer	103	CCF	\$348.37	\$0.00	\$348.37	3.3822	3.30%
	То	al Cost:	\$10,566.19	\$0.00	\$10.56	6.19	



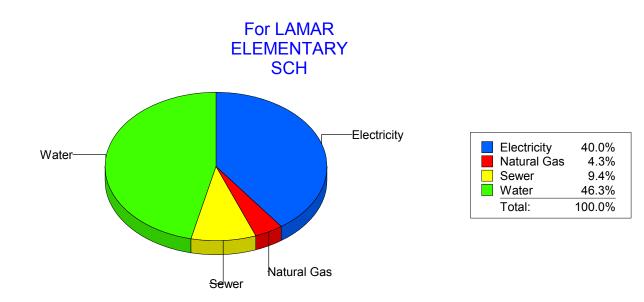
Energy CAP

Cost Avoidance Program

### **Cost Summary Graph**

Grouped by Energy Type

Energy Type	Use	Units	Meter Cost	Special Charges	Total Cost	Avg Unit Cost	% of Total Cost
Site: LAMAR ELEMEN	TARY SCH - LAMAR EL	EMENTARY	SCH				
Electricity	32,400	KWH	\$3,408.21	\$0.00	\$3,408.21	0.1052	39.97%
Natural Gas	39	CCF	\$368.87	\$0.00	\$368.87	9.4582	4.33%
Water	923	CCF	\$3,949.79	\$0.00	\$3,949.79	4.2793	46.32%
Sewer	220	CCF	\$800.55	\$0.00	\$800.55	3.6389	9.39%
	То	tal Cost:	\$8,527.42	\$0.00	\$8,52	7.42	



Energy CAP

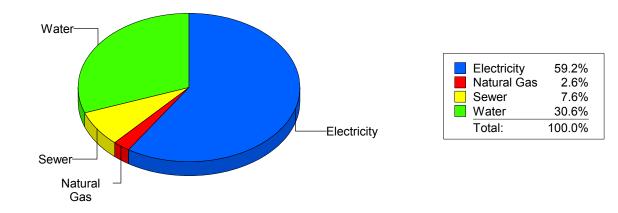
Cost Avoidance Program

### **Cost Summary Graph**

Grouped by Energy Type

Energy Type	Use	Units	Meter Cost	Special Charges	Total Cost	Avg Unit Cost	% of Total Cost
Site: LEE ELEMENTAR	Y - LEE ELEMENTARY						
Electricity	26,850	KWH	\$3,523.22	\$0.00	\$3,523.22	0.1312	59.24%
Natural Gas	82	CCF	\$151.74	\$0.00	\$151.74	1.8505	2.55%
Water	517	CCF	\$1,821.24	\$0.00	\$1,821.24	3.5227	30.62%
Sewer	68	CCF	\$451.15	\$0.00	\$451.15	6.6346	7.59%
	То	tal Cost:	\$5,947.35	\$0.00	\$5,94	7.35	

For LEE ELEMENTARY



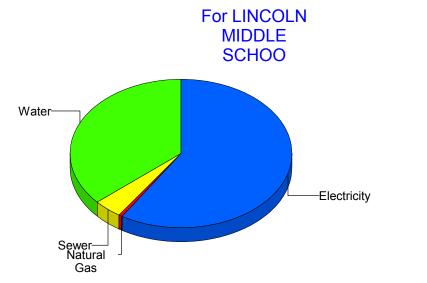
#### Energy CAP

Cost Avoidance Program

### **Cost Summary Graph**

Grouped by Energy Type

Energy Type	Use	Units	Meter Cost	Special Charges	Total Cost	Avg Unit Cost	% of Total Cost
Site: LINCOLN MIDDLE	SCHOO - LINCOLN MI	DDLE SCH	00				
Electricity	115,100	KWH	\$11,964.94	\$0.00	\$11,964.94	0.1040	58.76%
Natural Gas	2	CCF	\$118.37	\$0.00	\$118.37	59.1850	0.58%
Water	1,764	CCF	\$7,428.11	\$0.00	\$7,428.11	4.2109	36.48%
Sewer	407	CCF	\$849.97	\$0.00	\$849.97	2.0884	4.17%
	То	tal Cost:	\$20,361.39	\$0.00	\$20,36	1.39	



<ul> <li>Electricity</li> <li>Natural Gas</li> </ul>	58.8% 0.6%
Sewer Water	4.2% 36.5%
Total:	100.0%

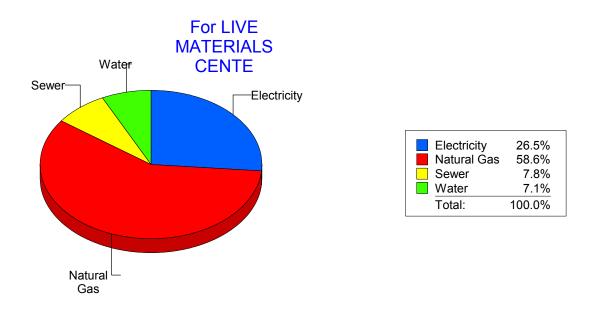
#### Energy CAP

Cost Avoidance Program

### **Cost Summary Graph**

Grouped by Energy Type

Energy Type	Use	Units	Meter Cost	Special Charges	Total Cost	Avg Unit Cost	% of Total Cost
Site: LIVE MATERIALS	CENTE - LIVE MATER	IALS CENTE					
Electricity	523	6 KWH	\$106.13	\$0.00	\$106.13	0.2029	26.47%
Natural Gas	C	CCF	\$235.06	\$0.00	\$235.06	0.0000	58.62%
Water	4	CCF	\$28.65	\$0.00	\$28.65	7.1625	7.14%
Sewer	3	CCF	\$31.15	\$0.00	\$31.15	10.3833	7.77%
	Тс	otal Cost:	\$400.99	\$0.00	\$40	0.99	



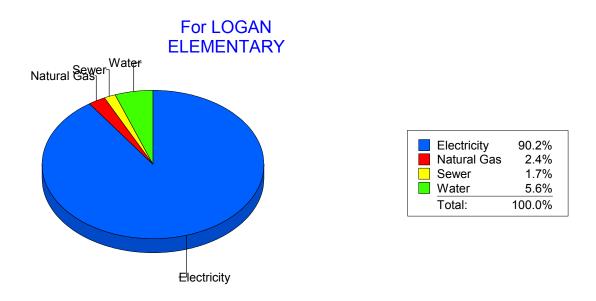
#### Energy CAP

Cost Avoidance Program

### **Cost Summary Graph**

Grouped by Energy Type

Energy Type	Use	Units	Meter Cost	Special Charges	Total Cost	Avg Unit Cost	% of Total Cost
Site: LOGAN ELEMEN	TARY - LOGAN ELEMEN	ITARY					
Electricity	358	KWH	\$4,417.81	\$0.00	\$4,417.81	12.3403	90.24%
Natural Gas	0	CCF	\$117.53	\$0.00	\$117.53	0.0000	2.40%
Water	36	CCF	\$274.37	\$0.00	\$274.37	7.6214	5.60%
Sewer	3	CCF	\$85.66	\$0.00	\$85.66	28.5533	1.75%
	Το	al Cost:	\$4,895.37	\$0.00	\$4,89	5.37	



Energy CAP

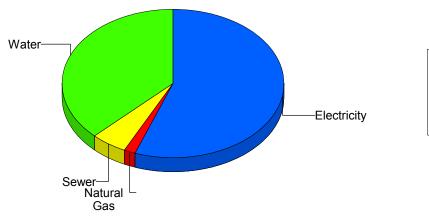
Cost Avoidance Program

# **Cost Summary Graph**

Grouped by Energy Type

Energy Type	Use	Units	Meter Cost	Special Charges	Total Cost	Avg Unit Cost	% of Total Cost
Site: LUNDY - LUNDY							
Electricity	41,200	КШН	\$7,404.76	\$0.00	\$7,404.76	0.1797	55.47%
Natural Gas	39	CCF	\$251.34	\$0.00	\$251.34	6.4446	1.88%
Water	1,093	CCF	\$5,013.14	\$0.00	\$5,013.14	4.5866	37.56%
Sewer	245	CCF	\$679.05	\$0.00	\$679.05	2.7716	5.09%
	То	tal Cost:	\$13,348.29	\$0.00	\$13,34	8.29	





Electricity Natural Gas Sewer Water	55.5% 1.9% 5.1% 37.6%
valei	57.070
Total:	100.0%

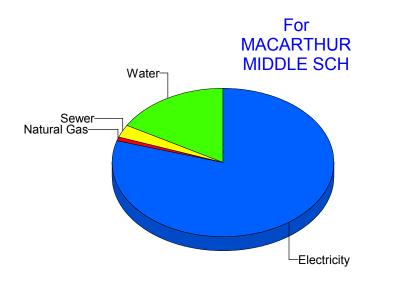
#### Energy CAP

Cost Avoidance Program

### **Cost Summary Graph**

Grouped by Energy Type

Energy Type	Use	Units	Meter Cost	Special Charges	Total Cost	Avg Unit Cost	% of Total Cost
Site: MACARTHUR MID	DLE SCH - MACARTH	JR MIDDLE	SCH				
Electricity	95,520	KWH	\$12,425.24	\$0.00	\$12,425.24	0.1301	79.79%
Natural Gas	29	CCF	\$129.62	\$0.00	\$129.62	4.4697	0.83%
Water	588	CCF	\$2,581.36	\$0.00	\$2,581.36	4.3901	16.58%
Sewer	156	CCF	\$435.82	\$0.00	\$435.82	2.7937	2.80%
	Tot	al Cost:	\$15,572.04	\$0.00	\$15,57	2.04	



Electricity	79.8%
Natural Gas	0.8%
Sewer	2.8%
Water	16.6%
Total:	100.0%

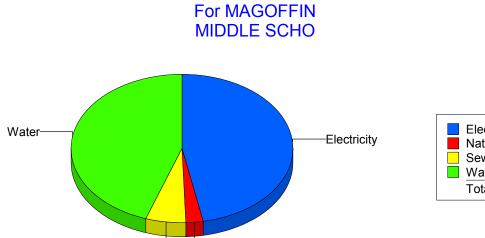
Energy CAP

Cost Avoidance Program

### **Cost Summary Graph**

Grouped by Energy Type

Energy Type	Use	Units	Meter Cost	Special Charges	Total Cost	Avg Unit Cost	% of Total Cost
Site: MAGOFFIN MIDD	LE SCHO - MAGOFFIN	MIDDLE SC	НО				
Electricity	22,410	KWH	\$2,754.83	\$0.00	\$2,754.83	0.1229	47.07%
Natural Gas	49	CCF	\$137.78	\$0.00	\$137.78	2.8118	2.35%
Water	534	CCF	\$2,622.04	\$0.00	\$2,622.04	4.9102	44.80%
Sewer	38	CCF	\$337.50	\$0.00	\$337.50	8.8816	5.77%
	То	al Cost:	\$5,852.15	\$0.00	\$5,85	2.15	



Electricity Natural Gas Sewer Water Total:	47.1% 2.4% 5.8% 44.8% 100.0%
l otal:	100.0%

Filters: Cost Center Name Not Equal To DoNotReport; Billing Period Equal To 201608All Meter CodesAll Group Names

Sewethatural Gas

#### Energy CAP

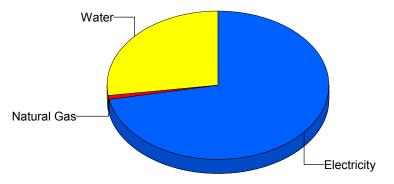
Cost Avoidance Program

# **Cost Summary Graph**

Grouped by Energy Type

Energy Type	Use	Units	Meter Cost	Special Charges	Total Cost	Avg Unit Cost	% of Total Cost
Site: MAGOFFINMIDDL	ESCHOOLN047 - MAG	OFFIN NEW	MIDDLE SCHOOL				
Electricity	107,000	KWH	\$13,781.67	\$0.00	\$13,781.67	0.1288	71.82%
Natural Gas	191	CCF	\$208.38	\$0.00	\$208.38	1.0910	1.09%
Water	1,113	CCF	\$5,198.60	\$0.00	\$5,198.60	4.6708	27.09%
	Tot	al Cost:	\$19,188.65	\$0.00	\$19,18	8.65	





Electricity Natural Gas Water Total:	71.8% 1.1% 27.1% 100.0%
--------------------------------------	----------------------------------

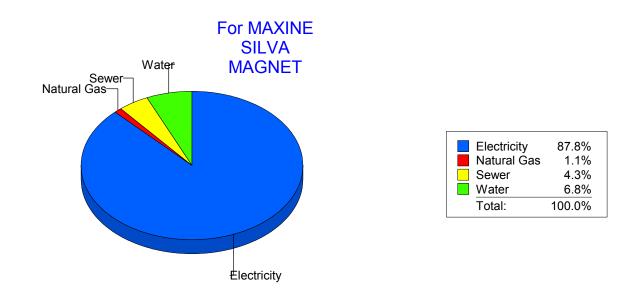
#### Energy CAP

**Cost Avoidance Program** 

### **Cost Summary Graph**

Grouped by Energy Type

Energy Type	Use	Units	Meter Cost	Special Charges	Total Cost	Avg Unit Cost	% of Total Cost
Site: MAXINE SILVA M	AGNET - MAXINE SILVA	MAGNET					
Electricity	78,000	KWH	\$9,024.06	\$0.00	\$9,024.06	0.1157	87.78%
Natural Gas	0	CCF	\$117.53	\$0.00	\$117.53	0.0000	1.14%
Water	269	CCF	\$696.06	\$0.00	\$696.06	2.5876	6.77%
Sewer	160	CCF	\$442.42	\$0.00	\$442.42	2.7651	4.30%
	То	al Cost:	\$10,280.07	\$0.00	\$10.28	0.07	



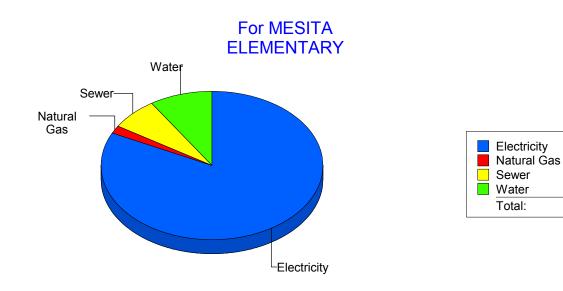
#### Energy CAP

**Cost Avoidance Program** 

### **Cost Summary Graph**

Grouped by Energy Type

Energy Type	Use	Units	Meter Cost	Special Charges	Total Cost	Avg Unit Cost	% of Total Cost
Site: MESITA ELEMEN	ARY - MESITA ELEME	NTARY					
Electricity	84,720	KWH	\$12,791.66	\$0.00	\$12,791.66	0.1510	82.11%
Natural Gas	78	CCF	\$267.60	\$0.00	\$267.60	3.4308	1.72%
Water	294	CCF	\$1,429.54	\$0.00	\$1,429.54	4.8624	9.18%
Sewer	494	CCF	\$1,089.90	\$0.00	\$1,089.90	2.2063	7.00%
	То	al Cost:	\$15,578.70	\$0.00	\$15,57	8.70	



Filters: Cost Center Name Not Equal To DoNotReport; Billing Period Equal To 201608All Meter CodesAll Group Names

82.1%

1.7% 7.0%

9.2%

100.0%

Energy CAP

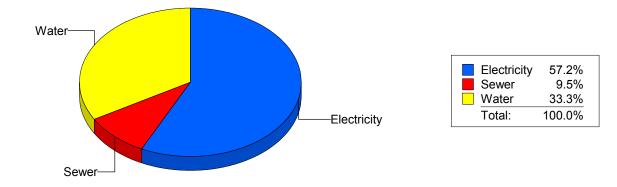
Cost Avoidance Program

### **Cost Summary Graph**

Grouped by Energy Type

Energy Type	Use	Units	Meter Cost	Special Charges	Total Cost	Avg Unit Cost	% of Total Cost
Site: MILAM ELEMENT	ARY - MILAM ELEMEN	TARY					
Electricity	15,000	KWH	\$1,739.57	\$0.00	\$1,739.57	0.1160	57.15%
Water	238	CCF	\$1,013.63	\$0.00	\$1,013.63	4.2589	33.30%
Sewer	68	CCF	\$290.62	\$0.00	\$290.62	4.2738	9.55%
	Tot	al Cost:	\$3,043.82	\$0.00	\$3,04	3.82	

For MILAM ELEMENTARY



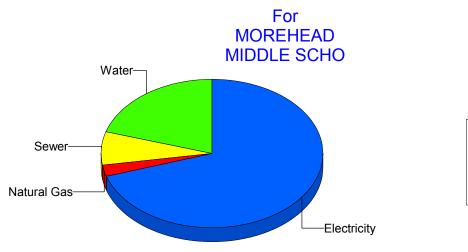
#### Energy CAP

Cost Avoidance Program

### **Cost Summary Graph**

Grouped by Energy Type

Energy Type	Use	Units	Meter Cost	Special Charges	Total Cost	Avg Unit Cost	% of Total Cost
Site: MOREHEAD MIDD	DLE SCHO - MOREHEA		сно				
Electricity	86,593	KWH	\$11,951.52	\$0.00	\$11,951.52	0.1380	69.97%
Natural Gas	600	CCF	\$427.09	\$0.00	\$427.09	0.7118	2.50%
Water	2,081	CCF	\$3,454.30	\$0.00	\$3,454.30	1.6599	20.22%
Sewer	590	CCF	\$1,248.30	\$0.00	\$1,248.30	2.1158	7.31%
	Tot	al Cost:	\$17,081.21	\$0.00	\$17,08	1.21	



Electricity	70.0%
Natural Gas	2.5%
Sewer	7.3%
Water	20.2%
Total:	100.0%

#### Energy CAP

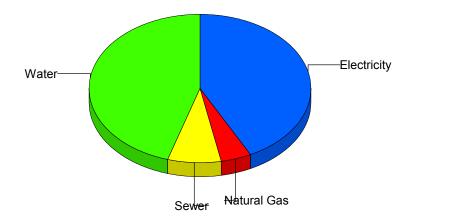
Cost Avoidance Program

### **Cost Summary Graph**

Grouped by Energy Type

Energy Type	Use	Units	Meter Cost	Special Charges	Total Cost	Avg Unit Cost	% of Total Cost
Site: NEWMAN ELEME	NTARY - NEWMAN ELE	MENTARY					
Electricity	24,191	KWH	\$3,569.29	\$0.00	\$3,569.29	0.1475	42.60%
Natural Gas	47	CCF	\$372.20	\$0.00	\$372.20	7.9191	4.44%
Water	1,022	CCF	\$3,799.82	\$0.00	\$3,799.82	3.7180	45.36%
Sewer	298	CCF	\$636.56	\$0.00	\$636.56	2.1361	7.60%
	То	tal Cost:	\$8,377.87	\$0.00	\$8,37	7.87	





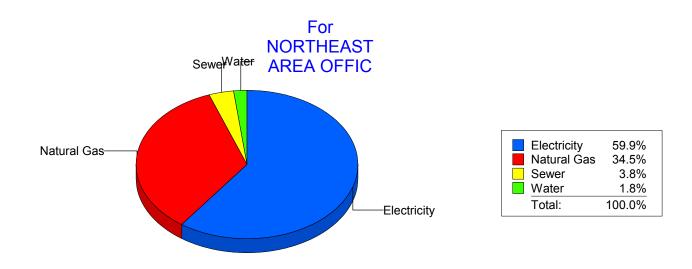
#### Energy CAP

Cost Avoidance Program

### **Cost Summary Graph**

Grouped by Energy Type

Energy Type	Use	Units	Meter Cost	Special Charges	Total Cost	Avg Unit Cost	% of Total Cost
Site: NORTHEAST ARE	A OFFIC - NORTHEAS	T AREA OFI	FIC				
Electricity	9,280	KWH	\$816.47	\$0.00	\$816.47	0.0880	59.87%
Natural Gas	0	CCF	\$470.12	\$0.00	\$470.12	0.0000	34.47%
Water	0	CCF	\$24.80	\$0.00	\$24.80	0.0000	1.82%
Sewer	1	CCF	\$52.40	\$0.00	\$52.40	52.4000	3.84%
	То	tal Cost:	\$1,363.79	\$0.00	\$1,36	3.79	



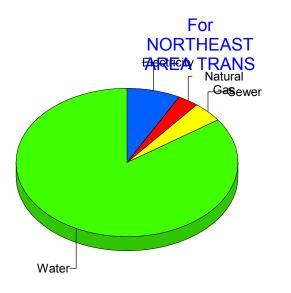
#### Energy CAP

Cost Avoidance Program

## **Cost Summary Graph**

Grouped by Energy Type

Energy Type	Use	Units	Meter Cost	Special Charges	Total Cost	Avg Unit Cost	% of Total Cost
Site: NORTHEAST ARE	A TRANS - NORTHEAS	ST AREA TR	ANS				
Electricity	5,056	KWH	\$598.74	\$0.00	\$598.74	0.1184	7.70%
Natural Gas	21	CCF	\$243.82	\$0.00	\$243.82	11.6105	3.14%
Water	1,061	CCF	\$6,595.59	\$0.00	\$6,595.59	6.2164	84.82%
Sewer	38	CCF	\$337.50	\$0.00	\$337.50	8.8816	4.34%
	Το	al Cost:	\$7,775.65	\$0.00	\$7,77	5.65	



Electricity	7.7%
Natural Gas	3.1%
Sewer	4.3%
Water	84.8%
Total:	100.0%

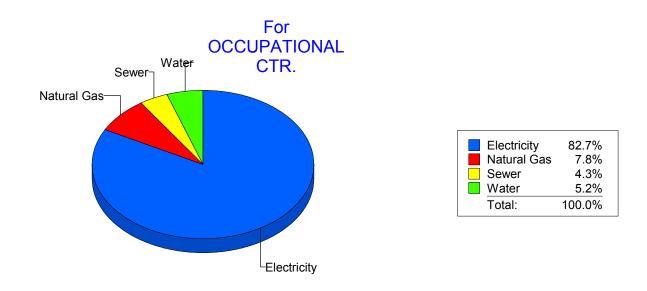
#### Energy CAP

Cost Avoidance Program

## **Cost Summary Graph**

Grouped by Energy Type

Energy Type	Use	Units	Meter Cost	Special Charges	Total Cost	Avg Unit Cost	% of Total Cost
Site: OCCUPATIONAL	CTR OCCUPATIONAL	CTR.					
Electricity	7,600	кwн	\$1,397.45	\$0.00	\$1,397.45	0.1839	82.70%
Natural Gas	36	CCF	\$132.55	\$0.00	\$132.55	3.6819	7.84%
Water	2	CCF	\$87.40	\$0.00	\$87.40	43.7000	5.17%
Sewer	5	CCF	\$72.40	\$0.00	\$72.40	14.4800	4.28%
	То	tal Cost:	\$1,689.80	\$0.00	\$1,68	9.80	



#### Energy CAP

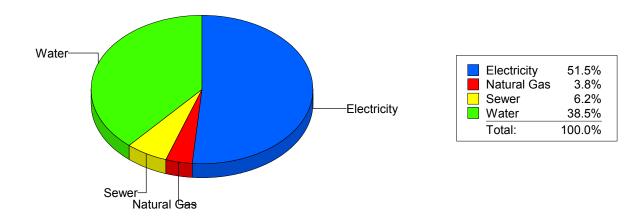
Cost Avoidance Program

## **Cost Summary Graph**

Grouped by Energy Type

Energy Type	Use	Units	Meter Cost	Special Charges	Total Cost	Avg Unit Cost	% of Total Cost
Site: PARK ELEMENTA	RY - PARK ELEMENTA	RY					
Electricity	23,990	KWH	\$3,310.38	\$0.00	\$3,310.38	0.1380	51.51%
Natural Gas	23	CCF	\$244.82	\$0.00	\$244.82	10.6443	3.81%
Water	497	CCF	\$2,474.65	\$0.00	\$2,474.65	4.9792	38.50%
Sewer	104	CCF	\$397.17	\$0.00	\$397.17	3.8189	6.18%
	Το	al Cost:	\$6,427.02	\$0.00	\$6,42	7.02	

For PARK ELEMENTARY



#### Energy CAP

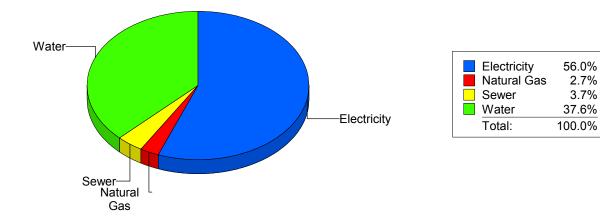
Cost Avoidance Program

## **Cost Summary Graph**

Grouped by Energy Type

Energy Type	Use	Units	Meter Cost	Special Charges	Total Cost	Avg Unit Cost	% of Total Cost
Site: PAUL MORENO -	PAUL MORENO						
Electricity	48,000	кwн	\$6,582.56	\$0.00	\$6,582.56	0.1371	55.96%
Natural Gas	181	CCF	\$320.53	\$0.00	\$320.53	1.7709	2.72%
Water	752	CCF	\$4,426.91	\$0.00	\$4,426.91	5.8868	37.63%
Sewer	116	CCF	\$433.97	\$0.00	\$433.97	3.7411	3.69%
	То	tal Cost:	\$11,763.97	\$0.00	\$11,76	3.97	





#### Energy CAP

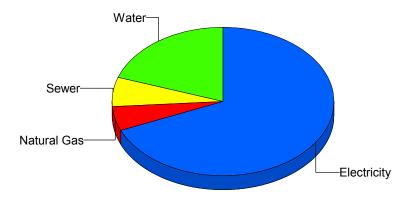
Cost Avoidance Program

## **Cost Summary Graph**

Grouped by Energy Type

Energy Type	Use	Units	Meter Cost	Special Charges	Total Cost	Avg Unit Cost	% of Total Cost
Site: POLK ELEMENTA	RY - POLK ELEMENTA	RY					
Electricity	30,140	KWH	\$4,232.55	\$0.00	\$4,232.55	0.1404	68.53%
Natural Gas	197	CCF	\$329.17	\$0.00	\$329.17	1.6709	5.33%
Water	367	CCF	\$1,218.69	\$0.00	\$1,218.69	3.3207	19.73%
Sewer	132	CCF	\$396.22	\$0.00	\$396.22	3.0017	6.41%
	То	al Cost:	\$6,176.63	\$0.00	\$6,17	6.63	

For POLK ELEMENTARY



Electricity Natural Gas Sewer	68.5% 5.3% 6.4%
Water	19.7%
Total:	100.0%

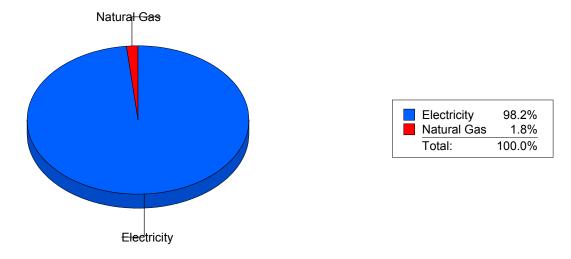
# Energy CAP

Cost Avoidance Program

# **Cost Summary Graph**

Grouped by Energy Type

Energy Type	Use	Units	Meter Cost	Special Charges	Total Cost	Avg Unit Cost	% of Total Cost
Site: POWELL - POWELL							
Electricity	50,640	KWH	\$8,600.09	\$0.00	\$8,600.09	0.1698	98.25%
Natural Gas	86	CCF	\$153.41	\$0.00	\$153.41	1.7838	1.75%
	Tot	al Cost:	\$8,753.50	\$0.00	\$8,75	3.50	



# For POWELL

#### Energy CAP

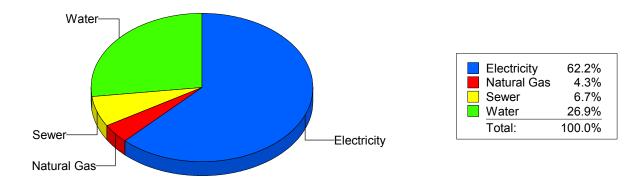
Cost Avoidance Program

## **Cost Summary Graph**

Grouped by Energy Type

Energy Type	Use	Units	Meter Cost	Special Charges	Total Cost	Avg Unit Cost	% of Total Cost
Site: PUTNAM ELEMEN	NTARY - PUTNAM ELEN	IENTARY					
Electricity	28,792	KWH	\$4,030.46	\$0.00	\$4,030.46	0.1400	62.17%
Natural Gas	97	CCF	\$275.53	\$0.00	\$275.53	2.8405	4.25%
Water	569	CCF	\$1,742.72	\$0.00	\$1,742.72	3.0628	26.88%
Sewer	206	CCF	\$434.19	\$0.00	\$434.19	2.1077	6.70%
	То	tal Cost:	\$6,482.90	\$0.00	\$6,48	2.90	

For PUTNAM ELEMENTARY



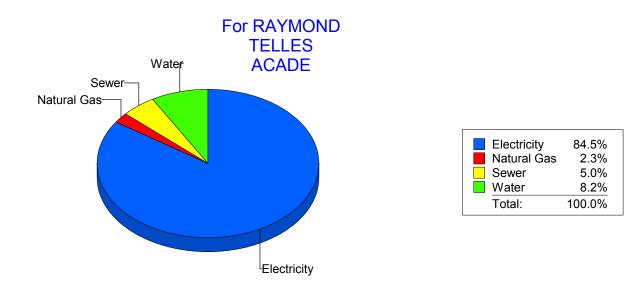
#### Energy CAP

Cost Avoidance Program

### **Cost Summary Graph**

Grouped by Energy Type

Energy Type	Use	Units	Meter Cost	Special Charges	Total Cost	Avg Unit Cost	% of Total Cost
Site: RAYMOND TELLE	ES ACADE - RAYMOND	TELLES AC	ADE				
Electricity	34,600	KWH	\$4,371.93	\$0.00	\$4,371.93	0.1264	84.50%
Natural Gas	0	CCF	\$117.53	\$0.00	\$117.53	0.0000	2.27%
Water	100	CCF	\$425.24	\$0.00	\$425.24	4.2524	8.22%
Sewer	49	CCF	\$259.27	\$0.00	\$259.27	5.2912	5.01%
	Tot	al Cost:	\$5,173.97	\$0.00	\$5,17	3.97	



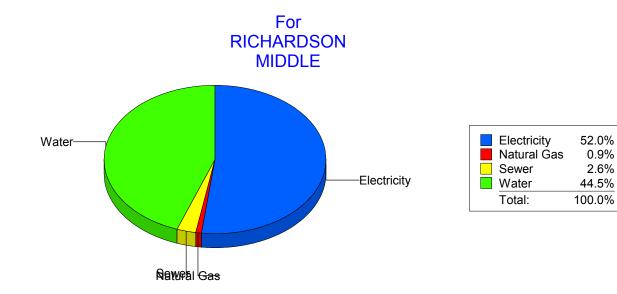
Energy CAP

Cost Avoidance Program

## **Cost Summary Graph**

Grouped by Energy Type

Energy Type	Use	Units	Meter Cost	Special Charges	Total Cost	Avg Unit Cost	% of Total Cost
Site: RICHARDSON MI	DDLE - RICHARDSON	<b>/IIDDLE</b>					
Electricity	108,000	KWH	\$13,064.34	\$0.00	\$13,064.34	0.1210	52.02%
Natural Gas	217	CCF	\$222.44	\$0.00	\$222.44	1.0251	0.89%
Water	1,889	CCF	\$11,173.46	\$0.00	\$11,173.46	5.9150	44.49%
Sewer	287	CCF	\$651.97	\$0.00	\$651.97	2.2717	2.60%
	Το	tal Cost:	\$25,112.21	\$0.00	\$25,112	2.21	



Energy CAP

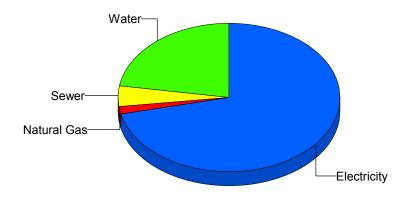
Cost Avoidance Program

## **Cost Summary Graph**

Grouped by Energy Type

Energy Type	Use	Units	Meter Cost	Special Charges	Total Cost	Avg Unit Cost	% of Total Cost
Site: RIVERA ELEMEN	TARY - RIVERA ELEME	NTARY					
Electricity	43,440	KWH	\$6,650.36	\$0.00	\$6,650.36	0.1531	71.46%
Natural Gas	64	CCF	\$144.24	\$0.00	\$144.24	2.2538	1.55%
Water	467	CCF	\$2,087.50	\$0.00	\$2,087.50	4.4700	22.43%
Sewer	149	CCF	\$424.27	\$0.00	\$424.27	2.8474	4.56%
	То	tal Cost:	\$9,306.37	\$0.00	\$9,30	6.37	

For RIVERA ELEMENTARY



Electricity Natural Gas Sewer Water	71.5% 1.5% 4.6% 22.4%
Total:	100.0%

#### Energy CAP

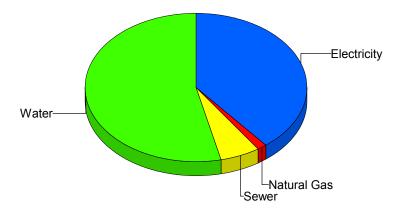
Cost Avoidance Program

### **Cost Summary Graph**

Grouped by Energy Type

Energy Type	Use	Units	Meter Cost	Special Charges	Total Cost	Avg Unit Cost	% of Total Cost
Site: ROBERTS ELEME	ENTARY - ROBERTS EL	EMENTARY	,				
Electricity	38,700	KWH	\$4,416.23	\$0.00	\$4,416.23	0.1141	39.27%
Natural Gas	58	CCF	\$141.73	\$0.00	\$141.73	2.4436	1.26%
Water	1,389	CCF	\$6,032.12	\$0.00	\$6,032.12	4.3428	53.63%
Sewer	290	CCF	\$656.92	\$0.00	\$656.92	2.2652	5.84%
	То	tal Cost:	\$11,247.00	\$0.00	\$11,24	7.00	





Electricity Natural Gas Sewer Water Total:	39.3% 1.3% 5.8% 53.6% 100.0%
--	--

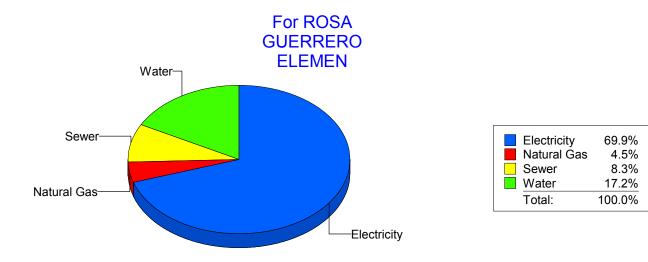
#### Energy CAP

**Cost Avoidance Program** 

### **Cost Summary Graph**

Grouped by Energy Type

Energy Type	Use	Units	Meter Cost	Special Charges	Total Cost	Avg Unit Cost	% of Total Cost
Site: ROSA GUERRER	O ELEMEN - ROSA GUE	ERRERO EL	EMEN				
Electricity	34,820	KWH	\$3,903.13	\$0.00	\$3,903.13	0.1121	69.93%
Natural Gas	44	CCF	\$253.43	\$0.00	\$253.43	5.7598	4.54%
Water	280	CCF	\$961.44	\$0.00	\$961.44	3.4337	17.22%
Sewer	124	CCF	\$463.73	\$0.00	\$463.73	3.7398	8.31%
	То	al Cost:	\$5,581.73	\$0.00	\$5,58	1.73	



#### Energy CAP

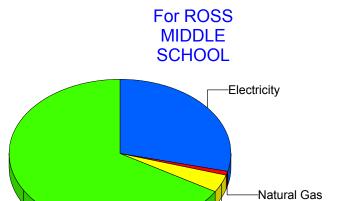
**Cost Avoidance Program** 

### **Cost Summary Graph**

Water-

Grouped by Energy Type

Energy Type	Use	Units	Meter Cost	Special Charges	Total Cost	Avg Unit Cost	% of Total Cost
Site: ROSS MIDDLE SC	CHOOL - ROSS MIDDLE	SCHOOL					
Electricity	44,221	KWH	\$6,824.12	\$0.00	\$6,824.12	0.1543	28.85%
Natural Gas	174	CCF	\$199.21	\$0.00	\$199.21	1.1449	0.84%
Water	3,144	CCF	\$15,703.03	\$0.00	\$15,703.03	4.9946	66.39%
Sewer	454	CCF	\$927.52	\$0.00	\$927.52	2.0430	3.92%
	Το	tal Cost:	\$23,653.88	\$0.00	\$23,65	3.88	



-Sewer

Electricity 28.8 Natural Gas 0.8 Sewer 3.9 Water 66.4	%
Total: 100.0	

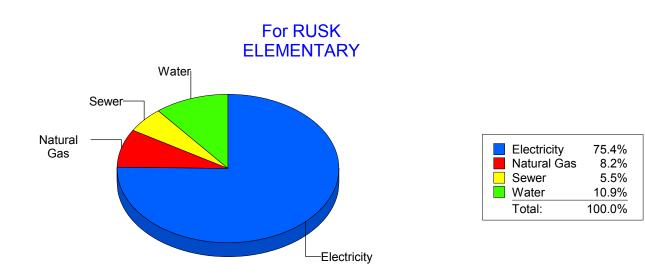
#### Energy CAP

Cost Avoidance Program

## **Cost Summary Graph**

Grouped by Energy Type

Energy Type	Use	Units	Meter Cost	Special Charges	Total Cost	Avg Unit Cost	% of Total Cost
Site: RUSK ELEMENTA	RY - RUSK ELEMENTA	RY					
Electricity	25,372	KWH	\$3,654.95	\$0.00	\$3,654.95	0.1441	75.41%
Natural Gas	103	CCF	\$395.94	\$0.00	\$395.94	3.8441	8.17%
Water	135	CCF	\$527.24	\$0.00	\$527.24	3.9055	10.88%
Sewer	57	CCF	\$268.57	\$0.00	\$268.57	4.7118	5.54%
	То	al Cost:	\$4,846.70	\$0.00	\$4,84	6.70	



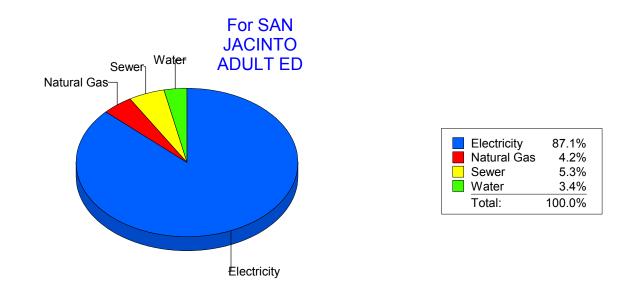
#### Energy CAP

Cost Avoidance Program

## **Cost Summary Graph**

Grouped by Energy Type

Energy Type	Use	Units	Meter Cost	Special Charges	Total Cost	Avg Unit Cost	% of Total Cost
Site: SAN JACINTO AD	ULT ED - SAN JACINT	) ADULT E	)				
Electricity	13,200	KWH	\$2,435.77	\$0.00	\$2,435.77	0.1845	87.06%
Natural Gas	0	CCF	\$117.53	\$0.00	\$117.53	0.0000	4.20%
Water	8	CCF	\$96.09	\$0.00	\$96.09	12.0113	3.43%
Sewer	41	CCF	\$148.36	\$0.00	\$148.36	3.6185	5.30%
	Το	al Cost:	\$2,797.75	\$0.00	\$2,79	7.75	



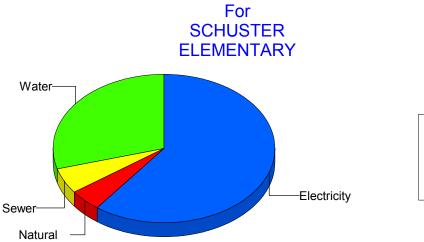
#### Energy CAP

Cost Avoidance Program

### **Cost Summary Graph**

Grouped by Energy Type

Energy Type	Use	Units	Meter Cost	Special Charges	Total Cost	Avg Unit Cost	% of Total Cost
Site: SCHUSTER ELEM	IENTARY - SCHUSTER	ELEMENTA	RY				
Electricity	15,170	KWH	\$1,987.24	\$0.00	\$1,987.24	0.1310	60.40%
Natural Gas	73	CCF	\$147.99	\$0.00	\$147.99	2.0273	4.50%
Water	238	CCF	\$966.89	\$0.00	\$966.89	4.0626	29.39%
Sewer	65	CCF	\$187.96	\$0.00	\$187.96	2.8917	5.71%
	То	tal Cost:	\$3,290.08	\$0.00	\$3,29	0.08	



Electricity Natural Gas Sewer Water	60.4% 4.5% 5.7% 29.4%
Total:	100.0%

Filters: Cost Center Name Not Equal To DoNotReport; Billing Period Equal To 201608All Meter CodesAll Group Names

Gas

#### Energy CAP

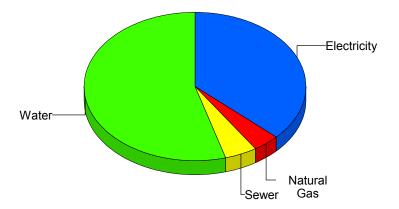
Cost Avoidance Program

### **Cost Summary Graph**

Grouped by Energy Type

Energy Type	Use	Units	Meter Cost	Special Charges	Total Cost	Avg Unit Cost	% of Total Cost
Site: STANTON ELEME	NTARY - STANTON EL	EMENTARY					
Electricity	18,532	KWH	\$2,623.46	\$0.00	\$2,623.46	0.1416	37.03%
Natural Gas	90	CCF	\$272.63	\$0.00	\$272.63	3.0292	3.85%
Water	754	CCF	\$3,856.52	\$0.00	\$3,856.52	5.1147	54.44%
Sewer	113	CCF	\$331.31	\$0.00	\$331.31	2.9319	4.68%
	То	Total Cost:		\$0.00	\$7,08	3.92	





Electricity Natural Gas Sewer Water	37.0% 3.8% 4.7% 54.4%
Total:	100.0%

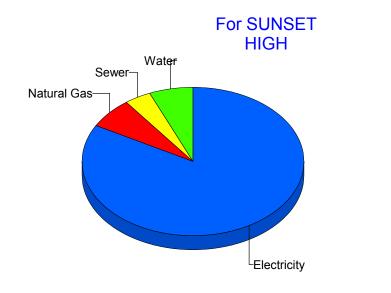
#### Energy CAP

Cost Avoidance Program

## **Cost Summary Graph**

Grouped by Energy Type

Energy Type	Use	Units	Meter Cost	Special Charges	Total Cost	Avg Unit Cost	% of Total Cost
Site: SUNSET HIGH - S	SUNSET HIGH						
Electricity	21,760	KWH	\$2,688.84	\$0.00	\$2,688.84	0.1236	83.14%
Natural Gas	202	CCF	\$214.33	\$0.00	\$214.33	1.0610	6.63%
Water	53	CCF	\$210.51	\$0.00	\$210.51	3.9719	6.51%
Sewer	24	CCF	\$120.31	\$0.00	\$120.31	5.0129	3.72%
	Το	tal Cost:	\$3,233.99	\$0.00	\$3,23	\$3,233.99	



Electricity	83.1% 6.6%
Sewer	3.7%
Water	6.5%
Total:	100.0%

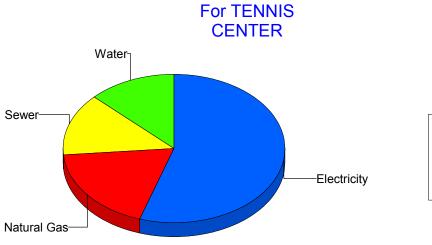
#### Energy CAP

Cost Avoidance Program

# **Cost Summary Graph**

Grouped by Energy Type

Energy Type	Use	Units	Meter Cost	Special Charges	Total Cost	Avg Unit Cost	% of Total Cost
Site: TENNISCENTER -	TENNIS CENTER						
Electricity	559	KWH	\$346.91	\$0.00	\$346.91	0.6206	54.95%
Natural Gas	0	CCF	\$117.53	\$0.00	\$117.53	0.0000	18.62%
Water	0	CCF	\$81.21	\$0.00	\$81.21	0.0000	12.86%
Sewer	3	CCF	\$85.66	\$0.00	\$85.66	28.5533	13.57%
	То	tal Cost:	\$631.31	\$0.00	\$63 <sup>.</sup>	1.31	



Electricity Natural Gas Sewer Water Total:	55.0% 18.6% 13.6% 12.9%
Total:	100.0%

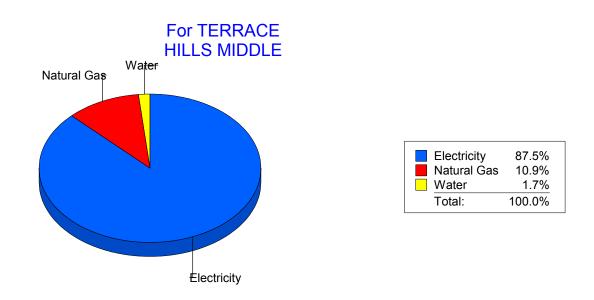
#### Energy CAP

**Cost Avoidance Program** 

### **Cost Summary Graph**

Grouped by Energy Type

Energy Type	Use	Units	Meter Cost	Special Charges	Total Cost	Avg Unit Cost	% of Total Cost
Site: TERRACE HILLS I	MIDDLE - TERRACE HI	LLS MIDDLI	E				
Electricity	24,900	KWH	\$2,494.26	\$0.00	\$2,494.26	0.1002	87.48%
Natural Gas	174	CCF	\$309.81	\$0.00	\$309.81	1.7805	10.87%
Water	0	CCF	\$47.14	\$0.00	\$47.14	0.0000	1.65%
	Tot	al Cost:	\$2,851.21	\$0.00	\$2,851.21		



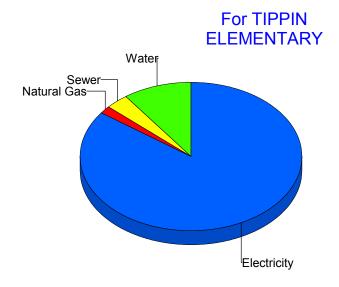
#### Energy CAP

Cost Avoidance Program

## **Cost Summary Graph**

Grouped by Energy Type

Energy Type	Use	Units	Meter Cost	Special Charges	Total Cost	Avg Unit Cost	% of Total Cost
Site: TIPPIN - TIPPIN E	LEMENTARY						
Electricity	94,560	KWH	\$11,519.49	\$0.00	\$11,519.49	0.1218	85.09%
Natural Gas	222	CCF	\$225.31	\$0.00	\$225.31	1.0149	1.66%
Water	260	CCF	\$1,341.50	\$0.00	\$1,341.50	5.1596	9.91%
Sewer	166	CCF	\$452.32	\$0.00	\$452.32	2.7248	3.34%
	Το	tal Cost:	\$13,538.62	\$0.00	\$13,53	\$13,538.62	



Electricity Natural Gas Sewer Water	85.1% 1.7% 3.3% 9.9%
Total:	100.0%

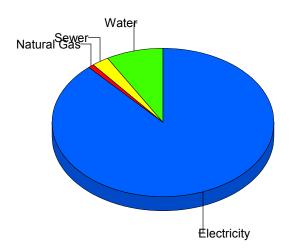
# Energy CAP

Cost Avoidance Program

# **Cost Summary Graph**

Grouped by Energy Type

Energy Type	Use	Units	Meter Cost	Special Charges	Total Cost	Avg Unit Cost	% of Total Cost
Site: TOMLEA - TOM LEA							
Electricity	88,600	KWH	\$13,784.45	\$0.00	\$13,784.45	0.1556	88.29%
Natural Gas	58	CCF	\$141.73	\$0.00	\$141.73	2.4436	0.91%
Water	318	CCF	\$1,321.53	\$0.00	\$1,321.53	4.1558	8.46%
Sewer	113	CCF	\$364.87	\$0.00	\$364.87	3.2289	2.34%
	Tot	al Cost:	\$15,612.58	\$0.00	\$15,612.58		



Electricity Natural Gas	88.3% 0.9% 2.3%
Water	2.3% 8.5%
Total:	100.0%

For TOM LEA

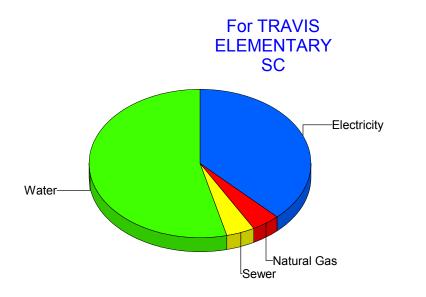
Energy CAP

Cost Avoidance Program

## **Cost Summary Graph**

Grouped by Energy Type

Energy Type	Use	Units	Meter Cost	Special Charges	Total Cost	Avg Unit Cost	% of Total Cost
Site: TRAVIS ELEMEN	TARY SC - TRAVIS ELE	MENTARY S	С				
Electricity	21,616	KWH	\$2,332.45	\$0.00	\$2,332.45	0.1079	37.75%
Natural Gas	65	CCF	\$262.19	\$0.00	\$262.19	4.0337	4.24%
Water	625	CCF	\$3,333.13	\$0.00	\$3,333.13	5.3330	53.95%
Sewer	63	CCF	\$250.46	\$0.00	\$250.46	3.9756	4.05%
	То	tal Cost:	\$6,178.23	\$0.00	\$6,17	8.23	



Electricity Natural Gas Sewer	37.8% 4.2% 4.1%
Water	53.9%
Total:	100.0%

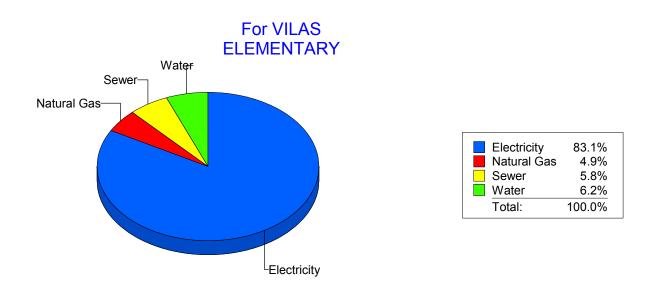
#### Energy CAP

Cost Avoidance Program

## **Cost Summary Graph**

Grouped by Energy Type

Energy Type	Use	Units	Meter Cost	Special Charges	Total Cost	Avg Unit Cost	% of Total Cost
Site: VILAS ELEMENTA	ARY - VILAS ELEMENTA	ARY					
Electricity	43,185	KWH	\$6,790.32	\$0.00	\$6,790.32	0.1572	83.05%
Natural Gas	115	CCF	\$402.18	\$0.00	\$402.18	3.4972	4.92%
Water	96	CCF	\$508.98	\$0.00	\$508.98	5.3019	6.23%
Sewer	75	CCF	\$474.64	\$0.00	\$474.64	6.3285	5.81%
	Το	tal Cost:	\$8,176.12	\$0.00	\$8,17	6.12	



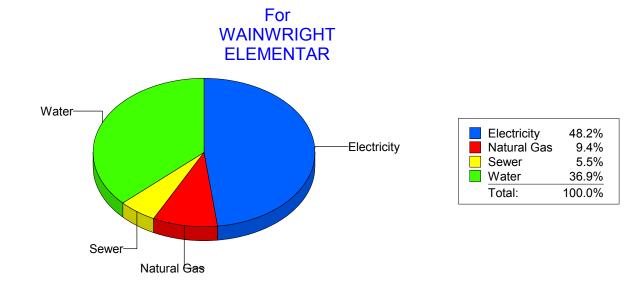
#### Energy CAP

Cost Avoidance Program

### **Cost Summary Graph**

Grouped by Energy Type

Energy Type	Use	Units	Meter Cost	Special Charges	Total Cost	Avg Unit Cost	% of Total Cost
Site: WAINWRIGHT EL	EMENTAR - WAINWRIG		NTAR				
Electricity	9,609	KWH	\$1,201.69	\$0.00	\$1,201.69	0.1251	48.16%
Natural Gas	0	CCF	\$235.06	\$0.00	\$235.06	0.0000	9.42%
Water	214	CCF	\$919.96	\$0.00	\$919.96	4.2989	36.87%
Sewer	35	CCF	\$138.46	\$0.00	\$138.46	3.9560	5.55%
	То	tal Cost:	\$2,495.17	\$0.00	\$2,49	5.17	



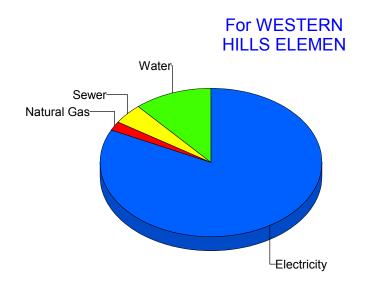
Energy CAP

Cost Avoidance Program

### **Cost Summary Graph**

Grouped by Energy Type

Energy Type	Use	Units	Meter Cost	Special Charges	Total Cost	Avg Unit Cost	% of Total Cost
Site: WESTERN HILLS	ELEMEN - WESTERN H	IILLS ELEM	IEN				
Electricity	45,600	KWH	\$7,126.31	\$0.00	\$7,126.31	0.1563	82.24%
Natural Gas	120	CCF	\$170.05	\$0.00	\$170.05	1.4171	1.96%
Water	409	CCF	\$982.40	\$0.00	\$982.40	2.4020	11.34%
Sewer	64	CCF	\$387.00	\$0.00	\$387.00	6.0469	4.47%
	То	tal Cost:	\$8,665.76	\$0.00	\$8,66	5.76	



Electricity Natural Gas Sewer Water	82.2% 2.0% 4.5% 11.3%
Total:	100.0%

Energy CAP

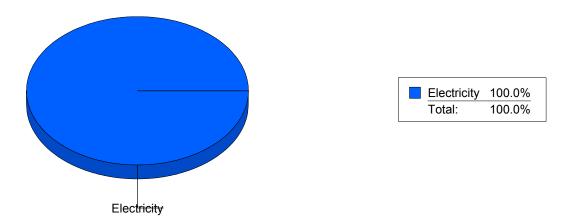
Cost Avoidance Program

## **Cost Summary Graph**

Grouped by Energy Type

Energy Type	Use U	nits Meter Cost	Special Charges	Total Cost	Avg Unit Cost	% of Total Cost
Site: WESTSIDE TRANSP Electricity	ORTAT - WESTSIDE TRAI 2,661 KWł		\$0.00	\$385.44	0.1448	100.00%
	Total Co	ost: \$385.44	\$0.00	\$38	5.44	





#### Energy CAP

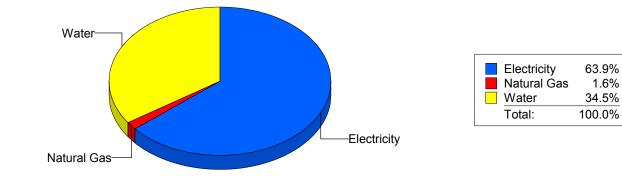
Cost Avoidance Program

## **Cost Summary Graph**

Grouped by Energy Type

Energy Type	Use	Units	Meter Cost	Special Charges	Total Cost	Avg Unit Cost	% of Total Cost
Site: WHITAKER ELEME	ENTARY - WHITAKER E		RY				
Electricity	56,280	KWH	\$6,929.70	\$0.00	\$6,929.70	0.1231	63.88%
Natural Gas	128	CCF	\$174.37	\$0.00	\$174.37	1.3623	1.61%
Water	1,469	CCF	\$3,743.34	\$0.00	\$3,743.34	2.5482	34.51%
	Tot	al Cost:	\$10,847.41	\$0.00	\$10,84	7.41	





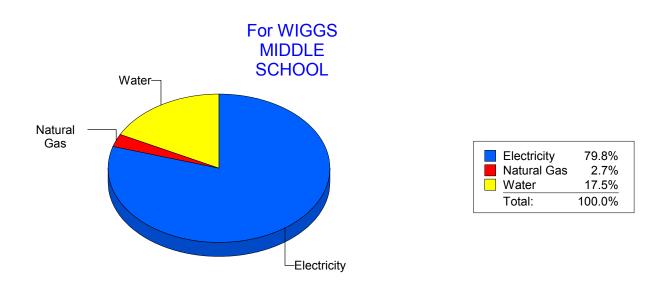
#### Energy CAP

**Cost Avoidance Program** 

### **Cost Summary Graph**

Grouped by Energy Type

Energy Type	Use	Units	Meter Cost	Special Charges	Total Cost	Avg Unit Cost	% of Total Cost
Site: WIGGS MIDDLE SCH	IOOL - WIGGS MIDD	LE SCHOO	L				
Electricity	47,720	KWH	\$5,148.67	\$0.00	\$5,148.67	0.1079	<b>79.77%</b>
Natural Gas	127	CCF	\$173.85	\$0.00	\$173.85	1.3689	2.69%
Water	378	CCF	\$1,131.59	\$0.00	\$1,131.59	2.9936	17.53%
	Tot	al Cost:	\$6,454.11	\$0.00	\$6,45	4.11	



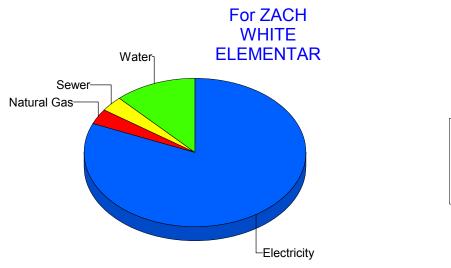
#### Energy CAP

**Cost Avoidance Program** 

### **Cost Summary Graph**

Grouped by Energy Type

Energy Type	Use	Units	Meter Cost	Special Charges	Total Cost	Avg Unit Cost	% of Total Cost
Site: ZACH WHITE ELE	MENTAR - ZACH WHIT	E ELEMEN	TAR				
Electricity	52,800	KWH	\$7,437.86	\$0.00	\$7,437.86	0.1409	81.51%
Natural Gas	137	CCF	\$296.77	\$0.00	\$296.77	2.1662	3.25%
Water	375	CCF	\$1,098.67	\$0.00	\$1,098.67	2.9298	12.04%
Sewer	79	CCF	\$291.77	\$0.00	\$291.77	3.6933	3.20%
	Το	al Cost:	\$9,125.07	\$0.00	\$9,12	5.07	



Electricity Natural Gas Sewer Water Total:	81.5% 3.3% 3.2% 12.0% 100.0%
--	--

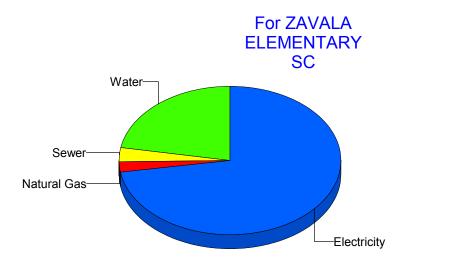
#### Energy CAP

Cost Avoidance Program

## **Cost Summary Graph**

Grouped by Energy Type

Energy Type	Use	Units	Meter Cost	Special Charges	Total Cost	Avg Unit Cost	% of Total Cost
Site: ZAVALA ELEMEN	TARY SC - ZAVALA ELI	MENTARY	SC				
Electricity	28,000	KWH	\$3,727.13	\$0.00	\$3,727.13	0.1331	72.49%
Natural Gas	0	CCF	\$117.53	\$0.00	\$117.53	0.0000	2.29%
Water	225	CCF	\$1,148.85	\$0.00	\$1,148.85	5.1060	22.34%
Sewer	41	CCF	\$148.36	\$0.00	\$148.36	3.6185	2.89%
	То	al Cost:	\$5,141.87	\$0.00	\$5,14	1.87	



Electricity Natural Gas Sewer Water	72.5% 2.3% 2.9% 22.3%
Total:	100.0%

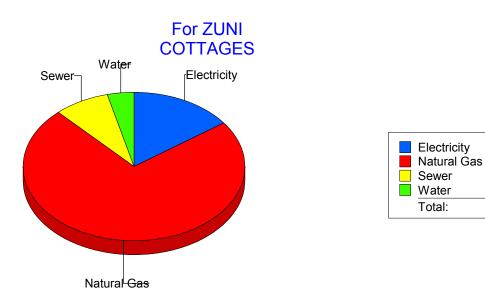
#### Energy CAP

Cost Avoidance Program

## **Cost Summary Graph**

Grouped by Energy Type

Energy Type	Use	Units	Meter Cost	Special Charges	Total Cost	Avg Unit Cost	% of Total Cost
Site: ZUNI COTTAGES	- ZUNI COTTAGES						
Electricity	33	кwн	\$48.65	\$0.00	\$48.65	1.4742	15.05%
Natural Gas	2	CCF	\$235.90	\$0.00	\$235.90	117.9500	73.00%
Water	0	CCF	\$12.40	\$0.00	\$12.40	0.0000	3.84%
Sewer	0	CCF	\$26.20	\$0.00	\$26.20	0.0000	8.11%
	То	tal Cost:	\$323.15	\$0.00	\$32	3.15	



Filters: Cost Center Name Not Equal To DoNotReport; Billing Period Equal To 201608All Meter CodesAll Group Names

15.1%

73.0%

8.1%

3.8%

100.0%

Energy CAP

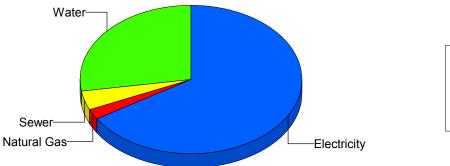
Cost Avoidance Program

# **Cost Summary Graph**

Grouped by Energy Type

Energy Type	Use	Units	Meter Cost	Special Charges	Total Cost	Avg Unit Cost	% of Total Cost
All Sites							
Electricity	6,225,960	KWH	\$792,041.83	\$0.00	\$792,041.83	0.1272	66.16%
Natural Gas	12,522	CCF	\$27,535.00	\$0.00	\$27,535.00	2.1989	2.30%
Water	83,715	CCF	\$328,093.95	\$0.00	\$328,093.95	3.9192	27.41%
Sewer	16,767	CCF	\$49,456.16	\$0.00	\$49,456.16	2.9496	4.13%
	Το	tal Cost:	\$1,197,126.94	\$0.00	\$1,197,12	6.94	





Electricity Natural Gas	66.2% 2.3%
Sewer	4.1%
Water	27.4%
Total:	100.0%