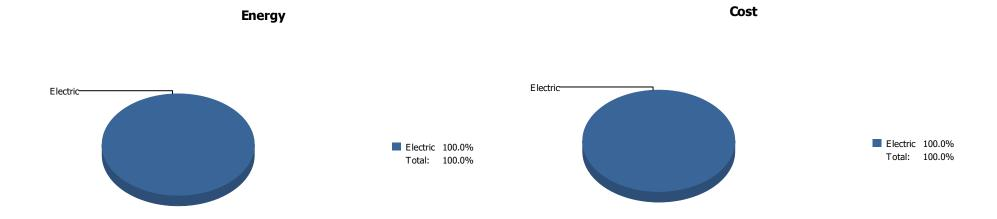
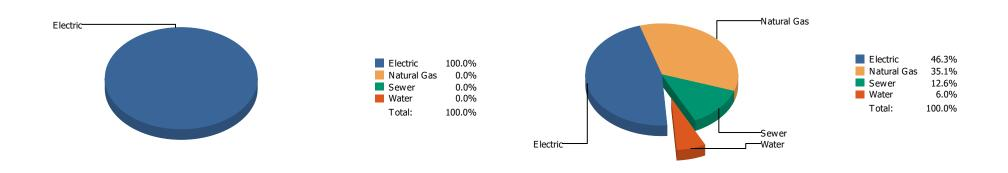
El Paso ISD - TX



Commodity	Common Use	Energy Use	Energy Use / Area	Total Cost	Cost / Unit	Cost / Area
Place: [ALAMO] ALAMO	101 [BUILDING]					
Area: 58,978 SqFt						
Billing Period: Apr 2020						
ELECTRIC	2,300.00 kWh	7,848 KBtu	0.133 KBtu/SqFt	\$244.41	\$0.106 /kWh	\$0.004 /SqFt
Totals:		7,848 KBtu	0.133 KBtu/SqFt	\$244.41		

7/7/2020 8:33:45PM Page 1 of 106

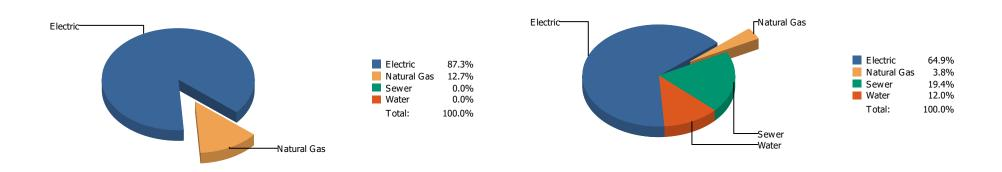




Commodity	Common Use	Energy Use	Energy Use / Area	Total Cost	Cost / Unit	Cost / Area
Place: [ALTA] ALTA VISTA	102 [BUILDING]					
Area: 68,463 SqFt						
Billing Period: Apr 2020						
ELECTRIC	5,400.00 kWh	18,425 KBtu	0.269 KBtu/SqFt	\$390.03	\$0.072 /kWh	\$0.006 /SqFt
NATURALGAS	0.00 CCF	0 KBtu	0.000 KBtu/SqFt	\$295.98	\$0.000 /CCF	\$0.004 /SqFt
SEWER	0.00 CCF			\$105.77	\$0.000 /CCF	\$0.002 /SqFt
WATER	0.00 CCF			\$50.91	\$0.000 /CCF	\$0.001 /SqFt
Totals:		18,425 KBtu	0.269 KBtu/SqFt	\$842.69		

7/7/2020 8:33:45PM Page 2 of 106

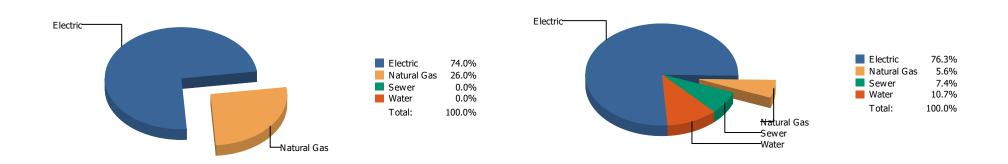




Commodity	Common Use	Energy Use	Energy Use / Area	Total Cost	Cost / Unit	Cost / Area
Place: [ANDRESS] ANDRESS	001 [BUILDING]					
Area: 266,968 SqFt						
Billing Period: Apr 2020						
ELECTRIC	59,357.00 kWh	202,526 KBtu	0.759 KBtu/SqFt	\$9,324.66	\$0.157 /kWh	\$0.034 /SqFt
NATURALGAS	285.00 CCF	29,355 KBtu	0.110 KBtu/SqFt	\$545.27	\$1.913 /CCF	\$0.002 /SqFt
SEWER	1,181.00 CCF			\$2,784.76	\$2.358 /CCF	\$0.010 /SqFt
WATER	632.00 CCF			\$1,720.93	\$2.723 /CCF	\$0.006 /SqFt
Totals:		231,881 KBtu	0.869 KBtu/SqFt	\$14,375.62		

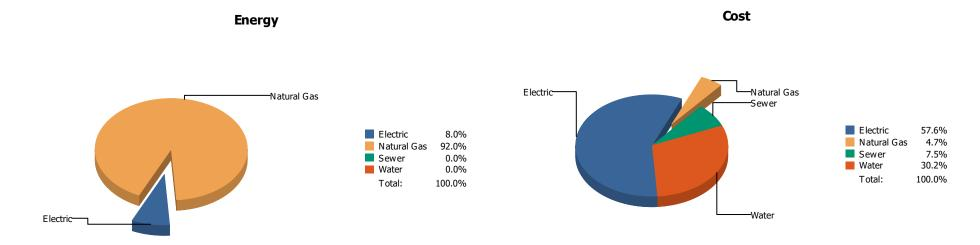
7/7/2020 8:33:45PM Page 3 of 106





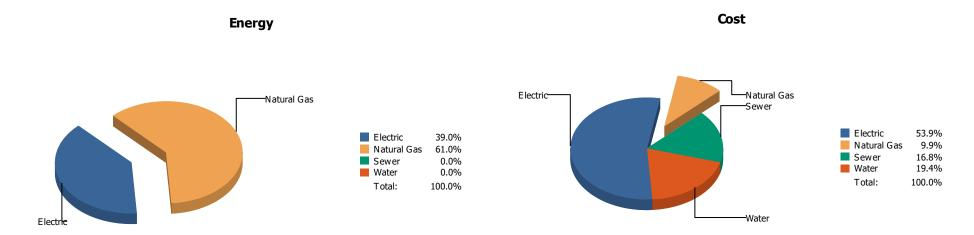
Commodity	Common Use	Energy Use	Energy Use / Area	Total Cost	Cost / Unit	Cost / Area
Place: [AOY] AOY	103 [BUILDING]					
Area: 105,486 SqFt						
Billing Period: Apr 2020						
ELECTRIC	27,697.00 kWh	94,502 KBtu	0.896 KBtu/SqFt	\$5,560.22	\$0.201 /kWh	\$0.053 /SqFt
NATURALGAS	322.00 CCF	33,166 KBtu	0.314 KBtu/SqFt	\$407.17	\$1.265 /CCF	\$0.004 /SqFt
SEWER	44.00 CCF			\$541.37	\$12.304 /CCF	\$0.005 /SqFt
WATER	41.00 CCF			\$780.46	\$19.036 /CCF	\$0.007 /SqFt
Totals:		127,668 KBtu	1.210 KBtu/SqFt	\$7,289.22		

7/7/2020 8:33:45PM Page 4 of 106



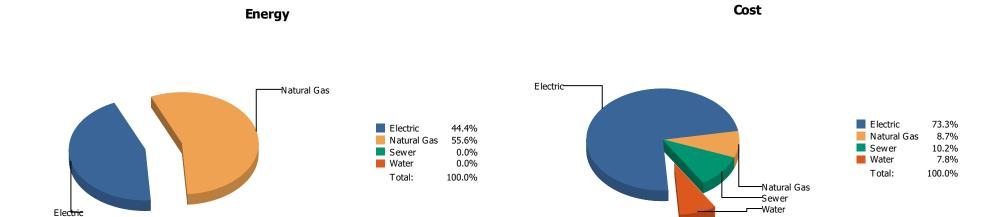
Commodity	Common Use	Energy Use	Energy Use / Area	Total Cost	Cost / Unit	Cost / Area
Place: [ARMENDARIZ_1]	ARMENDARIZ MIDDLE SCHOO	L [BUILDING]				
Area: 133,779 SqFt						
Billing Period: Apr 2020						
ELECTRIC	2,300.00 kWh	7,848 KBtu	0.059 KBtu/SqFt	\$5,557.90	\$2.416 /kWh	\$0.042 /SqFt
NATURALGAS	880.00 CCF	90,640 KBtu	0.678 KBtu/SqFt	\$452.65	\$0.514 /CCF	\$0.003 /SqFt
SEWER	170.00 CCF			\$727.31	\$4.278 /CCF	\$0.005 /SqFt
WATER	800.00 CCF			\$2,910.13	\$3.638 /CCF	\$0.022 /SqFt
Totals:		98,488 KBtu	0.736 KBtu/SqFt	\$9,647.99		

7/7/2020 8:33:45PM Page 5 of 106



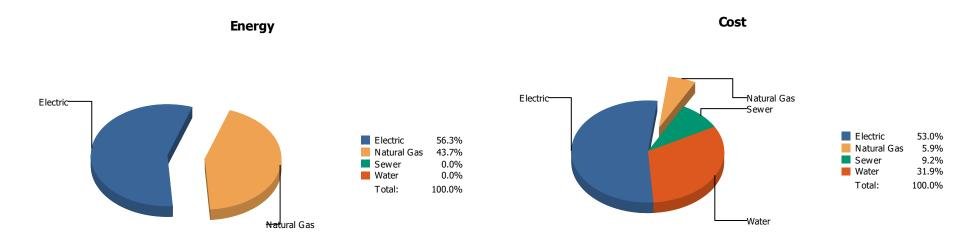
Commodity	Common Use	Energy Use	Energy Use / Area	Total Cost	Cost / Unit	Cost / Area
Place: [AUSTIN] AUSTIN	002 [BUILDING]					
Area: 269,216 SqFt						
Billing Period: Apr 2020						
ELECTRIC	51,565.00 kWh	175,940 KBtu	0.654 KBtu/SqFt	\$7,406.64	\$0.144 /kWh	\$0.027 /SqFt
NATURALGAS	2,671.00 CCF	275,113 KBtu	1.022 KBtu/SqFt	\$1,365.16	\$0.511 /CCF	\$0.005 /SqFt
SEWER	641.00 CCF			\$2,316.32	\$3.614 /CCF	\$0.009 /SqFt
WATER	399.00 CCF			\$2,661.82	\$6.671 /CCF	\$0.010 /SqFt
Totals:		451,053 KBtu	1.675 KBtu/SqFt	\$13,749.94		

7/7/2020 8:33:45PM Page 6 of 106



Commodity	Common Use	Energy Use	Energy Use / Area	Total Cost	Cost / Unit	Cost / Area
Place: [BARRON ELEMENTAI	RY] Barron Elementary 165	[BUILDING]				
Area: 87,818 SqFt						
Billing Period: Apr 2020						
ELECTRIC	19,822.00 kWh	67,633 KBtu	0.770 KBtu/SqFt	\$4,910.63	\$0.248 /kWh	\$0.056 /SqFt
NATURALGAS	821.00 CCF	84,563 KBtu	0.963 KBtu/SqFt	\$580.94	\$0.708 /CCF	\$0.007 /SqFt
SEWER	131.00 CCF			\$682.57	\$5.210 /CCF	\$0.008 /SqFt
WATER	7.00 CCF			\$520.78	\$74.397 /CCF	\$0.006 /SqFt
Totals:		152,196 KBtu	1.733 KBtu/SqFt	\$6,694.92		


7/7/2020 8:33:45PM Page 7 of 106



Commodity	Common Use	Energy Use	Energy Use / Area	Total Cost	Cost / Unit	Cost / Area
Place: [BASSETT] BASSETT	049 [BUILDING]					
Area: 174,250 SqFt						
Billing Period: Apr 2020						
ELECTRIC	20,450.00 kWh	69,775 KBtu	0.400 KBtu/SqFt	\$4,311.75	\$0.211 /kWh	\$0.025 /SqFt
NATURALGAS	525.00 CCF	54,075 KBtu	0.310 KBtu/SqFt	\$482.44	\$0.919 /CCF	\$0.003 /SqFt
SEWER	237.00 CCF			\$745.72	\$3.146 /CCF	\$0.004 /SqFt
WATER	684.00 CCF			\$2,596.88	\$3.797 /CCF	\$0.015 /SqFt
Totals:		123,850 KBtu	0.711 KBtu/SqFt	\$8,136.79		

7/7/2020 8:33:45PM Page 8 of 106

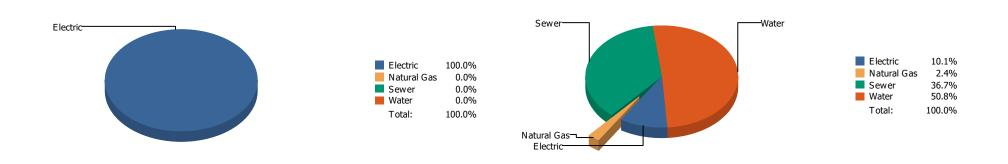




Commodity	Common Use	Energy Use	Energy Use / Area	Total Cost	Cost / Unit	Cost / Area
Place: [BEALL] BEALL	104 [BUILDING]					
Area: 74,454 SqFt						
Billing Period: Apr 2020						
ELECTRIC	1,218.00 kWh	4,156 KBtu	0.056 KBtu/SqFt	\$155.97	\$0.128 /kWh	\$0.002 /SqFt
NATURALGAS	0.00 CCF	0 KBtu	0.000 KBtu/SqFt	\$295.98	\$0.000 /CCF	\$0.004 /SqFt
SEWER	0.00 CCF			\$233.80	\$0.000 /CCF	\$0.003 /SqFt
WATER	0.00 CCF			\$50.25	\$0.000 /CCF	\$0.001 /SqFt
Totals:		4,156 KBtu	0.056 KBtu/SqFt	\$736.00		

7/7/2020 8:33:45PM Page 9 of 106

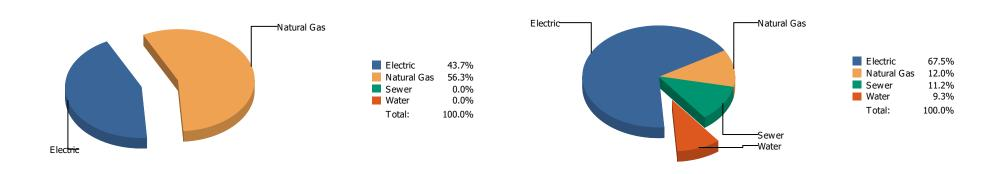




Commodity	Common Use	Energy Use	Energy Use / Area	Total Cost	Cost / Unit	Cost / Area
Disco. [DLTCC] DLTCC	105 [BUILDING]					
Place: [BLISS] BLISS	102 [BOILDING]					
Area: 78,820 SqFt						
Billing Period: Apr 2020						
ELECTRIC	5,582.00 kWh	19,046 KBtu	0.242 KBtu/SqFt	\$1,766.56	\$0.316 /kWh	\$0.022 /SqFt
NATURALGAS	0.00 CCF	0 KBtu	0.000 KBtu/SqFt	\$421.89	\$0.000 /CCF	\$0.005 /SqFt
SEWER	2,876.00 CCF			\$6,445.96	\$2.241 /CCF	\$0.082 /SqFt
WATER	3,690.00 CCF			\$8,907.23	\$2.414 /CCF	\$0.113 /SqFt
Totals:		19,046 KBtu	0.242 KBtu/SqFt	\$17,541.64		

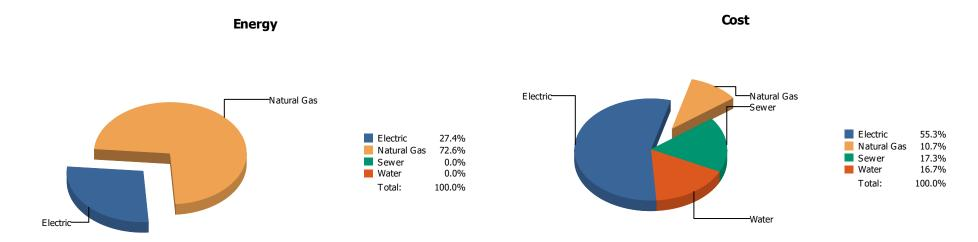
7/7/2020 8:33:45PM Page 10 of 106





Commodity	Common Use	Energy Use	Energy Use / Area	Total Cost	Cost / Unit	Cost / Area
Place: [BOND_2] BOND	160 [BUILDING]					
Area: 89,988 SqFt						
Billing Period: Apr 2020						
ELECTRIC	16,158.00 kWh	55,131 KBtu	0.613 KBtu/SqFt	\$2,992.47	\$0.185 /kWh	\$0.033 /SqFt
NATURALGAS	689.00 CCF	70,967 KBtu	0.789 KBtu/SqFt	\$530.10	\$0.769 /CCF	\$0.006 /SqFt
SEWER	73.00 CCF			\$497.25	\$6.812 /CCF	\$0.005 /SqFt
WATER	49.00 CCF			\$411.75	\$8.403 /CCF	\$0.004 /SqFt
Totals:		126,098 KBtu	1.401 KBtu/SqFt	\$4,431.57		

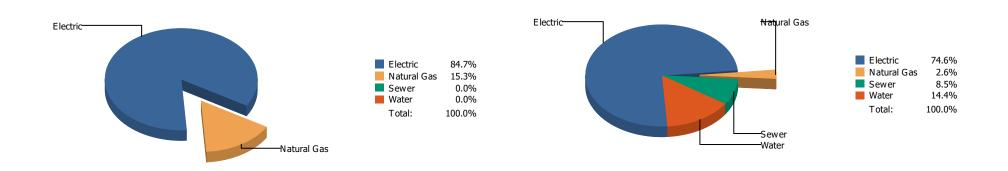
7/7/2020 8:33:45PM Page 11 of 106



Commodity	Common Use	Energy Use	Energy Use / Area	Total Cost	Cost / Unit	Cost / Area
Place: [BONHAM] BONHAM	106 [BUILDING]					
Area: 53,522 SqFt						
Billing Period: Apr 2020						
ELECTRIC	9,998.00 kWh	34,113 KBtu	0.637 KBtu/SqFt	\$2,299.73	\$0.230 /kWh	\$0.043 /SqFt
NATURALGAS	878.00 CCF	90,434 KBtu	1.690 KBtu/SqFt	\$443.11	\$0.505 /CCF	\$0.008 /SqFt
SEWER	238.00 CCF			\$721.08	\$3.030 /CCF	\$0.013 /SqFt
WATER	209.00 CCF			\$695.83	\$3.329 /CCF	\$0.013 /SqFt
Totals:		124,547 KBtu	2.327 KBtu/SqFt	\$4,159.75		

7/7/2020 8:33:45PM Page 12 of 106

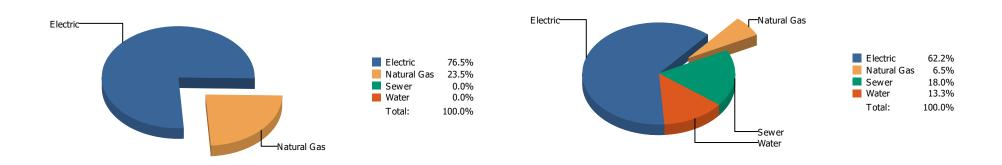




Commodity	Common Use	Energy Use	Energy Use / Area	Total Cost	Cost / Unit	Cost / Area
Place: [BOWIE] BOWIE	003 [BUILDING]					
Area: 282,931 SqFt						
Billing Period: Apr 2020						
ELECTRIC	102,899.00 kWh	351,091 KBtu	1.241 KBtu/SqFt	\$14,667.89	\$0.143 /kWh	\$0.052 /SqFt
NATURALGAS	617.00 CCF	63,551 KBtu	0.225 KBtu/SqFt	\$506.59	\$0.821 /CCF	\$0.002 /SqFt
SEWER	450.00 CCF			\$1,671.68	\$3.715 /CCF	\$0.006 /SqFt
WATER	959.00 CCF			\$2,828.49	\$2.949 /CCF	\$0.010 /SqFt
Totals:		414,642 KBtu	1.466 KBtu/SqFt	\$19,674.65		

7/7/2020 8:33:45PM Page 13 of 106

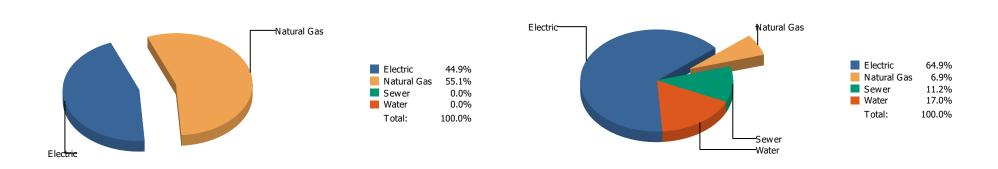




Commodity	Common Use	Energy Use	Energy Use / Area	Total Cost	Cost / Unit	Cost / Area
Place: [BRADLEY] BRADLEY	158 [BUILDING]					
Area: 59,142 SqFt						
Billing Period: Apr 2020						
ELECTRIC	10,800.00 kWh	36,850 KBtu	0.623 KBtu/SqFt	\$1,802.04	\$0.167 /kWh	\$0.030 /SqFt
NATURALGAS	110.00 CCF	11,330 KBtu	0.192 KBtu/SqFt	\$187.09	\$1.701 /CCF	\$0.003 /SqFt
SEWER	74.00 CCF			\$519.95	\$7.026 /CCF	\$0.009 /SqFt
WATER	9.00 CCF			\$386.01	\$42.890 /CCF	\$0.007 /SqFt
Totals:		48,180 KBtu	0.815 KBtu/SqFt	\$2,895.09		

7/7/2020 8:33:45PM Page 14 of 106

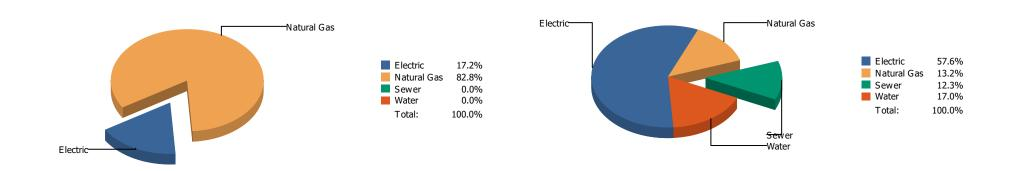




Commodity	Common Use	Energy Use	Energy Use / Area	Total Cost	Cost / Unit	Cost / Area
Place: [BROWN] BROWN M	IDDLE SCHOOL 056 [BUILDIN	IG]				
Area: 173,263 SqFt						
Billing Period: Apr 2020						
ELECTRIC	52,400.00 kWh	178,789 KBtu	1.032 KBtu/SqFt	\$7,986.03	\$0.152 /kWh	\$0.046 /SqFt
NATURALGAS	2,128.00 CCF	219,184 KBtu	1.265 KBtu/SqFt	\$847.98	\$0.398 /CCF	\$0.005 /SqFt
SEWER	473.00 CCF			\$1,381.79	\$2.921 /CCF	\$0.008 /SqFt
WATER	709.00 CCF			\$2,090.50	\$2.949 /CCF	\$0.012 /SqFt
Totals:		397,973 KBtu	2.297 KBtu/SqFt	\$12,306.30		

7/7/2020 8:33:45PM Page 15 of 106

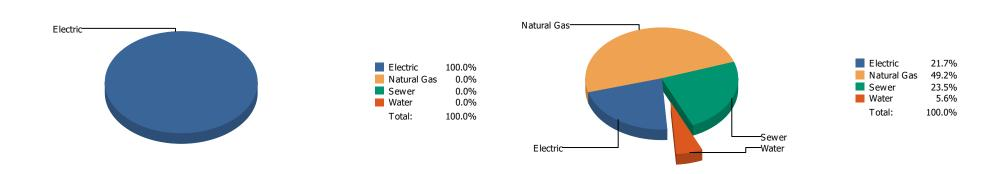




Commodity	Common Use	Energy Use	Energy Use / Area	Total Cost	Cost / Unit	Cost / Area
Place: [BURGES] BURGES	004 [BUILDING]					
Area: 241,219 SqFt						
Billing Period: Apr 2020						
ELECTRIC	14,659.00 kWh	50,017 KBtu	0.207 KBtu/SqFt	\$5,303.42	\$0.362 /kWh	\$0.022 /SqFt
NATURALGAS	2,342.00 CCF	241,226 KBtu	1.000 KBtu/SqFt	\$1,213.56	\$0.518 /CCF	\$0.005 /SqFt
SEWER	248.00 CCF			\$1,129.59	\$4.555 /CCF	\$0.005 /SqFt
WATER	207.00 CCF			\$1,565.02	\$7.560 /CCF	\$0.006 /SqFt
Totals:		291,243 KBtu	1.207 KBtu/SqFt	\$9,211.59		

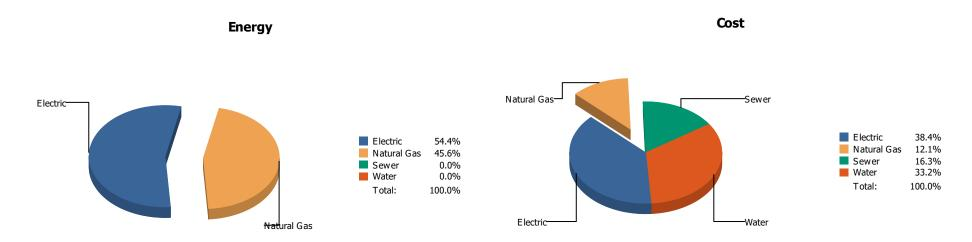
7/7/2020 8:33:45PM Page 16 of 106





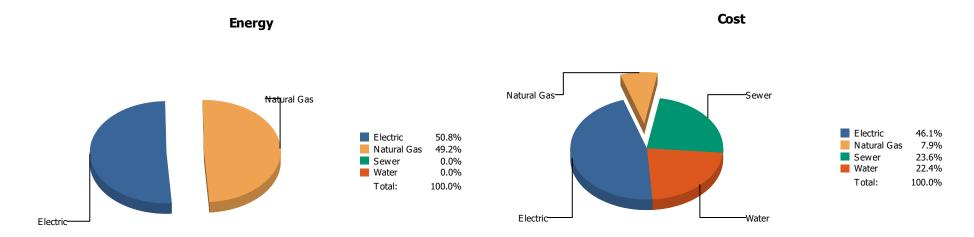
Commodity	Common Use	Energy Use	Energy Use / Area	Total Cost	Cost / Unit	Cost / Area
Place: [BURLESON] BURLE	SON 107 [BUILDIN	[G]				
Area: 73,772 SqFt						
Billing Period: Apr 2020						
ELECTRIC	1,539.00 kWh	5,251 KBtu	0.071 KBtu/SqFt	\$195.74	\$0.127 /kWh	\$0.003 /SqFt
NATURALGAS	0.00 CCF	0 KBtu	0.000 KBtu/SqFt	\$443.97	\$0.000 /CCF	\$0.006 /SqFt
SEWER	0.00 CCF			\$211.54	\$0.000 /CCF	\$0.003 /SqFt
WATER	0.00 CCF			\$50.34	\$0.000 /CCF	\$0.001 /SqFt
Totals:		5,251 KBtu	0.071 KBtu/SqFt	\$901.59		

7/7/2020 8:33:45PM Page 17 of 106



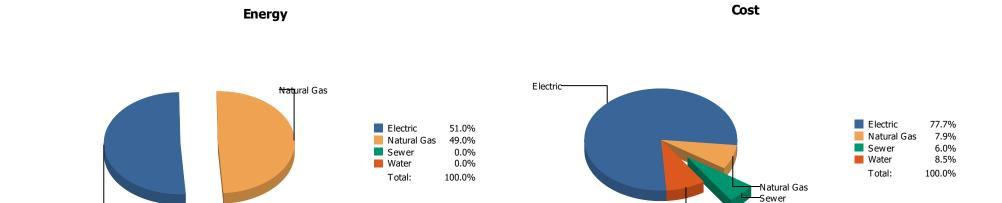
Commodity	Common Use	Energy Use	Energy Use / Area	Total Cost	Cost / Unit	Cost / Area
Place: [BURNET] BURNET	108 [BUILDING]					
Area: 50,520 SqFt						
Billing Period: Apr 2020						
ELECTRIC	3,708.00 kWh	12,652 KBtu	0.250 KBtu/SqFt	\$1,057.16	\$0.285 /kWh	\$0.021 /SqFt
NATURALGAS	103.00 CCF	10,609 KBtu	0.210 KBtu/SqFt	\$332.71	\$3.230 /CCF	\$0.007 /SqFt
SEWER	109.00 CCF			\$446.98	\$4.101 /CCF	\$0.009 /SqFt
WATER	189.00 CCF			\$912.93	\$4.830 /CCF	\$0.018 /SqFt
Totals:		23,261 KBtu	0.460 KBtu/SqFt	\$2,749.78		

7/7/2020 8:33:45PM Page 18 of 106



Commodity	Common Use	Energy Use	Energy Use / Area	Total Cost	Cost / Unit	Cost / Area
Place: [CANYON-HILLS]	CANYON HILLS	043 [BUILDING]				
Area: 133,149 SqFt						
Billing Period: Apr 2020						
ELECTRIC	11,920.00 kWh	40,671 KBtu	0.305 KBtu/SqFt	\$2,536.39	\$0.213 /kWh	\$0.019 /SqFt
NATURALGAS	383.00 CCF	39,449 KBtu	0.296 KBtu/SqFt	\$432.07	\$1.128 /CCF	\$0.003 /SqFt
SEWER	269.00 CCF			\$1,301.26	\$4.837 /CCF	\$0.010 /SqFt
WATER	317.00 CCF			\$1,232.72	\$3.889 /CCF	\$0.009 /SqFt
Totals:		80,120 KBtu	0.602 KBtu/SqFt	\$5,502.44		

7/7/2020 8:33:45PM Page 19 of 106

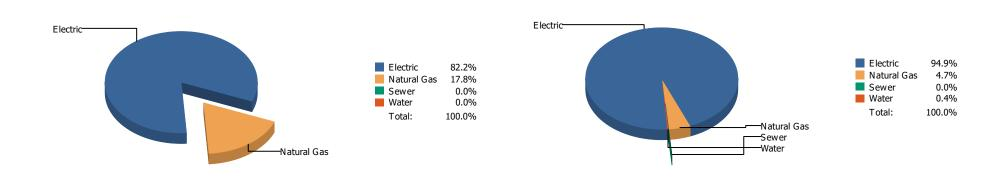


Electric-

Commodity	Common Use	Energy Use	Energy Use / Area	Total Cost	Cost / Unit	Cost / Area
Place: [CAREER] CAREER A	ND TECHNOLOGY [BUILDING]					
Area: 146,485 SqFt						
Billing Period: Apr 2020						
ELECTRIC	58,095.00 kWh	198,220 KBtu	1.353 KBtu/SqFt	\$7,651.60	\$0.132 /kWh	\$0.052 /SqFt
NATURALGAS	1,852.00 CCF	190,756 KBtu	1.302 KBtu/SqFt	\$777.38	\$0.420 /CCF	\$0.005 /SqFt
SEWER	125.00 CCF			\$587.86	\$4.703 /CCF	\$0.004 /SqFt
WATER	206.00 CCF			\$834.44	\$4.051 /CCF	\$0.006 /SqFt
Totals:		388,976 KBtu	2.655 KBtu/SqFt	\$9,851.28		

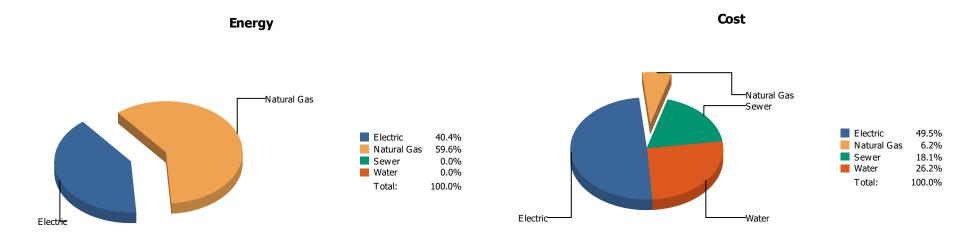
7/7/2020 8:33:45PM Page 20 of 106





Commodity	Common Use	Energy Use	Energy Use / Area	Total Cost	Cost / Unit	Cost / Area
Place: [CHAPIN] CHAPIN	012 [BUILDING]					
Area: 273,727 SqFt						
Billing Period: Apr 2020						
ELECTRIC	127,082.00 kWh	433,604 KBtu	1.584 KBtu/SqFt	\$19,739.78	\$0.155 /kWh	\$0.072 /SqFt
NATURALGAS	911.00 CCF	93,833 KBtu	0.343 KBtu/SqFt	\$982.97	\$1.079 /CCF	\$0.004 /SqFt
SEWER	0.00 CCF			\$4.27	\$0.000 /CCF	\$0.000 /SqFt
WATER	1.00 CCF			\$77.61	\$77.610 /CCF	\$0.000 /SqFt
Totals:		527,437 KBtu	1.927 KBtu/SqFt	\$20,804.63		

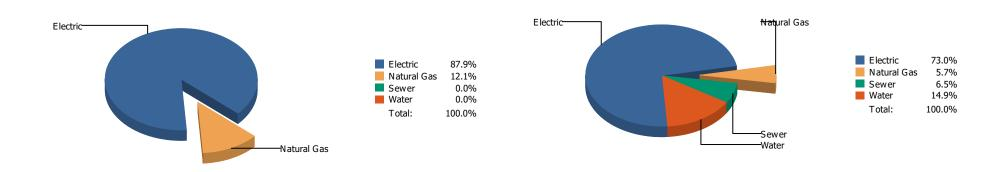
7/7/2020 8:33:45PM Page 21 of 106



Commodity	Common Use	Energy Use	Energy Use / Area	Total Cost	Cost / Unit	Cost / Area
Place: [CHARLES] H.E. CHA	RLES 045 [BUILDING]					
Area: 107,867 SqFt						
Billing Period: Apr 2020						
ELECTRIC	17,600.00 kWh	60,051 KBtu	0.557 KBtu/SqFt	\$4,743.07	\$0.269 /kWh	\$0.044 /SqFt
NATURALGAS	861.00 CCF	88,683 KBtu	0.822 KBtu/SqFt	\$594.36	\$0.690 /CCF	\$0.005 /SqFt
SEWER	638.00 CCF			\$1,738.19	\$2.724 /CCF	\$0.016 /SqFt
WATER	898.00 CCF			\$2,510.86	\$2.796 /CCF	\$0.023 /SqFt
Totals:		148,734 KBtu	1.379 KBtu/SqFt	\$9,586.48		

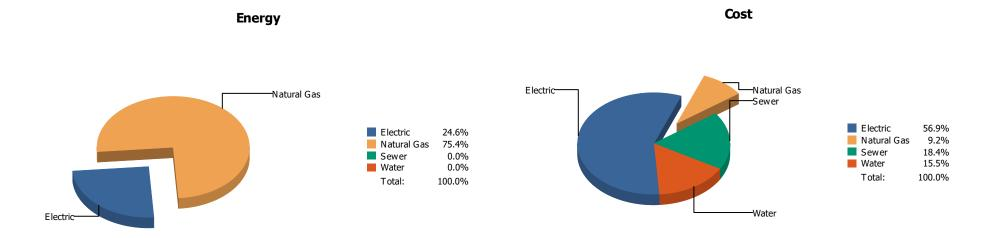
7/7/2020 8:33:45PM Page 22 of 106





Commodity	Common Use	Energy Use	Energy Use / Area	Total Cost	Cost / Unit	Cost / Area
Place: [CIELO-VISTA] CIEL	O VISTA 151 [BUILDI	NG]				
Area: 66,034 SqFt						
Billing Period: Apr 2020						
ELECTRIC	17,700.00 kWh	60,392 KBtu	0.915 KBtu/SqFt	\$4,178.85	\$0.236 /kWh	\$0.063 /SqFt
NATURALGAS	81.00 CCF	8,343 KBtu	0.126 KBtu/SqFt	\$323.95	\$3.999 /CCF	\$0.005 /SqFt
SEWER	64.00 CCF			\$372.04	\$5.813 /CCF	\$0.006 /SqFt
WATER	165.00 CCF			\$851.47	\$5.160 /CCF	\$0.013 /SqFt
Totals:		68,735 KBtu	1.041 KBtu/SqFt	\$5,726.31		

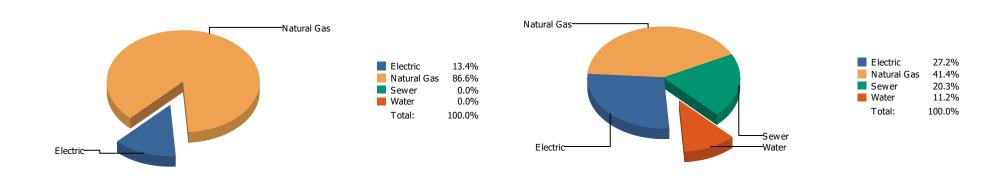
7/7/2020 8:33:45PM Page 23 of 106



Commodity	Common Use	Energy Use	Energy Use / Area	Total Cost	Cost / Unit	Cost / Area
Place: [CLARDY] CLARDY	109 [BUILDING]					
Area: 70,700 SqFt						
Billing Period: Apr 2020						
ELECTRIC	1,658.00 kWh	5,657 KBtu	0.080 KBtu/SqFt	\$2,181.46	\$1.316 /kWh	\$0.031 /SqFt
NATURALGAS	168.00 CCF	17,304 KBtu	0.245 KBtu/SqFt	\$354.00	\$2.107 /CCF	\$0.005 /SqFt
SEWER	169.00 CCF			\$704.61	\$4.169 /CCF	\$0.010 /SqFt
WATER	142.00 CCF			\$594.60	\$4.187 /CCF	\$0.008 /SqFt
Totals:		22,961 KBtu	0.325 KBtu/SqFt	\$3,834.67		

7/7/2020 8:33:45PM Page 24 of 106

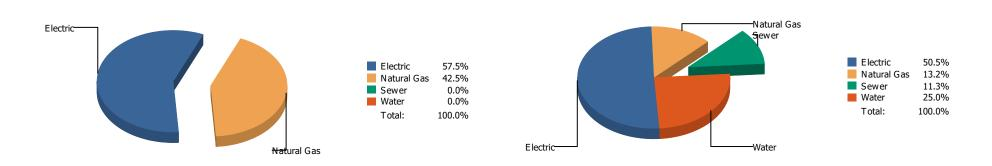




Commodity	Common Use	Energy Use	Energy Use / Area	Total Cost	Cost / Unit	Cost / Area
Place: [CLENDENIN] C	CLENDENIN 149 [BU	ILDING]				
Area: 62,721 SqFt						
Billing Period: Apr 2020						
ELECTRIC	1,007.00 kWh	3,436 KBtu	0.055 KBtu/SqFt	\$147.81	\$0.147 /kWh	\$0.002 /SqFt
NATURALGAS	216.00 CCF	22,248 KBtu	0.355 KBtu/SqFt	\$224.78	\$1.041 /CCF	\$0.004 /SqFt
SEWER	2.00 CCF			\$110.09	\$55.045 /CCF	\$0.002 /SqFt
WATER	0.00 CCF			\$60.87	\$0.000 /CCF	\$0.001 /SqFt
Totals:		25,684 KBtu	0.409 KBtu/SqFt	\$543.55		

7/7/2020 8:33:45PM Page 25 of 106

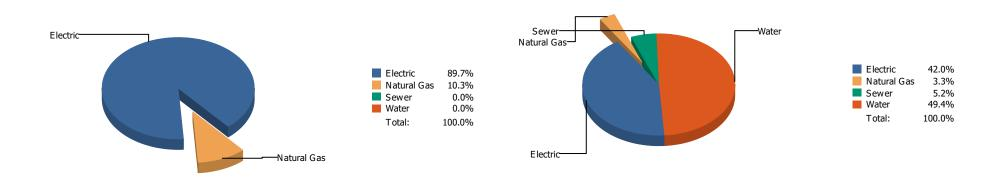




Commodity	Common Use	Energy Use	Energy Use / Area	Total Cost	Cost / Unit	Cost / Area
Place: [COLDWELL] COLDW	ELL 110 [BUILDIN	NG]				
Area: 67,310 SqFt						
Billing Period: Apr 2020						
ELECTRIC	10,444.00 kWh	35,635 KBtu	0.529 KBtu/SqFt	\$2,042.99	\$0.196 /kWh	\$0.030 /SqFt
NATURALGAS	256.00 CCF	26,368 KBtu	0.392 KBtu/SqFt	\$535.06	\$2.090 /CCF	\$0.008 /SqFt
SEWER	74.00 CCF			\$455.44	\$6.155 /CCF	\$0.007 /SqFt
WATER	125.00 CCF			\$1,013.13	\$8.105 /CCF	\$0.015 /SqFt
Totals:		62,003 KBtu	0.921 KBtu/SqFt	\$4,046.62		

7/7/2020 8:33:45PM Page 26 of 106

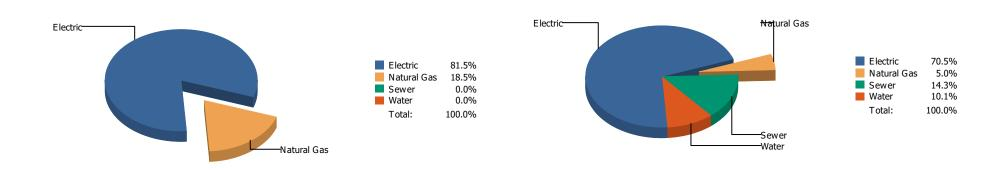




Commodity	Common Use	Energy Use	Energy Use / Area	Total Cost	Cost / Unit	Cost / Area
Place: [COLLINS] COLLINS	142 [BUILDING]					
Area: 81,245 SqFt						
Billing Period: Apr 2020						
ELECTRIC	23,407.00 kWh	79,865 KBtu	0.983 KBtu/SqFt	\$4,114.76	\$0.176 /kWh	\$0.051 /SqFt
NATURALGAS	89.00 CCF	9,167 KBtu	0.113 KBtu/SqFt	\$327.59	\$3.681 /CCF	\$0.004 /SqFt
SEWER	126.00 CCF			\$505.96	\$4.016 /CCF	\$0.006 /SqFt
WATER	577.00 CCF			\$4,839.40	\$8.387 /CCF	\$0.060 /SqFt
Totals:		89,032 KBtu	1.096 KBtu/SqFt	\$9,787.71		

7/7/2020 8:33:45PM Page 27 of 106

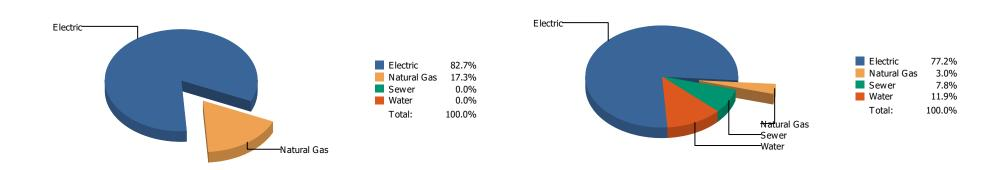




Commodity	Common Use	Energy Use	Energy Use / Area	Total Cost	Cost / Unit	Cost / Area
Place: [COOLEY] COOLEY	111 [BUILDING]					
Area: 95,590 SqFt						
Billing Period: Apr 2020						
ELECTRIC	35,800.00 kWh	122,150 KBtu	1.278 KBtu/SqFt	\$5,436.16	\$0.152 /kWh	\$0.057 /SqFt
NATURALGAS	270.00 CCF	27,810 KBtu	0.291 KBtu/SqFt	\$389.22	\$1.442 /CCF	\$0.004 /SqFt
SEWER	204.00 CCF			\$1,103.89	\$5.411 /CCF	\$0.011 /SqFt
WATER	126.00 CCF			\$779.03	\$6.183 /CCF	\$0.008 /SqFt
Totals:		149,960 KBtu	1.569 KBtu/SqFt	\$7,708.30		

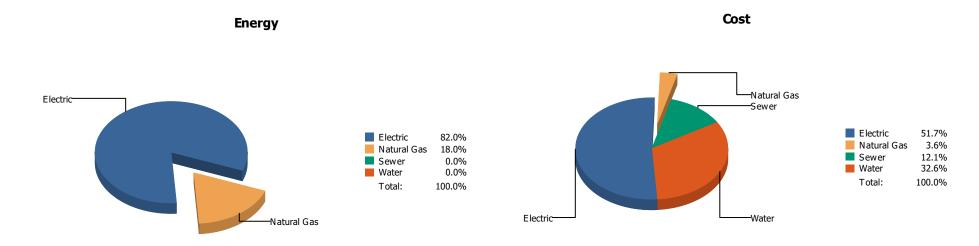
7/7/2020 8:33:45PM Page 28 of 106





Commodity	Common Use	Energy Use	Energy Use / Area	Total Cost	Cost / Unit	Cost / Area
Place: [CORONADO] CORO	NADO 005 [BUILDI	NG]				
Area: 406,757 SqFt						
Billing Period: Apr 2020						
ELECTRIC	95,419.00 kWh	325,570 KBtu	0.800 KBtu/SqFt	\$17,208.38	\$0.180 /kWh	\$0.042 /SqFt
NATURALGAS	661.00 CCF	68,083 KBtu	0.167 KBtu/SqFt	\$679.70	\$1.028 /CCF	\$0.002 /SqFt
SEWER	571.00 CCF			\$1,750.75	\$3.066 /CCF	\$0.004 /SqFt
WATER	1,017.00 CCF			\$2,664.77	\$2.620 /CCF	\$0.006 /SqFt
Totals:		393,653 KBtu	0.968 KBtu/SqFt	\$22,303.60		

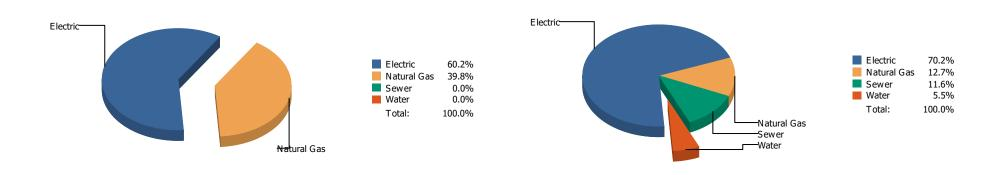
7/7/2020 8:33:45PM Page 29 of 106



Commodity	Common Use	Energy Use	Energy Use / Area	Total Cost	Cost / Unit	Cost / Area
Place: [CROCKETT_1] CRO	CKETT 112 [BUILDI	NG]				
Area: 92,585 SqFt						
Billing Period: Apr 2020						
ELECTRIC	15,390.00 kWh	52,511 KBtu	0.567 KBtu/SqFt	\$2,674.70	\$0.174 /kWh	\$0.029 /SqFt
NATURALGAS	112.00 CCF	11,536 KBtu	0.125 KBtu/SqFt	\$187.80	\$1.677 /CCF	\$0.002 /SqFt
SEWER	144.00 CCF			\$628.35	\$4.364 /CCF	\$0.007 /SqFt
WATER	288.00 CCF			\$1,685.56	\$5.853 /CCF	\$0.018 /SqFt
Totals:		64,047 KBtu	0.692 KBtu/SqFt	\$5,176.41		

7/7/2020 8:33:45PM Page 30 of 106

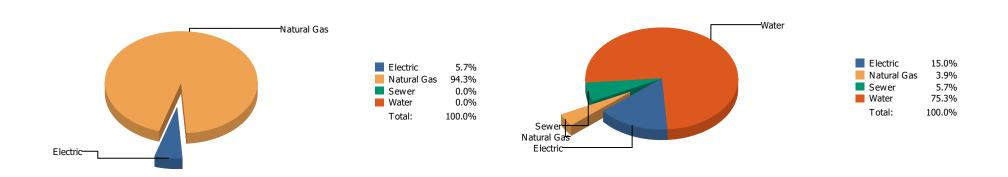




Commodity	Common Use	Energy Use	Energy Use / Area	Total Cost	Cost / Unit	Cost / Area
Place: [CROSBY] CROSBY	113 [BUILDING]					
Area: 83,100 SqFt						
Billing Period: Apr 2020						
ELECTRIC	11,632.00 kWh	39,688 KBtu	0.478 KBtu/SqFt	\$2,142.01	\$0.184 /kWh	\$0.026 /SqFt
NATURALGAS	255.00 CCF	26,265 KBtu	0.316 KBtu/SqFt	\$386.64	\$1.516 /CCF	\$0.005 /SqFt
SEWER	66.00 CCF			\$354.10	\$5.365 /CCF	\$0.004 /SqFt
WATER	10.00 CCF			\$168.97	\$16.897 /CCF	\$0.002 /SqFt
Totals:		65,953 KBtu	0.794 KBtu/SqFt	\$3,051.72		

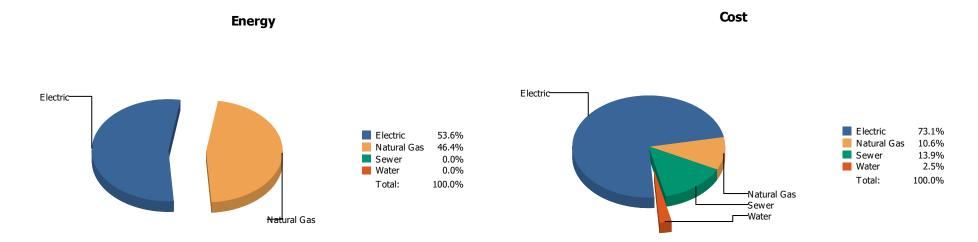
7/7/2020 8:33:45PM Page 31 of 106





Commodity	Common Use	Energy Use	Energy Use / Area	Total Cost	Cost / Unit	Cost / Area
Place: [DOUGLASS] DOUGL	ASS 114 [BUILDIN	IG]				
Area: 86,903 SqFt						
Billing Period: Apr 2020						
ELECTRIC	519.00 kWh	1,771 KBtu	0.020 KBtu/SqFt	\$1,509.64	\$2.909 /kWh	\$0.017 /SqFt
NATURALGAS	282.00 CCF	29,046 KBtu	0.334 KBtu/SqFt	\$393.38	\$1.395 /CCF	\$0.005 /SqFt
SEWER	132.00 CCF			\$576.80	\$4.370 /CCF	\$0.006 /SqFt
WATER	1,023.00 CCF			\$7,568.29	\$7.398 /CCF	\$0.087 /SqFt
Totals:		30,817 KBtu	0.355 KBtu/SqFt	\$10,048.11		

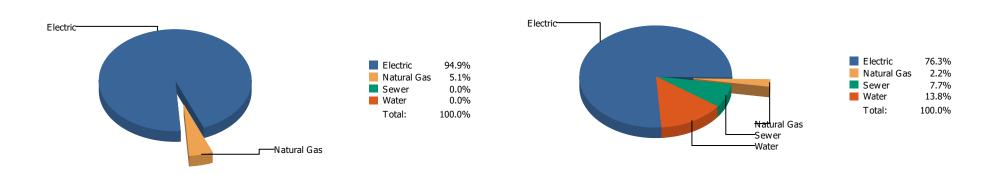
7/7/2020 8:33:45PM Page 32 of 106



Commodity	Common Use	Energy Use	Energy Use / Area	Total Cost	Cost / Unit	Cost / Area
Place: [DOWELL] DOWELL	115 [BUILDING]					
Area: 55,801 SqFt						
Billing Period: Apr 2020						
ELECTRIC	4,943.00 kWh	16,866 KBtu	0.302 KBtu/SqFt	\$1,372.71	\$0.278 /kWh	\$0.025 /SqFt
NATURALGAS	142.00 CCF	14,626 KBtu	0.262 KBtu/SqFt	\$198.41	\$1.397 /CCF	\$0.004 /SqFt
SEWER	82.00 CCF			\$261.18	\$3.185 /CCF	\$0.005 /SqFt
WATER	0.00 CCF			\$46.09	\$0.000 /CCF	\$0.001 /SqFt
Totals:		31,492 KBtu	0.564 KBtu/SqFt	\$1,878.39		

7/7/2020 8:33:45PM Page 33 of 106

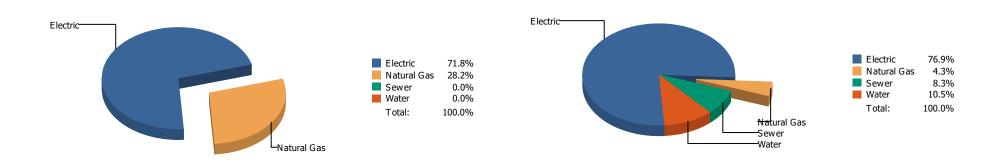




Commodity	Common Use	Energy Use	Energy Use / Area	Total Cost	Cost / Unit	Cost / Area
Place: [DRHORNEDOMIDDLI	ESCHOOL_1] DR. HORNEDO MIC	DLE SCHOOL 058 [B	UILDING]			
Area: 184,871 SqFt						
Billing Period: Apr 2020						
ELECTRIC	58,600.00 kWh	199,943 KBtu	1.082 KBtu/SqFt	\$6,284.13	\$0.107 /kWh	\$0.034 /SqFt
NATURALGAS	104.00 CCF	10,712 KBtu	0.058 KBtu/SqFt	\$184.95	\$1.778 /CCF	\$0.001 /SqFt
SEWER	128.00 CCF			\$636.59	\$4.973 /CCF	\$0.003 /SqFt
WATER	159.00 CCF			\$1,133.21	\$7.127 /CCF	\$0.006 /SqFt
Totals:		210,655 KBtu	1.139 KBtu/SqFt	\$8,238.88		

7/7/2020 8:33:45PM Page 34 of 106

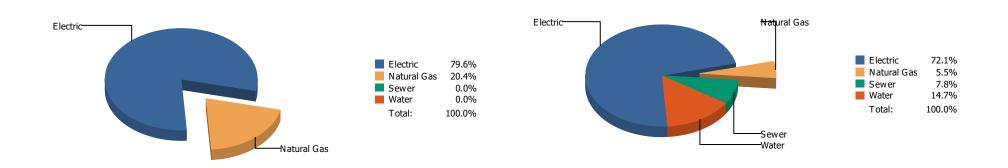




Commodity	Common Use	Energy Use	Energy Use / Area	Total Cost	Cost / Unit	Cost / Area
Place: [ED-CENTER] ED CE	ENTER 919 [BUILD	ING]				
Area: 220,243 SqFt						
Billing Period: Apr 2020						
ELECTRIC	133,279.00 kWh	454,748 KBtu	2.065 KBtu/SqFt	\$15,433.90	\$0.116 /kWh	\$0.070 /SqFt
NATURALGAS	1,735.00 CCF	178,705 KBtu	0.811 KBtu/SqFt	\$868.66	\$0.501 /CCF	\$0.004 /SqFt
SEWER	357.00 CCF			\$1,660.63	\$4.652 /CCF	\$0.007 /SqFt
WATER	452.00 CCF			\$2,100.03	\$4.646 /CCF	\$0.009 /SqFt
Totals:		633,453 KBtu	2.876 KBtu/SqFt	\$20,063.22		

7/7/2020 8:33:45PM Page 35 of 106

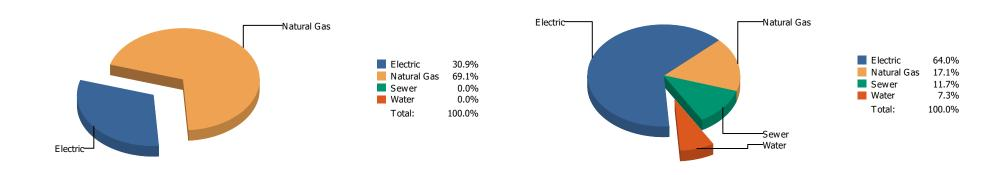




Commodity	Common Use	Energy Use	Energy Use / Area	Total Cost	Cost / Unit	Cost / Area
Place: [EL-PASO-HIGH] E	L PASO HIGH 006	[BUILDING]				
Area: 236,062 SqFt						
Billing Period: Apr 2020						
ELECTRIC	69,793.00 kWh	238,134 KBtu	1.009 KBtu/SqFt	\$14,428.20	\$0.207 /kWh	\$0.061 /SqFt
NATURALGAS	591.00 CCF	60,873 KBtu	0.258 KBtu/SqFt	\$1,097.95	\$1.858 /CCF	\$0.004 /SqFt
SEWER	395.00 CCF			\$1,552.88	\$3.931 /CCF	\$0.006 /SqFt
WATER	455.00 CCF			\$2,935.54	\$6.452 /CCF	\$0.012 /SqFt
Totals:		299,007 KBtu	1.267 KBtu/SqFt	\$20,014.57		

7/7/2020 8:33:45PM Page 36 of 106

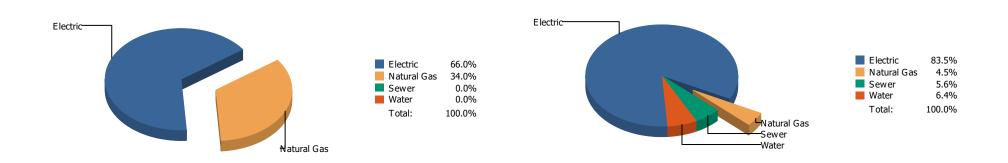




Commodity	Common Use	Energy Use	Energy Use / Area	Total Cost	Cost / Unit	Cost / Area
Place: [FANNIN] FANNIN	116 [BUILDING]					
Area: 73,291 SqFt						
Billing Period: Apr 2020						
ELECTRIC	13,646.00 kWh	46,560 KBtu	0.635 KBtu/SqFt	\$2,971.05	\$0.218 /kWh	\$0.040 /SqFt
NATURALGAS	1,013.00 CCF	104,339 KBtu	1.424 KBtu/SqFt	\$793.07	\$0.783 /CCF	\$0.011 /SqFt
SEWER	95.00 CCF			\$544.77	\$5.734 /CCF	\$0.007 /SqFt
WATER	11.00 CCF			\$337.00	\$30.636 /CCF	\$0.004 /SqFt
Totals:		150,899 KBtu	2.059 KBtu/SqFt	\$4,645.89		

7/7/2020 8:33:45PM Page 37 of 106

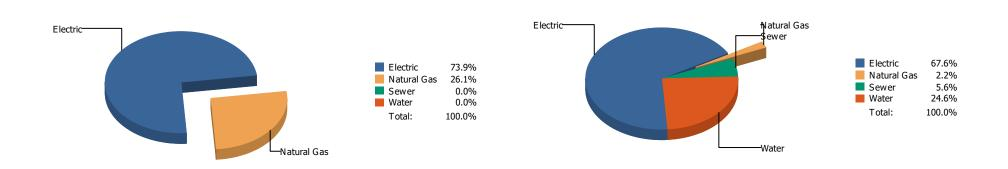




Commodity	Common Use	Energy Use	Energy Use / Area	Total Cost	Cost / Unit	Cost / Area
Place: [FRANKLIN] FRANKL	IN HIGH SCHOOL	010 [BUILDING]				
Area: 329,377 SqFt						
Billing Period: Apr 2020						
ELECTRIC	82,048.00 kWh	279,948 KBtu	0.850 KBtu/SqFt	\$14,177.82	\$0.173 /kWh	\$0.043 /SqFt
NATURALGAS	1,400.00 CCF	144,200 KBtu	0.438 KBtu/SqFt	\$762.09	\$0.544 /CCF	\$0.002 /SqFt
SEWER	272.00 CCF			\$947.63	\$3.484 /CCF	\$0.003 /SqFt
WATER	280.00 CCF			\$1,082.35	\$3.866 /CCF	\$0.003 /SqFt
Totals:		424,148 KBtu	1.288 KBtu/SqFt	\$16,969.89		

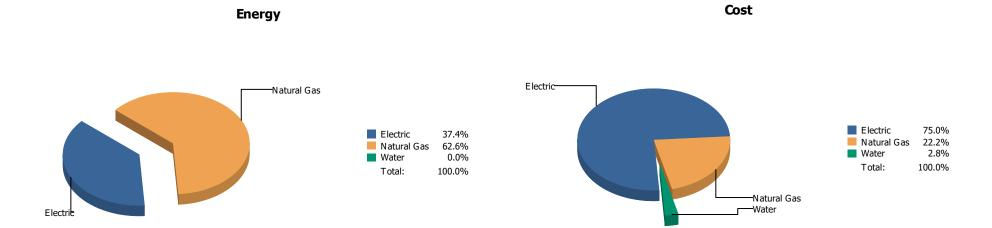
7/7/2020 8:33:45PM Page 38 of 106





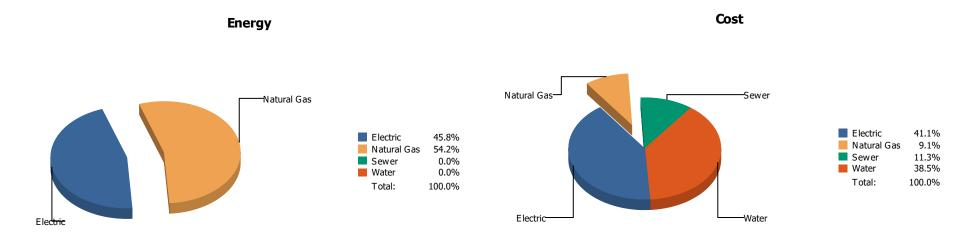
Commodity	Common Use	Energy Use	Energy Use / Area	Total Cost	Cost / Unit	Cost / Area			
Place: [FRANKLIN9THGRADI	Place: [FRANKLIN9THGRADECENTER_2] FRANKLIN 9TH GRADE CENTER 053 [BUILDING]								
Area: 193,158 SqFt									
Billing Period: Apr 2020									
ELECTRIC	44,000.00 kWh	150,128 KBtu	0.777 KBtu/SqFt	\$10,373.97	\$0.236 /kWh	\$0.054 /SqFt			
NATURALGAS	514.00 CCF	52,942 KBtu	0.274 KBtu/SqFt	\$330.42	\$0.643 /CCF	\$0.002 /SqFt			
SEWER	234.00 CCF			\$865.55	\$3.699 /CCF	\$0.004 /SqFt			
WATER	1,675.00 CCF			\$3,765.52	\$2.248 /CCF	\$0.019 /SqFt			
Totals:		203,070 KBtu	1.051 KBtu/SqFt	\$15,335.46					

7/7/2020 8:33:45PM Page 39 of 106



Commodity	Common Use	Energy Use	Energy Use / Area	Total Cost	Cost / Unit	Cost / Area
Place: [GAMBLE] JAMES	GAMBLE WAREHOUSE [BUILD	ING]				
Area: 53,241 SqFt						
Billing Period: Apr 2020						
ELECTRIC	17,000.00 kWh	58,004 KBtu	1.089 KBtu/SqFt	\$1,600.28	\$0.094 /kWh	\$0.030 /SqFt
NATURALGAS	941.00 CCF	96,923 KBtu	1.820 KBtu/SqFt	\$473.07	\$0.503 /CCF	\$0.009 /SqFt
WATER	0.00 CCF			\$59.49	\$0.000 /CCF	\$0.001 /SqFt
Totals:		154,927 KBtu	2.910 KBtu/SqFt	\$2,132.84		

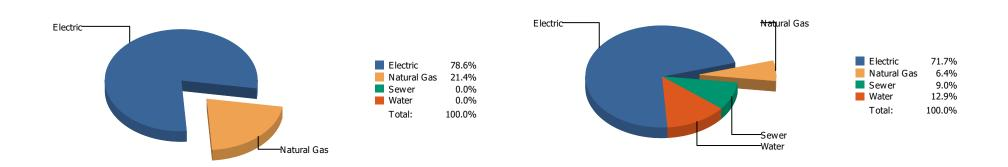
7/7/2020 8:33:45PM Page 40 of 106



Commodity	Common Use	Energy Use	Energy Use / Area	Total Cost	Cost / Unit	Cost / Area
Place: [GREEN] GREEN EL	EMENTARY SCHOOL	162 [BUILDING]				
Area: 88,156 SqFt						
Billing Period: Apr 2020						
ELECTRIC	18,900.00 kWh	64,487 KBtu	0.732 KBtu/SqFt	\$2,488.74	\$0.132 /kWh	\$0.028 /SqFt
NATURALGAS	740.00 CCF	76,220 KBtu	0.865 KBtu/SqFt	\$554.53	\$0.749 /CCF	\$0.006 /SqFt
SEWER	100.00 CCF			\$681.88	\$6.819 /CCF	\$0.008 /SqFt
WATER	385.00 CCF			\$2,335.78	\$6.067 /CCF	\$0.026 /SqFt
Totals:		140,707 KBtu	1.596 KBtu/SqFt	\$6,060.93		

7/7/2020 8:33:45PM Page 41 of 106

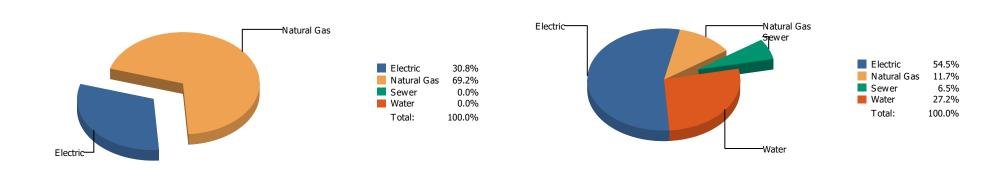




Commodity	Common Use	Energy Use	Energy Use / Area	Total Cost	Cost / Unit	Cost / Area
Place: [GUERRERO]	ROSA GUERRERO ELEMENTARY	163 [BUILDING]				
Area: 88,641 SqFt						
Billing Period: Apr 20	20					
ELECTRIC	27,960.00 kWh	95,400 KBtu	1.076 KBtu/SqFt	\$4,314.18	\$0.154 /kWh	\$0.049 /SqFt
NATURALGAS	252.00 CCF	25,956 KBtu	0.293 KBtu/SqFt	\$383.13	\$1.520 /CCF	\$0.004 /SqFt
SEWER	93.00 CCF			\$540.45	\$5.811 /CCF	\$0.006 /SqFt
WATER	249.00 CCF			\$776.93	\$3.120 /CCF	\$0.009 /SqFt
Totals:		121,356 KBtu	1.369 KBtu/SqFt	\$6,014.69		

7/7/2020 8:33:45PM Page 42 of 106

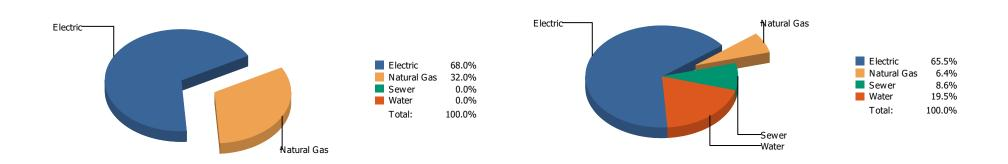




Commodity	Common Use	Energy Use	Energy Use / Area	Total Cost	Cost / Unit	Cost / Area
Place: [GUILLEN] GUILLEN	044 [BUILDING]					
Area: 223,773 SqFt						
Billing Period: Apr 2020						
ELECTRIC	42,545.00 kWh	145,164 KBtu	0.649 KBtu/SqFt	\$6,220.97	\$0.146 /kWh	\$0.028 /SqFt
NATURALGAS	3,169.00 CCF	326,407 KBtu	1.459 KBtu/SqFt	\$1,339.18	\$0.423 /CCF	\$0.006 /SqFt
SEWER	187.00 CCF			\$743.49	\$3.976 /CCF	\$0.003 /SqFt
WATER	822.00 CCF			\$3,107.49	\$3.780 /CCF	\$0.014 /SqFt
Totals:		471,571 KBtu	2.107 KBtu/SqFt	\$11,411.13		

7/7/2020 8:33:45PM Page 43 of 106

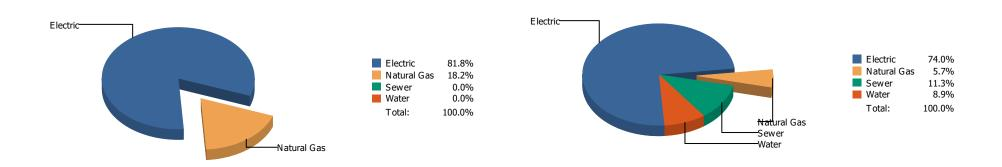




Commodity	Common Use	Energy Use	Energy Use / Area	Total Cost	Cost / Unit	Cost / Area
Place: [HART] HART	118 [BUILDING]					
Area: 63,357 SqFt						
Billing Period: Apr 2020						
ELECTRIC	27,720.00 kWh	94,581 KBtu	1.493 KBtu/SqFt	\$3,050.64	\$0.110 /kWh	\$0.048 /SqFt
NATURALGAS	432.00 CCF	44,496 KBtu	0.702 KBtu/SqFt	\$297.33	\$0.688 /CCF	\$0.005 /SqFt
SEWER	77.00 CCF			\$400.12	\$5.196 /CCF	\$0.006 /SqFt
WATER	101.00 CCF			\$907.74	\$8.988 /CCF	\$0.014 /SqFt
Totals:		139,077 KBtu	2.195 KBtu/SqFt	\$4,655.83		

7/7/2020 8:33:45PM Page 44 of 106

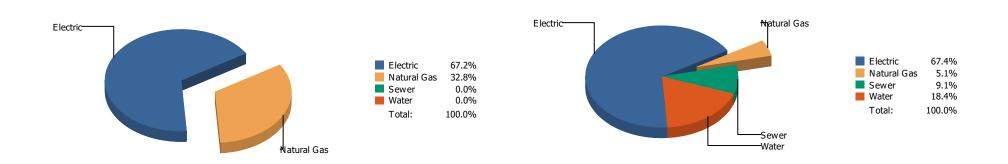




Commodity	Common Use	Energy Use	Energy Use / Area	Total Cost	Cost / Unit	Cost / Area
Place: [HAWKINS] HAWKIN	S 119 [BUILDING]					
Area: 57,207 SqFt						
Billing Period: Apr 2020						
ELECTRIC	19,745.00 kWh	67,370 KBtu	1.178 KBtu/SqFt	\$2,567.56	\$0.130 /kWh	\$0.045 /SqFt
NATURALGAS	146.00 CCF	15,038 KBtu	0.263 KBtu/SqFt	\$198.42	\$1.359 /CCF	\$0.003 /SqFt
SEWER	84.00 CCF			\$392.98	\$4.678 /CCF	\$0.007 /SqFt
WATER	60.00 CCF			\$309.29	\$5.155 /CCF	\$0.005 /SqFt
Totals:		82,408 KBtu	1.441 KBtu/SqFt	\$3,468.25		

7/7/2020 8:33:45PM Page 45 of 106

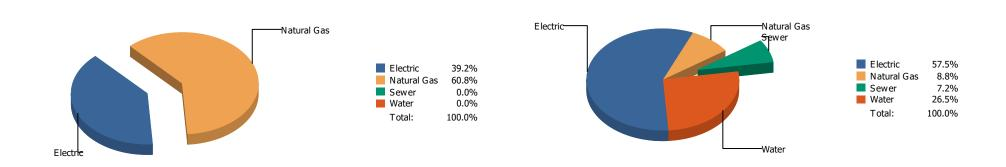




Commodity	Common Use	Energy Use	Energy Use / Area	Total Cost	Cost / Unit	Cost / Area
Place: [HENDERSO] HENDE	RSON 041 [BUILDI	NG]				
Area: 145,254 SqFt						
Billing Period: Apr 2020						
ELECTRIC	19,649.00 kWh	67,042 KBtu	0.462 KBtu/SqFt	\$3,427.15	\$0.174 /kWh	\$0.024 /SqFt
NATURALGAS	317.00 CCF	32,651 KBtu	0.225 KBtu/SqFt	\$257.47	\$0.812 /CCF	\$0.002 /SqFt
SEWER	166.00 CCF			\$464.33	\$2.797 /CCF	\$0.003 /SqFt
WATER	204.00 CCF			\$936.33	\$4.590 /CCF	\$0.006 /SqFt
Totals:		99,693 KBtu	0.686 KBtu/SqFt	\$5,085.28		

7/7/2020 8:33:45PM Page 46 of 106






Commodity	Common Use	Energy Use	Energy Use / Area	Total Cost	Cost / Unit	Cost / Area
Place: [HERRERA_1] HE	RRERA ELEMENTARY	174 [BUILDING]				
Area: 86,275 SqFt						
Billing Period: Apr 2020						
ELECTRIC	36,200.00 kWh	123,514 KBtu	1.432 KBtu/SqFt	\$4,987.37	\$0.138 /kWh	\$0.058 /SqFt
NATURALGAS	1,863.00 CCF	191,889 KBtu	2.224 KBtu/SqFt	\$762.11	\$0.409 /CCF	\$0.009 /SqFt
SEWER	124.00 CCF			\$627.95	\$5.064 /CCF	\$0.007 /SqFt
WATER	318.00 CCF			\$2,300.59	\$7.235 /CCF	\$0.027 /SqFt
Totals:		315,403 KBtu	3.656 KBtu/SqFt	\$8,678.02		

7/7/2020 8:33:45PM Page 47 of 106

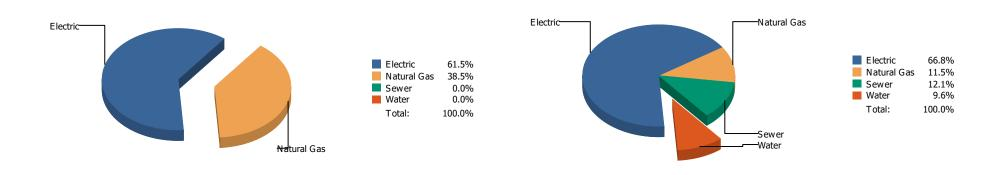




Commodity	Common Use	Energy Use	Energy Use / Area	Total Cost	Cost / Unit	Cost / Area
Place: [HIGHLAND] HIG	GHLAND/ANNEX 120 [BUILDING]				
Area: 33,705 SqFt						
Billing Period: Apr 2020						
ELECTRIC	31,760.00 kWh	108,365 KBtu	3.215 KBtu/SqFt	\$1,631.61	\$0.051 /kWh	\$0.048 /SqFt
Totals:		108,365 KBtu	3.215 KBtu/SqFt	\$1,631.61		

7/7/2020 8:33:45PM Page 48 of 106

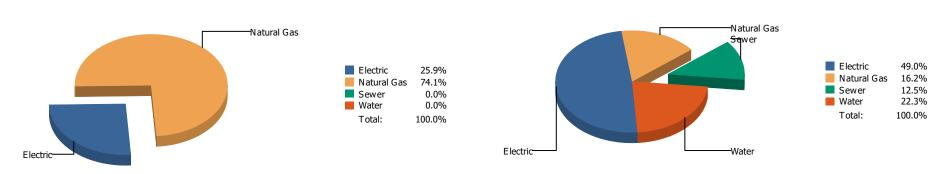




Commodity	Common Use	Energy Use	Energy Use / Area	Total Cost	Cost / Unit	Cost / Area
Place: [HILLSIDE] HILLSID	E 121 [BUILDING]					
Area: 80,656 SqFt						
Billing Period: Apr 2020						
ELECTRIC	13,436.00 kWh	45,844 KBtu	0.568 KBtu/SqFt	\$3,137.82	\$0.234 /kWh	\$0.039 /SqFt
NATURALGAS	279.00 CCF	28,737 KBtu	0.356 KBtu/SqFt	\$540.42	\$1.937 /CCF	\$0.007 /SqFt
SEWER	106.00 CCF			\$568.53	\$5.363 /CCF	\$0.007 /SqFt
WATER	81.00 CCF			\$451.25	\$5.571 /CCF	\$0.006 /SqFt
Totals:		74,581 KBtu	0.925 KBtu/SqFt	\$4,698.02		

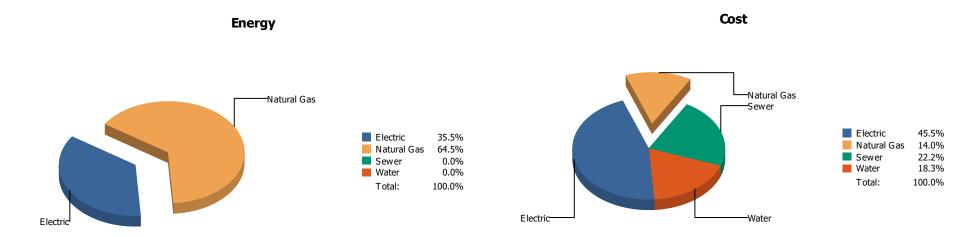
7/7/2020 8:33:45PM Page 49 of 106





Commodity	Common Use	Energy Use	Energy Use / Area	Total Cost	Cost / Unit	Cost / Area
Place: [HOUSTON] HOUSTO	N 122 [BUILDING]					
Area: 84,178 SqFt						
Billing Period: Apr 2020						
ELECTRIC	7,000.00 kWh	23,884 KBtu	0.284 KBtu/SqFt	\$1,605.30	\$0.229 /kWh	\$0.019 /SqFt
NATURALGAS	665.00 CCF	68,495 KBtu	0.814 KBtu/SqFt	\$530.24	\$0.797 /CCF	\$0.006 /SqFt
SEWER	32.00 CCF			\$408.69	\$12.772 /CCF	\$0.005 /SqFt
WATER	184.00 CCF			\$731.97	\$3.978 /CCF	\$0.009 /SqFt
Totals:		92,379 KBtu	1.097 KBtu/SqFt	\$3,276.20		

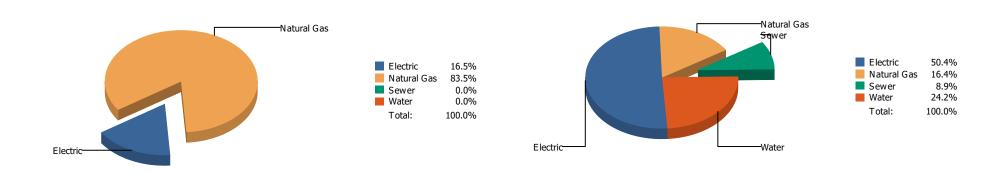
7/7/2020 8:33:45PM Page 50 of 106



Commodity	Common Use	Energy Use	Energy Use / Area	Total Cost	Cost / Unit	Cost / Area
Place: [HUGHEY] HUGHEY	123 [BUILDING]					
Area: 74,815 SqFt						
Billing Period: Apr 2020						
ELECTRIC	10,138.00 kWh	34,591 KBtu	0.462 KBtu/SqFt	\$2,118.42	\$0.209 /kWh	\$0.028 /SqFt
NATURALGAS	611.00 CCF	62,933 KBtu	0.841 KBtu/SqFt	\$650.00	\$1.064 /CCF	\$0.009 /SqFt
SEWER	273.00 CCF			\$1,035.02	\$3.791 /CCF	\$0.014 /SqFt
WATER	147.00 CCF			\$852.78	\$5.801 /CCF	\$0.011 /SqFt
Totals:		97,524 KBtu	1.304 KBtu/SqFt	\$4,656.22		

7/7/2020 8:33:45PM Page 51 of 106

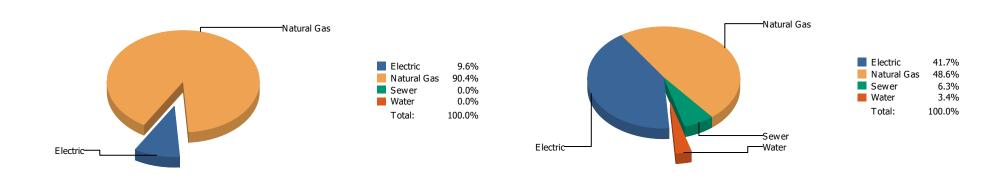




Commodity	Common Use	Energy Use	Energy Use / Area	Total Cost	Cost / Unit	Cost / Area
Discon FEDVENIA TOVENI	ACC FRUIT DING!					
Place: [IRVIN] IRVIN	008 [BUILDING]					
Area: 303,804 SqFt						
Billing Period: Apr 2020						
ELECTRIC	43,358.00 kWh	147,937 KBtu	0.487 KBtu/SqFt	\$7,915.23	\$0.183 /kWh	\$0.026 /SqFt
NATURALGAS	7,248.00 CCF	746,544 KBtu	2.457 KBtu/SqFt	\$2,579.55	\$0.356 /CCF	\$0.008 /SqFt
SEWER	537.00 CCF			\$1,393.72	\$2.595 /CCF	\$0.005 /SqFt
WATER	1,158.00 CCF			\$3,803.29	\$3.284 /CCF	\$0.013 /SqFt
Totals:		894,481 KBtu	2.944 KBtu/SqFt	\$15,691.79		

7/7/2020 8:33:45PM Page 52 of 106

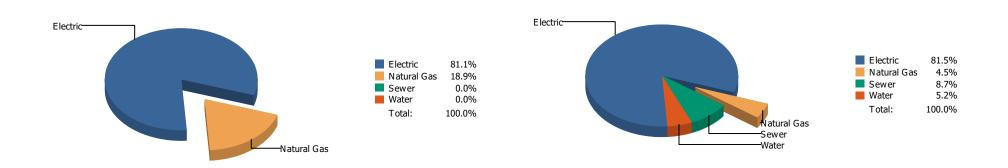




Commodity	Common Use	Energy Use	Energy Use / Area	Total Cost	Cost / Unit	Cost / Area
Place: [JEFFERSN] JEFFERS	ON 009 [BUILDI	NG]				
Area: 257,708 SqFt						
Billing Period: Apr 2020						
ELECTRIC	85,586.00 kWh	292,019 KBtu	1.133 KBtu/SqFt	\$8,320.85	\$0.097 /kWh	\$0.032 /SqFt
NATURALGAS	26,577.00 CCF	2,737,431 KBtu	10.622 KBtu/SqFt	\$9,682.47	\$0.364 /CCF	\$0.037 /SqFt
SEWER	313.00 CCF			\$1,261.60	\$4.031 /CCF	\$0.005 /SqFt
WATER	80.00 CCF			\$671.70	\$8.396 /CCF	\$0.002 /SqFt
Totals:		3,029,450 KBtu	11.755 KBtu/SqFt	\$19,936.62		

7/7/2020 8:33:45PM Page 53 of 106

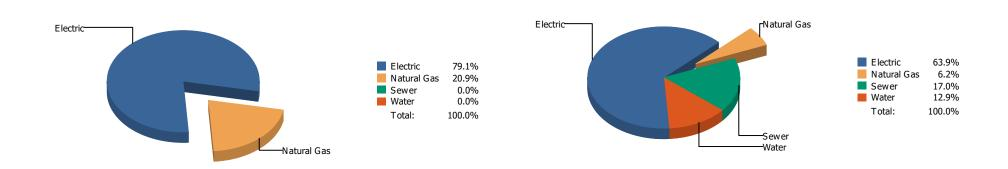




Commodity	Common Use	Energy Use	Energy Use / Area	Total Cost	Cost / Unit	Cost / Area
Place: [JOHNSON] L.B. JOH	NSON 155 [BUILDIN	IG]				
Area: 87,993 SqFt						
Billing Period: Apr 2020						
ELECTRIC	27,900.00 kWh	95,195 KBtu	1.082 KBtu/SqFt	\$4,029.44	\$0.144 /kWh	\$0.046 /SqFt
NATURALGAS	216.00 CCF	22,248 KBtu	0.253 KBtu/SqFt	\$224.78	\$1.041 /CCF	\$0.003 /SqFt
SEWER	91.00 CCF			\$430.36	\$4.729 /CCF	\$0.005 /SqFt
WATER	10.00 CCF			\$259.23	\$25.923 /CCF	\$0.003 /SqFt
Totals:		117,443 KBtu	1.335 KBtu/SqFt	\$4,943.81		

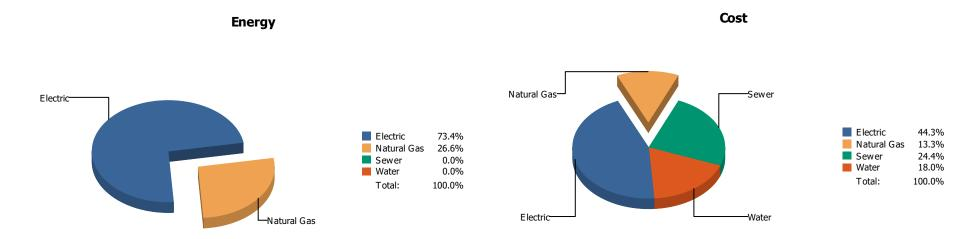
7/7/2020 8:33:45PM Page 54 of 106





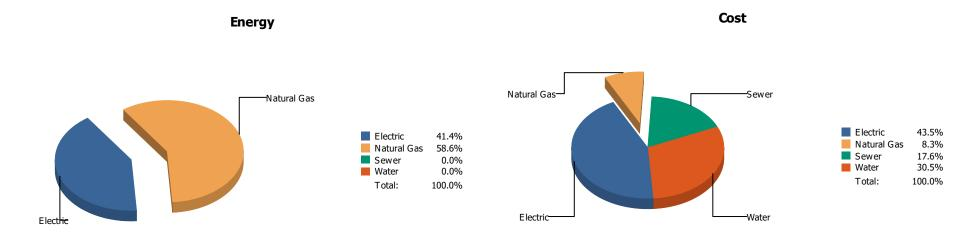
Commodity	Common Use	Energy Use	Energy Use / Area	Total Cost	Cost / Unit	Cost / Area
Place: [KOHLBERG] KOHL	BERG ELEMENTARY [BUILDING]					
Area: 99,884 SqFt						
Billing Period: Apr 2020						
ELECTRIC	18,960.00 kWh	64,692 KBtu	0.648 KBtu/SqFt	\$3,629.56	\$0.191 /kWh	\$0.036 /SqFt
NATURALGAS	166.00 CCF	17,098 KBtu	0.171 KBtu/SqFt	\$354.98	\$2.138 /CCF	\$0.004 /SqFt
SEWER	300.00 CCF			\$965.86	\$3.220 /CCF	\$0.010 /SqFt
WATER	187.00 CCF			\$731.80	\$3.913 /CCF	\$0.007 /SqFt
Totals:		81,790 KBtu	0.819 KBtu/SqFt	\$5,682.20		

7/7/2020 8:33:45PM Page 55 of 106



Commodity	Common Use	Energy Use	Energy Use / Area	Total Cost	Cost / Unit	Cost / Area
Place: [LAMAR] LAMAR	125 [BUILDING]					
Area: 76,252 SqFt						
Billing Period: Apr 2020						
ELECTRIC	12,000.00 kWh	40,944 KBtu	0.537 KBtu/SqFt	\$1,656.16	\$0.138 /kWh	\$0.022 /SqFt
NATURALGAS	144.00 CCF	14,832 KBtu	0.195 KBtu/SqFt	\$495.14	\$3.438 /CCF	\$0.006 /SqFt
SEWER	157.00 CCF			\$912.49	\$5.812 /CCF	\$0.012 /SqFt
WATER	75.00 CCF			\$672.88	\$8.972 /CCF	\$0.009 /SqFt
Totals:		55,776 KBtu	0.731 KBtu/SqFt	\$3,736.67		

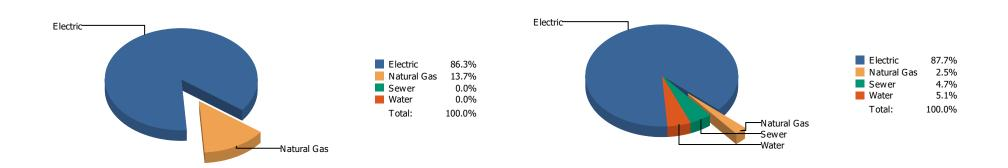
7/7/2020 8:33:45PM Page 56 of 106



Commodity	Common Use	Energy Use	Energy Use / Area	Total Cost	Cost / Unit	Cost / Area
Place: [LEE] LEE	150 [BUILDING]					
Area: 78,368 SqFt						
Billing Period: Apr 2020						
ELECTRIC	7,020.00 kWh	23,952 KBtu	0.306 KBtu/SqFt	\$1,386.12	\$0.197 /kWh	\$0.018 /SqFt
NATURALGAS	329.00 CCF	33,887 KBtu	0.432 KBtu/SqFt	\$264.96	\$0.805 /CCF	\$0.003 /SqFt
SEWER	54.00 CCF			\$560.81	\$10.385 /CCF	\$0.007 /SqFt
WATER	77.00 CCF			\$971.71	\$12.620 /CCF	\$0.012 /SqFt
Totals:		57,839 KBtu	0.738 KBtu/SqFt	\$3,183.60		

7/7/2020 8:33:45PM Page 57 of 106

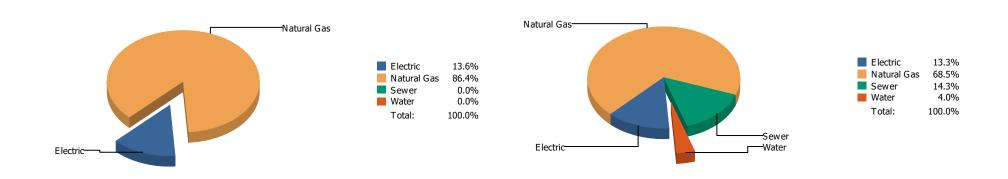




Commodity	Common Use	Energy Use	Energy Use / Area	Total Cost	Cost / Unit	Cost / Area
Place: [LINCOLN] LINCOLN	051 [BUILDING]					
Area: 163,678 SqFt						
Billing Period: Apr 2020						
ELECTRIC	60,713.00 kWh	207,153 KBtu	1.266 KBtu/SqFt	\$9,014.46	\$0.148 /kWh	\$0.055 /SqFt
NATURALGAS	319.00 CCF	32,857 KBtu	0.201 KBtu/SqFt	\$258.17	\$0.809 /CCF	\$0.002 /SqFt
SEWER	115.00 CCF			\$482.20	\$4.193 /CCF	\$0.003 /SqFt
WATER	124.00 CCF			\$527.13	\$4.251 /CCF	\$0.003 /SqFt
Totals:		240,010 KBtu	1.466 KBtu/SqFt	\$10,281.96		

7/7/2020 8:33:45PM Page 58 of 106

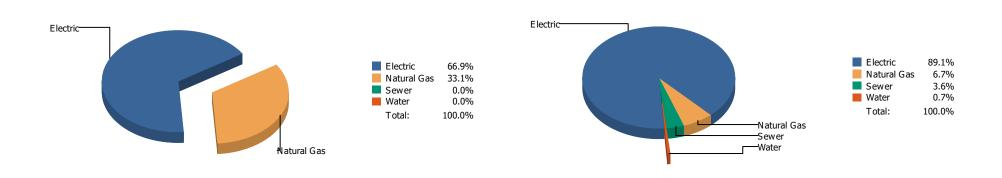




Commodity	Common Use	Energy Use	Energy Use / Area	Total Cost	Cost / Unit	Cost / Area
Place: [LIVE-MAT] LIVE MA	TERIAL CENTER 929	[BUILDING]				
Area: 2,483 SqFt						
Billing Period: Apr 2020						
ELECTRIC	186.00 kWh	635 KBtu	0.256 KBtu/SqFt	\$60.06	\$0.323 /kWh	\$0.024 /SqFt
NATURALGAS	39.00 CCF	4,017 KBtu	1.618 KBtu/SqFt	\$309.45	\$7.935 /CCF	\$0.125 /SqFt
SEWER	14.00 CCF			\$64.58	\$4.613 /CCF	\$0.026 /SqFt
WATER	1.00 CCF			\$17.99	\$17.990 /CCF	\$0.007 /SqFt
Totals:		4,652 KBtu	1.873 KBtu/SqFt	\$452.08		

7/7/2020 8:33:45PM Page 59 of 106

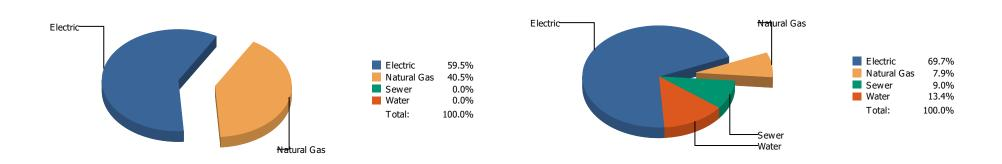




Commodity	Common Use	Energy Use	Energy Use / Area	Total Cost	Cost / Unit	Cost / Area
Place: [LOGAN] LOGAN	128 [BUILDING]					
Area: 72,248 SqFt						
Billing Period: Apr 2020						
ELECTRIC	16,800.00 kWh	57,322 KBtu	0.793 KBtu/SqFt	\$3,278.35	\$0.195 /kWh	\$0.045 /SqFt
NATURALGAS	275.00 CCF	28,325 KBtu	0.392 KBtu/SqFt	\$245.74	\$0.894 /CCF	\$0.003 /SqFt
SEWER	12.00 CCF			\$131.69	\$10.974 /CCF	\$0.002 /SqFt
WATER	0.00 CCF			\$25.17	\$0.000 /CCF	\$0.000 /SqFt
Totals:		85,647 KBtu	1.185 KBtu/SqFt	\$3,680.95		

7/7/2020 8:33:45PM Page 60 of 106

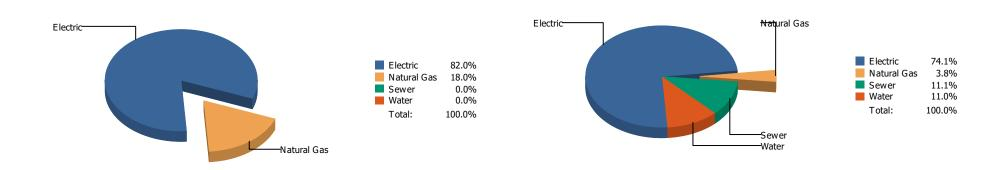




Commodity	Common Use	Energy Use	Energy Use / Area	Total Cost	Cost / Unit	Cost / Area
Place: [LUNDY_2] LUNDY	177 [BU]	ILDING]				
Area: 112,731 SqFt						
Billing Period: Apr 2020						
ELECTRIC	35,400.00 kWh	120,785 KBtu	1.071 KBtu/SqFt	\$5,090.78	\$0.144 /kWh	\$0.045 /SqFt
NATURALGAS	798.00 CCF	82,194 KBtu	0.729 KBtu/SqFt	\$574.95	\$0.720 /CCF	\$0.005 /SqFt
SEWER	136.00 CCF			\$653.87	\$4.808 /CCF	\$0.006 /SqFt
WATER	81.00 CCF			\$981.36	\$12.116 /CCF	\$0.009 /SqFt
Totals:		202,979 KBtu	1.801 KBtu/SqFt	\$7,300.96		

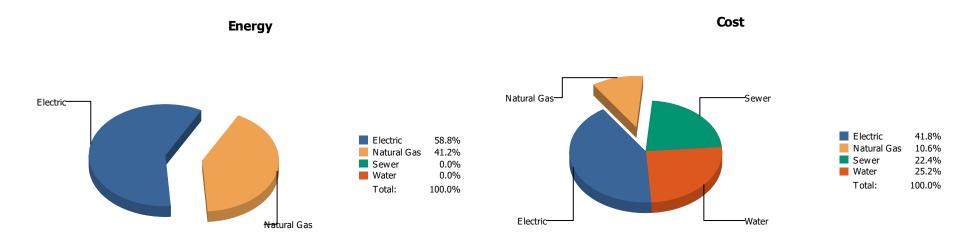
7/7/2020 8:33:45PM Page 61 of 106





Commodity	Common Use	Energy Use	Energy Use / Area	Total Cost	Cost / Unit	Cost / Area
Place: [MAC] MACARTHUR	129 [BUILDING]					
Area: 143,341 SqFt						
Billing Period: Apr 2020						
ELECTRIC	22,920.00 kWh	78,203 KBtu	0.546 KBtu/SqFt	\$3,977.27	\$0.174 /kWh	\$0.028 /SqFt
NATURALGAS	167.00 CCF	17,201 KBtu	0.120 KBtu/SqFt	\$205.66	\$1.231 /CCF	\$0.001 /SqFt
SEWER	167.00 CCF			\$594.52	\$3.560 /CCF	\$0.004 /SqFt
WATER	141.00 CCF			\$592.25	\$4.200 /CCF	\$0.004 /SqFt
Totals:		95,404 KBtu	0.666 KBtu/SqFt	\$5,369.70		

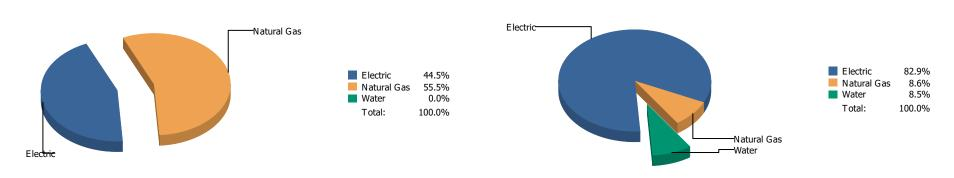
7/7/2020 8:33:45PM Page 62 of 106



Commodity	Common Use	Energy Use	Energy Use / Area	Total Cost	Cost / Unit	Cost / Area
Place: [MAGOFFIN] MAGOF	FIN 047 [BUILDIN	G]				
Area: 76,378 SqFt						
Billing Period: Apr 2020						
ELECTRIC	5,390.00 kWh	18,391 KBtu	0.241 KBtu/SqFt	\$757.22	\$0.140 /kWh	\$0.010 /SqFt
NATURALGAS	125.00 CCF	12,875 KBtu	0.169 KBtu/SqFt	\$192.58	\$1.541 /CCF	\$0.003 /SqFt
SEWER	21.00 CCF			\$405.47	\$19.308 /CCF	\$0.005 /SqFt
WATER	6.00 CCF			\$457.51	\$76.252 /CCF	\$0.006 /SqFt
Totals:		31,266 KBtu	0.409 KBtu/SqFt	\$1,812.78		

7/7/2020 8:33:45PM Page 63 of 106

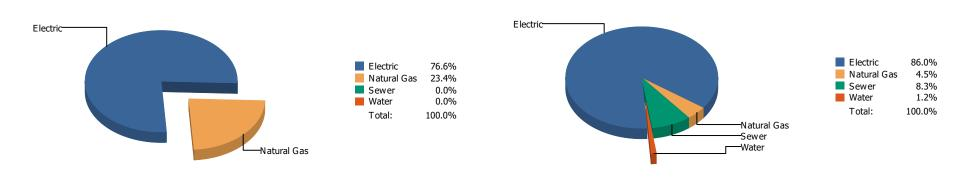




Commodity	Common Use	Energy Use	Energy Use / Area	Total Cost	Cost / Unit	Cost / Area			
Place: [MAGOFFINNEWMIDDLESCHOOL] MAGOFFIN NEW MIDDLE SCHOOL [BUILDING]									
Area: 116,136 SqFt									
Billing Period: Apr 2020									
ELECTRIC	38,600.00 kWh	131,703 KBtu	1.134 KBtu/SqFt	\$6,653.30	\$0.172 /kWh	\$0.057 /SqFt			
NATURALGAS	1,593.00 CCF	164,079 KBtu	1.413 KBtu/SqFt	\$690.78	\$0.434 /CCF	\$0.006 /SqFt			
WATER	50.00 CCF			\$679.56	\$13.591 /CCF	\$0.006 /SqFt			
Totals:		295,782 KBtu	2.547 KBtu/SqFt	\$8,023.64					

7/7/2020 8:33:45PM Page 64 of 106

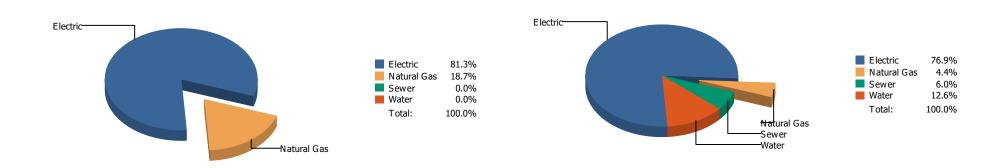




Commodity	Common Use	Energy Use	Energy Use / Area	Total Cost	Cost / Unit	Cost / Area
Place: [MAXINE] MAXINE S	ILVA HEALTH MAGNET 011	[BUILDING]				
Area: 80,909 SqFt						
Billing Period: Apr 2020						
ELECTRIC	50,700.00 kWh	172,988 KBtu	2.138 KBtu/SqFt	\$6,268.83	\$0.124 /kWh	\$0.077 /SqFt
NATURALGAS	514.00 CCF	52,942 KBtu	0.654 KBtu/SqFt	\$325.23	\$0.633 /CCF	\$0.004 /SqFt
SEWER	173.00 CCF			\$607.48	\$3.511 /CCF	\$0.008 /SqFt
WATER	0.00 CCF			\$85.95	\$0.000 /CCF	\$0.001 /SqFt
Totals:		225,930 KBtu	2.792 KBtu/SqFt	\$7,287.49		

7/7/2020 8:33:45PM Page 65 of 106

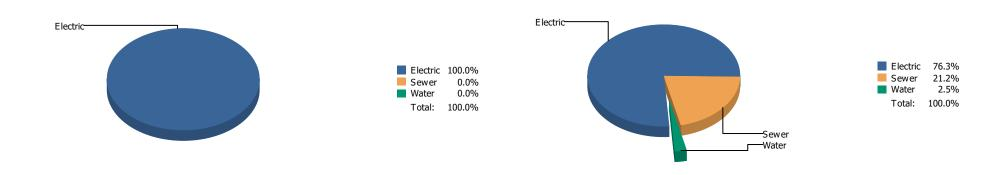




Commodity	Common Use	Energy Use	Energy Use / Area	Total Cost	Cost / Unit	Cost / Area
Place: [MESITA] MESITA	130 [BUILDING]					
Area: 100,583 SqFt						
Billing Period: Apr 2020						
ELECTRIC	47,400.00 kWh	161,729 KBtu	1.608 KBtu/SqFt	\$7,344.16	\$0.155 /kWh	\$0.073 /SqFt
NATURALGAS	360.00 CCF	37,080 KBtu	0.369 KBtu/SqFt	\$423.94	\$1.178 /CCF	\$0.004 /SqFt
SEWER	99.00 CCF			\$573.95	\$5.797 /CCF	\$0.006 /SqFt
WATER	0.00 CCF			\$1,204.64	\$0.000 /CCF	\$0.012 /SqFt
Totals:		198,809 KBtu	1.977 KBtu/SqFt	\$9,546.69		

7/7/2020 8:33:45PM Page 66 of 106

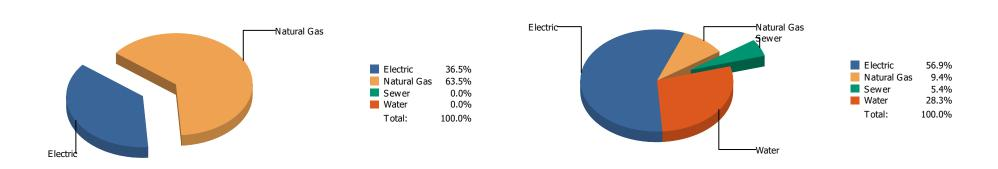




Commodity	Common Use	Energy Use	Energy Use / Area	Total Cost	Cost / Unit	Cost / Area
Disco. [MTI AM] MTI AM	121 [DUITEDING]					
Place: [MILAM] MILAM	131 [BUILDING]					
Area: 63,641 SqFt						
Billing Period: Apr 2020						
ELECTRIC	3,720.00 kWh	12,693 KBtu	0.199 KBtu/SqFt	\$1,517.71	\$0.408 /kWh	\$0.024 /SqFt
SEWER	87.00 CCF			\$421.72	\$4.847 /CCF	\$0.007 /SqFt
WATER	0.00 CCF			\$50.25	\$0.000 /CCF	\$0.001 /SqFt
Totals:		12,693 KBtu	0.199 KBtu/SqFt	\$1,989.68		

7/7/2020 8:33:45PM Page 67 of 106

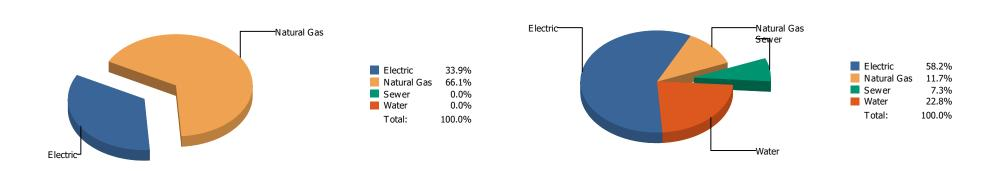




Commodity	Common Use	Energy Use	Energy Use / Area	Total Cost	Cost / Unit	Cost / Area
Place: [MOREHEAD] MORE	HEAD 046 [BUILDI	NG]				
Area: 119,353 SqFt						
Billing Period: Apr 2020						
ELECTRIC	40,121.00 kWh	136,893 KBtu	1.147 KBtu/SqFt	\$5,655.85	\$0.141 /kWh	\$0.047 /SqFt
NATURALGAS	2,309.00 CCF	237,827 KBtu	1.993 KBtu/SqFt	\$929.92	\$0.403 /CCF	\$0.008 /SqFt
SEWER	83.00 CCF			\$539.39	\$6.499 /CCF	\$0.005 /SqFt
WATER	779.00 CCF			\$2,809.13	\$3.606 /CCF	\$0.023 /SqFt
Totals:		374,720 KBtu	3.140 KBtu/SqFt	\$9,934.29		

7/7/2020 8:33:45PM Page 68 of 106

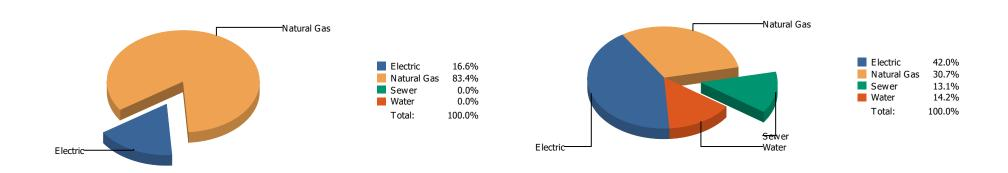




Commodity	Common Use	Energy Use	Energy Use / Area	Total Cost	Cost / Unit	Cost / Area
Place: [MOYE_2] HR MOYE	[BUILDING]					
Area: 93,197 SqFt						
Billing Period: Apr 2020						
ELECTRIC	33,000.00 kWh	112,596 KBtu	1.208 KBtu/SqFt	\$4,329.83	\$0.131 /kWh	\$0.046 /SqFt
NATURALGAS	2,134.00 CCF	219,802 KBtu	2.358 KBtu/SqFt	\$871.45	\$0.408 /CCF	\$0.009 /SqFt
SEWER	83.00 CCF			\$539.39	\$6.499 /CCF	\$0.006 /SqFt
WATER	154.00 CCF			\$1,695.31	\$11.009 /CCF	\$0.018 /SqFt
Totals:		332,398 KBtu	3.567 KBtu/SqFt	\$7,435.98		

7/7/2020 8:33:45PM Page 69 of 106






Commodity	Common Use	Energy Use	Energy Use / Area	Total Cost	Cost / Unit	Cost / Area
Place: [MULTI-MEDIACENTE	R] MULTI-MEDIA CENTER	[BUILDING]				
Area: 27,633 SqFt						
Billing Period: Apr 2020						
ELECTRIC	8,693.00 kWh	29,661 KBtu	1.073 KBtu/SqFt	\$856.30	\$0.099 /kWh	\$0.031 /SqFt
NATURALGAS	1,446.00 CCF	148,938 KBtu	5.390 KBtu/SqFt	\$627.09	\$0.434 /CCF	\$0.023 /SqFt
SEWER	75.00 CCF			\$267.77	\$3.570 /CCF	\$0.010 /SqFt
WATER	73.00 CCF			\$289.50	\$3.966 /CCF	\$0.010 /SqFt
Totals:		178,599 KBtu	6.463 KBtu/SqFt	\$2,040.66		

7/7/2020 8:33:45PM Page 70 of 106

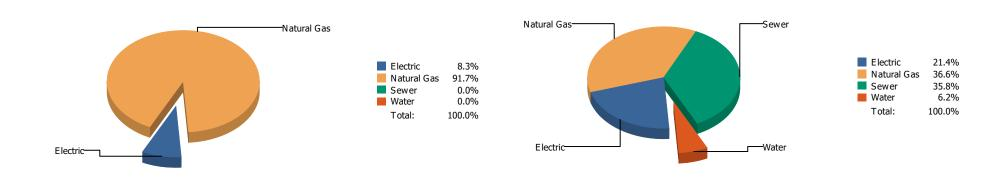




Commodity	Common Use	Energy Use	Energy Use / Area	Total Cost	Cost / Unit	Cost / Area
Place: [NE-AREA-OFFICES]	N.E. AREA OFFICES	882 [BUILDING]				
Area: 7,328 SqFt						
Billing Period: Apr 2020						
ELECTRIC	80.00 kWh	273 KBtu	0.037 KBtu/SqFt	\$28.76	\$0.360 /kWh	\$0.004 /SqFt
SEWER	0.00 CCF			\$90.28	\$0.000 /CCF	\$0.012 /SqFt
WATER	0.00 CCF			\$31.28	\$0.000 /CCF	\$0.004 /SqFt
Totals:		273 KBtu	0.037 KBtu/SqFt	\$150.32		

7/7/2020 8:33:45PM Page 71 of 106

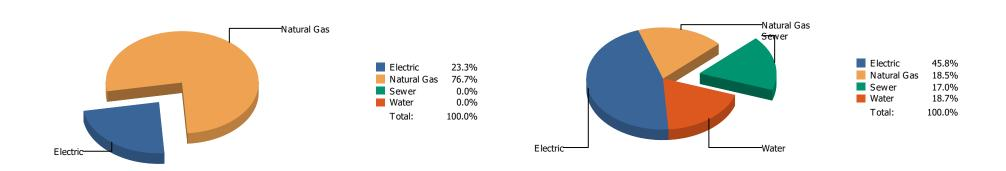




Commodity	Common Use	Energy Use	Energy Use / Area	Total Cost	Cost / Unit	Cost / Area
Place: [NETRANSPORTATION	I] N.E. TRANSPORTATION	826 [BUILDING]				
Area: 5,995 SqFt						
Billing Period: Apr 2020						
ELECTRIC	2,473.00 kWh	8,438 KBtu	1.407 KBtu/SqFt	\$268.55	\$0.109 /kWh	\$0.045 /SqFt
NATURALGAS	901.00 CCF	92,803 KBtu	15.480 KBtu/SqFt	\$459.67	\$0.510 /CCF	\$0.077 /SqFt
SEWER	41.00 CCF			\$448.67	\$10.943 /CCF	\$0.075 /SqFt
WATER	1.00 CCF			\$77.36	\$77.360 /CCF	\$0.013 /SqFt
Totals:		101,241 KBtu	16.888 KBtu/SqFt	\$1,254.25		

7/7/2020 8:33:45PM Page 72 of 106

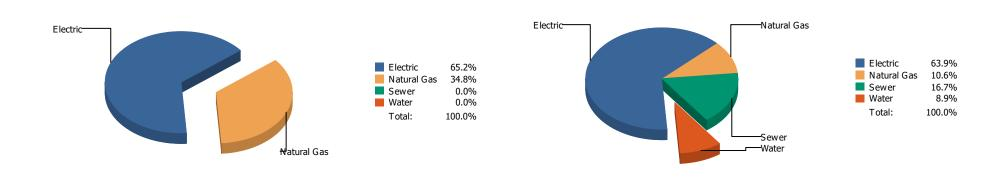




Commodity	Common Use	Energy Use	Energy Use / Area	Total Cost	Cost / Unit	Cost / Area
Place: [NEWMAN] NEWMA	N ELEMENTARY 1	133 [BUILDING]				
Area: 73,291 SqFt						
Billing Period: Apr 2020						
ELECTRIC	7,463.00 kWh	25,464 KBtu	0.347 KBtu/SqFt	\$1,800.51	\$0.241 /kWh	\$0.024 /SqFt
NATURALGAS	816.00 CCF	84,048 KBtu	1.147 KBtu/SqFt	\$727.64	\$0.892 /CCF	\$0.010 /SqFt
SEWER	222.00 CCF			\$669.35	\$3.015 /CCF	\$0.009 /SqFt
WATER	224.00 CCF			\$736.67	\$3.289 /CCF	\$0.010 /SqFt
Totals:		109,512 KBtu	1.494 KBtu/SqFt	\$3,934.17		

7/7/2020 8:33:45PM Page 73 of 106

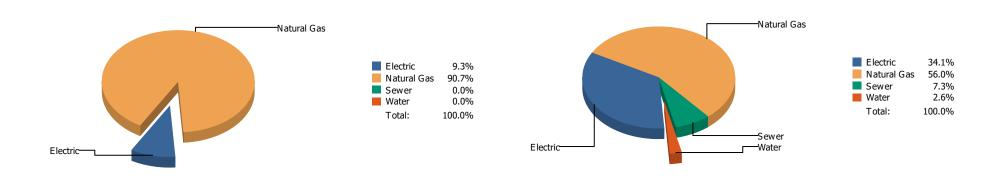




Commodity	Common Use	Energy Use	Energy Use / Area	Total Cost	Cost / Unit	Cost / Area
Place: [NIXON] L.A. NIXON	161 [BUILDING]					
Area: 76,873 SqFt						
Billing Period: Apr 2020						
ELECTRIC	10,840.00 kWh	36,986 KBtu	0.481 KBtu/SqFt	\$2,204.09	\$0.203 /kWh	\$0.029 /SqFt
NATURALGAS	192.00 CCF	19,776 KBtu	0.257 KBtu/SqFt	\$364.21	\$1.897 /CCF	\$0.005 /SqFt
SEWER	70.00 CCF			\$574.83	\$8.212 /CCF	\$0.007 /SqFt
WATER	11.00 CCF			\$307.67	\$27.970 /CCF	\$0.004 /SqFt
Totals:		56,762 KBtu	0.738 KBtu/SqFt	\$3,450.80		

7/7/2020 8:33:45PM Page 74 of 106

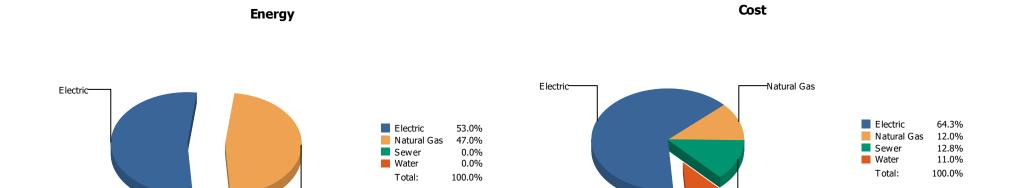




Commodity	Common Use	Energy Use	Energy Use / Area	Total Cost	Cost / Unit	Cost / Area
Place: [OCC-CTR] OCCUPAT	FIONAL CTR. [BUILDING]					
Area: 11,845 SqFt						
Billing Period: Apr 2020						
ELECTRIC	4,100.00 kWh	13,989 KBtu	1.181 KBtu/SqFt	\$440.33	\$0.107 /kWh	\$0.037 /SqFt
NATURALGAS	1,322.00 CCF	136,166 KBtu	11.496 KBtu/SqFt	\$724.66	\$0.548 /CCF	\$0.061 /SqFt
SEWER	5.00 CCF			\$94.86	\$18.972 /CCF	\$0.008 /SqFt
WATER	0.00 CCF			\$33.12	\$0.000 /CCF	\$0.003 /SqFt
Totals:		150,155 KBtu	12.677 KBtu/SqFt	\$1,292.97		

7/7/2020 8:33:45PM Page 75 of 106

-Sewer -Water

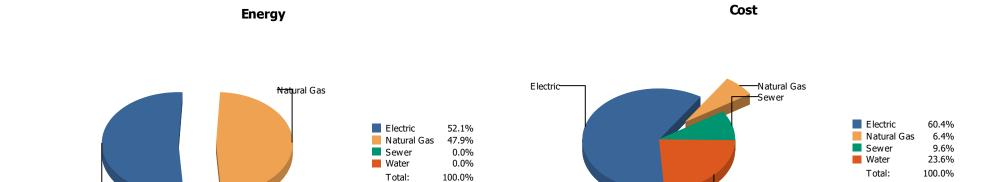


Natural Gas

Commodity	Common Use	Energy Use	Energy Use / Area	Total Cost	Cost / Unit	Cost / Area
Place: [PARK] PARK	134 [BUILDING]					
Area: 63,609 SqFt						
Billing Period: Apr 2020						
ELECTRIC	8,718.00 kWh	29,746 KBtu	0.468 KBtu/SqFt	\$2,072.48	\$0.238 /kWh	\$0.032 /SqFt
NATURALGAS	256.00 CCF	26,368 KBtu	0.415 KBtu/SqFt	\$387.09	\$1.512 /CCF	\$0.006 /SqFt
SEWER	54.00 CCF			\$412.24	\$7.634 /CCF	\$0.006 /SqFt
WATER	56.00 CCF			\$353.63	\$6.315 /CCF	\$0.005 /SqFt
Totals:		56,114 KBtu	0.882 KBtu/SqFt	\$3,225.44		

7/7/2020 8:33:45PM Page 76 of 106

-Water

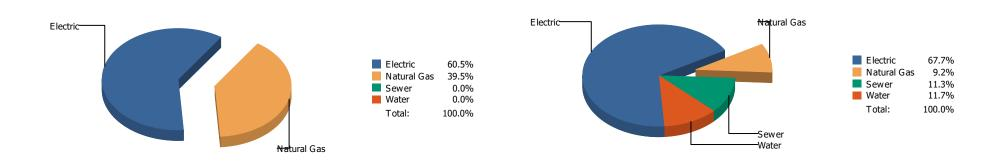


Electric-

Commodity	Common Use	Energy Use	Energy Use / Area	Total Cost	Cost / Unit	Cost / Area
Place: [PAUL-MORENO_1]	PAUL MORENO	167 [BUILDING]				
Area: 87,824 SqFt						
Billing Period: Apr 2020						
ELECTRIC	14,000.00 kWh	47,768 KBtu	0.544 KBtu/SqFt	\$4,214.16	\$0.301 /kWh	\$0.048 /SqFt
NATURALGAS	427.00 CCF	43,981 KBtu	0.501 KBtu/SqFt	\$447.77	\$1.049 /CCF	\$0.005 /SqFt
SEWER	164.00 CCF			\$672.10	\$4.098 /CCF	\$0.008 /SqFt
WATER	162.00 CCF			\$1,643.84	\$10.147 /CCF	\$0.019 /SqFt
Totals:		91,749 KBtu	1.045 KBtu/SqFt	\$6,977.87		

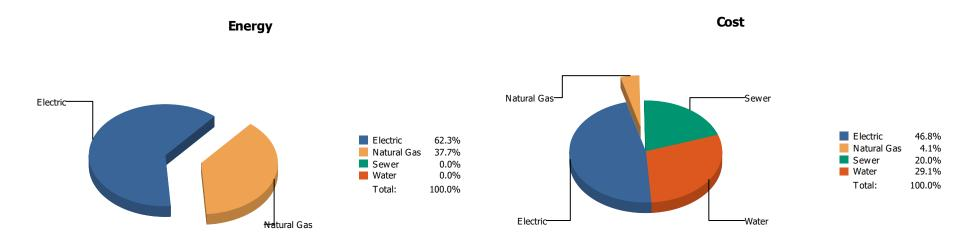
7/7/2020 8:33:45PM Page 77 of 106





Commodity	Common Use	Energy Use	Energy Use / Area	Total Cost	Cost / Unit	Cost / Area
Place: [POLK] POLK	159 [BUILDING]					
Area: 67,321 SqFt						
Billing Period: Apr 2020						
ELECTRIC	20,740.00 kWh	70,765 KBtu	1.051 KBtu/SqFt	\$3,343.26	\$0.161 /kWh	\$0.050 /SqFt
NATURALGAS	448.00 CCF	46,144 KBtu	0.685 KBtu/SqFt	\$455.23	\$1.016 /CCF	\$0.007 /SqFt
SEWER	150.00 CCF			\$557.80	\$3.719 /CCF	\$0.008 /SqFt
WATER	146.00 CCF			\$578.83	\$3.965 /CCF	\$0.009 /SqFt
Totals:		116,909 KBtu	1.737 KBtu/SqFt	\$4,935.12		

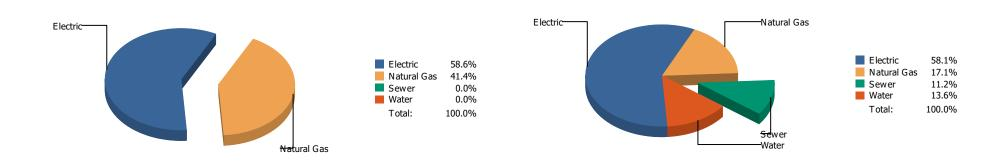
7/7/2020 8:33:45PM Page 78 of 106



Commodity	Common Use	Energy Use	Energy Use / Area	Total Cost	Cost / Unit	Cost / Area
Place: [POWELL_2] POWEL	L .	175 [BUILDING]				
Area: 79,770 SqFt						
Billing Period: Apr 2020						
ELECTRIC	15,000.00 kWh	51,180 KBtu	0.642 KBtu/SqFt	\$3,568.93	\$0.238 /kWh	\$0.045 /SqFt
NATURALGAS	301.00 CCF	31,003 KBtu	0.389 KBtu/SqFt	\$314.31	\$1.044 /CCF	\$0.004 /SqFt
SEWER	50.00 CCF			\$1,523.31	\$30.466 /CCF	\$0.019 /SqFt
WATER	334.00 CCF			\$2,215.71	\$6.634 /CCF	\$0.028 /SqFt
Totals:		82,183 KBtu	1.030 KBtu/SqFt	\$7,622.26		

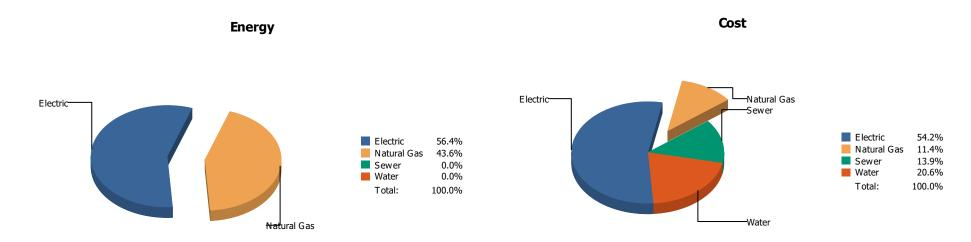
7/7/2020 8:33:45PM Page 79 of 106





Commodity	Common Use	Energy Use	Energy Use / Area	Total Cost	Cost / Unit	Cost / Area
Place: [PROFFSSIONAL-DEV]	EPISD PROF DEVELOPMENT CE	NTER931 [BUILDING	1			
Area: 18,400 SqFt	El 1991 KOL DEVELOT PIENT CE	MILKSSI [BOILDING	'1			
Billing Period: Apr 2020						
ELECTRIC	5,760.00 kWh	19,653 KBtu	1.068 KBtu/SqFt	\$660.23	\$0.115 /kWh	\$0.036 /SqFt
NATURALGAS	135.00 CCF	13,905 KBtu	0.756 KBtu/SqFt	\$194.60	\$1.441 /CCF	\$0.011 /SqFt
SEWER	20.00 CCF			\$127.26	\$6.363 /CCF	\$0.007 /SqFt
WATER	17.00 CCF			\$154.56	\$9.092 /CCF	\$0.008 /SqFt
Totals:		33,558 KBtu	1.824 KBtu/SqFt	\$1,136.65		

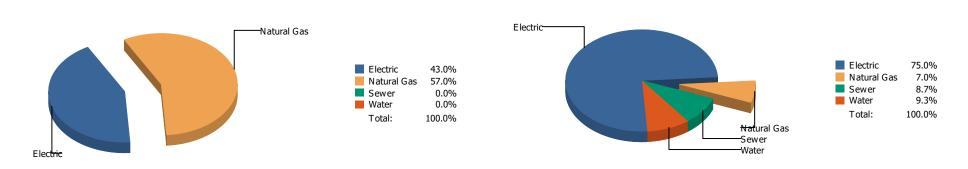
7/7/2020 8:33:45PM Page 80 of 106



Commodity	Common Use	Energy Use	Energy Use / Area	Total Cost	Cost / Unit	Cost / Area
Place: [PUTNAM] PUTNAM	135 [BUILDING]					
Area: 61,978 SqFt						
Billing Period: Apr 2020						
ELECTRIC	12,443.00 kWh	42,456 KBtu	0.685 KBtu/SqFt	\$1,950.48	\$0.157 /kWh	\$0.031 /SqFt
NATURALGAS	319.00 CCF	32,857 KBtu	0.530 KBtu/SqFt	\$409.38	\$1.283 /CCF	\$0.007 /SqFt
SEWER	123.00 CCF			\$499.33	\$4.060 /CCF	\$0.008 /SqFt
WATER	222.00 CCF			\$741.27	\$3.339 /CCF	\$0.012 /SqFt
Totals:		75,313 KBtu	1.215 KBtu/SqFt	\$3,600.46		

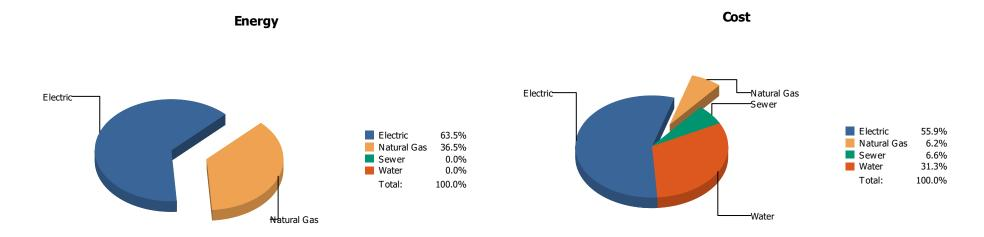
7/7/2020 8:33:45PM Page 81 of 106





Commodity	Common Use	Energy Use	Energy Use / Area	Total Cost	Cost / Unit	Cost / Area
Place: [RICHARDS] RICHAR	RDSON [BUILDING]					
Area: 115,872 SqFt						
Billing Period: Apr 2020						
ELECTRIC	13,800.00 kWh	47,086 KBtu	0.406 KBtu/SqFt	\$3,893.71	\$0.282 /kWh	\$0.034 /SqFt
NATURALGAS	607.00 CCF	62,521 KBtu	0.540 KBtu/SqFt	\$361.47	\$0.596 /CCF	\$0.003 /SqFt
SEWER	102.00 CCF			\$454.12	\$4.452 /CCF	\$0.004 /SqFt
WATER	53.00 CCF			\$481.93	\$9.093 /CCF	\$0.004 /SqFt
Totals:		109,607 KBtu	0.946 KBtu/SqFt	\$5,191.23		

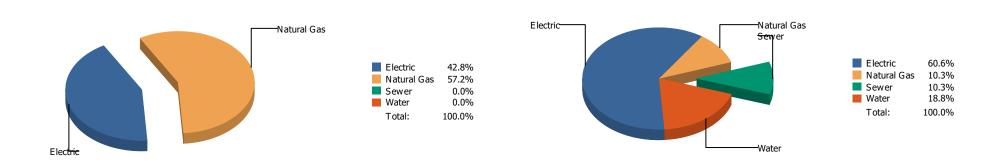
7/7/2020 8:33:45PM Page 82 of 106



Commodity	Common Use	Energy Use	Energy Use / Area	Total Cost	Cost / Unit	Cost / Area
Place: [RIVERA] RIVERA	156 [BUILDING]					
Area: 77,562 SqFt						
Billing Period: Apr 2020						
ELECTRIC	32,921.00 kWh	112,326 KBtu	1.448 KBtu/SqFt	\$4,639.65	\$0.141 /kWh	\$0.060 /SqFt
NATURALGAS	627.00 CCF	64,581 KBtu	0.833 KBtu/SqFt	\$516.15	\$0.823 /CCF	\$0.007 /SqFt
SEWER	95.00 CCF			\$544.77	\$5.734 /CCF	\$0.007 /SqFt
WATER	426.00 CCF			\$2,594.60	\$6.091 /CCF	\$0.033 /SqFt
Totals:		176,907 KBtu	2.281 KBtu/SqFt	\$8,295.17		

7/7/2020 8:33:45PM Page 83 of 106

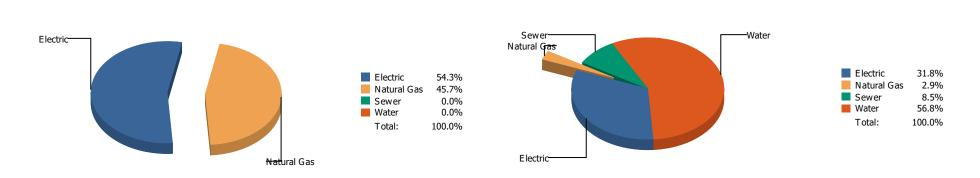




Commodity	Common Use	Energy Use	Energy Use / Area	Total Cost	Cost / Unit	Cost / Area
Place: [ROBERTS] ROBERTS	136 [BUILDING]					
Area: 81,457 SqFt						
Billing Period: Apr 2020						
ELECTRIC	28,300.00 kWh	96,560 KBtu	1.185 KBtu/SqFt	\$3,306.84	\$0.117 /kWh	\$0.040 /SqFt
NATURALGAS	1,254.00 CCF	129,162 KBtu	1.586 KBtu/SqFt	\$564.90	\$0.450 /CCF	\$0.007 /SqFt
SEWER	152.00 CCF			\$562.12	\$3.698 /CCF	\$0.007 /SqFt
WATER	285.00 CCF			\$1,025.02	\$3.597 /CCF	\$0.013 /SqFt
Totals:		225,722 KBtu	2.771 KBtu/SqFt	\$5,458.88		

7/7/2020 8:33:45PM Page 84 of 106

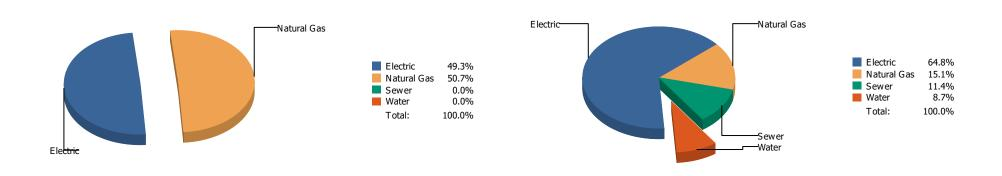




Commodity	Common Use	Energy Use	Energy Use / Area	Total Cost	Cost / Unit	Cost / Area
Place: [ROSS] ROSS	042 [BUILDING]					
Area: 131,497 SqFt						
Billing Period: Apr 2020						
ELECTRIC	15,029.00 kWh	51,279 KBtu	0.390 KBtu/SqFt	\$3,170.83	\$0.211 /kWh	\$0.024 /SqFt
NATURALGAS	419.00 CCF	43,157 KBtu	0.328 KBtu/SqFt	\$292.71	\$0.699 /CCF	\$0.002 /SqFt
SEWER	282.00 CCF			\$842.92	\$2.989 /CCF	\$0.006 /SqFt
WATER	1,106.00 CCF			\$5,661.08	\$5.119 /CCF	\$0.043 /SqFt
Totals:		94,436 KBtu	0.718 KBtu/SqFt	\$9,967.54		


7/7/2020 8:33:45PM Page 85 of 106

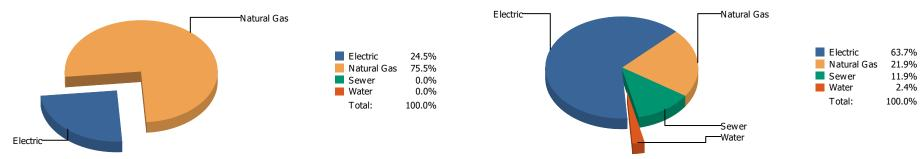




Commodity	Common Use	Energy Use	Energy Use / Area	Total Cost	Cost / Unit	Cost / Area
Place: [RUSK] RUSK	138 [BUILDING]					
Area: 67,240 SqFt						
Billing Period: Apr 2020						
ELECTRIC	10,528.00 kWh	35,922 KBtu	0.534 KBtu/SqFt	\$1,809.96	\$0.172 /kWh	\$0.027 /SqFt
NATURALGAS	358.00 CCF	36,874 KBtu	0.548 KBtu/SqFt	\$423.21	\$1.182 /CCF	\$0.006 /SqFt
SEWER	50.00 CCF			\$319.54	\$6.391 /CCF	\$0.005 /SqFt
WATER	42.00 CCF			\$241.82	\$5.758 /CCF	\$0.004 /SqFt
Totals:		72,796 KBtu	1.083 KBtu/SqFt	\$2,794.53		

7/7/2020 8:33:45PM Page 86 of 106

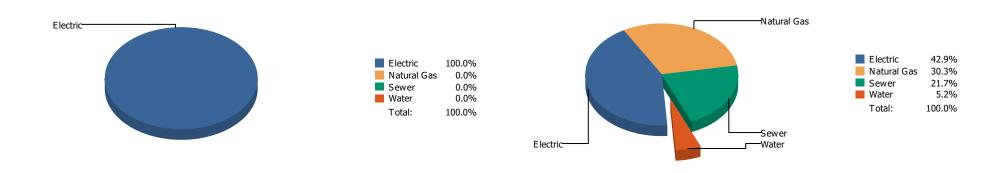




Commodity	Common Use	Energy Use	Energy Use / Area	Total Cost	Cost / Unit	Cost / Area
Place: [SAN-JAC] SAN JACI	NTO 139 [BUILDIN	G]				
Area: 29,589 SqFt						
Billing Period: Apr 2020						
ELECTRIC	2,900.00 kWh	9,895 KBtu	0.334 KBtu/SqFt	\$727.48	\$0.251 /kWh	\$0.025 /SqFt
NATURALGAS	296.00 CCF	30,488 KBtu	1.030 KBtu/SqFt	\$250.20	\$0.845 /CCF	\$0.008 /SqFt
SEWER	14.00 CCF			\$136.01	\$9.715 /CCF	\$0.005 /SqFt
WATER	1.00 CCF			\$27.52	\$27.520 /CCF	\$0.001 /SqFt
Totals:		40,383 KBtu	1.365 KBtu/SqFt	\$1,141.21		

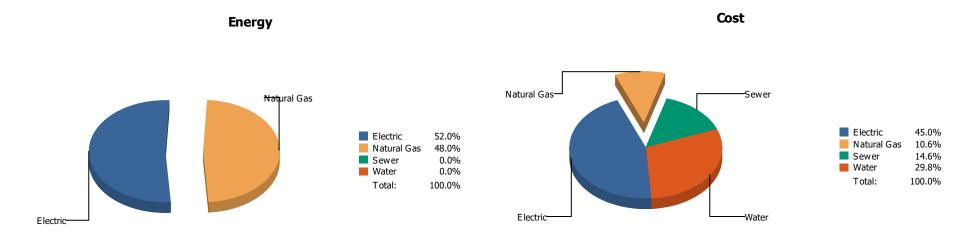
7/7/2020 8:33:45PM Page 87 of 106





Commodity	Common Use	Energy Use	Energy Use / Area	Total Cost	Cost / Unit	Cost / Area
Place: [SCHUSTER] SCHUST	TER 140 [BUILDIN	G]				
Area: 34,371 SqFt						
Billing Period: Apr 2020						
ELECTRIC	175.00 kWh	597 KBtu	0.017 KBtu/SqFt	\$209.56	\$1.197 /kWh	\$0.006 /SqFt
NATURALGAS	0.00 CCF	0 KBtu	0.000 KBtu/SqFt	\$147.99	\$0.000 /CCF	\$0.004 /SqFt
SEWER	0.00 CCF			\$105.77	\$0.000 /CCF	\$0.003 /SqFt
WATER	0.00 CCF			\$25.17	\$0.000 /CCF	\$0.001 /SqFt
Totals:		597 KBtu	0.017 KBtu/SqFt	\$488.49		

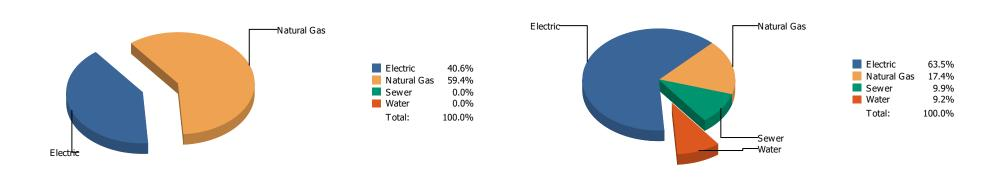
7/7/2020 8:33:45PM Page 88 of 106



Commodity	Common Use	Energy Use	Energy Use / Area	Total Cost	Cost / Unit	Cost / Area
Place: [STANTON] STANTON	141 [BUILDING]					
Area: 75,957 SqFt						
Billing Period: Apr 2020						
ELECTRIC	7,030.00 kWh	23,986 KBtu	0.316 KBtu/SqFt	\$1,581.67	\$0.225 /kWh	\$0.021 /SqFt
NATURALGAS	215.00 CCF	22,145 KBtu	0.292 KBtu/SqFt	\$372.44	\$1.732 /CCF	\$0.005 /SqFt
SEWER	149.00 CCF			\$511.67	\$3.434 /CCF	\$0.007 /SqFt
WATER	310.00 CCF			\$1,045.76	\$3.373 /CCF	\$0.014 /SqFt
Totals:		46,131 KBtu	0.607 KBtu/SqFt	\$3,511.54		

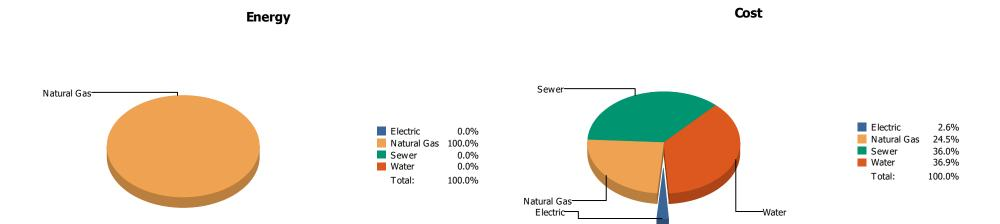
7/7/2020 8:33:45PM Page 89 of 106





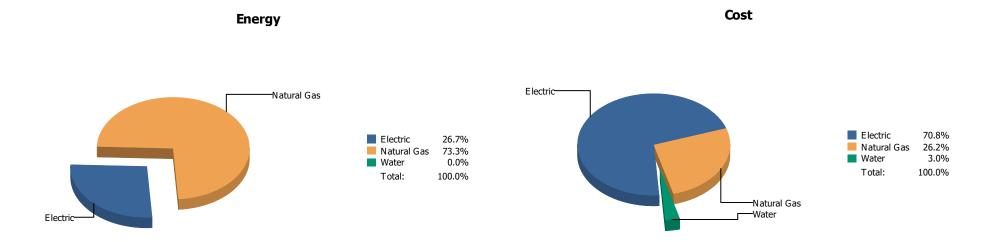
Commodity	Common Use	Energy Use	Energy Use / Area	Total Cost	Cost / Unit	Cost / Area
Place: [SUNSET-HIGH_1] SUNSET HIGH SCHOOL [BU	ILDING]				
Area: 33,263 SqFt						
Billing Period: Apr 2020						
ELECTRIC	10,360.00 kWh	35,348 KBtu	1.063 KBtu/SqFt	\$1,188.01	\$0.115 /kWh	\$0.036 /SqFt
NATURALGAS	502.00 CCF	51,706 KBtu	1.554 KBtu/SqFt	\$326.38	\$0.650 /CCF	\$0.010 /SqFt
SEWER	37.00 CCF			\$185.69	\$5.019 /CCF	\$0.006 /SqFt
WATER	23.00 CCF			\$172.00	\$7.478 /CCF	\$0.005 /SqFt
Totals:		87,054 KBtu	2.617 KBtu/SqFt	\$1,872.08		

7/7/2020 8:33:45PM Page 90 of 106



Commodity	Common Use	Energy Use	Energy Use / Area	Total Cost	Cost / Unit	Cost / Area
Place: [TELLES] R. TELLES	ACADEMY 027 [BUILDI	NG]				
Area: 38,000 SqFt						
Billing Period: Apr 2020						
ELECTRIC	0.00 kWh	0 KBtu	0.000 KBtu/SqFt	\$20.99	\$0.000 /kWh	\$0.001 /SqFt
NATURALGAS	152.00 CCF	15,656 KBtu	0.412 KBtu/SqFt	\$200.50	\$1.319 /CCF	\$0.005 /SqFt
SEWER	28.00 CCF			\$294.28	\$10.510 /CCF	\$0.008 /SqFt
WATER	13.00 CCF			\$301.98	\$23.229 /CCF	\$0.008 /SqFt
Totals:		15,656 KBtu	0.412 KBtu/SqFt	\$817.75		

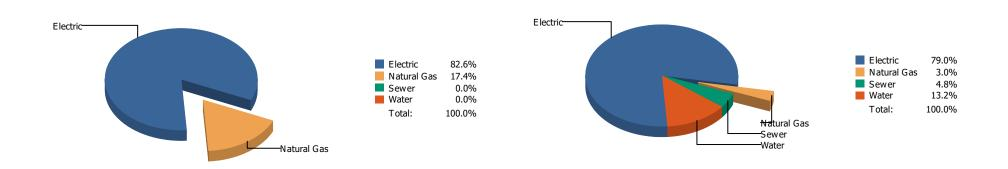
7/7/2020 8:33:45PM Page 91 of 106



Commodity	Common Use	Energy Use	Energy Use / Area	Total Cost	Cost / Unit	Cost / Area
Place: [TERRACE] TERRAC	CE HILLS 048 [BUILDI	NG]				
Area: 138,021 SqFt						
Billing Period: Apr 2020						
ELECTRIC	6,750.00 kWh	23,031 KBtu	0.167 KBtu/SqFt	\$1,394.07	\$0.207 /kWh	\$0.010 /SqFt
NATURALGAS	615.00 CCF	63,345 KBtu	0.459 KBtu/SqFt	\$514.78	\$0.837 /CCF	\$0.004 /SqFt
WATER	0.00 CCF			\$59.49	\$0.000 /CCF	\$0.000 /SqFt
Totals:		86,376 KBtu	0.626 KBtu/SqFt	\$1,968.34		

7/7/2020 8:33:45PM Page 92 of 106

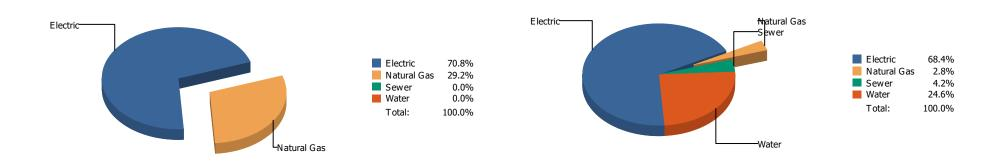




Commodity	Common Use	Energy Use	Energy Use / Area	Total Cost	Cost / Unit	Cost / Area
Place: [TIPPENELEMENTARY]	TIPPIN ELEMENTARY	168 [BUILDING]				
Area: 88,360 SqFt						
Billing Period: Apr 2020						
ELECTRIC	44,280.00 kWh	151,083 KBtu	1.710 KBtu/SqFt	\$6,818.50	\$0.154 /kWh	\$0.077 /SqFt
NATURALGAS	308.00 CCF	31,724 KBtu	0.359 KBtu/SqFt	\$257.57	\$0.836 /CCF	\$0.003 /SqFt
SEWER	85.00 CCF			\$417.40	\$4.911 /CCF	\$0.005 /SqFt
WATER	150.00 CCF			\$1,141.97	\$7.613 /CCF	\$0.013 /SqFt
Totals:		182,807 KBtu	2.069 KBtu/SqFt	\$8,635.44		

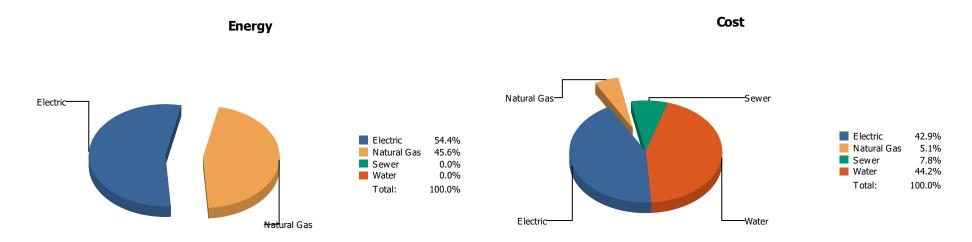
7/7/2020 8:33:45PM Page 93 of 106





Commodity	Common Use	Energy Use	Energy Use / Area	Total Cost	Cost / Unit	Cost / Area
Place: [TOMLEA_2] TOM LE	A 178 [BUILDING]					
Area: 88,828 SqFt						
Billing Period: Apr 2020						
ELECTRIC	24,040.00 kWh	82,024 KBtu	0.923 KBtu/SqFt	\$6,419.47	\$0.267 /kWh	\$0.072 /SqFt
NATURALGAS	328.00 CCF	33,784 KBtu	0.380 KBtu/SqFt	\$264.60	\$0.807 /CCF	\$0.003 /SqFt
SEWER	72.00 CCF			\$389.32	\$5.407 /CCF	\$0.004 /SqFt
WATER	349.00 CCF			\$2,307.73	\$6.612 /CCF	\$0.026 /SqFt
Totals:		115,808 KBtu	1.304 KBtu/SqFt	\$9,381.12		

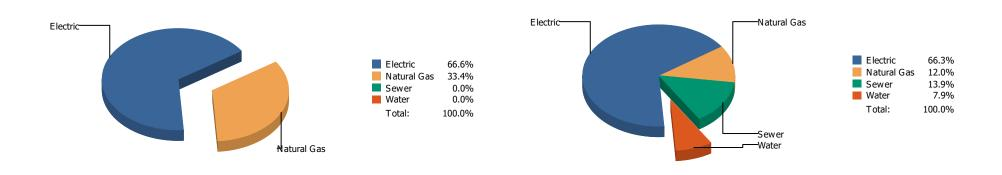
7/7/2020 8:33:45PM Page 94 of 106



Commodity	Common Use	Energy Use	Energy Use / Area	Total Cost	Cost / Unit	Cost / Area
Place: [TRAVIS] TRAVIS	143 [BUILDING]					
Area: 78,925 SqFt						
Billing Period: Apr 2020						
ELECTRIC	6,840.00 kWh	23,338 KBtu	0.296 KBtu/SqFt	\$1,829.75	\$0.268 /kWh	\$0.023 /SqFt
NATURALGAS	190.00 CCF	19,570 KBtu	0.248 KBtu/SqFt	\$215.54	\$1.134 /CCF	\$0.003 /SqFt
SEWER	66.00 CCF			\$332.39	\$5.036 /CCF	\$0.004 /SqFt
WATER	316.00 CCF			\$1,885.06	\$5.965 /CCF	\$0.024 /SqFt
Totals:		42,908 KBtu	0.544 KBtu/SqFt	\$4,262.74		

7/7/2020 8:33:45PM Page 95 of 106

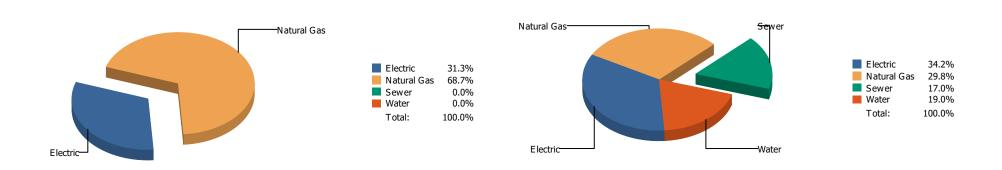




Commodity	Common Use	Energy Use	Energy Use / Area	Total Cost	Cost / Unit	Cost / Area
Place: [VILAS] VILAS	144 [BUILDING]					
Area: 66,992 SqFt						
Billing Period: Apr 2020						
ELECTRIC	12,625.00 kWh	43,077 KBtu	0.643 KBtu/SqFt	\$2,873.84	\$0.228 /kWh	\$0.043 /SqFt
NATURALGAS	210.00 CCF	21,630 KBtu	0.323 KBtu/SqFt	\$518.49	\$2.469 /CCF	\$0.008 /SqFt
SEWER	82.00 CCF			\$600.20	\$7.320 /CCF	\$0.009 /SqFt
WATER	23.00 CCF			\$340.29	\$14.795 /CCF	\$0.005 /SqFt
Totals:		64,707 KBtu	0.966 KBtu/SqFt	\$4,332.82		

7/7/2020 8:33:45PM Page 96 of 106






Commodity	Common Use	Energy Use	Energy Use / Area	Total Cost	Cost / Unit	Cost / Area
Place: [WAINWRIG] WAI	NWRIGHT 145 [BU	ILDING]				
Area: 38,227 SqFt						
Billing Period: Apr 2020						
ELECTRIC	4,279.00 kWh	14,600 KBtu	0.382 KBtu/SqFt	\$465.69	\$0.109 /kWh	\$0.012 /SqFt
NATURALGAS	311.00 CCF	32,033 KBtu	0.838 KBtu/SqFt	\$406.51	\$1.307 /CCF	\$0.011 /SqFt
SEWER	9.00 CCF			\$230.98	\$25.664 /CCF	\$0.006 /SqFt
WATER	10.00 CCF			\$259.40	\$25.940 /CCF	\$0.007 /SqFt
Totals:		46,633 KBtu	1.220 KBtu/SqFt	\$1,362.58		

7/7/2020 8:33:45PM Page 97 of 106






Commodity	Common Use	Energy Use	Energy Use / Area	Total Cost	Cost / Unit	Cost / Area
Place: [WESTSIDE]	WESTSIDE TRANPORTATION	951 [BUILDING]				
Area: 4,040 SqFt						
Billing Period: Apr 202	0					
ELECTRIC	1,941.00 kWh	6,623 KBtu	1.639 KBtu/SqFt	\$230.53	\$0.119 /kWh	\$0.057 /SqFt
Totals:		6,623 KBtu	1.639 KBtu/SqFt	\$230.53		

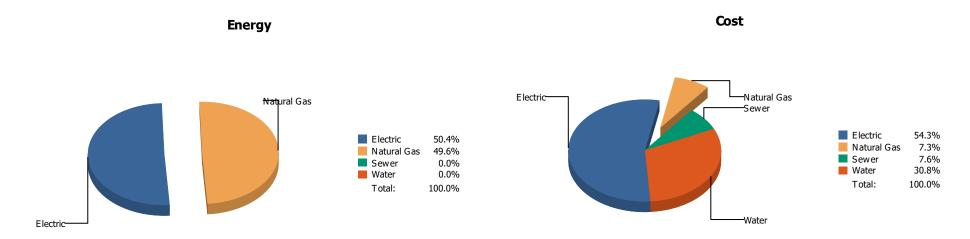
7/7/2020 8:33:45PM Page 98 of 106





Commodity	Common Use	Energy Use	Energy Use / Area	Total Cost	Cost / Unit	Cost / Area
Place: [W-HILLS] WESTERN	HILLS 146 [BUILDI	NG]				
Area: 77,753 SqFt						
Billing Period: Apr 2020						
ELECTRIC	24,120.00 kWh	82,297 KBtu	1.058 KBtu/SqFt	\$4,098.10	\$0.170 /kWh	\$0.053 /SqFt
NATURALGAS	280.00 CCF	28,840 KBtu	0.371 KBtu/SqFt	\$247.53	\$0.884 /CCF	\$0.003 /SqFt
SEWER	81.00 CCF			\$535.07	\$6.606 /CCF	\$0.007 /SqFt
WATER	171.00 CCF			\$751.77	\$4.396 /CCF	\$0.010 /SqFt
Totals:		111,137 KBtu	1.429 KBtu/SqFt	\$5,632.47		


7/7/2020 8:33:45PM Page 99 of 106



Commodity	Common Use	Energy Use	Energy Use / Area	Total Cost	Cost / Unit	Cost / Area
Place: [WHITAKER] WHIT	TAKER 153 [BUIL	DING]				
Area: 89,458 SqFt						
Billing Period: Apr 2020						
ELECTRIC	24,480.00 kWh	83,526 KBtu	0.934 KBtu/SqFt	\$3,149.36	\$0.129 /kWh	\$0.035 /SqFt
NATURALGAS	797.00 CCF	82,091 KBtu	0.918 KBtu/SqFt	\$424.92	\$0.533 /CCF	\$0.005 /SqFt
SEWER	48.00 CCF			\$443.25	\$9.234 /CCF	\$0.005 /SqFt
WATER	417.00 CCF			\$1,787.52	\$4.287 /CCF	\$0.020 /SqFt
Totals:		165,617 KBtu	1.851 KBtu/SqFt	\$5,805.05		

7/7/2020 8:33:45PM Page 100 of 106

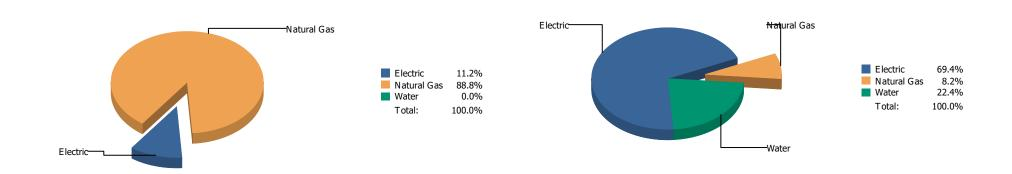




Commodity	Common Use	Energy Use	Energy Use / Area	Total Cost	Cost / Unit	Cost / Area
Place: [WHITE] ZACH WHI	TE ELEMENTARY NEW-1997	[BUILDING]				
Area: 92,458 SqFt						
Billing Period: Apr 2020						
ELECTRIC	42,600.00 kWh	145,351 KBtu	1.572 KBtu/SqFt	\$4,843.38	\$0.114 /kWh	\$0.052 /SqFt
NATURALGAS	897.00 CCF	92,391 KBtu	0.999 KBtu/SqFt	\$597.69	\$0.666 /CCF	\$0.006 /SqFt
SEWER	82.00 CCF			\$388.66	\$4.740 /CCF	\$0.004 /SqFt
WATER	186.00 CCF			\$802.31	\$4.313 /CCF	\$0.009 /SqFt
Totals:		237,742 KBtu	2.571 KBtu/SqFt	\$6,632.04		

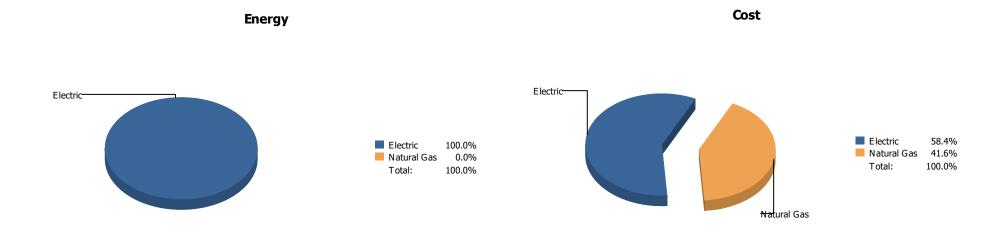
7/7/2020 8:33:45PM Page 101 of 106





Commodity	Common Use	Energy Use	Energy Use / Area	Total Cost	Cost / Unit	Cost / Area
Place: [WIGGS] WIGGS	052 [BUILDING]					
Area: 110,689 SqFt						
Billing Period: Apr 2020						
ELECTRIC	2,160.00 kWh	7,370 KBtu	0.067 KBtu/SqFt	\$2,957.13	\$1.369 /kWh	\$0.027 /SqFt
NATURALGAS	569.00 CCF	58,607 KBtu	0.529 KBtu/SqFt	\$348.79	\$0.613 /CCF	\$0.003 /SqFt
WATER	201.00 CCF			\$955.80	\$4.755 /CCF	\$0.009 /SqFt
Totals:		65,977 KBtu	0.596 KBtu/SqFt	\$4,261.72		

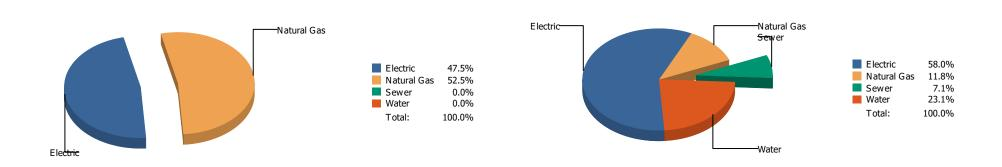
7/7/2020 8:33:45PM Page 102 of 106



Commodity	Common Use	Energy Use	Energy Use / Area	Total Cost	Cost / Unit	Cost / Area
Place: [7ANFGRFYWAR	EHOUSE] ZANE GREY WAREHO	USF [BUTLDING]				
Area: 0 SqFt						
Billing Period: Apr 2020						
ELECTRIC	717.00 kWh	2,446 KBtu		\$207.65	\$0.290 /kWh	
NATURALGAS	0.00 CCF	0 KBtu		\$147.99	\$0.000 /CCF	
Totals:		2,446 KBtu		\$355.64		

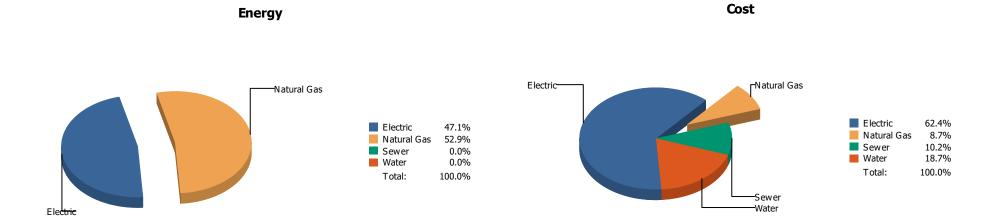
7/7/2020 8:33:45PM Page 103 of 106





Commodity	Common Use	Energy Use	Energy Use / Area	Total Cost	Cost / Unit	Cost / Area
Place: [ZAVALA] ZAVALA	148 [BUILDING]					
Area: 53,356 SqFt						
Billing Period: Apr 2020						
ELECTRIC	13,648.00 kWh	46,567 KBtu	0.873 KBtu/SqFt	\$1,575.35	\$0.115 /kWh	\$0.029 /SqFt
NATURALGAS	500.00 CCF	51,500 KBtu	0.965 KBtu/SqFt	\$320.69	\$0.641 /CCF	\$0.006 /SqFt
SEWER	40.00 CCF			\$192.17	\$4.804 /CCF	\$0.004 /SqFt
WATER	63.00 CCF			\$627.59	\$9.962 /CCF	\$0.012 /SqFt
Totals:		98,067 KBtu	1.838 KBtu/SqFt	\$2,715.80		

7/7/2020 8:33:45PM Page 104 of 106



Commodity	Common Use	Energy Use	Energy Use / Area	Total Cost	Cost / Unit	Cost / Area
Place Summary Report						
Area: 10,731,292 SqFt						
Billing Period: Apr 2020						
ELECTRIC	2,503,494.00 kWh	8,541,922 KBtu	0.796 KBtu/SqFt	\$414,137.45	\$0.165 /kWh	\$0.039 /SqFt
NATURALGAS	92,993.00 CCF	9,578,279 KBtu	0.893 KBtu/SqFt	\$57,625.39	\$0.620 /CCF	\$0.005 /SqFt
SEWER	17,224.00 CCF			\$67,652.95	\$3.928 /CCF	\$0.006 /SqFt
WATER	27,376.00 CCF			\$124,087.47	\$4.533 /CCF	\$0.012 /SqFt
Totals:		18,120,201 KBtu	1.688 KBtu/SqFt	\$663,503.26		

^{*} Please note per area calculations only include buildings with a floor area greater than 0.

7/7/2020 8:33:45PM Page 105 of 106

Requested by: eagarci2

Client version: Report version: 9

Filters: Meters in Building Name: Not one of ZACH WHITE MODULAR SCHOOL 147|START SCHOOL EARLY 1 DAY VALUE|STADIUM RATE CHANGES|SKY PARK IB1|S

KY PARK I 200¦SKY PARK¦ROOSEVELT 137¦REMCON COTTAGES¦PARKDALE COTTAGES 957¦NORTHEAST BOOK DEPOSITORY 814¦NEW

COMPUTERS SINCE JUNE 1990¦Lighting¦HERCULES COTTAGES 141A¦CANYON HILLS PORTABLES¦Butterfield Trail Warehouse|BRANON COTTAGES 955

|BLUE FLAME BLDG.|BARCELONA COTTAGES|ALL REFUNDS AND REBATES; ; Bill is Void Equals 0; Account is Active Equals 1; Bill is from External Vendor Equals 1; ;

Billing Period Equals Apr 2020

Record count: 0

7/7/2020 8:33:45PM Page 106 of 106