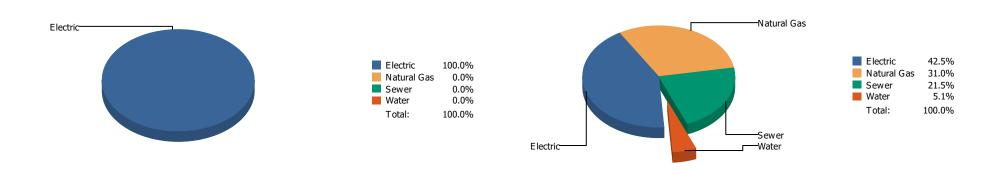


Commodity	Common Use	Energy Use	Energy Use / Area	Total Cost	Cost / Unit	Cost / Area
Place: [ALAMO] ALAMO	101 [BUILDING]					
Area: 58,978 SqFt						
Billing Period: Dec 2019						
ELECTRIC	2,300.00 kWh	7,848 KBtu	0.133 KBtu/SqFt	\$243.84	\$0.106 /kWh	\$0.004 /SqFt
Totals:		7,848 KBtu	0.133 KBtu/SqFt	\$243.84		

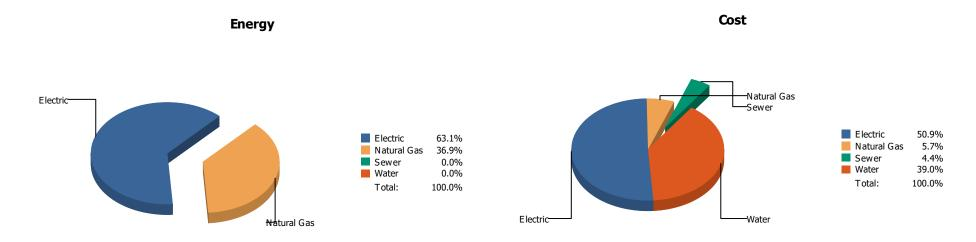
2/10/2020 7:22:10PM Page 1 of 106





Commodity	Common Use	Energy Use	Energy Use / Area	Total Cost	Cost / Unit	Cost / Area
Discon FALTAT ALTA VICTA	402 [BUT DING]					
Place: [ALTA] ALTA VISTA	102 [BUILDING]					
Area: 68,463 SqFt						
Billing Period: Dec 2019						
ELECTRIC	5,850.00 kWh	19,960 KBtu	0.292 KBtu/SqFt	\$403.12	\$0.069 /kWh	\$0.006 /SqFt
NATURALGAS	0.00 CCF	0 KBtu	0.000 KBtu/SqFt	\$293.98	\$0.000 /CCF	\$0.004 /SqFt
SEWER	50.00 CCF			\$203.73	\$4.075 /CCF	\$0.003 /SqFt
WATER	0.00 CCF			\$48.48	\$0.000 /CCF	\$0.001 /SqFt
Totals:		19,960 KBtu	0.292 KBtu/SqFt	\$949.31		

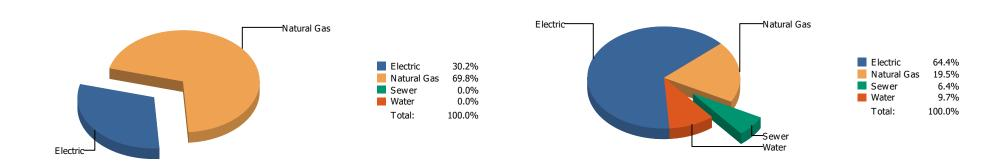
2/10/2020 7:22:10PM Page 2 of 106



Commodity	Common Use	Energy Use	Energy Use / Area	Total Cost	Cost / Unit	Cost / Area
Place: [ANDRESS] ANDRESS	001 [BUILDING]					
Area: 266,968 SqFt						
Billing Period: Dec 2019						
ELECTRIC	105,095.00 kWh	358,584 KBtu	1.343 KBtu/SqFt	\$11,932.28	\$0.114 /kWh	\$0.044 /SqFt
NATURALGAS	2,034.00 CCF	209,502 KBtu	0.785 KBtu/SqFt	\$1,328.74	\$0.653 /CCF	\$0.005 /SqFt
SEWER	388.00 CCF			\$1,021.95	\$2.634 /CCF	\$0.004 /SqFt
WATER	1,761.00 CCF			\$9,146.37	\$5.194 /CCF	\$0.034 /SqFt
Totals:		568,086 KBtu	2.128 KBtu/SqFt	\$23,429.34		

2/10/2020 7:22:10PM Page 3 of 106

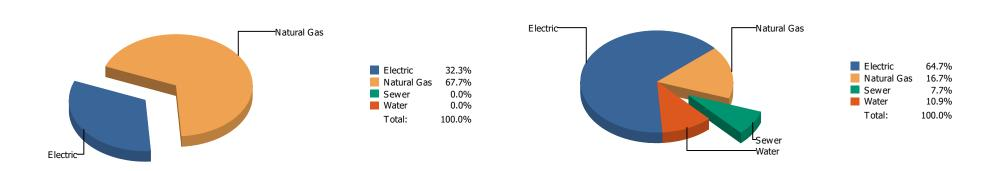




Commodity	Common Use	Energy Use	Energy Use / Area	Total Cost	Cost / Unit	Cost / Area
Place: [AOY] AOY	103 [BUILDING]					
Area: 105,486 SqFt						
Billing Period: Dec 2019						
ELECTRIC	43,002.00 kWh	146,723 KBtu	1.391 KBtu/SqFt	\$5,742.94	\$0.134 /kWh	\$0.054 /SqFt
NATURALGAS	3,292.00 CCF	339,076 KBtu	3.214 KBtu/SqFt	\$1,734.32	\$0.527 /CCF	\$0.016 /SqFt
SEWER	70.00 CCF			\$567.22	\$8.103 /CCF	\$0.005 /SqFt
WATER	103.00 CCF			\$866.67	\$8.414 /CCF	\$0.008 /SqFt
Totals:		485,799 KBtu	4.605 KBtu/SqFt	\$8,911.15		

2/10/2020 7:22:10PM Page 4 of 106

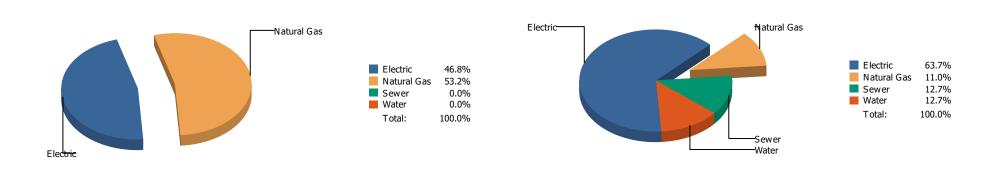




Commodity	Common Use	Energy Use	Energy Use / Area	Total Cost	Cost / Unit	Cost / Area
Place: [ARMENDARIZ_1]	ARMENDARIZ MIDDLE SCHOOL	. [BUILDING]				
Area: 133,779 SqFt						
Billing Period: Dec 2019						
ELECTRIC	59,500.00 kWh	203,014 KBtu	1.518 KBtu/SqFt	\$7,489.54	\$0.126 /kWh	\$0.056 /SqFt
NATURALGAS	4,124.00 CCF	424,772 KBtu	3.175 KBtu/SqFt	\$1,935.94	\$0.469 /CCF	\$0.014 /SqFt
SEWER	269.00 CCF			\$897.10	\$3.335 /CCF	\$0.007 /SqFt
WATER	339.00 CCF			\$1,259.50	\$3.715 /CCF	\$0.009 /SqFt
Totals:		627,786 KBtu	4.693 KBtu/SqFt	\$11,582.08		

2/10/2020 7:22:10PM Page 5 of 106

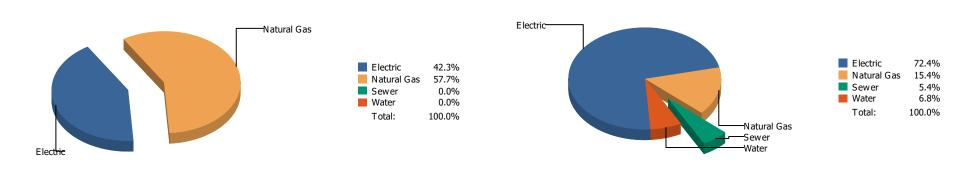




Commodity	Common Use	Energy Use	Energy Use / Area	Total Cost	Cost / Unit	Cost / Area
Place: [AUSTIN] AUSTIN	002 [BUILDING]					
Area: 269,216 SqFt						
Billing Period: Dec 2019						
ELECTRIC	97,691.00 kWh	333,322 KBtu	1.238 KBtu/SqFt	\$11,983.22	\$0.123 /kWh	\$0.044 /SqFt
NATURALGAS	3,680.00 CCF	379,040 KBtu	1.408 KBtu/SqFt	\$2,059.95	\$0.560 /CCF	\$0.007 /SqFt
SEWER	725.00 CCF			\$2,380.88	\$3.284 /CCF	\$0.009 /SqFt
WATER	518.00 CCF			\$2,379.79	\$4.594 /CCF	\$0.009 /SqFt
Totals:		712,362 KBtu	2.646 KBtu/SqFt	\$18,803.84		

2/10/2020 7:22:10PM Page 6 of 106

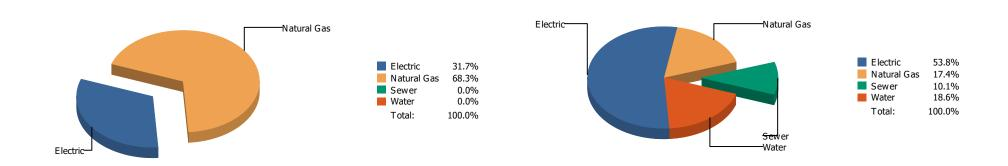




Commodity	Common Use	Energy Use	Energy Use / Area	Total Cost	Cost / Unit	Cost / Area
Place: [BARRON ELEMENTAR	Y] Barron Elementary 165	[BUILDING]				
Area: 87,818 SqFt						
Billing Period: Dec 2019						
ELECTRIC	55,057.00 kWh	187,854 KBtu	2.139 KBtu/SqFt	\$6,462.90	\$0.117 /kWh	\$0.074 /SqFt
NATURALGAS	2,486.00 CCF	256,058 KBtu	2.916 KBtu/SqFt	\$1,376.65	\$0.554 /CCF	\$0.016 /SqFt
SEWER	51.00 CCF			\$485.64	\$9.522 /CCF	\$0.006 /SqFt
WATER	58.00 CCF			\$604.89	\$10.429 /CCF	\$0.007 /SqFt
Totals:		443,912 KBtu	5.055 KBtu/SqFt	\$8,930.08		

2/10/2020 7:22:10PM Page 7 of 106

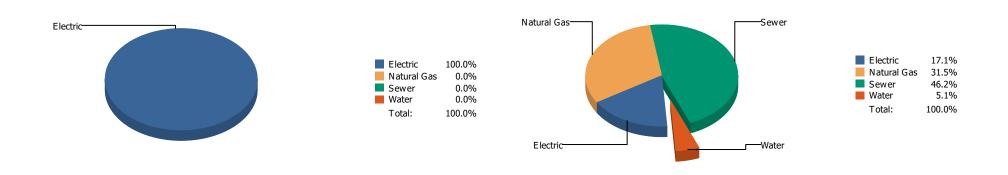




Commodity	Common Use	Energy Use	Energy Use / Area	Total Cost	Cost / Unit	Cost / Area
Place: [BASSETT] BASSETT	049 [BUILDING]					
Area: 174,250 SqFt						
Billing Period: Dec 2019						
ELECTRIC	48,500.00 kWh	165,482 KBtu	0.950 KBtu/SqFt	\$5,584.66	\$0.115 /kWh	\$0.032 /SqFt
NATURALGAS	3,461.00 CCF	356,483 KBtu	2.046 KBtu/SqFt	\$1,807.46	\$0.522 /CCF	\$0.010 /SqFt
SEWER	403.00 CCF			\$1,052.85	\$2.613 /CCF	\$0.006 /SqFt
WATER	403.00 CCF			\$1,930.54	\$4.790 /CCF	\$0.011 /SqFt
Totals:		521,965 KBtu	2.995 KBtu/SqFt	\$10,375.51		

2/10/2020 7:22:10PM Page 8 of 106

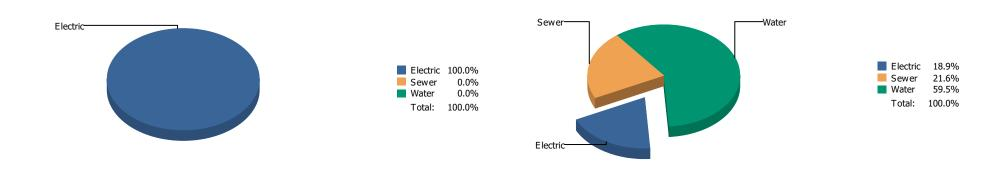




Commodity	Common Use	Energy Use	Energy Use / Area	Total Cost	Cost / Unit	Cost / Area
Place: [BEALL] BEALL	104 [BUILDING]					
Area: 74,454 SqFt						
Billing Period: Dec 2019						
ELECTRIC	1,262.00 kWh	4,306 KBtu	0.058 KBtu/SqFt	\$159.84	\$0.127 /kWh	\$0.002 /SqFt
NATURALGAS	0.00 CCF	0 KBtu	0.000 KBtu/SqFt	\$293.98	\$0.000 /CCF	\$0.004 /SqFt
SEWER	101.00 CCF			\$430.73	\$4.265 /CCF	\$0.006 /SqFt
WATER	0.00 CCF			\$47.86	\$0.000 /CCF	\$0.001 /SqFt
Totals:		4,306 KBtu	0.058 KBtu/SqFt	\$932.41		

2/10/2020 7:22:10PM Page 9 of 106

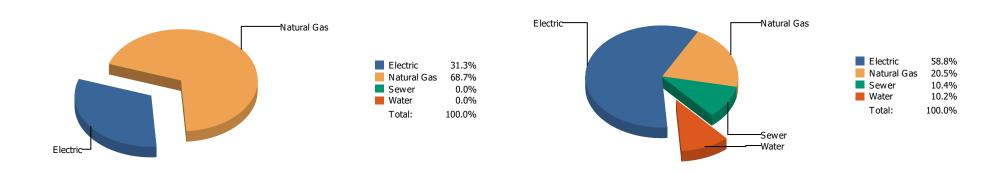




Commodity	Common Use	Energy Use	Energy Use / Area	Total Cost	Cost / Unit	Cost / Area
Place: [BLISS] BLISS	105 [BUILDING]					
Area: 78,820 SqFt						
Billing Period: Dec 2019						
ELECTRIC	24,132.00 kWh	82,338 KBtu	1.045 KBtu/SqFt	\$2,816.25	\$0.117 /kWh	\$0.036 /SqFt
SEWER	1,451.00 CCF			\$3,211.73	\$2.213 /CCF	\$0.041 /SqFt
WATER	3,024.00 CCF			\$8,858.69	\$2.929 /CCF	\$0.112 /SqFt
Totals:		82,338 KBtu	1.045 KBtu/SqFt	\$14,886.67		

2/10/2020 7:22:10PM Page 10 of 106






Commodity	Common Use	Energy Use	Energy Use / Area	Total Cost	Cost / Unit	Cost / Area
Place: [BOND_2] BOND	160 [BUILDING]					
Area: 89,988 SqFt						
Billing Period: Dec 2019						
ELECTRIC	26,443.00 kWh	90,224 KBtu	1.003 KBtu/SqFt	\$3,281.88	\$0.124 /kWh	\$0.036 /SqFt
NATURALGAS	1,919.00 CCF	197,657 KBtu	2.196 KBtu/SqFt	\$1,145.86	\$0.597 /CCF	\$0.013 /SqFt
SEWER	125.00 CCF			\$580.90	\$4.647 /CCF	\$0.006 /SqFt
WATER	89.00 CCF			\$570.20	\$6.407 /CCF	\$0.006 /SqFt
Totals:		287,881 KBtu	3.199 KBtu/SqFt	\$5,578.84		

2/10/2020 7:22:10PM Page 11 of 106

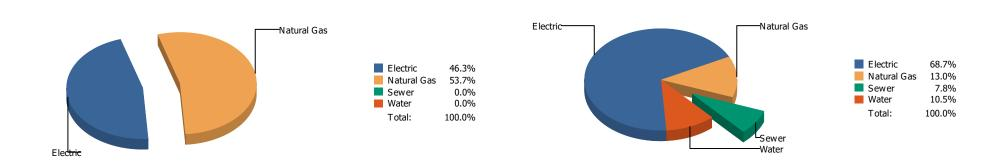




Commodity	Common Use	Energy Use	Energy Use / Area	Total Cost	Cost / Unit	Cost / Area
Place: [BONHAM] BONHAM	106 [BUILDING]					
Area: 53,522 SqFt						
Billing Period: Dec 2019						
ELECTRIC	22,588.00 kWh	77,070 KBtu	1.440 KBtu/SqFt	\$3,266.89	\$0.145 /kWh	\$0.061 /SqFt
NATURALGAS	2,446.00 CCF	251,938 KBtu	4.707 KBtu/SqFt	\$1,217.67	\$0.498 /CCF	\$0.023 /SqFt
SEWER	222.00 CCF			\$654.46	\$2.948 /CCF	\$0.012 /SqFt
WATER	284.00 CCF			\$831.09	\$2.926 /CCF	\$0.015 /SqFt
Totals:		329,008 KBtu	6.147 KBtu/SqFt	\$5,970.11		

2/10/2020 7:22:10PM Page 12 of 106

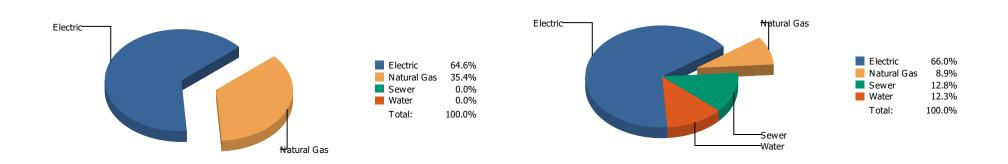




Commodity	Common Use	Energy Use	Energy Use / Area	Total Cost	Cost / Unit	Cost / Area
Place: [BOWIE] BOWIE	003 [BUILDING]					
Area: 282,931 SqFt						
Billing Period: Dec 2019						
ELECTRIC	187,342.00 kWh	639,211 KBtu	2.259 KBtu/SqFt	\$18,062.03	\$0.096 /kWh	\$0.064 /SqFt
NATURALGAS	7,193.00 CCF	740,879 KBtu	2.619 KBtu/SqFt	\$3,429.69	\$0.477 /CCF	\$0.012 /SqFt
SEWER	676.00 CCF			\$2,058.92	\$3.046 /CCF	\$0.007 /SqFt
WATER	794.00 CCF			\$2,753.64	\$3.468 /CCF	\$0.010 /SqFt
Totals:		1,380,090 KBtu	4.878 KBtu/SqFt	\$26,304.28		

2/10/2020 7:22:10PM Page 13 of 106

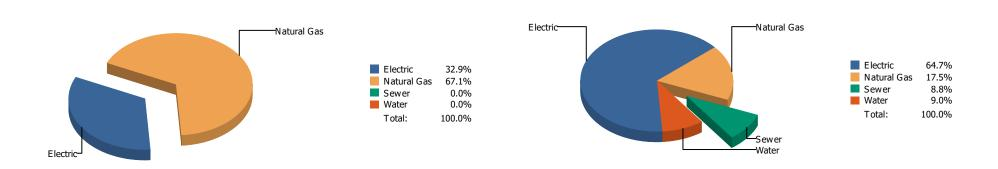




Commodity	Common Use	Energy Use	Energy Use / Area	Total Cost	Cost / Unit	Cost / Area
Place: [BRADLEY] BRADLEY	158 [BUILDING]					
Area: 59,142 SqFt						
Billing Period: Dec 2019						
ELECTRIC	23,400.00 kWh	79,841 KBtu	1.350 KBtu/SqFt	\$2,524.37	\$0.108 /kWh	\$0.043 /SqFt
NATURALGAS	425.00 CCF	43,775 KBtu	0.740 KBtu/SqFt	\$339.38	\$0.799 /CCF	\$0.006 /SqFt
SEWER	71.00 CCF			\$489.22	\$6.890 /CCF	\$0.008 /SqFt
WATER	55.00 CCF			\$470.69	\$8.558 /CCF	\$0.008 /SqFt
Totals:		123,616 KBtu	2.090 KBtu/SqFt	\$3,823.66		

2/10/2020 7:22:10PM Page 14 of 106

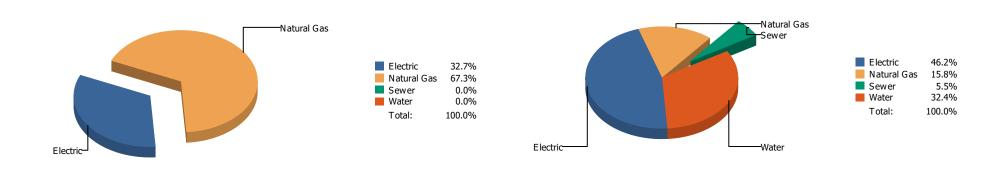




Commodity	Common Use	Energy Use	Energy Use / Area	Total Cost	Cost / Unit	Cost / Area
Place: [BROWN] BROWN M	IDDLE SCHOOL 056 [BUILDIN	G]				
Area: 173,263 SqFt						
Billing Period: Dec 2019						
ELECTRIC	77,800.00 kWh	265,454 KBtu	1.532 KBtu/SqFt	\$8,944.29	\$0.115 /kWh	\$0.052 /SqFt
NATURALGAS	5,249.00 CCF	540,647 KBtu	3.120 KBtu/SqFt	\$2,421.02	\$0.461 /CCF	\$0.014 /SqFt
SEWER	426.00 CCF			\$1,220.52	\$2.865 /CCF	\$0.007 /SqFt
WATER	375.00 CCF			\$1,244.15	\$3.318 /CCF	\$0.007 /SqFt
Totals:		806,101 KBtu	4.652 KBtu/SqFt	\$13,829.98		

2/10/2020 7:22:10PM Page 15 of 106






Commodity	Common Use	Energy Use	Energy Use / Area	Total Cost	Cost / Unit	Cost / Area
Place: [BURGES] BURGES	004 [BUILDING]					
Area: 241,219 SqFt						
Billing Period: Dec 2019						
ELECTRIC	87,466.00 kWh	298,434 KBtu	1.237 KBtu/SqFt	\$8,882.57	\$0.102 /kWh	\$0.036 /SqFt
NATURALGAS	5,957.00 CCF	613,571 KBtu	2.544 KBtu/SqFt	\$3,042.98	\$0.511 /CCF	\$0.013 /SqFt
SEWER	241.00 CCF			\$1,062.09	\$4.407 /CCF	\$0.004 /SqFt
WATER	1,161.00 CCF			\$6,234.19	\$5.370 /CCF	\$0.026 /SqFt
Totals:		912,005 KBtu	3.781 KBtu/SqFt	\$19,221.83		

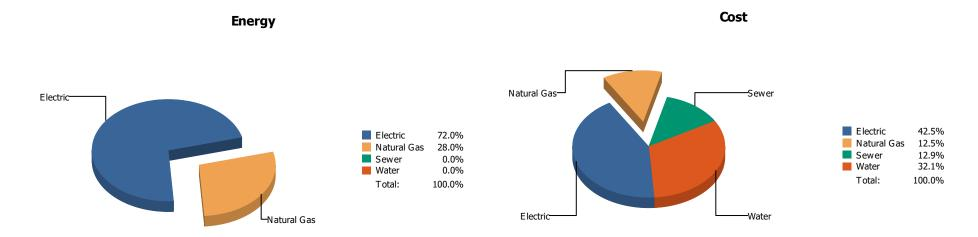
2/10/2020 7:22:10PM Page 16 of 106





Commodity	Common Use	Energy Use	Energy Use / Area	Total Cost	Cost / Unit	Cost / Area
Place: [BURLESON] BURLES	SON 107 [BUILDIN	IG]				
Area: 73,772 SqFt						
Billing Period: Dec 2019						
ELECTRIC	1,514.00 kWh	5,166 KBtu	0.070 KBtu/SqFt	\$191.97	\$0.127 /kWh	\$0.002 /SqFt
NATURALGAS	0.00 CCF	0 KBtu	0.000 KBtu/SqFt	\$440.97	\$0.000 /CCF	\$0.006 /SqFt
SEWER	97.00 CCF			\$401.28	\$4.137 /CCF	\$0.005 /SqFt
WATER	24.00 CCF			\$91.86	\$3.828 /CCF	\$0.001 /SqFt
Totals:		5,166 KBtu	0.070 KBtu/SqFt	\$1,126.08		

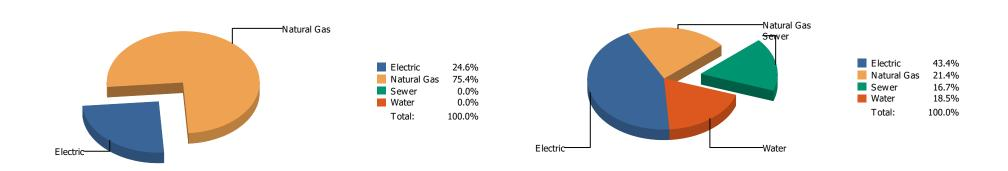
2/10/2020 7:22:10PM Page 17 of 106



Commodity	Common Use	Energy Use	Energy Use / Area	Total Cost	Cost / Unit	Cost / Area
Place: [BURNET] BURNET	108 [BUILDING]					
Area: 50,520 SqFt						
Billing Period: Dec 2019						
ELECTRIC	7,365.00 kWh	25,129 KBtu	0.497 KBtu/SqFt	\$1,148.89	\$0.156 /kWh	\$0.023 /SqFt
NATURALGAS	95.00 CCF	9,785 KBtu	0.194 KBtu/SqFt	\$337.18	\$3.549 /CCF	\$0.007 /SqFt
SEWER	71.00 CCF			\$347.72	\$4.897 /CCF	\$0.007 /SqFt
WATER	176.00 CCF			\$868.00	\$4.932 /CCF	\$0.017 /SqFt
Totals:		34,914 KBtu	0.691 KBtu/SqFt	\$2,701.79		

2/10/2020 7:22:10PM Page 18 of 106

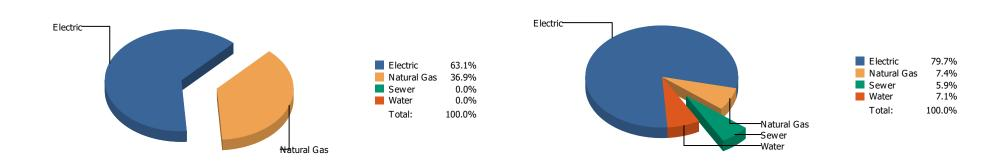




Commodity	Common Use	Energy Use	Energy Use / Area	Total Cost	Cost / Unit	Cost / Area
Place: [CANYON-HILLS]	CANYON HILLS	043 [BUILDING]				
Area: 133,149 SqFt						
Billing Period: Dec 2019						
ELECTRIC	31,580.00 kWh	107,751 KBtu	0.809 KBtu/SqFt	\$3,448.18	\$0.109 /kWh	\$0.026 /SqFt
NATURALGAS	3,206.00 CCF	330,218 KBtu	2.480 KBtu/SqFt	\$1,697.65	\$0.530 /CCF	\$0.013 /SqFt
SEWER	309.00 CCF			\$1,322.46	\$4.280 /CCF	\$0.010 /SqFt
WATER	327.00 CCF			\$1,473.08	\$4.505 /CCF	\$0.011 /SqFt
Totals:		437,969 KBtu	3.289 KBtu/SqFt	\$7,941.37		

2/10/2020 7:22:10PM Page 19 of 106

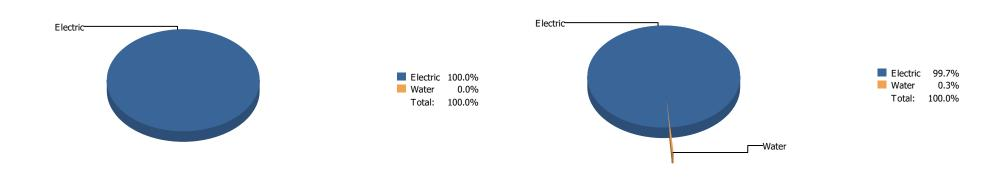




Commodity	Common Use	Energy Use	Energy Use / Area	Total Cost	Cost / Unit	Cost / Area
Place: [CAREER] CAREER AI	ND TECHNOLOGY [BUILDING]					
Area: 146,485 SqFt						
Billing Period: Dec 2019						
ELECTRIC	75,692.00 kWh	258,261 KBtu	1.763 KBtu/SqFt	\$8,539.55	\$0.113 /kWh	\$0.058 /SqFt
NATURALGAS	1,469.00 CCF	151,307 KBtu	1.033 KBtu/SqFt	\$791.17	\$0.539 /CCF	\$0.005 /SqFt
SEWER	159.00 CCF			\$630.27	\$3.964 /CCF	\$0.004 /SqFt
WATER	189.00 CCF			\$757.02	\$4.005 /CCF	\$0.005 /SqFt
Totals:		409,568 KBtu	2.796 KBtu/SqFt	\$10,718.01		

2/10/2020 7:22:10PM Page 20 of 106

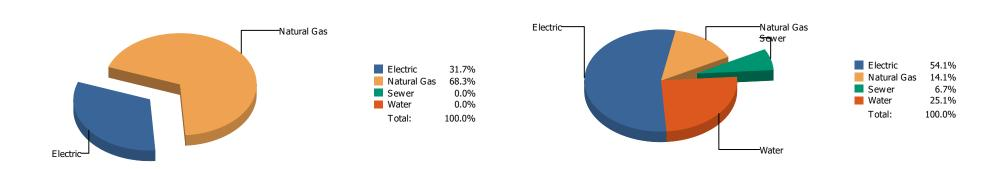




Commodity	Common Use	Energy Use	Energy Use / Area	Total Cost	Cost / Unit	Cost / Area
Place: [CHAPIN] CHAPIN	012 [BUILDING]					
Area: 273,727 SqFt						
Billing Period: Dec 2019						
ELECTRIC	259,654.00 kWh	885,939 KBtu	3.237 KBtu/SqFt	\$24,671.44	\$0.095 /kWh	\$0.090 /SqFt
WATER	0.00 CCF			\$68.00	\$0.000 /CCF	\$0.000 /SqFt
Totals:		885,939 KBtu	3.237 KBtu/SqFt	\$24,739.44		

2/10/2020 7:22:10PM Page 21 of 106

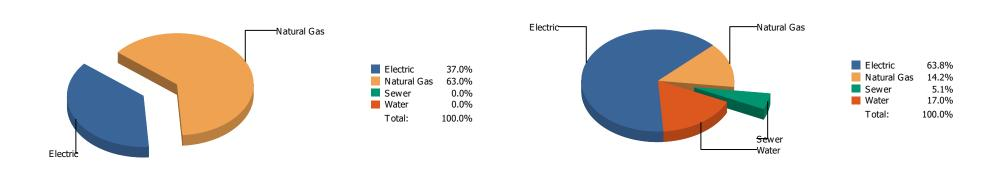




Commodity	Common Use	Energy Use	Energy Use / Area	Total Cost	Cost / Unit	Cost / Area
Place: [CHARLES] H.E. CHA	RLES 045 [BUILDING	1				
Area: 107,867 SqFt						
Billing Period: Dec 2019						
ELECTRIC	48,306.00 kWh	164,820 KBtu	1.528 KBtu/SqFt	\$6,913.54	\$0.143 /kWh	\$0.064 /SqFt
NATURALGAS	3,455.00 CCF	355,865 KBtu	3.299 KBtu/SqFt	\$1,797.28	\$0.520 /CCF	\$0.017 /SqFt
SEWER	249.00 CCF			\$855.90	\$3.437 /CCF	\$0.008 /SqFt
WATER	748.00 CCF			\$3,201.65	\$4.280 /CCF	\$0.030 /SqFt
Totals:		520,685 KBtu	4.827 KBtu/SqFt	\$12,768.37		

2/10/2020 7:22:10PM Page 22 of 106

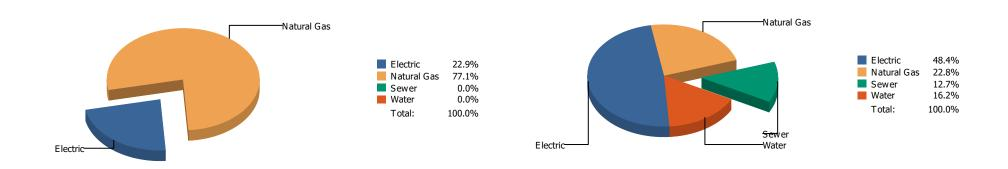




Commodity	Common Use	Energy Use	Energy Use / Area	Total Cost	Cost / Unit	Cost / Area
Place: [CIELO-VISTA] CIEL	O VISTA 151 [BUILD]	ING]				
Area: 66,034 SqFt						
Billing Period: Dec 2019						
ELECTRIC	34,600.00 kWh	118,055 KBtu	1.788 KBtu/SqFt	\$5,223.94	\$0.151 /kWh	\$0.079 /SqFt
NATURALGAS	1,949.00 CCF	200,747 KBtu	3.040 KBtu/SqFt	\$1,160.04	\$0.595 /CCF	\$0.018 /SqFt
SEWER	95.00 CCF			\$418.37	\$4.404 /CCF	\$0.006 /SqFt
WATER	253.00 CCF			\$1,388.96	\$5.490 /CCF	\$0.021 /SqFt
Totals:		318,802 KBtu	4.828 KBtu/SqFt	\$8,191.31		

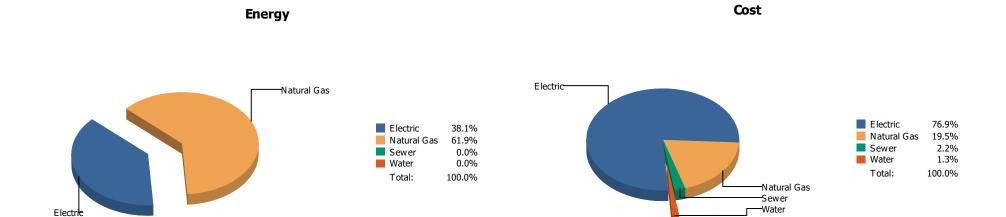
2/10/2020 7:22:10PM Page 23 of 106





Commodity	Common Use	Energy Use	Energy Use / Area	Total Cost	Cost / Unit	Cost / Area
Place: [CLARDY] CLARDY	109 [BUILDING]					
Area: 70,700 SqFt						
Billing Period: Dec 2019						
ELECTRIC	19,228.00 kWh	65,606 KBtu	0.928 KBtu/SqFt	\$2,635.60	\$0.137 /kWh	\$0.037 /SqFt
NATURALGAS	2,144.00 CCF	220,832 KBtu	3.124 KBtu/SqFt	\$1,240.90	\$0.579 /CCF	\$0.018 /SqFt
SEWER	178.00 CCF			\$690.08	\$3.877 /CCF	\$0.010 /SqFt
WATER	243.00 CCF			\$881.16	\$3.626 /CCF	\$0.012 /SqFt
Totals:		286,438 KBtu	4.051 KBtu/SqFt	\$5,447.74		

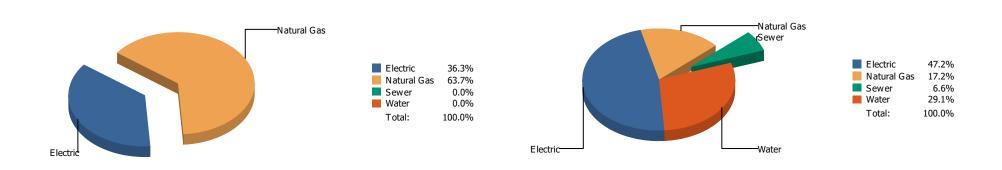
2/10/2020 7:22:10PM Page 24 of 106



Commodity	Common Use	Energy Use	Energy Use / Area	Total Cost	Cost / Unit	Cost / Area
Place: [CLENDENIN] CLEN	DENIN 149 [BUILD	DING]				
Area: 62,721 SqFt						
Billing Period: Dec 2019						
ELECTRIC	33,156.00 kWh	113,128 KBtu	1.804 KBtu/SqFt	\$3,649.45	\$0.110 /kWh	\$0.058 /SqFt
NATURALGAS	1,785.00 CCF	183,855 KBtu	2.931 KBtu/SqFt	\$927.40	\$0.520 /CCF	\$0.015 /SqFt
SEWER	2.00 CCF			\$104.85	\$52.425 /CCF	\$0.002 /SqFt
WATER	2.00 CCF			\$62.45	\$31.225 /CCF	\$0.001 /SqFt
Totals:		296,983 KBtu	4.735 KBtu/SqFt	\$4,744.15		

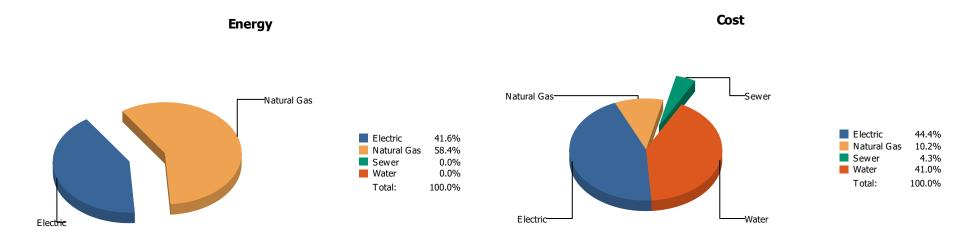
2/10/2020 7:22:10PM Page 25 of 106





Commodity	Common Use	Energy Use	Energy Use / Area	Total Cost	Cost / Unit	Cost / Area
Place: [COLDWELL] COLDW	ELL 110 [BUILD]	[NG]				
Area: 67,310 SqFt						
Billing Period: Dec 2019						
ELECTRIC	26,205.00 kWh	89,411 KBtu	1.328 KBtu/SqFt	\$3,059.69	\$0.117 /kWh	\$0.045 /SqFt
NATURALGAS	1,523.00 CCF	156,869 KBtu	2.331 KBtu/SqFt	\$1,112.70	\$0.731 /CCF	\$0.016 /SqFt
SEWER	70.00 CCF			\$425.72	\$6.082 /CCF	\$0.006 /SqFt
WATER	257.00 CCF			\$1,886.62	\$7.341 /CCF	\$0.028 /SqFt
Totals:		246,280 KBtu	3.659 KBtu/SqFt	\$6,484.73		

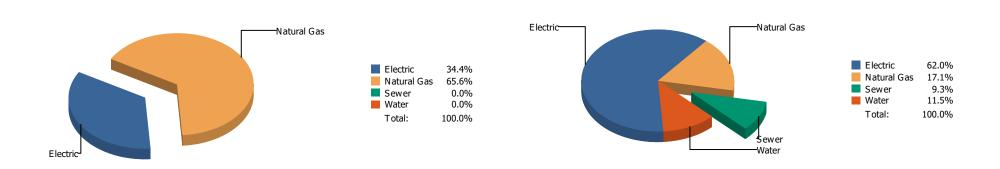
2/10/2020 7:22:10PM Page 26 of 106



Commodity	Common Use	Energy Use	Energy Use / Area	Total Cost	Cost / Unit	Cost / Area
Place: [COLLINS] COLLINS	142 [BUILDING]					
Area: 81,245 SqFt						
Billing Period: Dec 2019						
ELECTRIC	54,506.00 kWh	185,974 KBtu	2.289 KBtu/SqFt	\$6,089.82	\$0.112 /kWh	\$0.075 /SqFt
NATURALGAS	2,538.00 CCF	261,414 KBtu	3.218 KBtu/SqFt	\$1,404.23	\$0.553 /CCF	\$0.017 /SqFt
SEWER	181.00 CCF			\$595.53	\$3.290 /CCF	\$0.007 /SqFt
WATER	779.00 CCF			\$5,624.45	\$7.220 /CCF	\$0.069 /SqFt
Totals:		447,388 KBtu	5.507 KBtu/SqFt	\$13,714.03		

2/10/2020 7:22:10PM Page 27 of 106

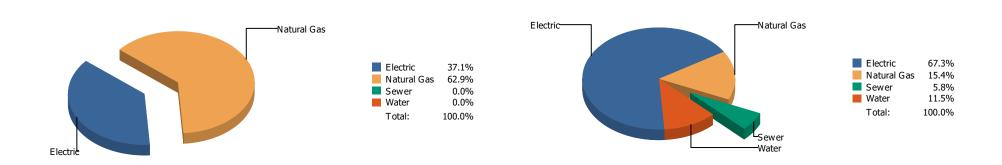




Commodity	Common Use	Energy Use	Energy Use / Area	Total Cost	Cost / Unit	Cost / Area
Place: [COOLEY] COOLEY	111 [BUILDING]					
Area: 95,590 SqFt						
Billing Period: Dec 2019						
ELECTRIC	53,000.00 kWh	180,836 KBtu	1.892 KBtu/SqFt	\$6,395.65	\$0.121 /kWh	\$0.067 /SqFt
NATURALGAS	3,350.00 CCF	345,050 KBtu	3.610 KBtu/SqFt	\$1,766.85	\$0.527 /CCF	\$0.018 /SqFt
SEWER	174.00 CCF			\$963.36	\$5.537 /CCF	\$0.010 /SqFt
WATER	283.00 CCF			\$1,182.21	\$4.177 /CCF	\$0.012 /SqFt
Totals:		525,886 KBtu	5.501 KBtu/SqFt	\$10,308.07		

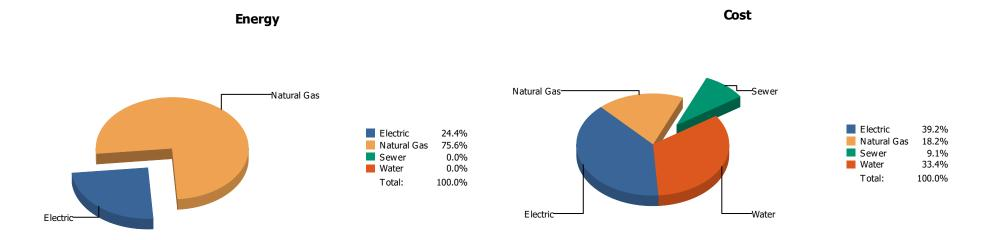
2/10/2020 7:22:10PM Page 28 of 106





Commodity	Common Use	Energy Use	Energy Use / Area	Total Cost	Cost / Unit	Cost / Area
Place: [CORONADO] CORON	IADO 005 [BUILDIN	[G]				
Area: 406,757 SqFt						
Billing Period: Dec 2019						
ELECTRIC	158,721.00 kWh	541,556 KBtu	1.331 KBtu/SqFt	\$18,282.37	\$0.115 /kWh	\$0.044 /SqFt
NATURALGAS	8,909.00 CCF	917,627 KBtu	2.256 KBtu/SqFt	\$4,198.64	\$0.471 /CCF	\$0.010 /SqFt
SEWER	522.00 CCF			\$1,568.06	\$3.004 /CCF	\$0.004 /SqFt
WATER	1,234.00 CCF			\$3,130.29	\$2.537 /CCF	\$0.007 /SqFt
Totals:		1,459,183 KBtu	3.587 KBtu/SqFt	\$27,179.36		

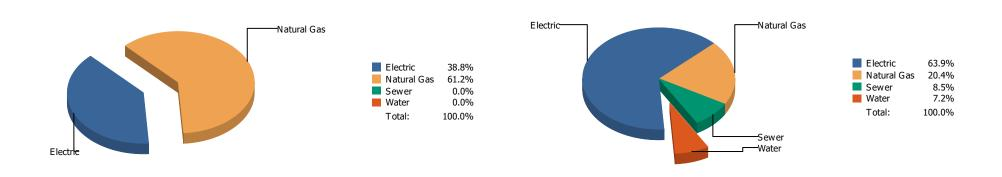
2/10/2020 7:22:10PM Page 29 of 106



Commodity	Common Use	Energy Use	Energy Use / Area	Total Cost	Cost / Unit	Cost / Area
Place: [CROCKETT_1] CROC	CKETT 112 [BUILDIN	IG]				
Area: 92,585 SqFt						
Billing Period: Dec 2019						
ELECTRIC	19,912.00 kWh	67,940 KBtu	0.734 KBtu/SqFt	\$2,239.99	\$0.112 /kWh	\$0.024 /SqFt
NATURALGAS	2,048.00 CCF	210,944 KBtu	2.278 KBtu/SqFt	\$1,040.81	\$0.508 /CCF	\$0.011 /SqFt
SEWER	106.00 CCF			\$520.55	\$4.911 /CCF	\$0.006 /SqFt
WATER	360.00 CCF			\$1,909.52	\$5.304 /CCF	\$0.020 /SqFt
Totals:		278,884 KBtu	3.012 KBtu/SqFt	\$5,710.87		

2/10/2020 7:22:10PM Page 30 of 106

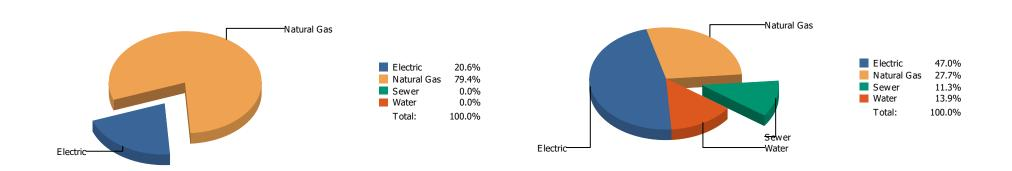




Commodity	Common Use	Energy Use	Energy Use / Area	Total Cost	Cost / Unit	Cost / Area
	440 (500)					
Place: [CROSBY] CROSBY	113 [BUILDING]					
Area: 83,100 SqFt						
Billing Period: Dec 2019						
ELECTRIC	25,168.00 kWh	85,873 KBtu	1.033 KBtu/SqFt	\$2,740.84	\$0.109 /kWh	\$0.033 /SqFt
NATURALGAS	1,313.00 CCF	135,239 KBtu	1.627 KBtu/SqFt	\$873.11	\$0.665 /CCF	\$0.010 /SqFt
SEWER	80.00 CCF			\$366.26	\$4.578 /CCF	\$0.004 /SqFt
WATER	76.00 CCF			\$306.54	\$4.033 /CCF	\$0.004 /SqFt
Totals:		221,112 KBtu	2.661 KBtu/SqFt	\$4,286.75		

2/10/2020 7:22:10PM Page 31 of 106

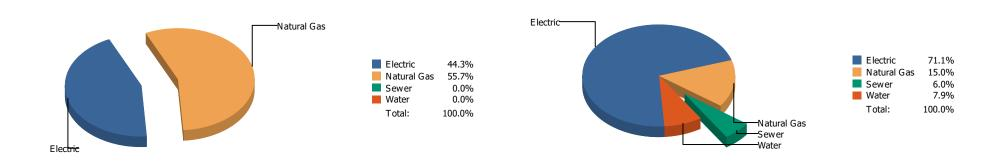




Commodity	Common Use	Energy Use	Energy Use / Area	Total Cost	Cost / Unit	Cost / Area
Place: [DOUGLASS] DOUGL	ASS 114 [BUILDI	NG]				
Area: 86,903 SqFt						
Billing Period: Dec 2019						
ELECTRIC	18,852.00 kWh	64,323 KBtu	0.740 KBtu/SqFt	\$2,298.60	\$0.122 /kWh	\$0.026 /SqFt
NATURALGAS	2,414.00 CCF	248,642 KBtu	2.861 KBtu/SqFt	\$1,353.48	\$0.561 /CCF	\$0.016 /SqFt
SEWER	134.00 CCF			\$553.84	\$4.133 /CCF	\$0.006 /SqFt
WATER	187.00 CCF			\$680.51	\$3.639 /CCF	\$0.008 /SqFt
Totals:		312,965 KBtu	3.601 KBtu/SqFt	\$4,886.43		

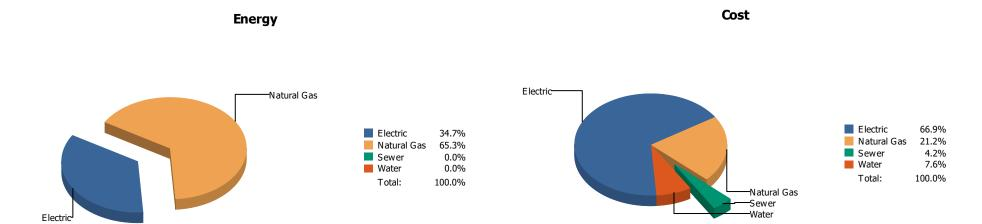
2/10/2020 7:22:10PM Page 32 of 106





Commodity	Common Use	Energy Use	Energy Use / Area	Total Cost	Cost / Unit	Cost / Area
Place: [DOWELL] DOWELL	115 [BUILDING]					
Area: 55,801 SqFt						
Billing Period: Dec 2019						
ELECTRIC	19,892.00 kWh	67,872 KBtu	1.216 KBtu/SqFt	\$2,450.17	\$0.123 /kWh	\$0.044 /SqFt
NATURALGAS	829.00 CCF	85,387 KBtu	1.530 KBtu/SqFt	\$515.34	\$0.622 /CCF	\$0.009 /SqFt
SEWER	61.00 CCF			\$205.72	\$3.372 /CCF	\$0.004 /SqFt
WATER	78.00 CCF			\$273.84	\$3.511 /CCF	\$0.005 /SqFt
Totals:		153,259 KBtu	2.747 KBtu/SqFt	\$3,445.07		

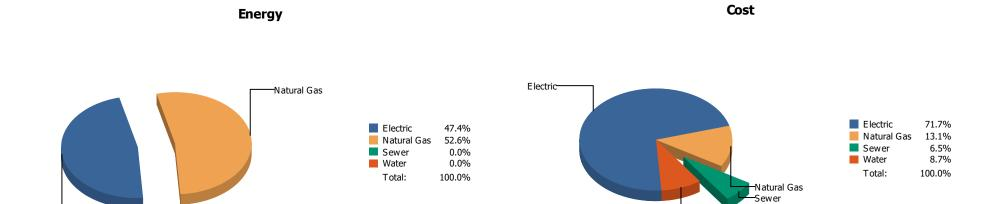
2/10/2020 7:22:10PM Page 33 of 106



Commodity	Common Use	Energy Use	Energy Use / Area	Total Cost	Cost / Unit	Cost / Area
Place: [DRHORNEDOMIDDLI	ESCHOOL_1] DR. HORNEDO MI	DDLE SCHOOL 058 [BI	UILDING]			
Area: 184,871 SqFt						
Billing Period: Dec 2019						
ELECTRIC	75,800.00 kWh	258,630 KBtu	1.399 KBtu/SqFt	\$6,915.90	\$0.091 /kWh	\$0.037 /SqFt
NATURALGAS	4,724.00 CCF	486,572 KBtu	2.632 KBtu/SqFt	\$2,194.64	\$0.465 /CCF	\$0.012 /SqFt
SEWER	46.00 CCF			\$437.72	\$9.516 /CCF	\$0.002 /SqFt
WATER	158.00 CCF			\$782.04	\$4.950 /CCF	\$0.004 /SqFt
Totals:		745,202 KBtu	4.031 KBtu/SqFt	\$10,330.30		

2/10/2020 7:22:10PM Page 34 of 106

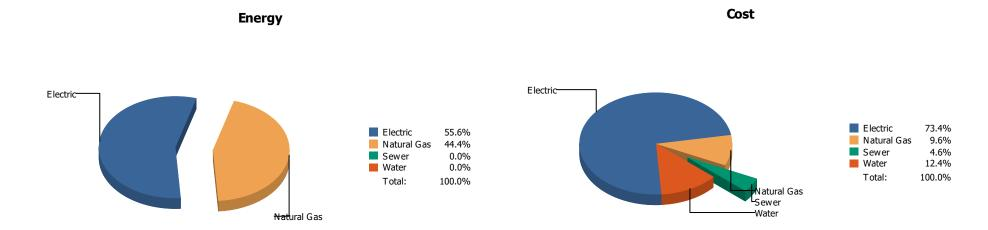
-Water



Electric

Commodity	Common Use	Energy Use	Energy Use / Area	Total Cost	Cost / Unit	Cost / Area
Place: [ED-CENTER] I	ED CENTER 919	[BUILDING]				
Area: 220,243 SqFt						
Billing Period: Dec 2019)					
ELECTRIC	180,682.00 kWh	616,487 KBtu	2.799 KBtu/SqFt	\$17,452.58	\$0.097 /kWh	\$0.079 /SqFt
NATURALGAS	6,653.00 CCF	685,259 KBtu	3.111 KBtu/SqFt	\$3,187.75	\$0.479 /CCF	\$0.014 /SqFt
SEWER	355.00 CCF			\$1,578.45	\$4.446 /CCF	\$0.007 /SqFt
WATER	534.00 CCF			\$2,108.04	\$3.948 /CCF	\$0.009 /SqFt
Totals:		1,301,746 KBtu	5.910 KBtu/SqFt	\$24,326.82		

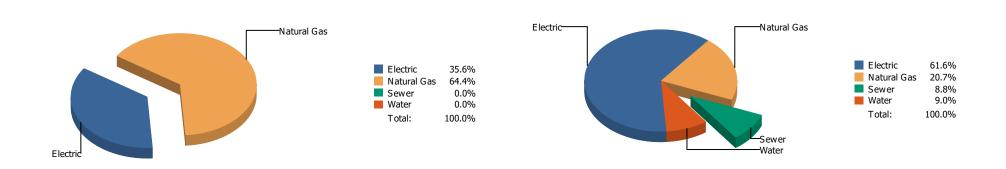
2/10/2020 7:22:10PM Page 35 of 106



Commodity	Common Use	Energy Use	Energy Use / Area	Total Cost	Cost / Unit	Cost / Area
Disco. [El DACO HICH]	EL DACO UTCU	OOG [DUITEDING]				
Place: [EL-PASO-HIGH]	EL PASO HIGH	006 [BUILDING]				
Area: 236,062 SqFt						
Billing Period: Dec 2019						
ELECTRIC	127,907.00 kWh	436,419 KBtu	1.849 KBtu/SqFt	\$17,041.10	\$0.133 /kWh	\$0.072 /SqFt
NATURALGAS	3,381.00 CCF	348,243 KBtu	1.475 KBtu/SqFt	\$2,220.39	\$0.657 /CCF	\$0.009 /SqFt
SEWER	191.00 CCF			\$1,059.82	\$5.549 /CCF	\$0.004 /SqFt
WATER	681.00 CCF			\$2,882.81	\$4.233 /CCF	\$0.012 /SqFt
Totals:		784,662 KBtu	3.324 KBtu/SqFt	\$23,204.12		

2/10/2020 7:22:10PM Page 36 of 106

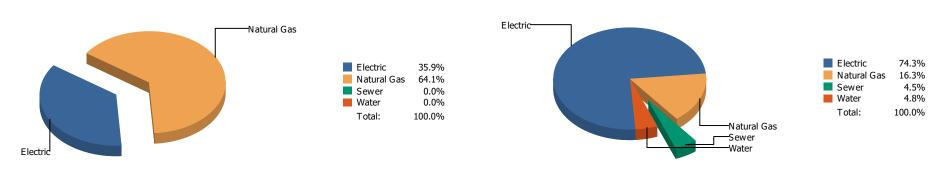




Commodity	Common Use	Energy Use	Energy Use / Area	Total Cost	Cost / Unit	Cost / Area
Place: [FANNIN] FANNIN	116 [BUILDING]					
Area: 73,291 SqFt						
Billing Period: Dec 2019						
ELECTRIC	33,728.00 kWh	115,080 KBtu	1.570 KBtu/SqFt	\$3,941.99	\$0.117 /kWh	\$0.054 /SqFt
NATURALGAS	2,018.00 CCF	207,854 KBtu	2.836 KBtu/SqFt	\$1,325.48	\$0.657 /CCF	\$0.018 /SqFt
SEWER	116.00 CCF			\$562.36	\$4.848 /CCF	\$0.008 /SqFt
WATER	124.00 CCF			\$574.10	\$4.630 /CCF	\$0.008 /SqFt
Totals:		322,934 KBtu	4.406 KBtu/SqFt	\$6,403.93		

2/10/2020 7:22:10PM Page 37 of 106

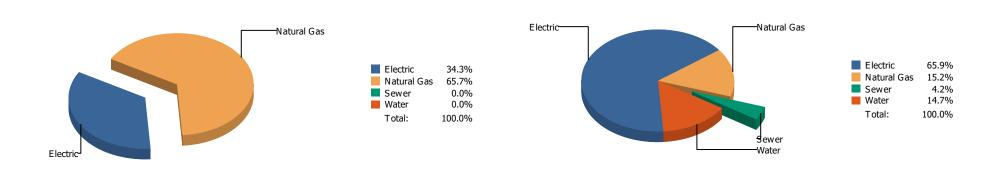




Commodity	Common Use	Energy Use	Energy Use / Area	Total Cost	Cost / Unit	Cost / Area
Place: [FRANKLIN] FRAN	KLIN HIGH SCHOOL	010 [BUILDING]				
Area: 329,377 SqFt						
Billing Period: Dec 2019						
ELECTRIC	126,289.00 kWh	430,898 KBtu	1.308 KBtu/SqFt	\$16,123.42	\$0.128 /kWh	\$0.049 /SqFt
NATURALGAS	7,455.00 CCF	767,865 KBtu	2.331 KBtu/SqFt	\$3,538.83	\$0.475 /CCF	\$0.011 /SqFt
SEWER	309.00 CCF			\$979.50	\$3.170 /CCF	\$0.003 /SqFt
WATER	288.00 CCF			\$1,049.27	\$3.643 /CCF	\$0.003 /SqFt
Totals:		1,198,763 KBtu	3.639 KBtu/SqFt	\$21,691.02		

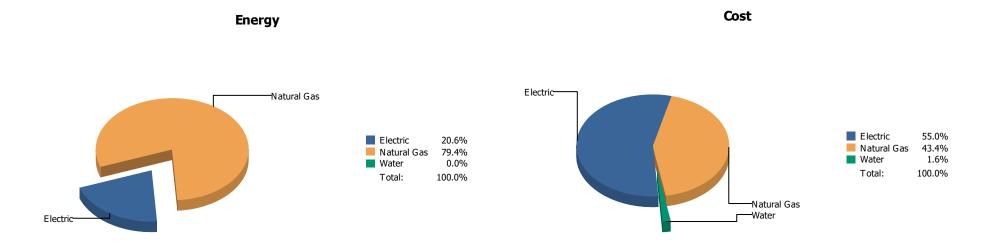
2/10/2020 7:22:10PM Page 38 of 106





Commodity	Common Use	Energy Use	Energy Use / Area	Total Cost	Cost / Unit	Cost / Area
Place: [FRANKLIN9THGRADI	ECENTER_2] FRANKLIN 9TH 0	GRADE CENTER 053 [BU	UILDING]			
Area: 193,158 SqFt						
Billing Period: Dec 2019						
ELECTRIC	76,800.00 kWh	262,042 KBtu	1.357 KBtu/SqFt	\$9,744.43	\$0.127 /kWh	\$0.050 /SqFt
NATURALGAS	4,863.00 CCF	500,889 KBtu	2.593 KBtu/SqFt	\$2,254.56	\$0.464 /CCF	\$0.012 /SqFt
SEWER	133.00 CCF			\$616.94	\$4.639 /CCF	\$0.003 /SqFt
WATER	935.00 CCF			\$2,180.80	\$2.332 /CCF	\$0.011 /SqFt
Totals:		762,931 KBtu	3.950 KBtu/SqFt	\$14,796.73		

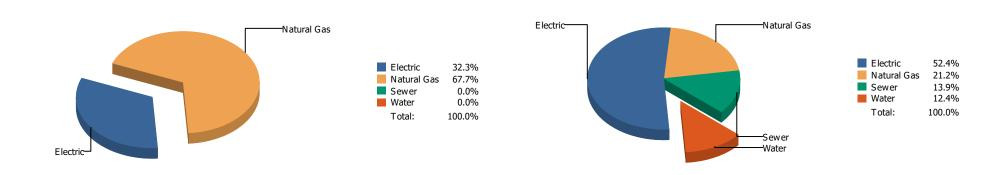
2/10/2020 7:22:10PM Page 39 of 106



Commodity	Common Use	Energy Use	Energy Use / Area	Total Cost	Cost / Unit	Cost / Area
Place: [GAMBLE] JAMES GA	MBLE WAREHOUSE [BUILDING	G]				
Area: 53,241 SqFt						
Billing Period: Dec 2019						
ELECTRIC	25,700.00 kWh	87,688 KBtu	1.647 KBtu/SqFt	\$1,995.20	\$0.078 /kWh	\$0.037 /SqFt
NATURALGAS	3,283.00 CCF	338,149 KBtu	6.351 KBtu/SqFt	\$1,573.37	\$0.479 /CCF	\$0.030 /SqFt
WATER	0.00 CCF			\$56.66	\$0.000 /CCF	\$0.001 /SqFt
Totals:		425,837 KBtu	7.998 KBtu/SqFt	\$3,625.23		

2/10/2020 7:22:10PM Page 40 of 106

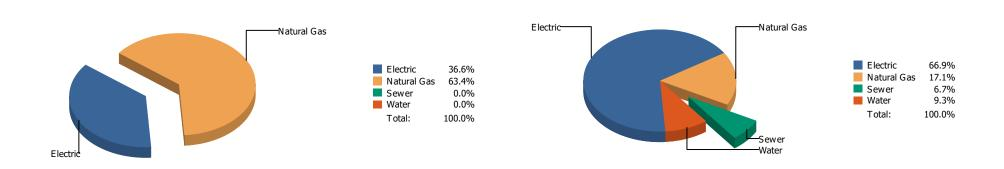




Commodity	Common Use	Energy Use	Energy Use / Area	Total Cost	Cost / Unit	Cost / Area
Place: [GREEN] GREEN EL	EMENTARY SCHOOL	162 [BUILDING]				
Area: 88,156 SqFt						
Billing Period: Dec 2019						
ELECTRIC	27,900.00 kWh	95,195 KBtu	1.080 KBtu/SqFt	\$2,828.10	\$0.101 /kWh	\$0.032 /SqFt
NATURALGAS	1,939.00 CCF	199,717 KBtu	2.265 KBtu/SqFt	\$1,145.86	\$0.591 /CCF	\$0.013 /SqFt
SEWER	149.00 CCF			\$750.63	\$5.038 /CCF	\$0.008 /SqFt
WATER	108.00 CCF			\$670.04	\$6.204 /CCF	\$0.008 /SqFt
Totals:		294,912 KBtu	3.345 KBtu/SqFt	\$5,394.63		

2/10/2020 7:22:10PM Page 41 of 106

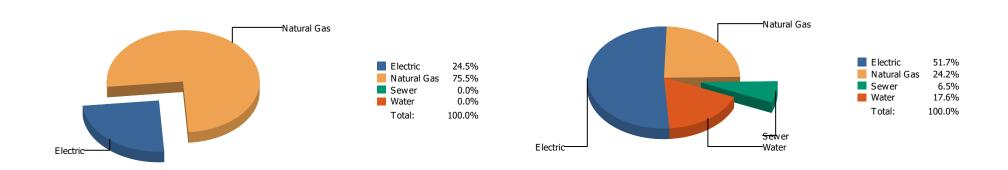




Commodity	Common Use	Energy Use	Energy Use / Area	Total Cost	Cost / Unit	Cost / Area
Place: [GUERRERO]	ROSA GUERRERO ELEMENTARY	163 [BUILDING]				
Area: 88,641 SqFt						
Billing Period: Dec 201	19					
ELECTRIC	37,920.00 kWh	129,383 KBtu	1.460 KBtu/SqFt	\$5,156.33	\$0.136 /kWh	\$0.058 /SqFt
NATURALGAS	2,178.00 CCF	224,334 KBtu	2.531 KBtu/SqFt	\$1,316.16	\$0.604 /CCF	\$0.015 /SqFt
SEWER	94.00 CCF			\$517.04	\$5.500 /CCF	\$0.006 /SqFt
WATER	232.00 CCF			\$716.50	\$3.088 /CCF	\$0.008 /SqFt
Totals:		353,717 KBtu	3.990 KBtu/SqFt	\$7,706.03		

2/10/2020 7:22:10PM Page 42 of 106

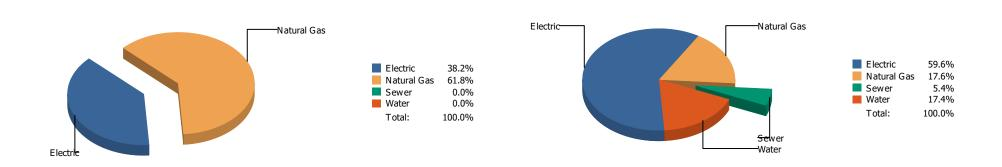




Commodity	Common Use	Energy Use	Energy Use / Area	Total Cost	Cost / Unit	Cost / Area
Place: [GUILLEN] GUILLEN	044 [BUILDING]					
Area: 223,773 SqFt						
Billing Period: Dec 2019						
ELECTRIC	67,489.00 kWh	230,272 KBtu	1.029 KBtu/SqFt	\$7,058.44	\$0.105 /kWh	\$0.031 /SqFt
NATURALGAS	6,901.00 CCF	710,803 KBtu	3.176 KBtu/SqFt	\$3,305.95	\$0.479 /CCF	\$0.015 /SqFt
SEWER	272.00 CCF			\$883.72	\$3.249 /CCF	\$0.004 /SqFt
WATER	512.00 CCF			\$2,406.17	\$4.700 /CCF	\$0.011 /SqFt
Totals:		941,075 KBtu	4.205 KBtu/SqFt	\$13,654.28		

2/10/2020 7:22:10PM Page 43 of 106

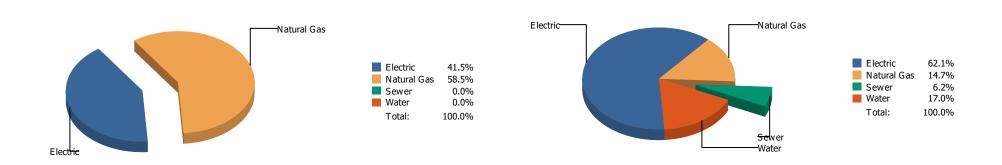




Commodity	Common Use	Energy Use	Energy Use / Area	Total Cost	Cost / Unit	Cost / Area
Place: [HART] HART	118 [BUILDING]					
Area: 63,357 SqFt						
Billing Period: Dec 2019						
ELECTRIC	41,880.00 kWh	142,895 KBtu	2.255 KBtu/SqFt	\$3,833.46	\$0.092 /kWh	\$0.061 /SqFt
NATURALGAS	2,241.00 CCF	230,823 KBtu	3.643 KBtu/SqFt	\$1,128.89	\$0.504 /CCF	\$0.018 /SqFt
SEWER	61.00 CCF			\$348.33	\$5.710 /CCF	\$0.005 /SqFt
WATER	197.00 CCF			\$1,116.05	\$5.665 /CCF	\$0.018 /SqFt
Totals:		373,718 KBtu	5.899 KBtu/SqFt	\$6,426.73		

2/10/2020 7:22:10PM Page 44 of 106

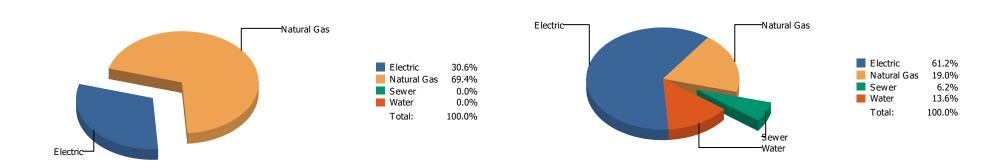




Commodity	Common Use	Energy Use	Energy Use / Area	Total Cost	Cost / Unit	Cost / Area
Place: [HAWKINS] HAWKIN	S 119 [BUILDING	1				
Area: 57,207 SqFt						
Billing Period: Dec 2019						
ELECTRIC	28,061.00 kWh	95,744 KBtu	1.674 KBtu/SqFt	\$3,067.56	\$0.109 /kWh	\$0.053 /SqFt
NATURALGAS	1,309.00 CCF	134,827 KBtu	2.357 KBtu/SqFt	\$724.98	\$0.554 /CCF	\$0.013 /SqFt
SEWER	50.00 CCF			\$304.46	\$6.089 /CCF	\$0.005 /SqFt
WATER	137.00 CCF			\$839.63	\$6.129 /CCF	\$0.015 /SqFt
Totals:		230,571 KBtu	4.030 KBtu/SqFt	\$4,936.63		


2/10/2020 7:22:10PM Page 45 of 106

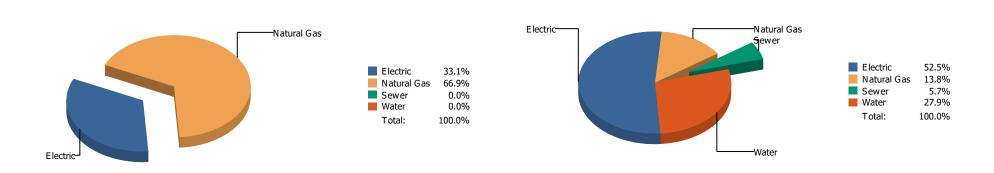




Commodity	Common Use	Energy Use	Energy Use / Area	Total Cost	Cost / Unit	Cost / Area
Place: [HENDERSO] HENDE	RSON 041 [BUILDI	NG]				
Area: 145,254 SqFt						
Billing Period: Dec 2019						
ELECTRIC	33,162.00 kWh	113,149 KBtu	0.779 KBtu/SqFt	\$3,986.94	\$0.120 /kWh	\$0.027 /SqFt
NATURALGAS	2,497.00 CCF	257,191 KBtu	1.771 KBtu/SqFt	\$1,239.80	\$0.497 /CCF	\$0.009 /SqFt
SEWER	147.00 CCF			\$403.55	\$2.745 /CCF	\$0.003 /SqFt
WATER	220.00 CCF			\$887.88	\$4.036 /CCF	\$0.006 /SqFt
Totals:		370,340 KBtu	2.550 KBtu/SqFt	\$6,518.17		

2/10/2020 7:22:10PM Page 46 of 106






Commodity	Common Use	Energy Use	Energy Use / Area	Total Cost	Cost / Unit	Cost / Area
Disco. [UEDDEDA 1] L	JEDDEDA ELEMENTADV	174 [PUTI DINC]				
Place: [HERRERA_1] H	TEKKEKA ELEMENTAKT	174 [BUILDING]				
Area: 86,275 SqFt						
Billing Period: Dec 2019						
ELECTRIC	40,800.00 kWh	139,210 KBtu	1.614 KBtu/SqFt	\$5,101.18	\$0.125 /kWh	\$0.059 /SqFt
NATURALGAS	2,728.00 CCF	280,984 KBtu	3.257 KBtu/SqFt	\$1,339.89	\$0.491 /CCF	\$0.016 /SqFt
SEWER	104.00 CCF			\$557.20	\$5.358 /CCF	\$0.006 /SqFt
WATER	504.00 CCF			\$2,710.73	\$5.378 /CCF	\$0.031 /SqFt
Totals:		420,194 KBtu	4.870 KBtu/SqFt	\$9,709.00		

2/10/2020 7:22:10PM Page 47 of 106

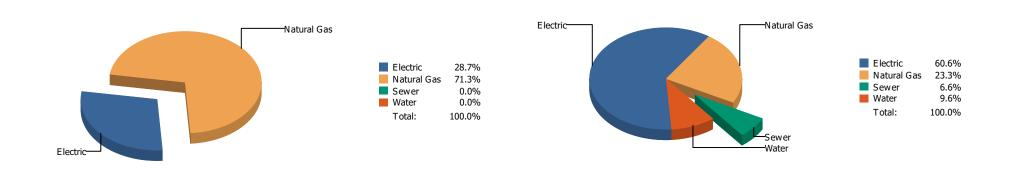




Commodity	Common Use	Energy Use	Energy Use / Area	Total Cost	Cost / Unit	Cost / Area
Place: [HIGHLAND] H Area: 33,705 SqFt	IGHLAND/ANNEX 120 [[BUILDING]				
Billing Period: Dec 2019						
ELECTRIC	28,720.00 kWh	97,993 KBtu	2.907 KBtu/SqFt	\$1,543.48	\$0.054 /kWh	\$0.046 /SqFt
Totals:		97,993 KBtu	2.907 KBtu/SqFt	\$1,543.48		

2/10/2020 7:22:10PM Page 48 of 106

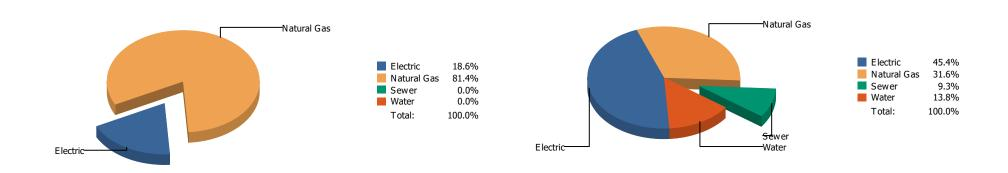




Commodity	Common Use	Energy Use	Energy Use / Area	Total Cost	Cost / Unit	Cost / Area
Place: [HILLSIDE] HILLSIDE	121 [BUILDING]					
Area: 80,656 SqFt						
Billing Period: Dec 2019						
ELECTRIC	36,104.00 kWh	123,187 KBtu	1.527 KBtu/SqFt	\$4,550.25	\$0.126 /kWh	\$0.056 /SqFt
NATURALGAS	2,975.00 CCF	306,425 KBtu	3.799 KBtu/SqFt	\$1,749.94	\$0.588 /CCF	\$0.022 /SqFt
SEWER	83.00 CCF			\$494.38	\$5.956 /CCF	\$0.006 /SqFt
WATER	171.00 CCF			\$719.88	\$4.210 /CCF	\$0.009 /SqFt
Totals:		429,612 KBtu	5.326 KBtu/SqFt	\$7,514.45		

2/10/2020 7:22:10PM Page 49 of 106

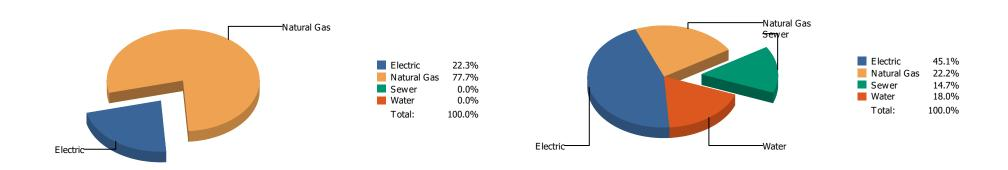




Commodity	Common Use	Energy Use	Energy Use / Area	Total Cost	Cost / Unit	Cost / Area
Place: [HOUSTON] HOUSTO	N 122 [BUILDING]					
Area: 84,178 SqFt						
Billing Period: Dec 2019						
ELECTRIC	18,000.00 kWh	61,416 KBtu	0.730 KBtu/SqFt	\$2,067.82	\$0.115 /kWh	\$0.025 /SqFt
NATURALGAS	2,601.00 CCF	267,903 KBtu	3.183 KBtu/SqFt	\$1,436.97	\$0.552 /CCF	\$0.017 /SqFt
SEWER	48.00 CCF			\$422.28	\$8.798 /CCF	\$0.005 /SqFt
WATER	71.00 CCF			\$626.66	\$8.826 /CCF	\$0.007 /SqFt
Totals:		329,319 KBtu	3.912 KBtu/SqFt	\$4,553.73		

2/10/2020 7:22:10PM Page 50 of 106

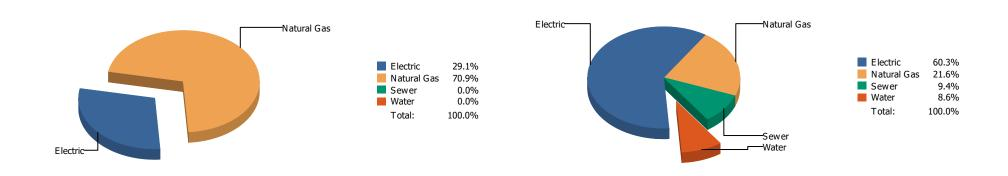




Commodity	Common Use	Energy Use	Energy Use / Area	Total Cost	Cost / Unit	Cost / Area
Place: [HUGHEY] HUGHEY	123 [BUILDING]					
Area: 74,815 SqFt						
Billing Period: Dec 2019						
ELECTRIC	25,402.00 kWh	86,672 KBtu	1.158 KBtu/SqFt	\$3,511.33	\$0.138 /kWh	\$0.047 /SqFt
NATURALGAS	2,924.00 CCF	301,172 KBtu	4.026 KBtu/SqFt	\$1,732.61	\$0.593 /CCF	\$0.023 /SqFt
SEWER	350.00 CCF			\$1,145.13	\$3.272 /CCF	\$0.015 /SqFt
WATER	410.00 CCF			\$1,401.57	\$3.418 /CCF	\$0.019 /SqFt
Totals:		387,844 KBtu	5.184 KBtu/SqFt	\$7,790.64		

2/10/2020 7:22:10PM Page 51 of 106

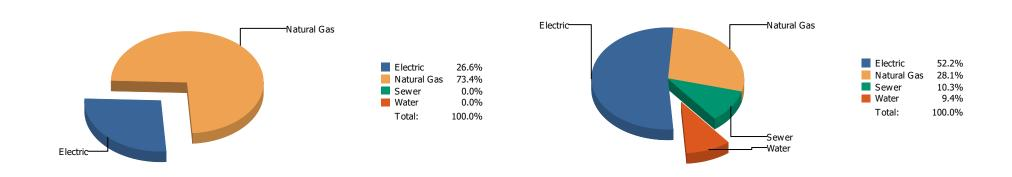




Commodity	Common Use	Energy Use	Energy Use / Area	Total Cost	Cost / Unit	Cost / Area
Place: [IRVIN] IRVIN	008 [BUILDING]					
Area: 303,804 SqFt						
Billing Period: Dec 2019						
ELECTRIC	95,605.00 kWh	326,204 KBtu	1.074 KBtu/SqFt	\$9,745.03	\$0.102 /kWh	\$0.032 /SqFt
NATURALGAS	7,734.00 CCF	796,602 KBtu	2.622 KBtu/SqFt	\$3,492.45	\$0.452 /CCF	\$0.011 /SqFt
SEWER	633.00 CCF			\$1,526.65	\$2.412 /CCF	\$0.005 /SqFt
WATER	523.00 CCF			\$1,396.03	\$2.669 /CCF	\$0.005 /SqFt
Totals:		1,122,806 KBtu	3.696 KBtu/SqFt	\$16,160.16		

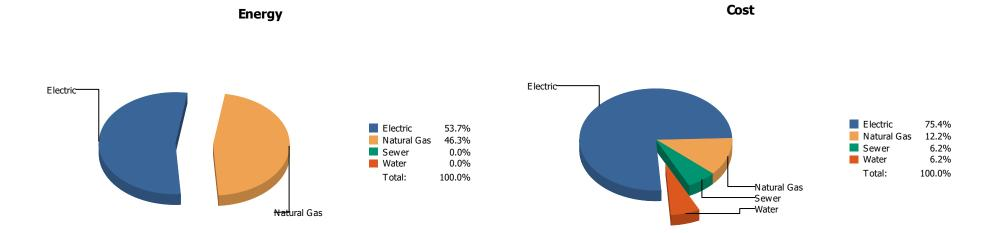
2/10/2020 7:22:10PM Page 52 of 106





Commodity	Common Use	Energy Use	Energy Use / Area	Total Cost	Cost / Unit	Cost / Area
Place: [JEFFERSN] JEFFERS	ON 009 [BUILDING	G]				
Area: 257,708 SqFt						
Billing Period: Dec 2019						
ELECTRIC	94,690.00 kWh	323,082 KBtu	1.254 KBtu/SqFt	\$9,248.77	\$0.098 /kWh	\$0.036 /SqFt
NATURALGAS	8,646.00 CCF	890,538 KBtu	3.456 KBtu/SqFt	\$4,979.99	\$0.576 /CCF	\$0.019 /SqFt
SEWER	612.00 CCF			\$1,818.34	\$2.971 /CCF	\$0.007 /SqFt
WATER	433.00 CCF			\$1,662.56	\$3.840 /CCF	\$0.006 /SqFt
Totals:		1,213,620 KBtu	4.709 KBtu/SqFt	\$17,709.66		

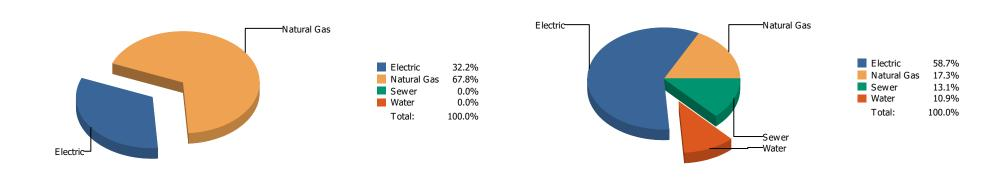
2/10/2020 7:22:10PM Page 53 of 106



Commodity	Common Use	Energy Use	Energy Use / Area	Total Cost	Cost / Unit	Cost / Area
Place: [JOHNSON] L.B. JOH	INSON 155 [BUILDIN	NG]				
Area: 87,993 SqFt						
Billing Period: Dec 2019						
ELECTRIC	36,300.00 kWh	123,856 KBtu	1.408 KBtu/SqFt	\$4,641.04	\$0.128 /kWh	\$0.053 /SqFt
NATURALGAS	1,037.00 CCF	106,811 KBtu	1.214 KBtu/SqFt	\$751.86	\$0.725 /CCF	\$0.008 /SqFt
SEWER	77.00 CCF			\$381.29	\$4.952 /CCF	\$0.004 /SqFt
WATER	69.00 CCF			\$379.07	\$5.494 /CCF	\$0.004 /SqFt
Totals:		230,667 KBtu	2.621 KBtu/SqFt	\$6,153.26		

2/10/2020 7:22:10PM Page 54 of 106

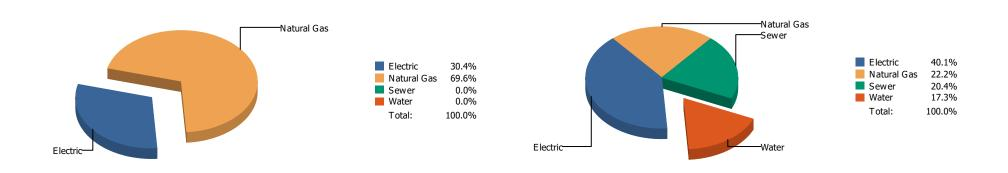




Commodity	Common Use	Energy Use	Energy Use / Area	Total Cost	Cost / Unit	Cost / Area
Place: [KOHLBERG] KOHI	BERG ELEMENTARY [BUILDING	G]				
Area: 99,884 SqFt						
Billing Period: Dec 2019						
ELECTRIC	33,940.00 kWh	115,803 KBtu	1.159 KBtu/SqFt	\$4,512.19	\$0.133 /kWh	\$0.045 /SqFt
NATURALGAS	2,367.00 CCF	243,801 KBtu	2.441 KBtu/SqFt	\$1,331.75	\$0.563 /CCF	\$0.013 /SqFt
SEWER	342.00 CCF			\$1,007.25	\$2.945 /CCF	\$0.010 /SqFt
WATER	251.00 CCF			\$840.67	\$3.349 /CCF	\$0.008 /SqFt
Totals:		359,604 KBtu	3.600 KBtu/SqFt	\$7,691.86		

2/10/2020 7:22:10PM Page 55 of 106

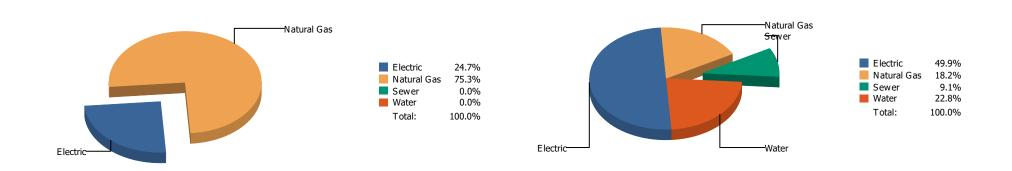




Commodity	Common Use	Energy Use	Energy Use / Area	Total Cost	Cost / Unit	Cost / Area
Place: [LAMAR] LAMAR	125 [BUILDING]					
Area: 76,252 SqFt						
Billing Period: Dec 2019						
ELECTRIC	15,900.00 kWh	54,251 KBtu	0.711 KBtu/SqFt	\$1,752.53	\$0.110 /kWh	\$0.023 /SqFt
NATURALGAS	1,208.00 CCF	124,424 KBtu	1.632 KBtu/SqFt	\$973.50	\$0.806 /CCF	\$0.013 /SqFt
SEWER	168.00 CCF			\$892.15	\$5.310 /CCF	\$0.012 /SqFt
WATER	127.00 CCF			\$757.47	\$5.964 /CCF	\$0.010 /SqFt
Totals:		178,675 KBtu	2.343 KBtu/SqFt	\$4,375.65		

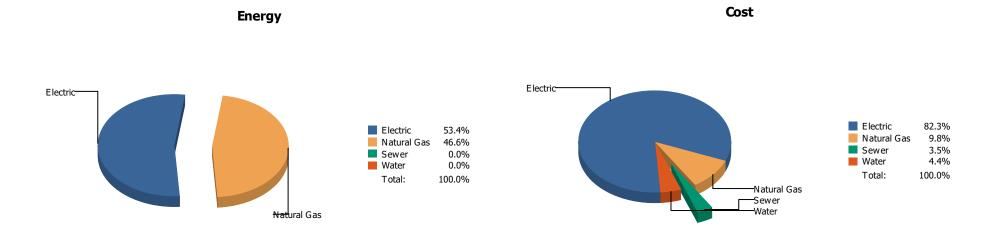
2/10/2020 7:22:10PM Page 56 of 106





Commodity	Common Use	Energy Use	Energy Use / Area	Total Cost	Cost / Unit	Cost / Area
Place: [LEE] LEE	150 [BUILDING]					
Area: 78,368 SqFt						
Billing Period: Dec 2019						
ELECTRIC	23,140.00 kWh	78,954 KBtu	1.007 KBtu/SqFt	\$3,194.75	\$0.138 /kWh	\$0.041 /SqFt
NATURALGAS	2,340.00 CCF	241,020 KBtu	3.075 KBtu/SqFt	\$1,166.70	\$0.499 /CCF	\$0.015 /SqFt
SEWER	76.00 CCF			\$579.58	\$7.626 /CCF	\$0.007 /SqFt
WATER	183.00 CCF			\$1,460.25	\$7.980 /CCF	\$0.019 /SqFt
Totals:		319,974 KBtu	4.083 KBtu/SqFt	\$6,401.28		

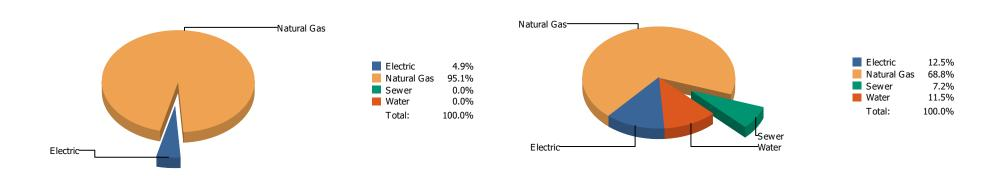
2/10/2020 7:22:10PM Page 57 of 106



Commodity	Common Use	Energy Use	Energy Use / Area	Total Cost	Cost / Unit	Cost / Area
Place: [LINCOLN] LINCOLN	051 [BUILDING]					
Area: 163,678 SqFt						
Billing Period: Dec 2019						
ELECTRIC	84,370.00 kWh	287,870 KBtu	1.759 KBtu/SqFt	\$10,172.12	\$0.121 /kWh	\$0.062 /SqFt
NATURALGAS	2,439.00 CCF	251,217 KBtu	1.535 KBtu/SqFt	\$1,214.65	\$0.498 /CCF	\$0.007 /SqFt
SEWER	99.00 CCF			\$426.61	\$4.309 /CCF	\$0.003 /SqFt
WATER	144.00 CCF			\$547.07	\$3.799 /CCF	\$0.003 /SqFt
Totals:		539,087 KBtu	3.294 KBtu/SqFt	\$12,360.45		

2/10/2020 7:22:10PM Page 58 of 106

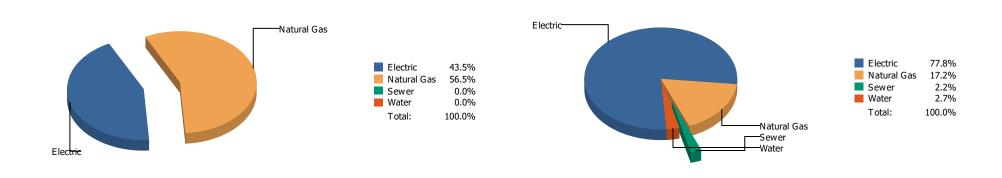




Commodity	Common Use	Energy Use	Energy Use / Area	Total Cost	Cost / Unit	Cost / Area
Place: [LIVE-MAT] LIVE MA	ATERIAL CENTER 929 [BUILDING]				
Area: 2,483 SqFt						
Billing Period: Dec 2019						
ELECTRIC	257.00 kWh	877 KBtu	0.353 KBtu/SqFt	\$66.86	\$0.260 /kWh	\$0.027 /SqFt
NATURALGAS	166.00 CCF	17,098 KBtu	6.886 KBtu/SqFt	\$369.46	\$2.226 /CCF	\$0.149 /SqFt
SEWER	3.00 CCF			\$38.88	\$12.960 /CCF	\$0.016 /SqFt
WATER	16.00 CCF			\$61.78	\$3.861 /CCF	\$0.025 /SqFt
Totals:		17,975 KBtu	7.239 KBtu/SqFt	\$536.98		

2/10/2020 7:22:10PM Page 59 of 106

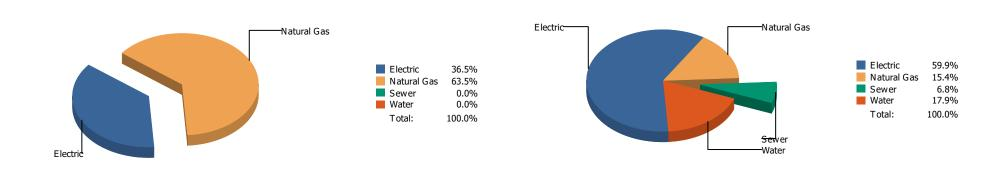




Commodity	Common Use	Energy Use	Energy Use / Area	Total Cost	Cost / Unit	Cost / Area
Place: [LOGAN] LOGAN	128 [BUILDING]					
Area: 72,248 SqFt						
Billing Period: Dec 2019						
ELECTRIC	43,200.00 kWh	147,398 KBtu	2.040 KBtu/SqFt	\$4,324.09	\$0.100 /kWh	\$0.060 /SqFt
NATURALGAS	1,855.00 CCF	191,065 KBtu	2.645 KBtu/SqFt	\$957.59	\$0.516 /CCF	\$0.013 /SqFt
SEWER	11.00 CCF			\$123.39	\$11.217 /CCF	\$0.002 /SqFt
WATER	18.00 CCF			\$152.65	\$8.481 /CCF	\$0.002 /SqFt
Totals:		338,463 KBtu	4.685 KBtu/SqFt	\$5,557.72		

2/10/2020 7:22:10PM Page 60 of 106

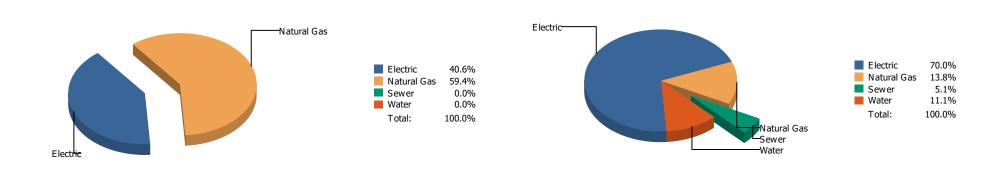




Commodity	Common Use	Energy Use	Energy Use / Area	Total Cost	Cost / Unit	Cost / Area
Place: [LUNDY_2] LUNDY	177 [BUI	LDING]				
Area: 112,731 SqFt						
Billing Period: Dec 2019						
ELECTRIC	42,400.00 kWh	144,669 KBtu	1.283 KBtu/SqFt	\$5,294.18	\$0.125 /kWh	\$0.047 /SqFt
NATURALGAS	2,440.00 CCF	251,320 KBtu	2.229 KBtu/SqFt	\$1,364.02	\$0.559 /CCF	\$0.012 /SqFt
SEWER	124.00 CCF			\$598.40	\$4.826 /CCF	\$0.005 /SqFt
WATER	278.00 CCF			\$1,584.35	\$5.699 /CCF	\$0.014 /SqFt
Totals:		395,989 KBtu	3.513 KBtu/SqFt	\$8,840.95		

2/10/2020 7:22:10PM Page 61 of 106

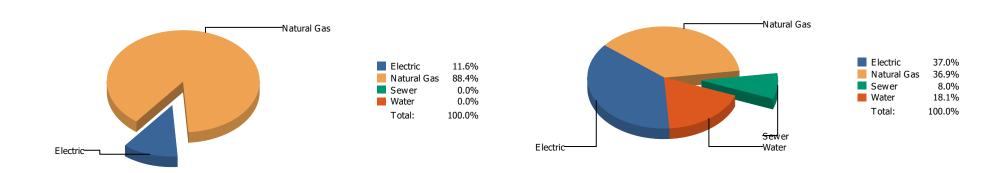




Commodity	Common Use	Energy Use	Energy Use / Area	Total Cost	Cost / Unit	Cost / Area
Place: [MAC] MACARTHUR	129 [BUILDING]					
Area: 143,341 SqFt						
Billing Period: Dec 2019						
ELECTRIC	55,160.00 kWh	188,206 KBtu	1.313 KBtu/SqFt	\$6,691.09	\$0.121 /kWh	\$0.047 /SqFt
NATURALGAS	2,676.00 CCF	275,628 KBtu	1.923 KBtu/SqFt	\$1,317.34	\$0.492 /CCF	\$0.009 /SqFt
SEWER	130.00 CCF			\$490.47	\$3.773 /CCF	\$0.003 /SqFt
WATER	247.00 CCF			\$1,065.11	\$4.312 /CCF	\$0.007 /SqFt
Totals:		463,834 KBtu	3.236 KBtu/SqFt	\$9,564.01		

2/10/2020 7:22:10PM Page 62 of 106

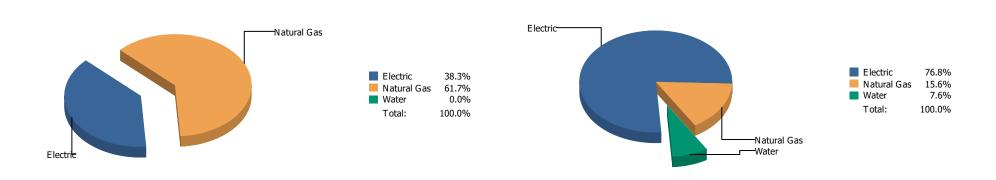




Commodity	Common Use	Energy Use	Energy Use / Area	Total Cost	Cost / Unit	Cost / Area
Place: [MAGOFFIN] MAGOF	FIN 047	[BUILDING]				
Area: 76,378 SqFt						
Billing Period: Dec 2019						
ELECTRIC	15,980.00 kWh	54,524 KBtu	0.714 KBtu/SqFt	\$1,898.14	\$0.119 /kWh	\$0.025 /SqFt
NATURALGAS	4,017.00 CCF	413,751 KBtu	5.417 KBtu/SqFt	\$1,889.78	\$0.470 /CCF	\$0.025 /SqFt
SEWER	32.00 CCF			\$408.88	\$12.778 /CCF	\$0.005 /SqFt
WATER	89.00 CCF			\$928.50	\$10.433 /CCF	\$0.012 /SqFt
Totals:		468,275 KBtu	6.131 KBtu/SqFt	\$5,125.30		

2/10/2020 7:22:10PM Page 63 of 106

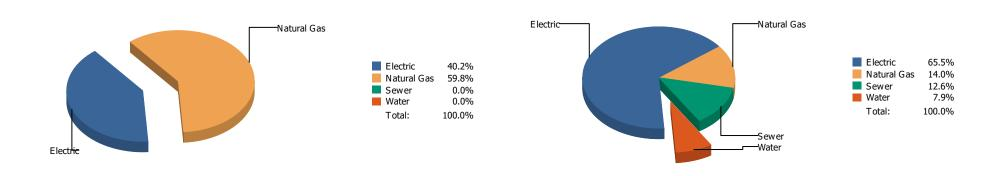




Commodity	Common Use	Energy Use	Energy Use / Area	Total Cost	Cost / Unit	Cost / Area
Place: [MAGOFFINNEWM	IIDDLESCHOOL] MAGOFFIN NE	W MIDDLE SCHOOL [BUIL	DING]			
Area: 116,136 SqFt						
Billing Period: Dec 2019						
ELECTRIC	66,200.00 kWh	225,874 KBtu	1.945 KBtu/SqFt	\$8,235.70	\$0.124 /kWh	\$0.071 /SqFt
NATURALGAS	3,526.00 CCF	363,178 KBtu	3.127 KBtu/SqFt	\$1,678.08	\$0.476 /CCF	\$0.014 /SqFt
WATER	81.00 CCF			\$811.60	\$10.020 /CCF	\$0.007 /SqFt
Totals:		589,052 KBtu	5.072 KBtu/SqFt	\$10,725.38		

2/10/2020 7:22:10PM Page 64 of 106

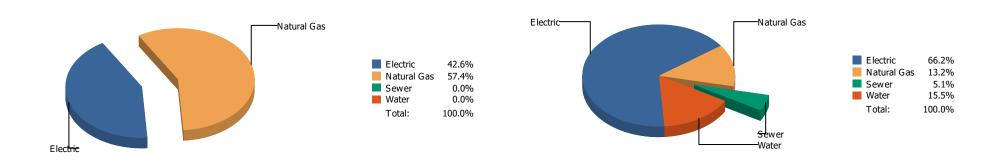




Commodity	Common Use	Energy Use	Energy Use / Area	Total Cost	Cost / Unit	Cost / Area
Place: [MAXINE] MAXINE S	SILVA HEALTH MAGNET 011	[BUILDING]				
Area: 80,909 SqFt						
Billing Period: Dec 2019						
ELECTRIC	49,800.00 kWh	169,918 KBtu	2.100 KBtu/SqFt	\$5,708.66	\$0.115 /kWh	\$0.071 /SqFt
NATURALGAS	2,459.00 CCF	253,277 KBtu	3.130 KBtu/SqFt	\$1,223.30	\$0.497 /CCF	\$0.015 /SqFt
SEWER	423.00 CCF			\$1,094.05	\$2.586 /CCF	\$0.014 /SqFt
WATER	190.00 CCF			\$684.11	\$3.601 /CCF	\$0.008 /SqFt
Totals:		423,195 KBtu	5.231 KBtu/SqFt	\$8,710.12		

2/10/2020 7:22:10PM Page 65 of 106






Commodity	Common Use	Energy Use	Energy Use / Area	Total Cost	Cost / Unit	Cost / Area
Place: [MESITA] MESITA	130 [BUILDING]					
Area: 100,583 SqFt						
Billing Period: Dec 2019						
ELECTRIC	58,800.00 kWh	200,626 KBtu	1.995 KBtu/SqFt	\$7,183.77	\$0.122 /kWh	\$0.071 /SqFt
NATURALGAS	2,621.00 CCF	269,963 KBtu	2.684 KBtu/SqFt	\$1,434.86	\$0.547 /CCF	\$0.014 /SqFt
SEWER	100.00 CCF			\$548.96	\$5.490 /CCF	\$0.005 /SqFt
WATER	276.00 CCF			\$1,676.70	\$6.075 /CCF	\$0.017 /SqFt
Totals:		470,589 KBtu	4.679 KBtu/SqFt	\$10,844.29		

2/10/2020 7:22:10PM Page 66 of 106

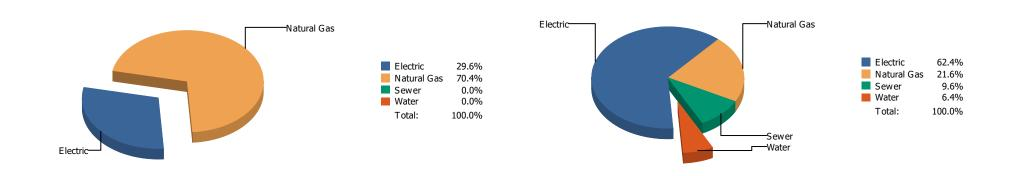




Commodity	Common Use	Energy Use	Energy Use / Area	Total Cost	Cost / Unit	Cost / Area
Place: [MILAM] MILAM	131 [BUILDING]					
	131 [BOILDING]					
Area: 63,641 SqFt						
Billing Period: Dec 2019						
ELECTRIC	16,200.00 kWh	55,274 KBtu	0.869 KBtu/SqFt	\$2,913.10	\$0.180 /kWh	\$0.046 /SqFt
SEWER	71.00 CCF			\$368.93	\$5.196 /CCF	\$0.006 /SqFt
WATER	97.00 CCF			\$441.79	\$4.555 /CCF	\$0.007 /SqFt
Totals:		55,274 KBtu	0.869 KBtu/SqFt	\$3,723.82		

2/10/2020 7:22:10PM Page 67 of 106





Commodity	Common Use	Energy Use	Energy Use / Area	Total Cost	Cost / Unit	Cost / Area
Place: [MOREHEAD] MORE	HEAD 046 [BUILDI	NG]				
Area: 119,353 SqFt						
Billing Period: Dec 2019						
ELECTRIC	58,545.00 kWh	199,756 KBtu	1.674 KBtu/SqFt	\$6,207.77	\$0.106 /kWh	\$0.052 /SqFt
NATURALGAS	4,616.00 CCF	475,448 KBtu	3.984 KBtu/SqFt	\$2,148.07	\$0.465 /CCF	\$0.018 /SqFt
SEWER	295.00 CCF			\$950.66	\$3.223 /CCF	\$0.008 /SqFt
WATER	120.00 CCF			\$638.40	\$5.320 /CCF	\$0.005 /SqFt
Totals:		675,204 KBtu	5.657 KBtu/SqFt	\$9,944.90		

2/10/2020 7:22:10PM Page 68 of 106

5.1%

34.2%


100.0%

Sewer

Water

-Water

Total:



58.1%

0.0%

0.0%

100.0%

Natural Gas

Sewer

Water

Electric

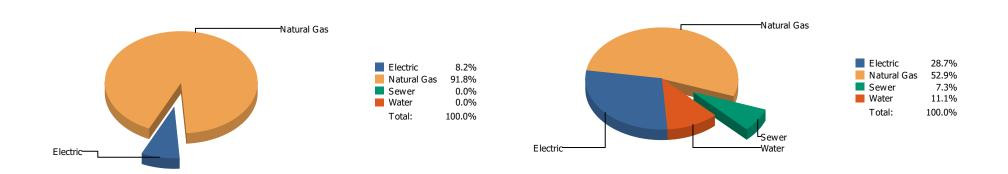
Total:

Commodity	Common Use	Energy Use	Energy Use / Area	Total Cost	Cost / Unit	Cost / Area
Place: [MOYE_2] HR MOYE	[BUILDING]					
Area: 93,197 SqFt						
Billing Period: Dec 2019						
ELECTRIC	40,560.00 kWh	138,391 KBtu	1.485 KBtu/SqFt	\$4,668.52	\$0.115 /kWh	\$0.050 /SqFt
NATURALGAS	1,866.00 CCF	192,198 KBtu	2.062 KBtu/SqFt	\$962.33	\$0.516 /CCF	\$0.010 /SqFt
SEWER	65.00 CCF			\$476.86	\$7.336 /CCF	\$0.005 /SqFt
WATER	439.00 CCF			\$3,167.78	\$7.216 /CCF	\$0.034 /SqFt
Totals:		330,589 KBtu	3.547 KBtu/SqFt	\$9,275.49		

E lectric-

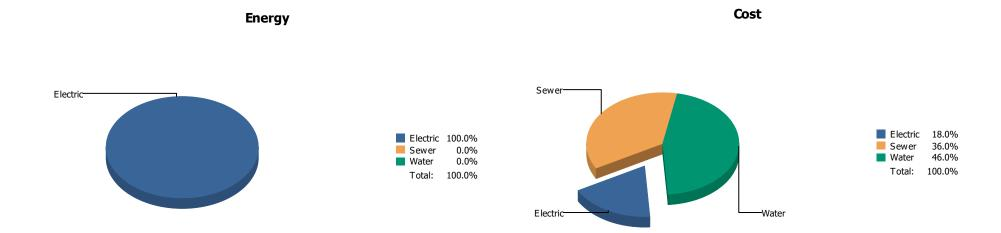
Page 69 of 106 2/10/2020 7:22:10PM





Commodity	Common Use	Energy Use	Energy Use / Area	Total Cost	Cost / Unit	Cost / Area
Place: [MULTI-MEDIACENTE	R] MULTI-MEDIA CENTER	[BUILDING]				
Area: 27,633 SqFt						
Billing Period: Dec 2019						
ELECTRIC	8,997.00 kWh	30,698 KBtu	1.111 KBtu/SqFt	\$875.22	\$0.097 /kWh	\$0.032 /SqFt
NATURALGAS	3,355.00 CCF	345,565 KBtu	12.506 KBtu/SqFt	\$1,611.56	\$0.480 /CCF	\$0.058 /SqFt
SEWER	59.00 CCF			\$222.27	\$3.767 /CCF	\$0.008 /SqFt
WATER	99.00 CCF			\$337.16	\$3.406 /CCF	\$0.012 /SqFt
Totals:		376,263 KBtu	13.616 KBtu/SqFt	\$3,046.21		

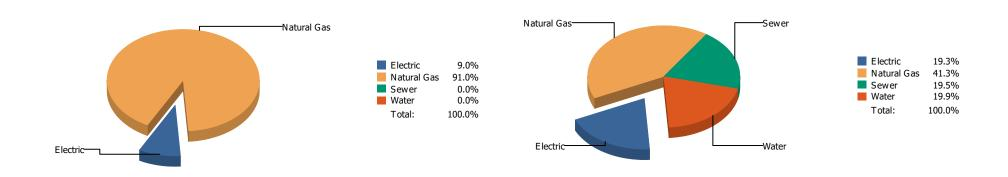
2/10/2020 7:22:10PM Page 70 of 106



Commodity	Common Use	Energy Use	Energy Use / Area	Total Cost	Cost / Unit	Cost / Area
Place: [NE-AREA-OFFICES	N.E. AREA OFFICES	882 [BUILDING]				
Area: 7,328 SqFt						
Billing Period: Dec 2019						
ELECTRIC	120.00 kWh	409 KBtu	0.056 KBtu/SqFt	\$32.63	\$0.272 /kWh	\$0.004 /SqFt
SEWER	0.00 CCF			\$65.40	\$0.000 /CCF	\$0.009 /SqFt
WATER	19.00 CCF			\$83.40	\$4.389 /CCF	\$0.011 /SqFt
Totals:		409 KBtu	0.056 KBtu/SqFt	\$181.43		

2/10/2020 7:22:10PM Page 71 of 106

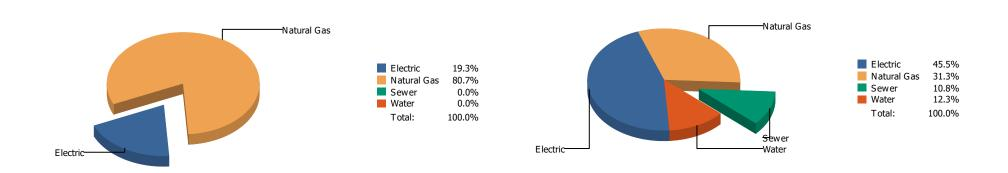




Commodity	Common Use	Energy Use	Energy Use / Area	Total Cost	Cost / Unit	Cost / Area
Place: [NETRANSPORTATION] N.E. TRANSPORTATION	826 [BUILDING]				
Area: 5,995 SqFt						
Billing Period: Dec 2019						
ELECTRIC	5,232.00 kWh	17,852 KBtu	2.978 KBtu/SqFt	\$427.69	\$0.082 /kWh	\$0.071 /SqFt
NATURALGAS	1,761.00 CCF	181,383 KBtu	30.256 KBtu/SqFt	\$917.05	\$0.521 /CCF	\$0.153 /SqFt
SEWER	44.00 CCF			\$433.60	\$9.855 /CCF	\$0.072 /SqFt
WATER	42.00 CCF			\$441.57	\$10.514 /CCF	\$0.074 /SqFt
Totals:		199,235 KBtu	33.233 KBtu/SqFt	\$2,219.91		

2/10/2020 7:22:10PM Page 72 of 106

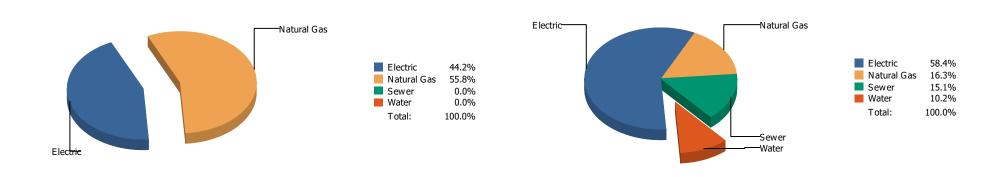




Commodity	Common Use	Energy Use	Energy Use / Area	Total Cost	Cost / Unit	Cost / Area
Place: [NEWMAN] NEWMAN	N ELEMENTARY	133 [BUILDING]				
Area: 73,291 SqFt						
Billing Period: Dec 2019						
ELECTRIC	25,948.00 kWh	88,535 KBtu	1.208 KBtu/SqFt	\$2,916.36	\$0.112 /kWh	\$0.040 /SqFt
NATURALGAS	3,584.00 CCF	369,152 KBtu	5.037 KBtu/SqFt	\$2,007.09	\$0.560 /CCF	\$0.027 /SqFt
SEWER	248.00 CCF			\$691.67	\$2.789 /CCF	\$0.009 /SqFt
WATER	263.00 CCF			\$789.37	\$3.001 /CCF	\$0.011 /SqFt
Totals:		457,687 KBtu	6.245 KBtu/SqFt	\$6,404.49		

2/10/2020 7:22:10PM Page 73 of 106

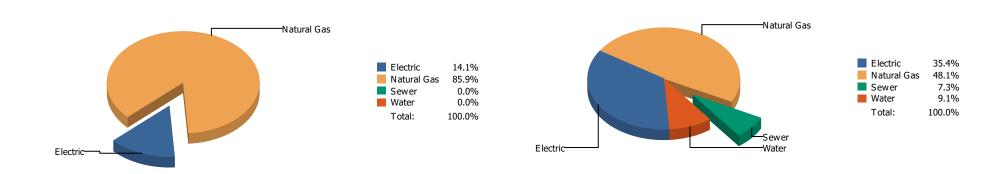




Commodity	Common Use	Energy Use	Energy Use / Area	Total Cost	Cost / Unit	Cost / Area
Place: [NIXON] L.A. NIXON	161 [BUILDING]					
Area: 76,873 SqFt						
Billing Period: Dec 2019						
ELECTRIC	35,120.00 kWh	119,829 KBtu	1.559 KBtu/SqFt	\$3,363.69	\$0.096 /kWh	\$0.044 /SqFt
NATURALGAS	1,467.00 CCF	151,101 KBtu	1.966 KBtu/SqFt	\$939.63	\$0.641 /CCF	\$0.012 /SqFt
SEWER	226.00 CCF			\$869.02	\$3.845 /CCF	\$0.011 /SqFt
WATER	78.00 CCF			\$586.71	\$7.522 /CCF	\$0.007 /SqFt
Totals:		270,930 KBtu	3.524 KBtu/SqFt	\$5,759.05		

2/10/2020 7:22:10PM Page 74 of 106

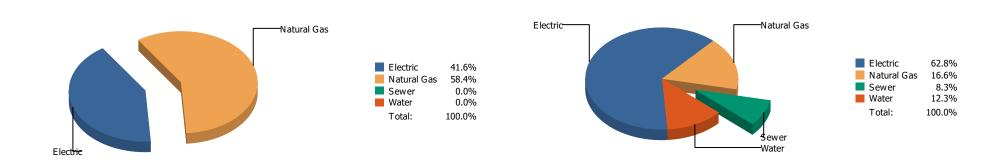




Commodity	Common Use	Energy Use	Energy Use / Area	Total Cost	Cost / Unit	Cost / Area
Place: [OCC-CTR] OCCUPAT	IONAL CTR. [BUILDING]					
Area: 11,845 SqFt						
Billing Period: Dec 2019						
ELECTRIC	5,300.00 kWh	18,084 KBtu	1.527 KBtu/SqFt	\$456.30	\$0.086 /kWh	\$0.039 /SqFt
NATURALGAS	1,068.00 CCF	110,004 KBtu	9.287 KBtu/SqFt	\$620.56	\$0.581 /CCF	\$0.052 /SqFt
SEWER	7.00 CCF			\$94.48	\$13.497 /CCF	\$0.008 /SqFt
WATER	9.00 CCF			\$117.63	\$13.070 /CCF	\$0.010 /SqFt
Totals:		128,088 KBtu	10.814 KBtu/SqFt	\$1,288.97		

2/10/2020 7:22:10PM Page 75 of 106

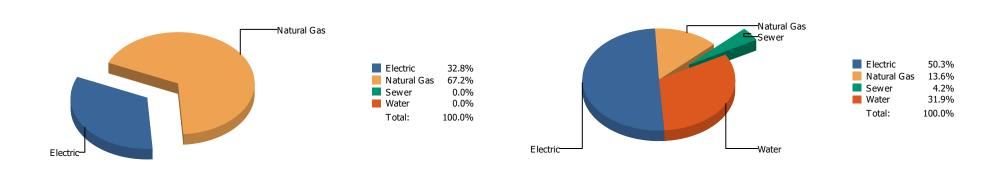




Commodity	Common Use	Energy Use	Energy Use / Area	Total Cost	Cost / Unit	Cost / Area
Place: [PARK] PARK	134 [BUILDING]					
Area: 63,609 SqFt						
Billing Period: Dec 2019						
ELECTRIC	33,950.00 kWh	115,837 KBtu	1.821 KBtu/SqFt	\$3,758.80	\$0.111 /kWh	\$0.059 /SqFt
NATURALGAS	1,582.00 CCF	162,946 KBtu	2.562 KBtu/SqFt	\$995.88	\$0.630 /CCF	\$0.016 /SqFt
SEWER	104.00 CCF			\$495.76	\$4.767 /CCF	\$0.008 /SqFt
WATER	167.00 CCF			\$737.95	\$4.419 /CCF	\$0.011 /SqFt
Totals:		278,783 KBtu	4.383 KBtu/SqFt	\$5,988.39		

2/10/2020 7:22:10PM Page 76 of 106

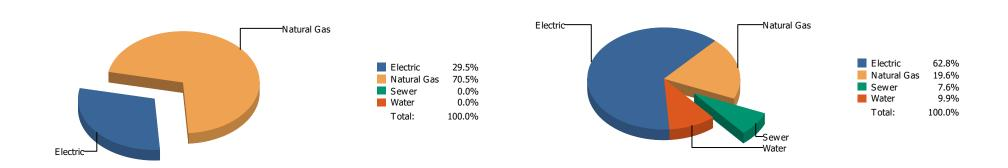




Commodity	Common Use	Energy Use	Energy Use / Area	Total Cost	Cost / Unit	Cost / Area
Place: [PAUL-MORENO_1]	PAUL MORENO	167 [BUILDING]				
Area: 87,824 SqFt						
Billing Period: Dec 2019						
ELECTRIC	41,600.00 kWh	141,939 KBtu	1.616 KBtu/SqFt	\$5,658.05	\$0.136 /kWh	\$0.064 /SqFt
NATURALGAS	2,829.00 CCF	291,387 KBtu	3.318 KBtu/SqFt	\$1,527.99	\$0.540 /CCF	\$0.017 /SqFt
SEWER	82.00 CCF			\$471.65	\$5.752 /CCF	\$0.005 /SqFt
WATER	467.00 CCF			\$3,592.55	\$7.693 /CCF	\$0.041 /SqFt
Totals:		433,326 KBtu	4.934 KBtu/SqFt	\$11,250.24		

2/10/2020 7:22:10PM Page 77 of 106

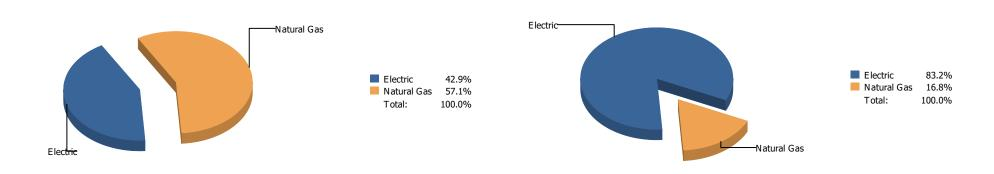




Commodity	Common Use	Energy Use	Energy Use / Area	Total Cost	Cost / Unit	Cost / Area
Place: [POLK] POLK	159 [BUILDING]					
Area: 67,321 SqFt						
Billing Period: Dec 2019						
ELECTRIC	32,260.00 kWh	110,071 KBtu	1.635 KBtu/SqFt	\$4,534.20	\$0.141 /kWh	\$0.067 /SqFt
NATURALGAS	2,557.00 CCF	263,371 KBtu	3.912 KBtu/SqFt	\$1,417.99	\$0.555 /CCF	\$0.021 /SqFt
SEWER	160.00 CCF			\$552.27	\$3.452 /CCF	\$0.008 /SqFt
WATER	220.00 CCF			\$717.31	\$3.261 /CCF	\$0.011 /SqFt
Totals:		373,442 KBtu	5.547 KBtu/SqFt	\$7,221.77		

2/10/2020 7:22:10PM Page 78 of 106

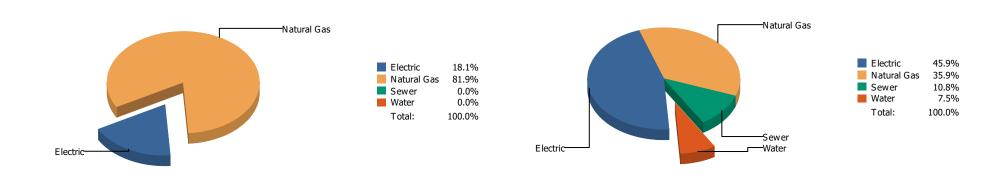




Commodity	Common Use	Energy Use	Energy Use / Area	Total Cost	Cost / Unit	Cost / Area
Place: [POWELL_2] POWELI	L	175 [BUILDING]				
Area: 79,770 SqFt						
Billing Period: Dec 2019						
ELECTRIC	39,120.00 kWh	133,477 KBtu	1.673 KBtu/SqFt	\$4,449.55	\$0.114 /kWh	\$0.056 /SqFt
NATURALGAS	1,725.00 CCF	177,675 KBtu	2.227 KBtu/SqFt	\$901.54	\$0.523 /CCF	\$0.011 /SqFt
Totals:		311,152 KBtu	3.901 KBtu/SqFt	\$5,351.09		

2/10/2020 7:22:10PM Page 79 of 106

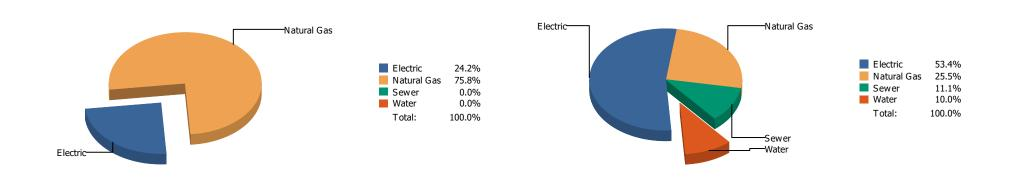




Commodity	Common Use	Energy Use	Energy Use / Area	Total Cost	Cost / Unit	Cost / Area
Place: [PROFESSIONAL-DEV]	EPISD PROF DEVELOPMENT CI	ENTER931 [BUILDING	5]			
Area: 18,400 SqFt						
Billing Period: Dec 2019						
ELECTRIC	9,280.00 kWh	31,663 KBtu	1.721 KBtu/SqFt	\$973.52	\$0.105 /kWh	\$0.053 /SqFt
NATURALGAS	1,392.00 CCF	143,376 KBtu	7.792 KBtu/SqFt	\$760.95	\$0.547 /CCF	\$0.041 /SqFt
SEWER	72.00 CCF			\$228.38	\$3.172 /CCF	\$0.012 /SqFt
WATER	22.00 CCF			\$158.43	\$7.201 /CCF	\$0.009 /SqFt
Totals:		175,039 KBtu	9.513 KBtu/SqFt	\$2,121.28		

2/10/2020 7:22:10PM Page 80 of 106

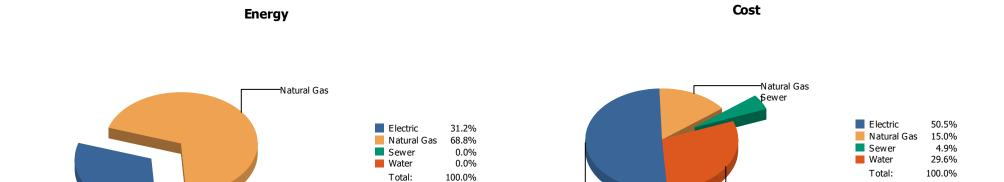




Commodity	Common Use	Energy Use	Energy Use / Area	Total Cost	Cost / Unit	Cost / Area
Place: [PUTNAM] PUTNAM	135 [BUILDING]					
Area: 61,978 SqFt						
Billing Period: Dec 2019						
ELECTRIC	20,248.00 kWh	69,086 KBtu	1.115 KBtu/SqFt	\$2,545.28	\$0.126 /kWh	\$0.041 /SqFt
NATURALGAS	2,098.00 CCF	216,094 KBtu	3.487 KBtu/SqFt	\$1,214.29	\$0.579 /CCF	\$0.020 /SqFt
SEWER	152.00 CCF			\$531.53	\$3.497 /CCF	\$0.008 /SqFt
WATER	151.00 CCF			\$476.60	\$3.156 /CCF	\$0.008 /SqFt
Totals:		285,180 KBtu	4.601 KBtu/SqFt	\$4,767.70		

2/10/2020 7:22:10PM Page 81 of 106

-Water



Electric

E lectric-

Commodity	Common Use	Energy Use	Energy Use / Area	Total Cost	Cost / Unit	Cost / Area
Place: [RICHARDS] RICH	ARDSON [BUILDING]					
Area: 115,872 SqFt						
Billing Period: Dec 2019						
ELECTRIC	45,000.00 kWh	153,540 KBtu	1.325 KBtu/SqFt	\$5,306.78	\$0.118 /kWh	\$0.046 /SqFt
NATURALGAS	3,287.00 CCF	338,561 KBtu	2.922 KBtu/SqFt	\$1,575.02	\$0.479 /CCF	\$0.014 /SqFt
SEWER	140.00 CCF			\$511.07	\$3.651 /CCF	\$0.004 /SqFt
WATER	438.00 CCF			\$3,113.84	\$7.109 /CCF	\$0.027 /SqFt
Totals:		492,101 KBtu	4.247 KBtu/SqFt	\$10,506.71		

2/10/2020 7:22:10PM Page 82 of 106

Natural Gas

Sewer

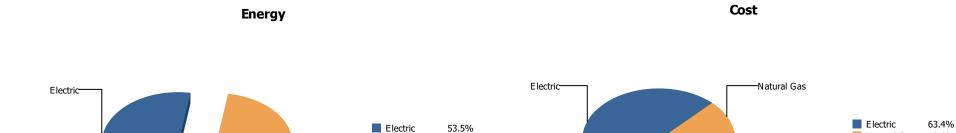
Water

Sewer Water Total:

10.6%

5.8% 20.2%

100.0%



46.5%

0.0%

0.0%

100.0%

Natural Gas

Sewer

Water

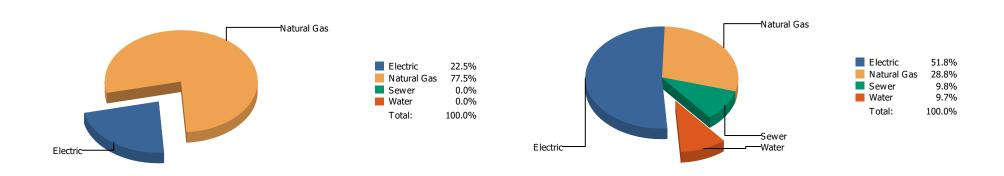
Natural Gas

Total:

Commodity	Common Use	Energy Use	Energy Use / Area	Total Cost	Cost / Unit	Cost / Area
Place: [RIVERA] RIVERA	156 [BUILDING]					
Area: 77,562 SqFt						
Billing Period: Dec 2019						
ELECTRIC	48,479.00 kWh	165,410 KBtu	2.133 KBtu/SqFt	\$5,454.98	\$0.113 /kWh	\$0.070 /SqFt
NATURALGAS	1,397.00 CCF	143,891 KBtu	1.855 KBtu/SqFt	\$911.21	\$0.652 /CCF	\$0.012 /SqFt
SEWER	87.00 CCF			\$502.62	\$5.777 /CCF	\$0.006 /SqFt
WATER	320.00 CCF			\$1,737.89	\$5.431 /CCF	\$0.022 /SqFt
Totals:		309,301 KBtu	3.988 KBtu/SqFt	\$8,606.70		

2/10/2020 7:22:10PM Page 83 of 106

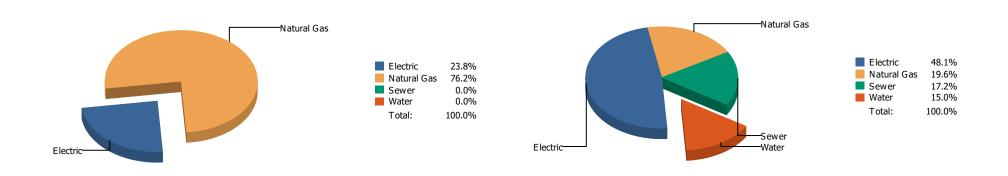




Commodity	Common Use	Energy Use	Energy Use / Area	Total Cost	Cost / Unit	Cost / Area
Place: [ROBERTS] ROBERTS	136 [BUILDING]					
Area: 81,457 SqFt						
Billing Period: Dec 2019						
ELECTRIC	38,880.00 kWh	132,659 KBtu	1.629 KBtu/SqFt	\$3,750.72	\$0.096 /kWh	\$0.046 /SqFt
NATURALGAS	4,440.00 CCF	457,320 KBtu	5.614 KBtu/SqFt	\$2,081.76	\$0.469 /CCF	\$0.026 /SqFt
SEWER	236.00 CCF			\$708.83	\$3.004 /CCF	\$0.009 /SqFt
WATER	187.00 CCF			\$698.72	\$3.736 /CCF	\$0.009 /SqFt
Totals:		589,979 KBtu	7.243 KBtu/SqFt	\$7,240.03		

2/10/2020 7:22:10PM Page 84 of 106

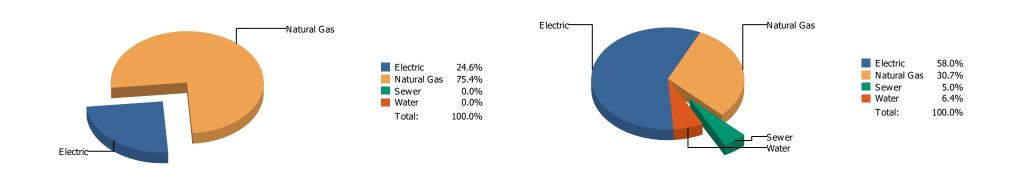




Commodity	Common Use	Energy Use	Energy Use / Area	Total Cost	Cost / Unit	Cost / Area
Place: [ROSS] ROSS	042 [BUILDING]					
Area: 131,497 SqFt						
Billing Period: Dec 2019						
ELECTRIC	36,782.00 kWh	125,500 KBtu	0.954 KBtu/SqFt	\$4,525.61	\$0.123 /kWh	\$0.034 /SqFt
NATURALGAS	3,897.00 CCF	401,391 KBtu	3.052 KBtu/SqFt	\$1,846.47	\$0.474 /CCF	\$0.014 /SqFt
SEWER	679.00 CCF			\$1,621.41	\$2.388 /CCF	\$0.012 /SqFt
WATER	528.00 CCF			\$1,407.23	\$2.665 /CCF	\$0.011 /SqFt
Totals:		526,891 KBtu	4.007 KBtu/SqFt	\$9,400.72		

2/10/2020 7:22:10PM Page 85 of 106

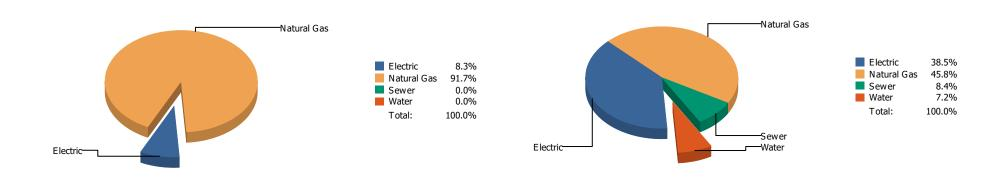




Commodity	Common Use	Energy Use	Energy Use / Area	Total Cost	Cost / Unit	Cost / Area
Place: [RUSK] RUSK	138 [BUILDING]					
Area: 67,240 SqFt						
Billing Period: Dec 2019						
ELECTRIC	23,794.00 kWh	81,185 KBtu	1.207 KBtu/SqFt	\$2,571.54	\$0.108 /kWh	\$0.038 /SqFt
NATURALGAS	2,419.00 CCF	249,157 KBtu	3.705 KBtu/SqFt	\$1,358.51	\$0.562 /CCF	\$0.020 /SqFt
SEWER	9.00 CCF			\$220.00	\$24.444 /CCF	\$0.003 /SqFt
WATER	65.00 CCF			\$281.90	\$4.337 /CCF	\$0.004 /SqFt
Totals:		330,342 KBtu	4.913 KBtu/SqFt	\$4,431.95		

2/10/2020 7:22:10PM Page 86 of 106

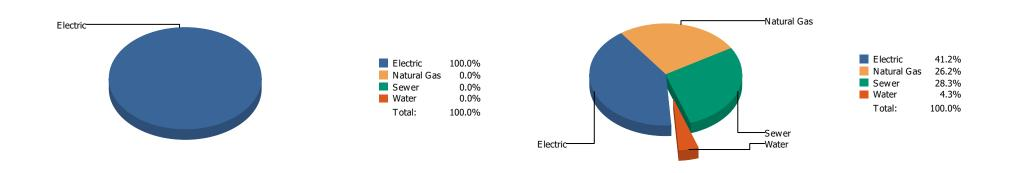




Commodity	Common Use	Energy Use	Energy Use / Area	Total Cost	Cost / Unit	Cost / Area
Place: [SAN-JAC] SAN JACI	NTO 139 [BUILDING]				
Area: 29,589 SqFt						
Billing Period: Dec 2019						
ELECTRIC	4,800.00 kWh	16,378 KBtu	0.554 KBtu/SqFt	\$776.67	\$0.162 /kWh	\$0.026 /SqFt
NATURALGAS	1,768.00 CCF	182,104 KBtu	6.154 KBtu/SqFt	\$923.79	\$0.523 /CCF	\$0.031 /SqFt
SEWER	33.00 CCF			\$168.71	\$5.112 /CCF	\$0.006 /SqFt
WATER	15.00 CCF			\$145.93	\$9.729 /CCF	\$0.005 /SqFt
Totals:		198,482 KBtu	6.708 KBtu/SqFt	\$2,015.10		

2/10/2020 7:22:10PM Page 87 of 106

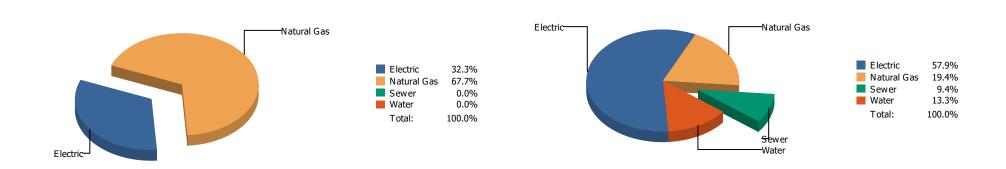




Commodity	Common Use	Energy Use	Energy Use / Area	Total Cost	Cost / Unit	Cost / Area
Place: [SCHUSTER] SCHUST	TER 140 [BUILDIN	IG]				
Area: 34,371 SqFt						
Billing Period: Dec 2019						
ELECTRIC	495.00 kWh	1,689 KBtu	0.049 KBtu/SqFt	\$230.78	\$0.466 /kWh	\$0.007 /SqFt
NATURALGAS	0.00 CCF	0 KBtu	0.000 KBtu/SqFt	\$146.99	\$0.000 /CCF	\$0.004 /SqFt
SEWER	28.00 CCF			\$158.41	\$5.658 /CCF	\$0.005 /SqFt
WATER	0.00 CCF			\$23.97	\$0.000 /CCF	\$0.001 /SqFt
Totals:		1,689 KBtu	0.049 KBtu/SqFt	\$560.15		

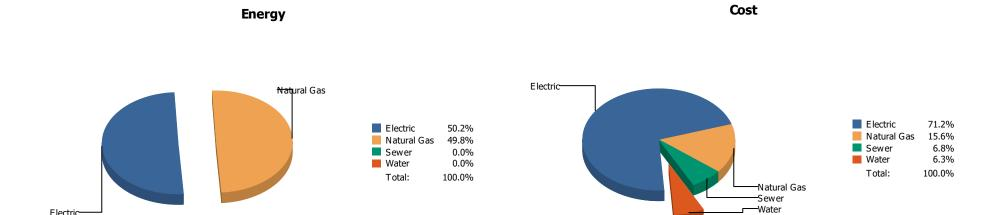
2/10/2020 7:22:10PM Page 88 of 106





Commodity	Common Use	Energy Use	Energy Use / Area	Total Cost	Cost / Unit	Cost / Area
Place: [STANTON] STANTON	141 [BUILDING]					
Area: 75,957 SqFt						
Billing Period: Dec 2019						
ELECTRIC	21,590.00 kWh	73,665 KBtu	0.970 KBtu/SqFt	\$2,853.51	\$0.132 /kWh	\$0.037 /SqFt
NATURALGAS	1,502.00 CCF	154,706 KBtu	2.037 KBtu/SqFt	\$957.40	\$0.637 /CCF	\$0.013 /SqFt
SEWER	136.00 CCF			\$460.95	\$3.389 /CCF	\$0.006 /SqFt
WATER	208.00 CCF			\$653.40	\$3.141 /CCF	\$0.009 /SqFt
Totals:		228,371 KBtu	3.007 KBtu/SqFt	\$4,925.26		

2/10/2020 7:22:10PM Page 89 of 106

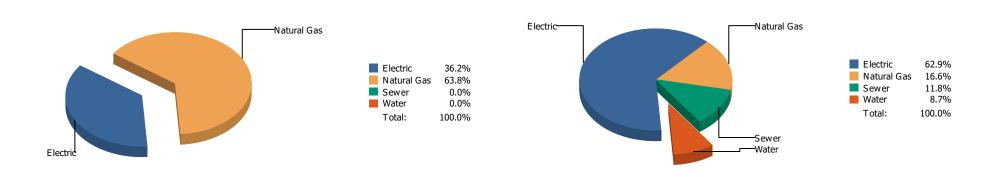


Electric-

Commodity	Common Use	Energy Use	Energy Use / Area	Total Cost	Cost / Unit	Cost / Area
Place: [SUNSET-HIGH_1]	SUNSET HIGH SCHOOL [BU	ILDING]				
Area: 33,263 SqFt						
Billing Period: Dec 2019						
ELECTRIC	24,920.00 kWh	85,027 KBtu	2.556 KBtu/SqFt	\$2,328.18	\$0.093 /kWh	\$0.070 /SqFt
NATURALGAS	820.00 CCF	84,460 KBtu	2.539 KBtu/SqFt	\$511.21	\$0.623 /CCF	\$0.015 /SqFt
SEWER	59.00 CCF			\$222.27	\$3.767 /CCF	\$0.007 /SqFt
WATER	42.00 CCF			\$206.41	\$4.915 /CCF	\$0.006 /SqFt
Totals:		169,487 KBtu	5.095 KBtu/SqFt	\$3,268.07		

Page 90 of 106 2/10/2020 7:22:10PM

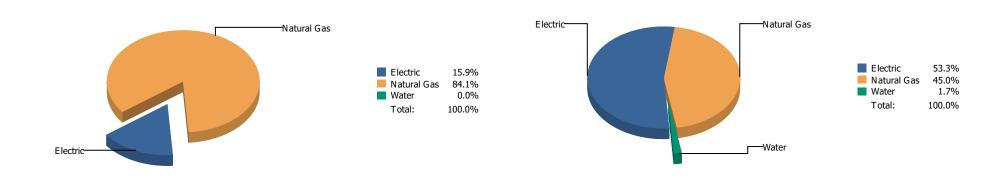




Commodity	Common Use	Energy Use	Energy Use / Area	Total Cost	Cost / Unit	Cost / Area
Place: [TELLES] R. TELLES	ACADEMY 027 [BUILDIN	IG]				
Area: 38,000 SqFt						
Billing Period: Dec 2019						
ELECTRIC	19,800.00 kWh	67,558 KBtu	1.778 KBtu/SqFt	\$2,497.40	\$0.126 /kWh	\$0.066 /SqFt
NATURALGAS	1,158.00 CCF	119,274 KBtu	3.139 KBtu/SqFt	\$659.55	\$0.570 /CCF	\$0.017 /SqFt
SEWER	119.00 CCF			\$467.81	\$3.931 /CCF	\$0.012 /SqFt
WATER	39.00 CCF			\$345.87	\$8.868 /CCF	\$0.009 /SqFt
Totals:		186,832 KBtu	4.917 KBtu/SqFt	\$3,970.63		

2/10/2020 7:22:10PM Page 91 of 106

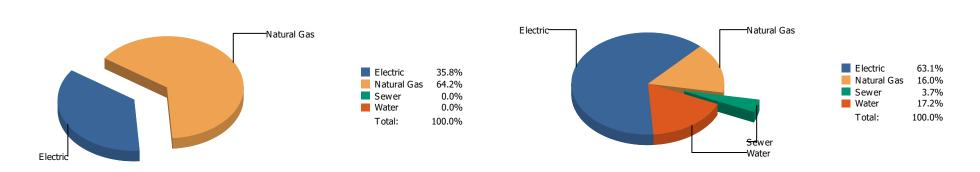




Commodity	Common Use	Energy Use	Energy Use / Area	Total Cost	Cost / Unit	Cost / Area
Place: [TERRACE] TERRACE	HILLS 048 [BUILDING]				
Area: 138,021 SqFt						
Billing Period: Dec 2019						
ELECTRIC	15,450.00 kWh	52,715 KBtu	0.382 KBtu/SqFt	\$1,755.81	\$0.114 /kWh	\$0.013 /SqFt
NATURALGAS	2,702.00 CCF	278,306 KBtu	2.016 KBtu/SqFt	\$1,480.55	\$0.548 /CCF	\$0.011 /SqFt
WATER	0.00 CCF			\$56.66	\$0.000 /CCF	\$0.000 /SqFt
Totals:		331,021 KBtu	2.398 KBtu/SqFt	\$3,293.02		

2/10/2020 7:22:10PM Page 92 of 106

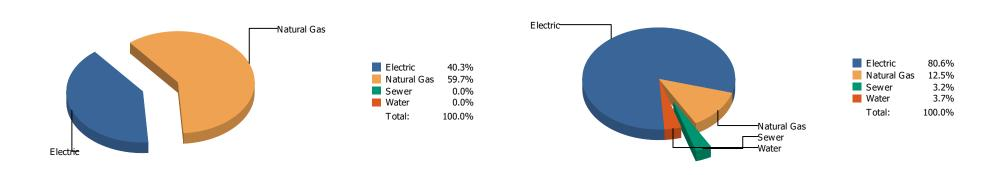




Commodity	Common Use	Energy Use	Energy Use / Area	Total Cost	Cost / Unit	Cost / Area
Place: [TIPPENELEMENTARY] TIPPIN ELEMENTARY	168 [BUILDING]				
Area: 88,360 SqFt						
Billing Period: Dec 2019						
ELECTRIC	64,200.00 kWh	219,050 KBtu	2.479 KBtu/SqFt	\$7,109.13	\$0.111 /kWh	\$0.080 /SqFt
NATURALGAS	3,811.00 CCF	392,533 KBtu	4.442 KBtu/SqFt	\$1,800.98	\$0.473 /CCF	\$0.020 /SqFt
SEWER	96.00 CCF			\$420.43	\$4.379 /CCF	\$0.005 /SqFt
WATER	253.00 CCF			\$1,944.45	\$7.686 /CCF	\$0.022 /SqFt
Totals:		611,583 KBtu	6.921 KBtu/SqFt	\$11,274.99		

2/10/2020 7:22:10PM Page 93 of 106

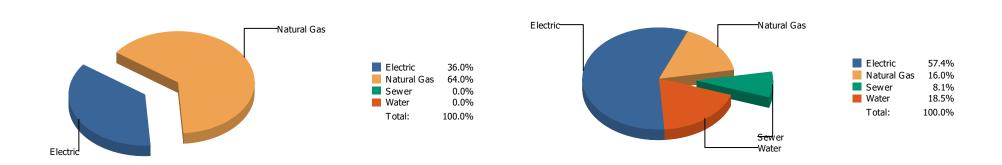




Commodity	Common Use	Energy Use	Energy Use / Area	Total Cost	Cost / Unit	Cost / Area
Place: [TOMLEA_2] TOM LE	A 178 [BUILDING]					
Area: 88,828 SqFt						
Billing Period: Dec 2019						
ELECTRIC	65,280.00 kWh	222,735 KBtu	2.507 KBtu/SqFt	\$9,934.46	\$0.152 /kWh	\$0.112 /SqFt
NATURALGAS	3,204.00 CCF	330,012 KBtu	3.715 KBtu/SqFt	\$1,539.24	\$0.480 /CCF	\$0.017 /SqFt
SEWER	81.00 CCF			\$389.53	\$4.809 /CCF	\$0.004 /SqFt
WATER	77.00 CCF			\$454.96	\$5.909 /CCF	\$0.005 /SqFt
Totals:		552,747 KBtu	6.223 KBtu/SqFt	\$12,318.19		

2/10/2020 7:22:10PM Page 94 of 106






Commodity	Common Use	Energy Use	Energy Use / Area	Total Cost	Cost / Unit	Cost / Area
Place: [TRAVIS] TRAVIS	143 [BUILDING]					
Area: 78,925 SqFt						
Billing Period: Dec 2019						
ELECTRIC	21,240.00 kWh	72,471 KBtu	0.918 KBtu/SqFt	\$2,498.48	\$0.118 /kWh	\$0.032 /SqFt
NATURALGAS	1,249.00 CCF	128,647 KBtu	1.630 KBtu/SqFt	\$696.27	\$0.557 /CCF	\$0.009 /SqFt
SEWER	84.00 CCF			\$353.83	\$4.212 /CCF	\$0.004 /SqFt
WATER	137.00 CCF			\$807.75	\$5.896 /CCF	\$0.010 /SqFt
Totals:		201,118 KBtu	2.548 KBtu/SqFt	\$4,356.33		

2/10/2020 7:22:10PM Page 95 of 106

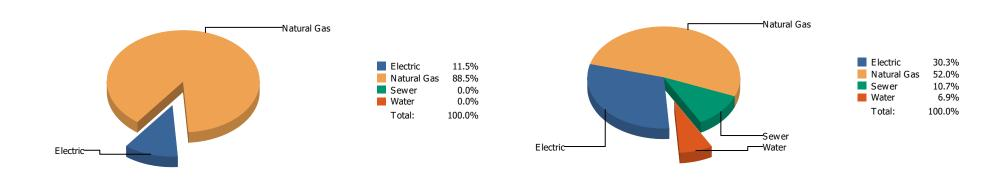




Commodity	Common Use	Energy Use	Energy Use / Area	Total Cost	Cost / Unit	Cost / Area
Place: [VILAS] VILAS	144 [BUILDING]					
Area: 66,992 SqFt						
Billing Period: Dec 2019						
ELECTRIC	24,594.00 kWh	83,915 KBtu	1.253 KBtu/SqFt	\$3,775.21	\$0.154 /kWh	\$0.056 /SqFt
NATURALGAS	2,227.00 CCF	229,381 KBtu	3.424 KBtu/SqFt	\$1,424.87	\$0.640 /CCF	\$0.021 /SqFt
SEWER	75.00 CCF			\$557.42	\$7.432 /CCF	\$0.008 /SqFt
WATER	98.00 CCF			\$668.84	\$6.825 /CCF	\$0.010 /SqFt
Totals:		313,296 KBtu	4.677 KBtu/SqFt	\$6,426.34		

2/10/2020 7:22:10PM Page 96 of 106






Commodity	Common Use	Energy Use	Energy Use / Area	Total Cost	Cost / Unit	Cost / Area
Place: [WAINWRIG] WAI	NWRIGHT 145 [BU	JILDING]				
Area: 38,227 SqFt						
Billing Period: Dec 2019						
ELECTRIC	8,029.00 kWh	27,395 KBtu	0.717 KBtu/SqFt	\$696.60	\$0.087 /kWh	\$0.018 /SqFt
NATURALGAS	2,047.00 CCF	210,841 KBtu	5.516 KBtu/SqFt	\$1,194.88	\$0.584 /CCF	\$0.031 /SqFt
SEWER	22.00 CCF			\$246.78	\$11.217 /CCF	\$0.006 /SqFt
WATER	10.00 CCF			\$158.70	\$15.870 /CCF	\$0.004 /SqFt
Totals:		238,236 KBtu	6.232 KBtu/SqFt	\$2,296.96		

2/10/2020 7:22:10PM Page 97 of 106

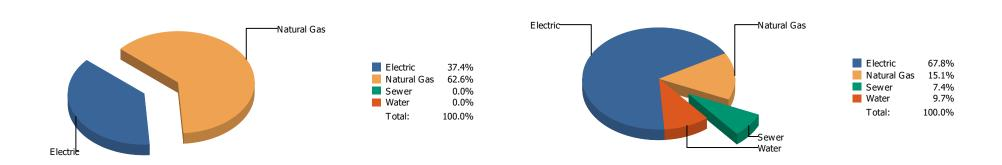




Commodity	Common Use	Energy Use	Energy Use / Area	Total Cost	Cost / Unit	Cost / Area
Place: [WESTSIDE]	WESTSIDE TRANPORTATION	951 [BUILDING]				
Area: 4,040 SqFt						
Billing Period: Dec 20)19					
ELECTRIC	2,189.00 kWh	7,469 KBtu	1.849 KBtu/SqFt	\$254.09	\$0.116 /kWh	\$0.063 /SqFt
Totals:		7,469 KBtu	1.849 KBtu/SqFt	\$254.09		

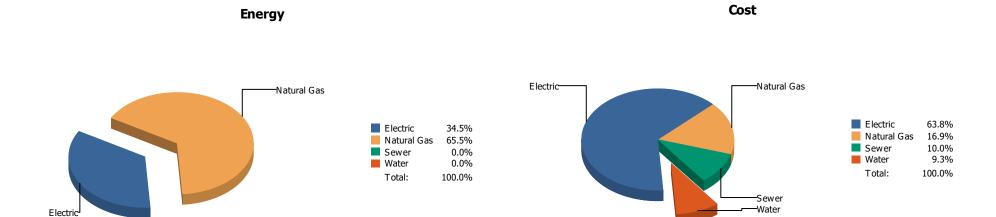
2/10/2020 7:22:10PM Page 98 of 106





Commodity	Common Use	Energy Use	Energy Use / Area	Total Cost	Cost / Unit	Cost / Area
Place: [W-HILLS] WESTER	N HILLS 146 [BUILDII	NG]				
Area: 77,753 SqFt						
Billing Period: Dec 2019						
ELECTRIC	32,160.00 kWh	109,730 KBtu	1.411 KBtu/SqFt	\$4,151.15	\$0.129 /kWh	\$0.053 /SqFt
NATURALGAS	1,783.00 CCF	183,649 KBtu	2.362 KBtu/SqFt	\$926.54	\$0.520 /CCF	\$0.012 /SqFt
SEWER	54.00 CCF			\$454.20	\$8.411 /CCF	\$0.006 /SqFt
WATER	107.00 CCF			\$592.41	\$5.537 /CCF	\$0.008 /SqFt
Totals:		293,379 KBtu	3.773 KBtu/SqFt	\$6,124.30		

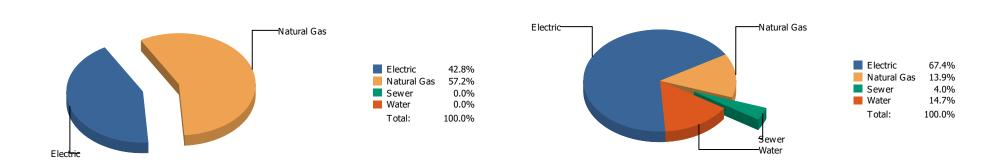
2/10/2020 7:22:10PM Page 99 of 106



Commodity	Common Use	Energy Use	Energy Use / Area	Total Cost	Cost / Unit	Cost / Area
Place: [WHITAKER] WHITA	AKER 153 [BUILDING]				
Area: 89,458 SqFt						
Billing Period: Dec 2019						
ELECTRIC	41,400.00 kWh	141,257 KBtu	1.579 KBtu/SqFt	\$4,837.14	\$0.117 /kWh	\$0.054 /SqFt
NATURALGAS	2,606.00 CCF	268,418 KBtu	3.000 KBtu/SqFt	\$1,281.41	\$0.492 /CCF	\$0.014 /SqFt
SEWER	211.00 CCF			\$758.06	\$3.593 /CCF	\$0.008 /SqFt
WATER	68.00 CCF			\$701.15	\$10.311 /CCF	\$0.008 /SqFt
Totals:		409,675 KBtu	4.580 KBtu/SqFt	\$7,577.76		

2/10/2020 7:22:10PM Page 100 of 106

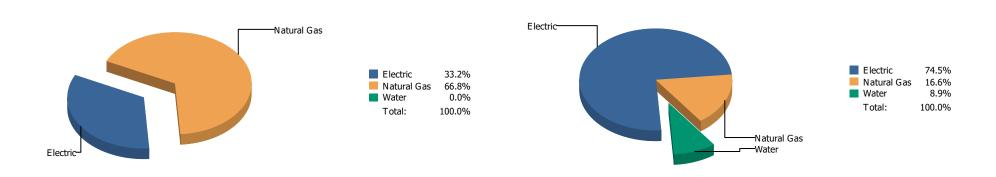




Commodity	Common Use	Energy Use	Energy Use / Area	Total Cost	Cost / Unit	Cost / Area
Place: [WHITE] ZACH WHIT	TE ELEMENTARY NEW-1997	[BUILDING]				
Area: 92,458 SqFt						
Billing Period: Dec 2019						
ELECTRIC	51,600.00 kWh	176,059 KBtu	1.904 KBtu/SqFt	\$6,315.32	\$0.122 /kWh	\$0.068 /SqFt
NATURALGAS	2,282.00 CCF	235,046 KBtu	2.542 KBtu/SqFt	\$1,298.29	\$0.569 /CCF	\$0.014 /SqFt
SEWER	82.00 CCF			\$370.38	\$4.517 /CCF	\$0.004 /SqFt
WATER	240.00 CCF			\$1,380.89	\$5.754 /CCF	\$0.015 /SqFt
Totals:		411,105 KBtu	4.446 KBtu/SqFt	\$9,364.88		

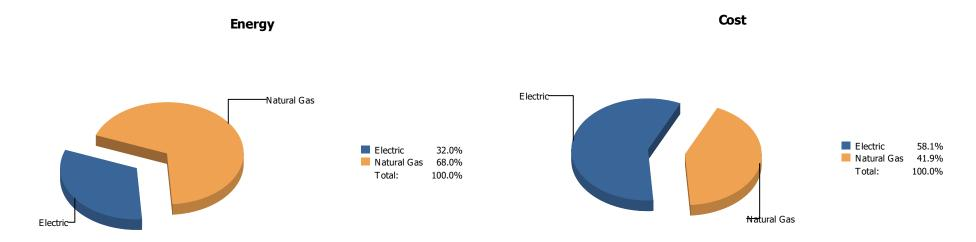
2/10/2020 7:22:10PM Page 101 of 106





Commodity	Common Use	Energy Use	Energy Use / Area	Total Cost	Cost / Unit	Cost / Area
Place: [WIGGS] WIGGS	052 [BUILDING]					
Area: 110,689 SqFt						
Billing Period: Dec 2019						
ELECTRIC	30,520.00 kWh	104,134 KBtu	0.941 KBtu/SqFt	\$4,632.22	\$0.152 /kWh	\$0.042 /SqFt
NATURALGAS	2,031.00 CCF	209,193 KBtu	1.890 KBtu/SqFt	\$1,033.46	\$0.509 /CCF	\$0.009 /SqFt
WATER	73.00 CCF			\$551.89	\$7.560 /CCF	\$0.005 /SqFt
Totals:		313,327 KBtu	2.831 KBtu/SqFt	\$6,217.57		

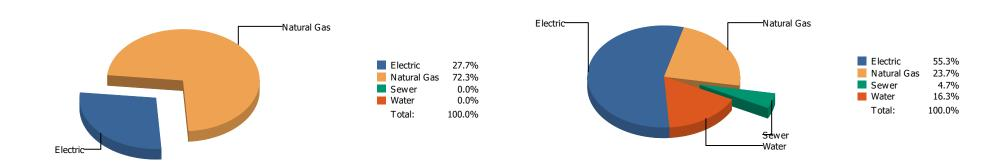
2/10/2020 7:22:10PM Page 102 of 106



Commodity	Common Use	Energy Use	Energy Use / Area	Total Cost	Cost / Unit	Cost / Area
Place: [ZANEGREYWARE	HOUSE] ZANE GREY WAREHO	DUSE [BUILDING]				
Area: 0 SqFt						
Billing Period: Dec 2019						
ELECTRIC	909.00 kWh	3,102 KBtu		\$243.18	\$0.268 /kWh	
NATURALGAS	64.00 CCF	6,592 KBtu		\$175.72	\$2.746 /CCF	
Totals:		9,694 KBtu		\$418.90		

2/10/2020 7:22:10PM Page 103 of 106

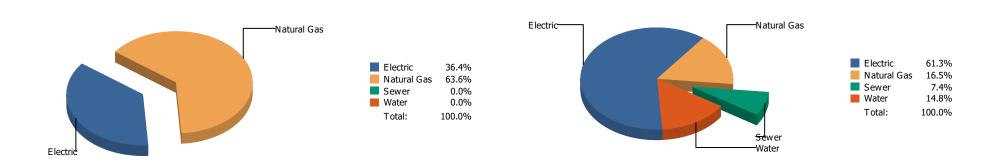




Commodity	Common Use	Energy Use	Energy Use / Area	Total Cost	Cost / Unit	Cost / Area
Place: [ZAVALA] ZAVALA	148 [BUILDING]					
Area: 53,356 SqFt						
Billing Period: Dec 2019						
ELECTRIC	19,562.00 kWh	66,746 KBtu	1.251 KBtu/SqFt	\$2,080.17	\$0.106 /kWh	\$0.039 /SqFt
NATURALGAS	1,694.00 CCF	174,482 KBtu	3.270 KBtu/SqFt	\$891.80	\$0.526 /CCF	\$0.017 /SqFt
SEWER	37.00 CCF			\$176.95	\$4.782 /CCF	\$0.003 /SqFt
WATER	92.00 CCF			\$614.54	\$6.680 /CCF	\$0.011 /SqFt
Totals:		241,228 KBtu	4.521 KBtu/SqFt	\$3,763.46		

2/10/2020 7:22:10PM Page 104 of 106





Commodity	Common Use	Energy Use	Energy Use / Area	Total Cost	Cost / Unit	Cost / Area
Place Summary Report						
Area: 10,731,292 SqFt						
Billing Period: Dec 2019						
ELECTRIC	4,517,018.00 kWh	15,412,065 KBtu	1.436 KBtu/SqFt	\$518,708.55	\$0.115 /kWh	\$0.048 /SqFt
NATURALGAS	261,782.00 CCF	26,963,546 KBtu	2.512 KBtu/SqFt	\$139,387.62	\$0.532 /CCF	\$0.013 /SqFt
SEWER	16,948.00 CCF			\$62,506.46	\$3.688 /CCF	\$0.006 /SqFt
WATER	27,577.00 CCF			\$125,603.71	\$4.555 /CCF	\$0.012 /SqFt
Totals:		42,375,611 KBtu	3.948 KBtu/SqFt	\$846,206.34		

^{*} Please note per area calculations only include buildings with a floor area greater than 0.

2/10/2020 7:22:10PM Page 105 of 106

Requested by: eagarci2

Client version: Report version: 9

Filters: Meters in Building Name: Not one of ZACH WHITE MODULAR SCHOOL 147|START SCHOOL EARLY 1 DAY VALUE|STADIUM RATE CHANGES|SKY PARK IB1|S

KY PARK I 200¦SKY PARK¦ROOSEVELT 137¦REMCON COTTAGES¦PARKDALE COTTAGES 957¦NORTHEAST BOOK DEPOSITORY 814¦NEW

COMPUTERS SINCE JUNE 1990¦Lighting¦HERCULES COTTAGES 141A¦CANYON HILLS PORTABLES¦Butterfield Trail Warehouse|BRANON COTTAGES 955

|BLUE FLAME BLDG.|BARCELONA COTTAGES|ALL REFUNDS AND REBATES; ; Bill is Void Equals 0; Account is Active Equals 1; Bill is from External Vendor Equals 1; ;

Billing Period Equals Dec 2019

Record count: 0

2/10/2020 7:22:10PM Page 106 of 106