


Commodity	Common Use	Energy Use	Energy Use / Area	Total Cost	Cost / Unit	Cost / Area
Place Summary Report						
Area: 10,132,541 SqFt						
Billing Period: Jul 2022						
ELECTRIC	4,418,211.00 kWh	15,074,936 KBtu	1.421 KBtu/SqFt	\$899,897.18	\$0.204 /kWh	\$0.085 /SqFt
NATURALGAS	18,007.00 CCF	1,854,721 KBtu	0.182 KBtu/SqFt	\$58,301.01	\$3.238 /CCF	\$0.006 /SqFt
SEWER	12,971.00 CCF			\$67,003.44	\$5.166 /CCF	\$0.006 /SqFt
WATER	65,009.00 CCF			\$349,890.10	\$5.382 /CCF	\$0.033 /SqFt
Totals:		16,929,657 KBtu	1.603 KBtu/SqFt	\$1,375,091.73		

^{*} Please note per area calculations only include buildings with a floor area greater than 0.

8/16/2022 4:10:37PM Page 104 of 105

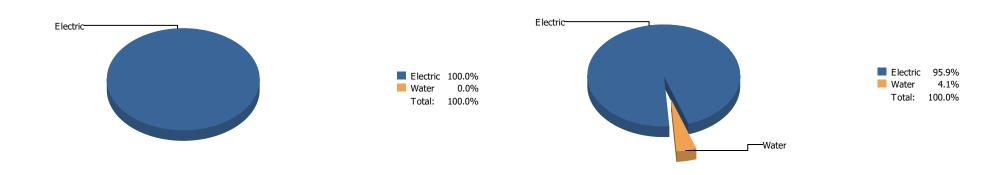




Commodity	Common Use	Energy Use	Energy Use / Area	Total Cost	Cost / Unit	Cost / Area
Place: [ALAMO] ALAMO	101 [BUILDING]					
Area: 58,978 SqFt						
Billing Period: Jul 2022						
ELECTRIC	3,300.00 kWh	11,260 KBtu	0.191 KBtu/SqFt	\$482.10	\$0.146 /kWh	\$0.008 /SqFt
Totals:		11,260 KBtu	0.191 KBtu/SqFt	\$482.10		

8/16/2022 4:10:37PM Page 1 of 105

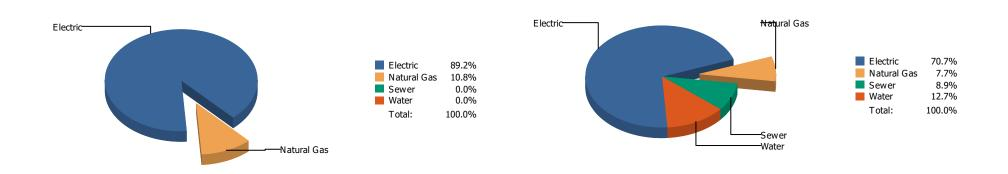




Commodity	Common Use	Energy Use	Energy Use / Area	Total Cost	Cost / Unit	Cost / Area
Place: [ALTA] ALTA VISTA	102 [BUILDING]					
Area: 68,463 SqFt						
Billing Period: Jul 2022						
ELECTRIC	5,550.00 kWh	18,937 KBtu	0.277 KBtu/SqFt	\$663.96	\$0.120 /kWh	\$0.010 /SqFt
WATER	0.00 CCF			\$28.61	\$0.000 /CCF	\$0.000 /SqFt
Totals:		18,937 KBtu	0.277 KBtu/SqFt	\$692.57		

8/16/2022 4:10:37PM Page 2 of 105

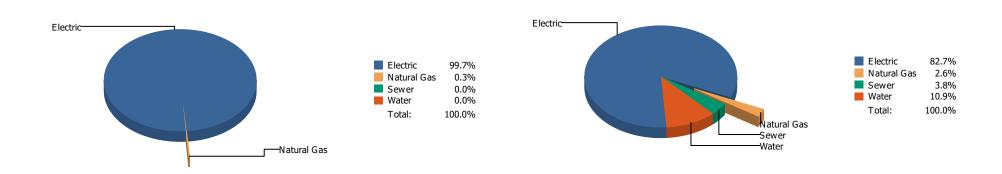




Commodity	Common Use	Energy Use	Energy Use / Area	Total Cost	Cost / Unit	Cost / Area
Place: [ANDRESS] ANDRESS	001 [BUILDING]					
Area: 266,968 SqFt						
Billing Period: Jul 2022						
ELECTRIC	147,437.00 kWh	503,055 KBtu	1.884 KBtu/SqFt	\$27,059.74	\$0.184 /kWh	\$0.101 /SqFt
NATURALGAS	593.00 CCF	61,079 KBtu	0.229 KBtu/SqFt	\$2,948.14	\$4.972 /CCF	\$0.010 /SqFt
SEWER	933.00 CCF			\$3,422.77	\$3.669 /CCF	\$0.013 /SqFt
WATER	1,381.00 CCF			\$4,853.04	\$3.514 /CCF	\$0.018 /SqFt
Totals:		564,134 KBtu	2.113 KBtu/SqFt	\$38,283.69		

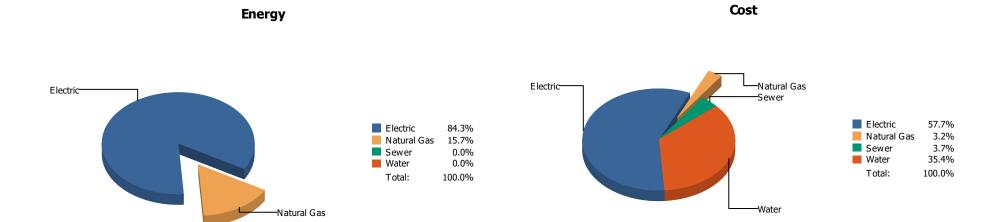
8/16/2022 4:10:37PM Page 3 of 105





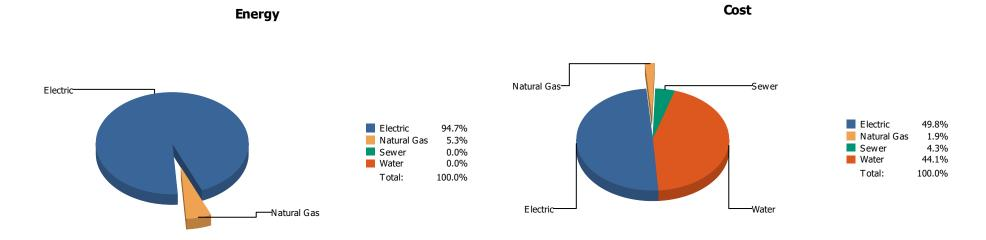
Commodity	Common Use	Energy Use	Energy Use / Area	Total Cost	Cost / Unit	Cost / Area
Place: [AOY] AOY	103 [BUILDING]					
Area: 105,486 SqFt						
Billing Period: Jul 2022						
ELECTRIC	41,716.00 kWh	142,335 KBtu	1.349 KBtu/SqFt	\$13,366.04	\$0.320 /kWh	\$0.127 /SqFt
NATURALGAS	4.00 CCF	412 KBtu	0.004 KBtu/SqFt	\$425.25	\$106.313 /CCF	\$0.004 /SqFt
SEWER	39.00 CCF			\$609.06	\$15.617 /CCF	\$0.006 /SqFt
WATER	172.00 CCF			\$1,757.91	\$10.220 /CCF	\$0.016 /SqFt
Totals:		142,747 KBtu	1.353 KBtu/SqFt	\$16,158.26		

8/16/2022 4:10:37PM Page 4 of 105



Commodity	Common Use	Energy Use	Energy Use / Area	Total Cost	Cost / Unit	Cost / Area
Place: [ARMENDARIZ_1]	ARMENDARIZ MIDDLE SCHOO	L [BUILDING]				
Area: 133,779 SqFt						
Billing Period: Jul 2022						
ELECTRIC	57,000.00 kWh	194,484 KBtu	1.454 KBtu/SqFt	\$10,539.94	\$0.185 /kWh	\$0.079 /SqFt
NATURALGAS	351.00 CCF	36,153 KBtu	0.270 KBtu/SqFt	\$584.63	\$1.666 /CCF	\$0.004 /SqFt
SEWER	106.00 CCF			\$679.00	\$6.406 /CCF	\$0.005 /SqFt
WATER	1,503.00 CCF			\$6,458.70	\$4.297 /CCF	\$0.048 /SqFt
Totals:		230,637 KBtu	1.724 KBtu/SqFt	\$18,262.27		

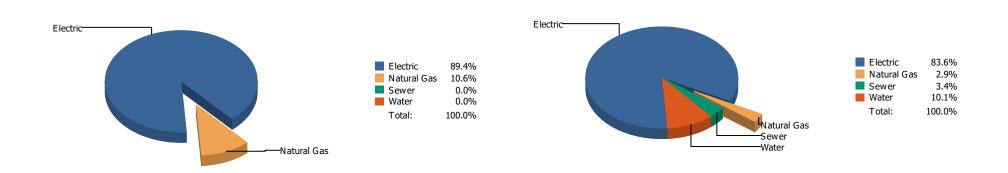
8/16/2022 4:10:37PM Page 5 of 105



Commodity	Common Use	Energy Use	Energy Use / Area	Total Cost	Cost / Unit	Cost / Area
Place: [AUSTIN] AUSTIN	002 [BUILDING]					
Area: 269,216 SqFt						
Billing Period: Jul 2022						
ELECTRIC	132,688.00 kWh	452,731 KBtu	1.682 KBtu/SqFt	\$23,866.53	\$0.180 /kWh	\$0.088 /SqFt
NATURALGAS	244.00 CCF	25,132 KBtu	0.093 KBtu/SqFt	\$891.55	\$3.654 /CCF	\$0.003 /SqFt
SEWER	348.00 CCF			\$2,062.40	\$5.926 /CCF	\$0.008 /SqFt
WATER	2,827.00 CCF			\$21,132.76	\$7.475 /CCF	\$0.078 /SqFt
Totals:		477,863 KBtu	1.775 KBtu/SqFt	\$47,953.24		

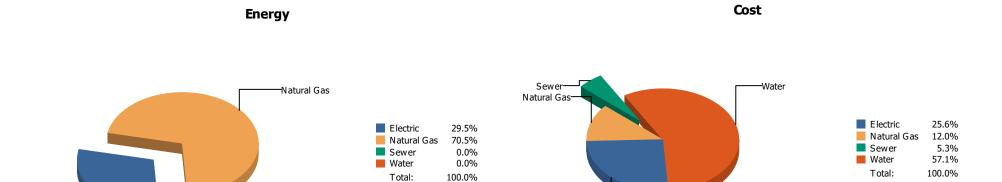
8/16/2022 4:10:37PM Page 6 of 105





Commodity	Common Use	Energy Use	Energy Use / Area	Total Cost	Cost / Unit	Cost / Area
Place: [BARRON ELEMENTAR	Y] Barron Elementary 165	[BUILDING]				
Area: 87,818 SqFt						
Billing Period: Jul 2022						
ELECTRIC	61,861.00 kWh	211,070 KBtu	2.403 KBtu/SqFt	\$13,633.00	\$0.220 /kWh	\$0.155 /SqFt
NATURALGAS	242.00 CCF	24,926 KBtu	0.284 KBtu/SqFt	\$468.45	\$1.936 /CCF	\$0.005 /SqFt
SEWER	39.00 CCF			\$557.70	\$14.300 /CCF	\$0.006 /SqFt
WATER	276.00 CCF			\$1,648.91	\$5.974 /CCF	\$0.019 /SqFt
Totals:		235,996 KBtu	2.687 KBtu/SqFt	\$16,308.06		

8/16/2022 4:10:37PM Page 7 of 105




Electric-

Electric-

Commodity	Common Use	Energy Use	Energy Use / Area	Total Cost	Cost / Unit	Cost / Area
Place: [BASSETT] BASSETT	049 [BUILDING]					
Area: 174,250 SqFt						
Billing Period: Jul 2022						
ELECTRIC	36,350.00 kWh	124,026 KBtu	0.712 KBtu/SqFt	\$7,376.44	\$0.203 /kWh	\$0.042 /SqFt
NATURALGAS	2,881.00 CCF	296,743 KBtu	1.703 KBtu/SqFt	\$3,440.63	\$1.194 /CCF	\$0.020 /SqFt
SEWER	508.00 CCF			\$1,534.40	\$3.020 /CCF	\$0.009 /SqFt
WATER	2,750.00 CCF			\$16,432.90	\$5.976 /CCF	\$0.094 /SqFt
Totals:		420,769 KBtu	2.415 KBtu/SqFt	\$28,784.37		

8/16/2022 4:10:37PM Page 8 of 105

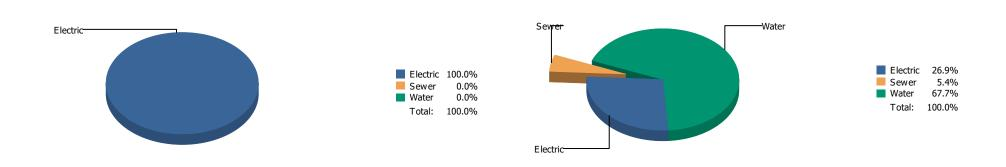




Commodity	Common Use	Energy Use	Energy Use / Area	Total Cost	Cost / Unit	Cost / Area
Place: [BEALL] BEALL	104 [BUILDING]					
Area: 74,454 SqFt						
Billing Period: Jul 2022						
ELECTRIC	1,317.00 kWh	4,494 KBtu	0.060 KBtu/SqFt	\$227.74	\$0.173 /kWh	\$0.003 /SqFt
Totals:		4,494 KBtu	0.060 KBtu/SqFt	\$227.74		

8/16/2022 4:10:37PM Page 9 of 105

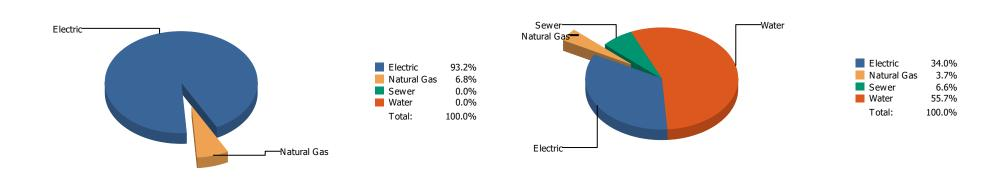




Commodity	Common Use	Energy Use	Energy Use / Area	Total Cost	Cost / Unit	Cost / Area
Place: [BLISS] BLISS	105 [BUILDING]					
Area: 78,820 SqFt						
Billing Period: Jul 2022						
ELECTRIC	14,874.00 kWh	50,750 KBtu	0.644 KBtu/SqFt	\$2,490.38	\$0.167 /kWh	\$0.032 /SqFt
SEWER	94.00 CCF			\$503.54	\$5.357 /CCF	\$0.006 /SqFt
WATER	823.00 CCF			\$6,279.75	\$7.630 /CCF	\$0.080 /SqFt
Totals:		50,750 KBtu	0.644 KBtu/SqFt	\$9,273.67		

8/16/2022 4:10:37PM Page 10 of 105

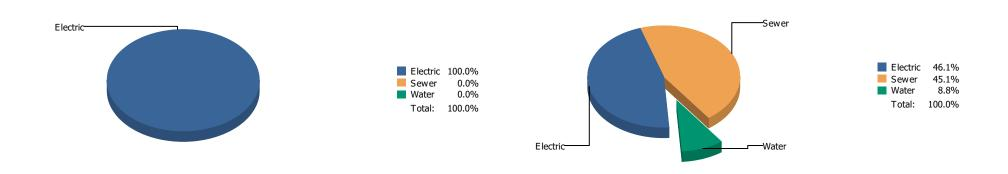




Commodity	Common Use	Energy Use	Energy Use / Area	Total Cost	Cost / Unit	Cost / Area
Place: [BOBBY_JOE_HILL]	BOBBY JOE HILL 059 [B	UILDING]				
Area: 0 SqFt						
Billing Period: Jul 2022						
ELECTRIC	23,580.00 kWh	80,455 KBtu		\$5,048.38	\$0.214 /kWh	
NATURALGAS	57.00 CCF	5,871 KBtu		\$551.82	\$9.681 /CCF	
SEWER	118.00 CCF			\$978.36	\$8.291 /CCF	
WATER	2,255.00 CCF			\$8,267.17	\$3.666 /CCF	
Totals:		86,326 KBtu		\$14,845.73		

8/16/2022 4:10:37PM Page 11 of 105






Commodity	Common Use	Energy Use	Energy Use / Area	Total Cost	Cost / Unit	Cost / Area
Place: [BOND_2] BOND	160 [BUILDING]					
Area: 89,988 SqFt						
Billing Period: Jul 2022						
ELECTRIC	4,028.00 kWh	13,744 KBtu	0.153 KBtu/SqFt	\$649.53	\$0.161 /kWh	\$0.007 /SqFt
SEWER	98.00 CCF			\$635.42	\$6.484 /CCF	\$0.007 /SqFt
WATER	0.00 CCF			\$123.54	\$0.000 /CCF	\$0.001 /SqFt
Totals:		13,744 KBtu	0.153 KBtu/SqFt	\$1,408.49		

8/16/2022 4:10:37PM Page 12 of 105

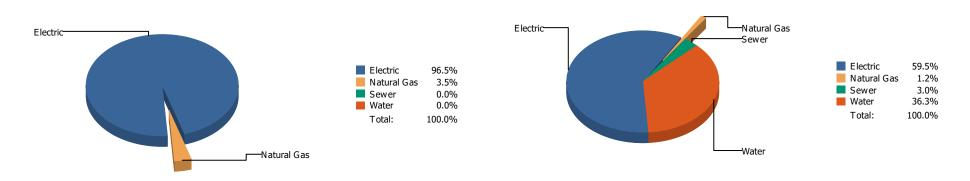




Commodity	Common Use	Energy Use	Energy Use / Area	Total Cost	Cost / Unit	Cost / Area
Place: [BONHAM] BONHAM	106 [BUILDING]					
Area: 53,522 SqFt						
Billing Period: Jul 2022						
ELECTRIC	12,249.00 kWh	41,794 KBtu	0.781 KBtu/SqFt	\$2,276.15	\$0.186 /kWh	\$0.042 /SqFt
NATURALGAS	0.00 CCF	0 KBtu	0.000 KBtu/SqFt	\$210.50	\$0.000 /CCF	\$0.004 /SqFt
SEWER	172.00 CCF			\$647.09	\$3.762 /CCF	\$0.012 /SqFt
WATER	148.00 CCF			\$542.16	\$3.663 /CCF	\$0.010 /SqFt
Totals:		41,794 KBtu	0.781 KBtu/SqFt	\$3,675.90		

8/16/2022 4:10:37PM Page 13 of 105

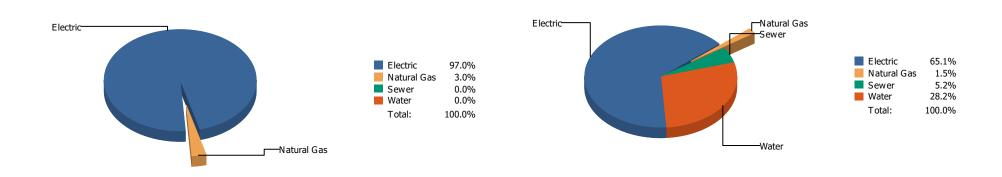




Commodity	Common Use	Energy Use	Energy Use / Area	Total Cost	Cost / Unit	Cost / Area
Place: [BOWIE] BOWIE	003 [BUILDING]					
Area: 282,931 SqFt						
Billing Period: Jul 2022						
ELECTRIC	199,208.00 kWh	679,698 KBtu	2.402 KBtu/SqFt	\$34,664.51	\$0.174 /kWh	\$0.122 /SqFt
NATURALGAS	239.00 CCF	24,617 KBtu	0.087 KBtu/SqFt	\$675.73	\$2.827 /CCF	\$0.002 /SqFt
SEWER	377.00 CCF			\$1,745.19	\$4.629 /CCF	\$0.006 /SqFt
WATER	5,106.00 CCF			\$21,160.56	\$4.144 /CCF	\$0.075 /SqFt
Totals:		704,315 KBtu	2.489 KBtu/SqFt	\$58,245.99		

8/16/2022 4:10:37PM Page 14 of 105

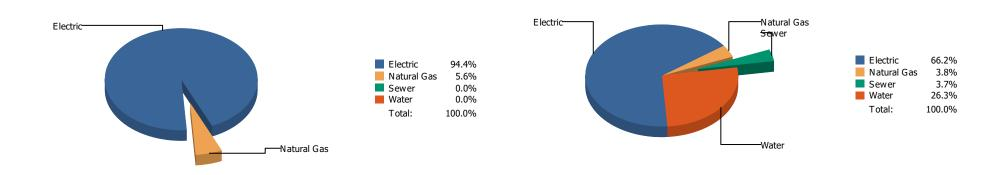




Commodity	Common Use	Energy Use	Energy Use / Area	Total Cost	Cost / Unit	Cost / Area
Place: [BROWN] BROWN M	IDDLE SCHOOL 056 [BUILDING]				
Area: 173,263 SqFt						
Billing Period: Jul 2022						
ELECTRIC	75,600.00 kWh	257,947 KBtu	1.489 KBtu/SqFt	\$13,045.57	\$0.173 /kWh	\$0.075 /SqFt
NATURALGAS	77.00 CCF	7,931 KBtu	0.046 KBtu/SqFt	\$292.57	\$3.800 /CCF	\$0.002 /SqFt
SEWER	254.00 CCF			\$1,047.52	\$4.124 /CCF	\$0.006 /SqFt
WATER	967.00 CCF			\$5,649.78	\$5.843 /CCF	\$0.033 /SqFt
Totals:		265,878 KBtu	1.535 KBtu/SqFt	\$20,035.44		

8/16/2022 4:10:37PM Page 15 of 105






Commodity	Common Use	Energy Use	Energy Use / Area	Total Cost	Cost / Unit	Cost / Area
Place: [BURGES] BURGES	004 [BUILDING]					
Area: 241,219 SqFt						
Billing Period: Jul 2022						
ELECTRIC	112,692.00 kWh	384,505 KBtu	1.594 KBtu/SqFt	\$26,284.20	\$0.233 /kWh	\$0.108 /SqFt
NATURALGAS	221.00 CCF	22,763 KBtu	0.094 KBtu/SqFt	\$1,498.49	\$6.780 /CCF	\$0.006 /SqFt
SEWER	187.00 CCF			\$1,474.87	\$7.887 /CCF	\$0.006 /SqFt
WATER	1,588.00 CCF			\$10,432.45	\$6.570 /CCF	\$0.043 /SqFt
Totals:		407,268 KBtu	1.688 KBtu/SqFt	\$39,690.01		

8/16/2022 4:10:37PM Page 16 of 105

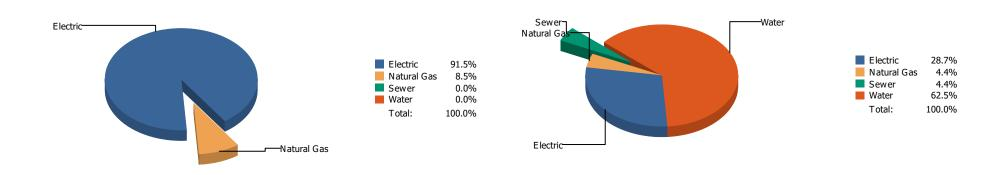




Commodity	Common Use	Energy Use	Energy Use / Area	Total Cost	Cost / Unit	Cost / Area
Place: [BURLESON] BURLES	ON 107 [BUILDING	1				
Area: 73,772 SqFt						
Billing Period: Jul 2022						
ELECTRIC	1,604.00 kWh	5,473 KBtu	0.074 KBtu/SqFt	\$282.09	\$0.176 /kWh	\$0.004 /SqFt
Totals:		5,473 KBtu	0.074 KBtu/SqFt	\$282.09		

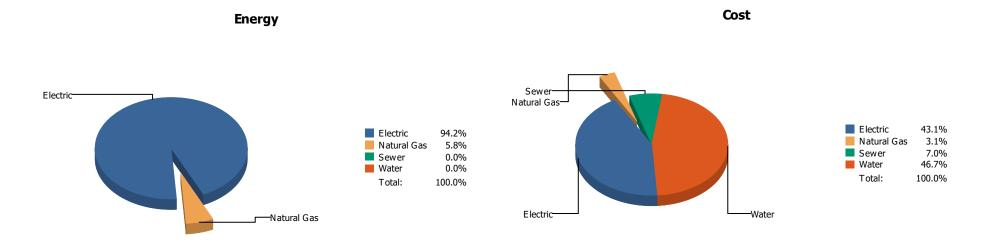
8/16/2022 4:10:37PM Page 17 of 105





Commodity	Common Use	Energy Use	Energy Use / Area	Total Cost	Cost / Unit	Cost / Area
Place: [BURNET] BURNET	108 [BUILDING]					
Area: 50,520 SqFt						
Billing Period: Jul 2022						
ELECTRIC	17,259.00 kWh	58,888 KBtu	1.166 KBtu/SqFt	\$3,092.91	\$0.179 /kWh	\$0.061 /SqFt
NATURALGAS	53.00 CCF	5,459 KBtu	0.108 KBtu/SqFt	\$477.70	\$9.013 /CCF	\$0.009 /SqFt
SEWER	92.00 CCF			\$472.92	\$5.140 /CCF	\$0.009 /SqFt
WATER	871.00 CCF			\$6,747.06	\$7.746 /CCF	\$0.134 /SqFt
Totals:		64,347 KBtu	1.274 KBtu/SqFt	\$10,790.59		

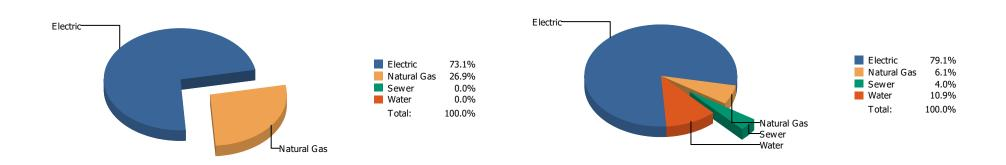
8/16/2022 4:10:37PM Page 18 of 105



Commodity	Common Use	Energy Use	Energy Use / Area	Total Cost	Cost / Unit	Cost / Area
Place: [CANYON-HILLS]	CANYON HILLS	043 [BUILDING]				
Area: 133,149 SqFt						
Billing Period: Jul 2022						
ELECTRIC	28,290.00 kWh	96,525 KBtu	0.725 KBtu/SqFt	\$6,656.27	\$0.235 /kWh	\$0.050 /SqFt
NATURALGAS	58.00 CCF	5,974 KBtu	0.045 KBtu/SqFt	\$483.20	\$8.331 /CCF	\$0.004 /SqFt
SEWER	102.00 CCF			\$1,084.10	\$10.628 /CCF	\$0.008 /SqFt
WATER	959.00 CCF			\$7,212.01	\$7.520 /CCF	\$0.054 /SqFt
Totals:		102,499 KBtu	0.770 KBtu/SqFt	\$15,435.58		

8/16/2022 4:10:37PM Page 19 of 105

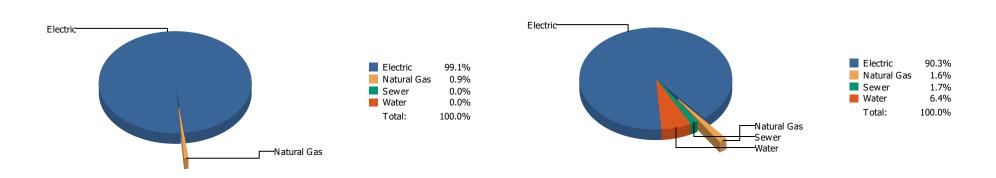




Commodity	Common Use	Energy Use	Energy Use / Area	Total Cost	Cost / Unit	Cost / Area
Place: [CAREER] CAREER A	ND TECHNOLOGY [BUILDING]					
Area: 146,485 SqFt						
Billing Period: Jul 2022						
ELECTRIC	49,772.00 kWh	169,822 KBtu	1.159 KBtu/SqFt	\$11,092.33	\$0.223 /kWh	\$0.076 /SqFt
NATURALGAS	607.00 CCF	62,521 KBtu	0.427 KBtu/SqFt	\$855.19	\$1.409 /CCF	\$0.006 /SqFt
SEWER	76.00 CCF			\$555.61	\$7.311 /CCF	\$0.004 /SqFt
WATER	252.00 CCF			\$1,521.83	\$6.039 /CCF	\$0.010 /SqFt
Totals:		232,343 KBtu	1.586 KBtu/SqFt	\$14,024.96		

8/16/2022 4:10:37PM Page 20 of 105

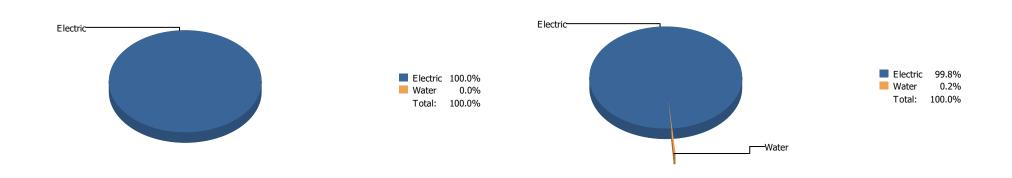




Commodity	Common Use	Energy Use	Energy Use / Area	Total Cost	Cost / Unit	Cost / Area
Place: [CENTRAL_OFFICE_S	TANTON] CENTRAL OFFICE STAI	NTON [BUILDING]				
Area: 79,813 SqFt						
Billing Period: Jul 2022						
ELECTRIC	145,293.00 kWh	495,740 KBtu	6.211 KBtu/SqFt	\$25,806.93	\$0.178 /kWh	\$0.323 /SqFt
NATURALGAS	44.00 CCF	4,532 KBtu	0.057 KBtu/SqFt	\$467.88	\$10.634 /CCF	\$0.006 /SqFt
SEWER	32.00 CCF			\$494.74	\$15.461 /CCF	\$0.006 /SqFt
WATER	154.00 CCF			\$1,815.63	\$11.790 /CCF	\$0.022 /SqFt
Totals:		500,272 KBtu	6.268 KBtu/SqFt	\$28,585.18		

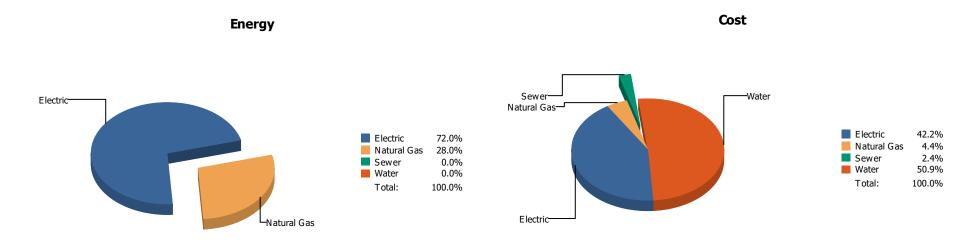
8/16/2022 4:10:37PM Page 21 of 105





Commodity	Common Use	Energy Use	Energy Use / Area	Total Cost	Cost / Unit	Cost / Area
Place: [CHAPIN] CHAPIN	012 [BUILDING]					
Area: 273,727 SqFt						
Billing Period: Jul 2022						
ELECTRIC	224,733.00 kWh	766,789 KBtu	2.801 KBtu/SqFt	\$38,409.87	\$0.171 /kWh	\$0.140 /SqFt
WATER	0.00 CCF			\$79.38	\$0.000 /CCF	\$0.000 /SqFt
Totals:		766,789 KBtu	2.801 KBtu/SqFt	\$38,489.25		

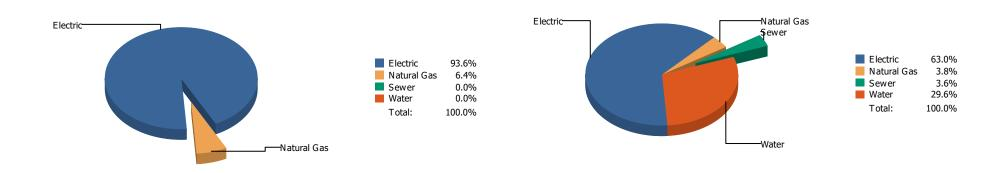
8/16/2022 4:10:37PM Page 22 of 105



Commodity	Common Use	Energy Use	Energy Use / Area	Total Cost	Cost / Unit	Cost / Area
Place: [CHARLES] H.E. CHA	ARLES 045 [BUILDING	G]				
Area: 107,867 SqFt						
Billing Period: Jul 2022						
ELECTRIC	50,081.00 kWh	170,876 KBtu	1.584 KBtu/SqFt	\$10,608.12	\$0.212 /kWh	\$0.098 /SqFt
NATURALGAS	644.00 CCF	66,332 KBtu	0.615 KBtu/SqFt	\$1,104.33	\$1.715 /CCF	\$0.010 /SqFt
SEWER	77.00 CCF			\$606.79	\$7.880 /CCF	\$0.006 /SqFt
WATER	1,600.00 CCF			\$12,794.31	\$7.996 /CCF	\$0.119 /SqFt
Totals:		237,208 KBtu	2.199 KBtu/SqFt	\$25,113.55		

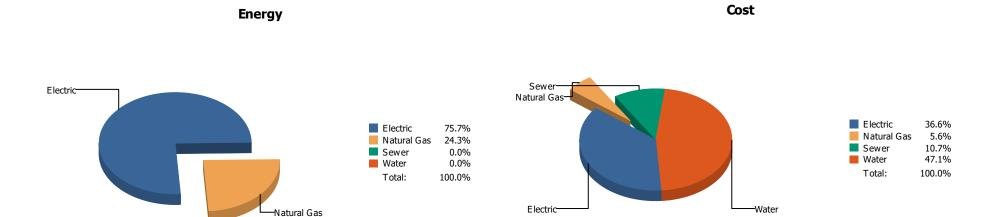
8/16/2022 4:10:37PM Page 23 of 105





Commodity	Common Use	Energy Use	Energy Use / Area	Total Cost	Cost / Unit	Cost / Area
Place: [CIELO-VISTA]	CIELO VISTA 151 「BU	ILDING1				
Area: 66,034 SqFt	131 [60	ILDING				
, ,						
Billing Period: Jul 2022						
ELECTRIC	27,340.00 kWh	93,284 KBtu	1.413 KBtu/SqFt	\$8,016.33	\$0.293 /kWh	\$0.121 /SqFt
NATURALGAS	62.00 CCF	6,386 KBtu	0.097 KBtu/SqFt	\$487.09	\$7.856 /CCF	\$0.007 /SqFt
SEWER	76.00 CCF			\$458.72	\$6.036 /CCF	\$0.007 /SqFt
WATER	843.00 CCF			\$3,760.11	\$4.460 /CCF	\$0.057 /SqFt
Totals:		99,670 KBtu	1.509 KBtu/SqFt	\$12,722.25		

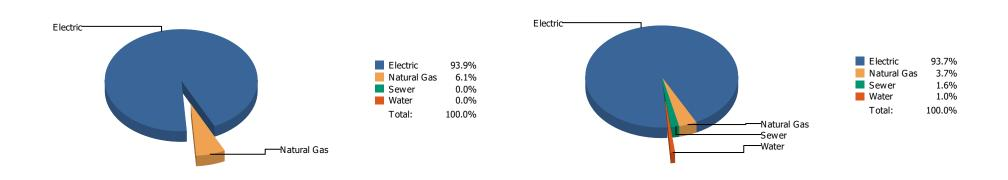
8/16/2022 4:10:37PM Page 24 of 105



Commodity	Common Use	Energy Use	Energy Use / Area	Total Cost	Cost / Unit	Cost / Area
Place: [CLARDY] CLARDY	109 [BUILDING]					
Area: 70,700 SqFt						
Billing Period: Jul 2022						
ELECTRIC	9,690.00 kWh	33,062 KBtu	0.468 KBtu/SqFt	\$3,476.24	\$0.359 /kWh	\$0.049 /SqFt
NATURALGAS	103.00 CCF	10,609 KBtu	0.150 KBtu/SqFt	\$530.76	\$5.153 /CCF	\$0.007 /SqFt
SEWER	251.00 CCF			\$1,016.39	\$4.049 /CCF	\$0.014 /SqFt
WATER	890.00 CCF			\$4,465.17	\$5.017 /CCF	\$0.063 /SqFt
Totals:		43,671 KBtu	0.618 KBtu/SqFt	\$9,488.56		

8/16/2022 4:10:37PM Page 25 of 105

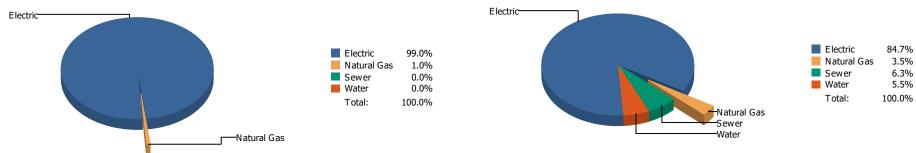




Commodity	Common Use	Energy Use	Energy Use / Area	Total Cost	Cost / Unit	Cost / Area
Place: [CLENDENIN] CLEN	IDENIN 149 [BUILD]	[NG]				
Area: 62,721 SqFt						
Billing Period: Jul 2022						
ELECTRIC	29,490.00 kWh	100,620 KBtu	1.604 KBtu/SqFt	\$7,069.72	\$0.240 /kWh	\$0.113 /SqFt
NATURALGAS	63.00 CCF	6,489 KBtu	0.103 KBtu/SqFt	\$277.65	\$4.407 /CCF	\$0.004 /SqFt
SEWER	1.00 CCF			\$124.41	\$124.410 /CCF	\$0.002 /SqFt
WATER	2.00 CCF			\$72.91	\$36.455 /CCF	\$0.001 /SqFt
Totals:		107,109 KBtu	1.708 KBtu/SqFt	\$7,544.69		

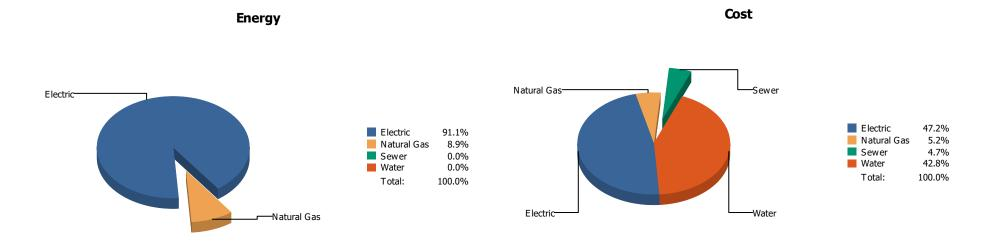
8/16/2022 4:10:37PM Page 26 of 105





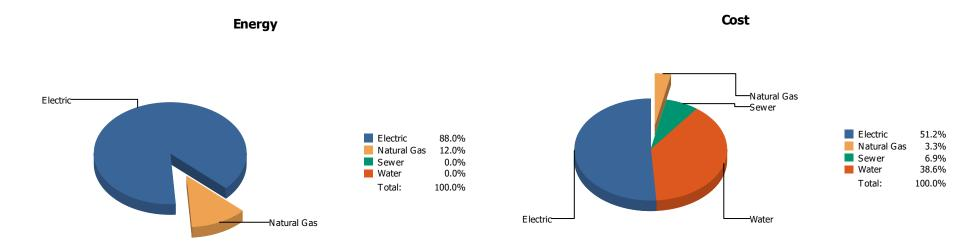
Commodity	Common Use	Energy Use	Energy Use / Area	Total Cost	Cost / Unit	Cost / Area
Place: [COACH_ARCHIE_DU	RAN] COACH ARCHIE DURAN	[BUILDING]				
Area: 0 SqFt						
Billing Period: Jul 2022						
ELECTRIC	49,800.00 kWh	169,918 KBtu		\$7,110.63	\$0.143 /kWh	
NATURALGAS	16.00 CCF	1,648 KBtu		\$295.36	\$18.460 /CCF	
SEWER	47.00 CCF			\$532.09	\$11.321 /CCF	
WATER	6.00 CCF			\$461.07	\$76.845 /CCF	
Totals:		171,566 KBtu		\$8,399.15		

8/16/2022 4:10:37PM Page 27 of 105



Commodity	Common Use	Energy Use	Energy Use / Area	Total Cost	Cost / Unit	Cost / Area
Place: [COLDWELL] COLDW	ELL 110 [BUILDIN	iG]				
Area: 67,310 SqFt						
Billing Period: Jul 2022						
ELECTRIC	24,333.00 kWh	83,024 KBtu	1.233 KBtu/SqFt	\$4,606.15	\$0.189 /kWh	\$0.068 /SqFt
NATURALGAS	79.00 CCF	8,137 KBtu	0.121 KBtu/SqFt	\$505.31	\$6.396 /CCF	\$0.007 /SqFt
SEWER	49.00 CCF			\$462.74	\$9.444 /CCF	\$0.007 /SqFt
WATER	938.00 CCF			\$4,175.48	\$4.451 /CCF	\$0.062 /SqFt
Totals:		91,161 KBtu	1.354 KBtu/SqFt	\$9,749.68		

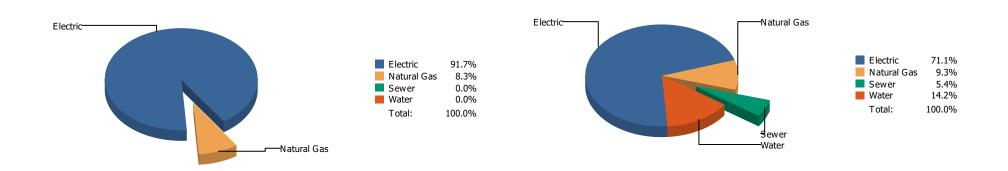
8/16/2022 4:10:37PM Page 28 of 105



Commodity	Common Use	Energy Use	Energy Use / Area	Total Cost	Cost / Unit	Cost / Area
Place: [COOLEY] COOLEY	111 [BUILDING]					
Area: 95,590 SqFt						
Billing Period: Jul 2022						
ELECTRIC	38,400.00 kWh	131,021 KBtu	1.371 KBtu/SqFt	\$9,355.48	\$0.244 /kWh	\$0.098 /SqFt
NATURALGAS	174.00 CCF	17,922 KBtu	0.187 KBtu/SqFt	\$606.46	\$3.485 /CCF	\$0.006 /SqFt
SEWER	212.00 CCF			\$1,260.01	\$5.943 /CCF	\$0.013 /SqFt
WATER	963.00 CCF			\$7,048.22	\$7.319 /CCF	\$0.073 /SqFt
Totals:		148,943 KBtu	1.558 KBtu/SqFt	\$18,270.17		

8/16/2022 4:10:37PM Page 29 of 105






Commodity	Common Use	Energy Use	Energy Use / Area	Total Cost	Cost / Unit	Cost / Area
Place: [CORONADO] COR	RONADO 005 [BUILI	DING]				
Area: 406,757 SqFt						
Billing Period: Jul 2022						
ELECTRIC	148,805.00 kWh	507,723 KBtu	1.248 KBtu/SqFt	\$29,236.25	\$0.196 /kWh	\$0.071 /SqFt
NATURALGAS	445.00 CCF	45,835 KBtu	0.113 KBtu/SqFt	\$3,844.86	\$8.640 /CCF	\$0.009 /SqFt
SEWER	652.00 CCF			\$2,219.83	\$3.405 /CCF	\$0.005 /SqFt
WATER	2,001.00 CCF			\$5,821.68	\$2.909 /CCF	\$0.014 /SqFt
Totals:		553,558 KBtu	1.361 KBtu/SqFt	\$41,122.62		

8/16/2022 4:10:37PM Page 30 of 105






Commodity	Common Use	Energy Use	Energy Use / Area	Total Cost	Cost / Unit	Cost / Area
Place: [CROCKETT_1] CRO	CKETT 112 [BUILDI	NG]				
Area: 92,585 SqFt						
Billing Period: Jul 2022						
ELECTRIC	24,114.00 kWh	82,277 KBtu	0.889 KBtu/SqFt	\$5,407.81	\$0.224 /kWh	\$0.058 /SqFt
NATURALGAS	0.00 CCF	0 KBtu	0.000 KBtu/SqFt	\$210.50	\$0.000 /CCF	\$0.002 /SqFt
SEWER	119.00 CCF			\$662.07	\$5.564 /CCF	\$0.007 /SqFt
WATER	219.00 CCF			\$1,363.12	\$6.224 /CCF	\$0.014 /SqFt
Totals:		82,277 KBtu	0.889 KBtu/SqFt	\$7,643.50		

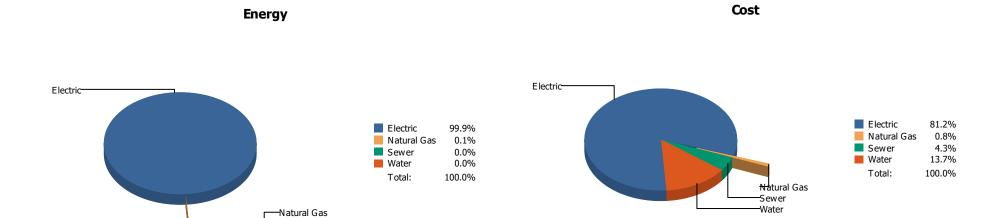
8/16/2022 4:10:37PM Page 31 of 105





Commodity	Common Use	Energy Use	Energy Use / Area	Total Cost	Cost / Unit	Cost / Area
Place: [CROSBY] CROSBY	113 [BUILDING]					
Area: 83,100 SqFt						
Billing Period: Jul 2022						
ELECTRIC	7,320.00 kWh	24,976 KBtu	0.301 KBtu/SqFt	\$1,080.37	\$0.148 /kWh	\$0.013 /SqFt
NATURALGAS	0.00 CCF	0 KBtu	0.000 KBtu/SqFt	\$421.00	\$0.000 /CCF	\$0.005 /SqFt
SEWER	12.00 CCF			\$273.72	\$22.810 /CCF	\$0.003 /SqFt
WATER	0.00 CCF			\$55.96	\$0.000 /CCF	\$0.001 /SqFt
Totals:		24,976 KBtu	0.301 KBtu/SqFt	\$1,831.05		

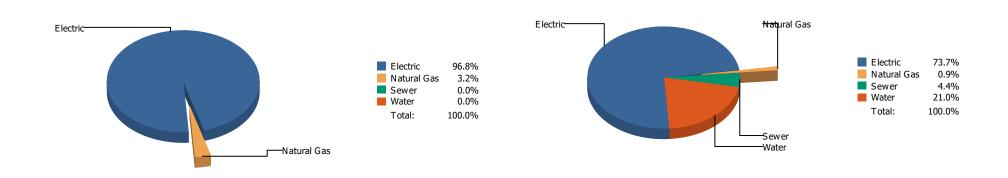
8/16/2022 4:10:37PM Page 32 of 105



Commodity	Common Use	Energy Use	Energy Use / Area	Total Cost	Cost / Unit	Cost / Area
Place: [DELTA_OPERATIONS	S_CENTER_] DELTA OPERATIO	NS CENTER [BUILDING	G]			
Area: 0 SqFt						
Billing Period: Jul 2022						
ELECTRIC	54,480.00 kWh	185,886 KBtu		\$7,329.43	\$0.135 /kWh	
NATURALGAS	1.00 CCF	103 KBtu		\$69.76	\$69.760 /CCF	
SEWER	48.00 CCF			\$389.00	\$8.104 /CCF	
WATER	239.00 CCF			\$1,240.81	\$5.192 /CCF	
Totals:		185,989 KBtu		\$9,029.00		

8/16/2022 4:10:37PM Page 33 of 105

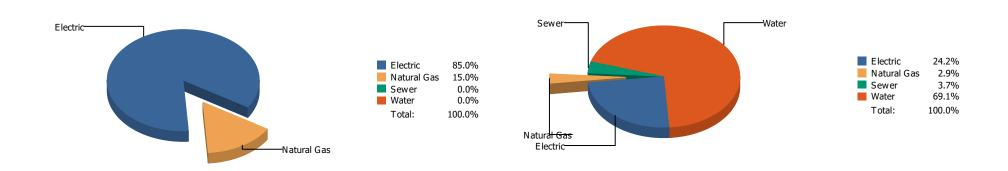




Commodity	Common Use	Energy Use	Energy Use / Area	Total Cost	Cost / Unit	Cost / Area
Place: [DONHASKINSPK8]	DON HASKINS PK-8 051 [BUILDING]				
Area: 163,678 SqFt						
Billing Period: Jul 2022						
ELECTRIC	122,236.00 kWh	417,069 KBtu	2.548 KBtu/SqFt	\$28,532.36	\$0.233 /kWh	\$0.174 /SqFt
NATURALGAS	134.00 CCF	13,802 KBtu	0.084 KBtu/SqFt	\$353.35	\$2.637 /CCF	\$0.002 /SqFt
SEWER	319.00 CCF			\$1,706.66	\$5.350 /CCF	\$0.010 /SqFt
WATER	1,283.00 CCF			\$8,116.34	\$6.326 /CCF	\$0.049 /SqFt
Totals:		430,871 KBtu	2.632 KBtu/SqFt	\$38,708.71		

8/16/2022 4:10:37PM Page 34 of 105

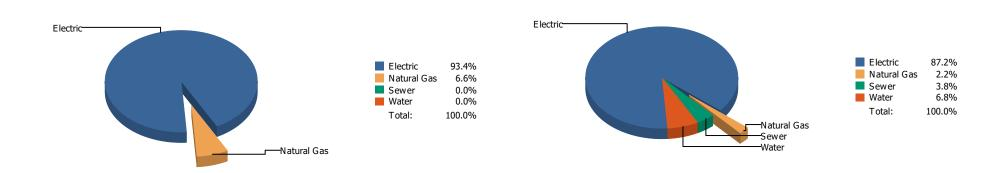




Commodity	Common Use	Energy Use	Energy Use / Area	Total Cost	Cost / Unit	Cost / Area
Place: [DOUGLASS] DOUGL	ASS 114 [BUILDIN	G]				
Area: 86,903 SqFt						
Billing Period: Jul 2022						
ELECTRIC	24,161.00 kWh	82,437 KBtu	0.949 KBtu/SqFt	\$4,777.92	\$0.198 /kWh	\$0.055 /SqFt
NATURALGAS	141.00 CCF	14,523 KBtu	0.167 KBtu/SqFt	\$571.31	\$4.052 /CCF	\$0.007 /SqFt
SEWER	162.00 CCF			\$739.58	\$4.565 /CCF	\$0.008 /SqFt
WATER	1,755.00 CCF			\$13,640.17	\$7.772 /CCF	\$0.157 /SqFt
Totals:		96,960 KBtu	1.116 KBtu/SqFt	\$19,728.98		

8/16/2022 4:10:37PM Page 35 of 105

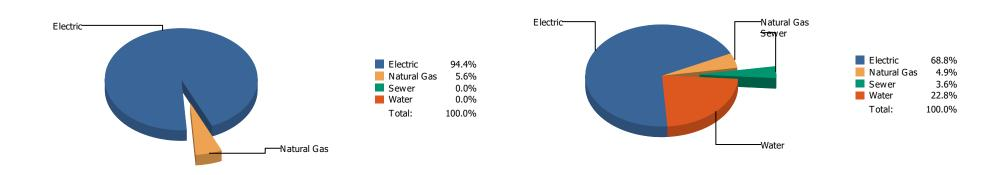




Commodity	Common Use	Energy Use	Energy Use / Area	Total Cost	Cost / Unit	Cost / Area
Place: [DRHORNEDOMIDDLE	ESCHOOL_1] DR. HORNEDO	MIDDLE SCHOOL 058 [BU	JILDING]			
Area: 184,871 SqFt						
Billing Period: Jul 2022						
ELECTRIC	85,000.00 kWh	290,020 KBtu	1.569 KBtu/SqFt	\$16,538.71	\$0.195 /kWh	\$0.089 /SqFt
NATURALGAS	198.00 CCF	20,394 KBtu	0.110 KBtu/SqFt	\$421.55	\$2.129 /CCF	\$0.002 /SqFt
SEWER	123.00 CCF			\$721.33	\$5.864 /CCF	\$0.004 /SqFt
WATER	229.00 CCF			\$1,281.68	\$5.597 /CCF	\$0.007 /SqFt
Totals:		310,414 KBtu	1.679 KBtu/SqFt	\$18,963.27		

8/16/2022 4:10:37PM Page 36 of 105






Commodity	Common Use	Energy Use	Energy Use / Area	Total Cost	Cost / Unit	Cost / Area
Place: [EL-PASO-HIGH]	EL PASO HIGH 006	[BUILDING]				
Area: 236,062 SqFt						
Billing Period: Jul 2022						
ELECTRIC	157,411.00 kWh	537,086 KBtu	2.275 KBtu/SqFt	\$31,394.19	\$0.199 /kWh	\$0.132 /SqFt
NATURALGAS	308.00 CCF	31,724 KBtu	0.134 KBtu/SqFt	\$2,223.04	\$7.218 /CCF	\$0.009 /SqFt
SEWER	270.00 CCF			\$1,624.34	\$6.016 /CCF	\$0.007 /SqFt
WATER	1,763.00 CCF			\$10,419.13	\$5.910 /CCF	\$0.044 /SqFt
Totals:		568,810 KBtu	2.410 KBtu/SqFt	\$45,660.70		

8/16/2022 4:10:37PM Page 37 of 105

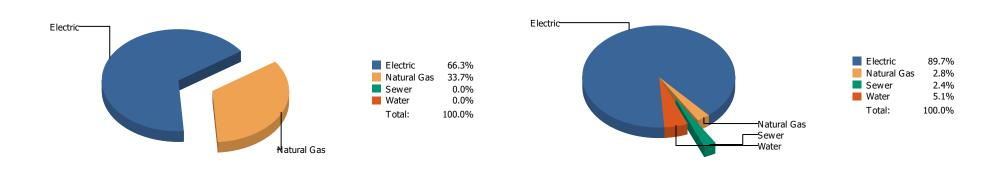




Commodity	Common Use	Energy Use	Energy Use / Area	Total Cost	Cost / Unit	Cost / Area
Place: [FANNIN] FANNIN	116 [BUILDING]					
Area: 73,291 SqFt						
Billing Period: Jul 2022						
ELECTRIC	5,000.00 kWh	17,060 KBtu	0.233 KBtu/SqFt	\$661.49	\$0.132 /kWh	\$0.009 /SqFt
Totals:		17,060 KBtu	0.233 KBtu/SqFt	\$661.49		

8/16/2022 4:10:37PM Page 38 of 105

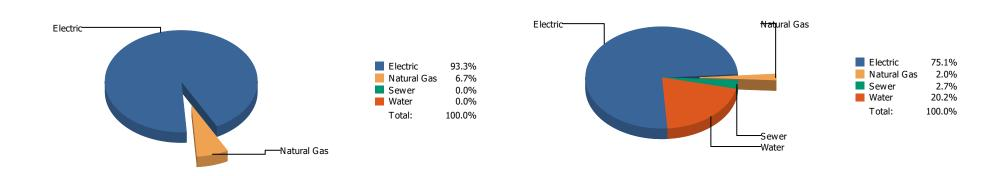




Commodity	Common Use	Energy Use	Energy Use / Area	Total Cost	Cost / Unit	Cost / Area
Place: [FRANKLIN] FRANK	KLIN HIGH SCHOOL	010 [BUILDING]				
Area: 329,377 SqFt						
Billing Period: Jul 2022						
ELECTRIC	37,531.00 kWh	128,056 KBtu	0.389 KBtu/SqFt	\$35,139.20	\$0.936 /kWh	\$0.106 /SqFt
NATURALGAS	633.00 CCF	65,199 KBtu	0.198 KBtu/SqFt	\$1,092.86	\$1.726 /CCF	\$0.003 /SqFt
SEWER	207.00 CCF			\$930.49	\$4.495 /CCF	\$0.003 /SqFt
WATER	446.00 CCF			\$2,001.90	\$4.489 /CCF	\$0.006 /SqFt
Totals:		193,255 KBtu	0.587 KBtu/SqFt	\$39,164.45		

8/16/2022 4:10:37PM Page 39 of 105

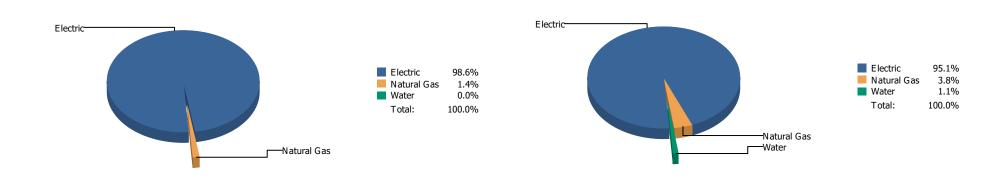




Commodity	Common Use	Energy Use	Energy Use / Area	Total Cost	Cost / Unit	Cost / Area
Place: [FRANKLIN9THGRAD	ECENTER_2] FRANKLIN 9TH GRA	ADE CENTER 053 [B	UILDING]			
Area: 193,158 SqFt						
Billing Period: Jul 2022						
ELECTRIC	102,817.00 kWh	350,812 KBtu	1.816 KBtu/SqFt	\$17,749.24	\$0.173 /kWh	\$0.092 /SqFt
NATURALGAS	243.00 CCF	25,029 KBtu	0.130 KBtu/SqFt	\$469.52	\$1.932 /CCF	\$0.002 /SqFt
SEWER	90.00 CCF			\$639.16	\$7.102 /CCF	\$0.003 /SqFt
WATER	1,745.00 CCF			\$4,783.18	\$2.741 /CCF	\$0.025 /SqFt
Totals:		375,841 KBtu	1.946 KBtu/SqFt	\$23,641.10		

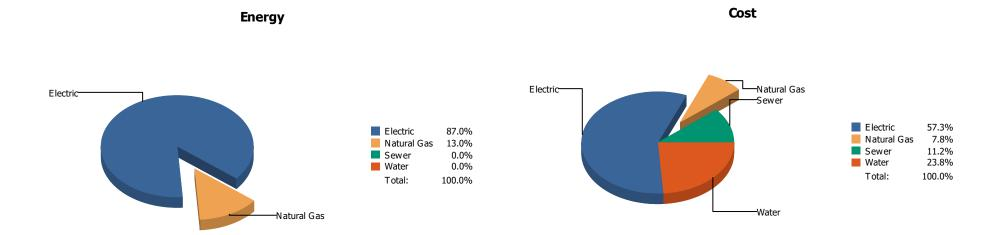
8/16/2022 4:10:37PM Page 40 of 105





Commodity	Common Use	Energy Use	Energy Use / Area	Total Cost	Cost / Unit	Cost / Area		
Place: [GAMBLE] JAMES GAMBLE WAREHOUSE [BUILDING]								
Area: 53,241 SqFt								
Billing Period: Jul 2022								
ELECTRIC	34,100.00 kWh	116,349 KBtu	2.185 KBtu/SqFt	\$5,651.72	\$0.166 /kWh	\$0.106 /SqFt		
NATURALGAS	16.00 CCF	1,648 KBtu	0.031 KBtu/SqFt	\$227.94	\$14.246 /CCF	\$0.004 /SqFt		
WATER	0.00 CCF			\$66.14	\$0.000 /CCF	\$0.001 /SqFt		
Totals:		117,997 KBtu	2.216 KBtu/SqFt	\$5,945.80				

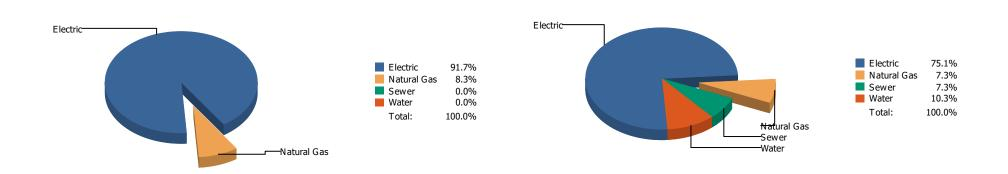
8/16/2022 4:10:37PM Page 41 of 105



Commodity	Common Use	Energy Use	Energy Use / Area	Total Cost	Cost / Unit	Cost / Area
Place: [GREEN] GREEN ELI	EMENTARY SCHOOL	162 [BUILDING]				
Area: 88,156 SqFt						
Billing Period: Jul 2022						
ELECTRIC	18,000.00 kWh	61,416 KBtu	0.697 KBtu/SqFt	\$3,788.67	\$0.210 /kWh	\$0.043 /SqFt
NATURALGAS	89.00 CCF	9,167 KBtu	0.104 KBtu/SqFt	\$515.49	\$5.792 /CCF	\$0.006 /SqFt
SEWER	81.00 CCF			\$738.67	\$9.119 /CCF	\$0.008 /SqFt
WATER	305.00 CCF			\$1,570.96	\$5.151 /CCF	\$0.018 /SqFt
Totals:		70,583 KBtu	0.801 KBtu/SqFt	\$6,613.79		

8/16/2022 4:10:37PM Page 42 of 105

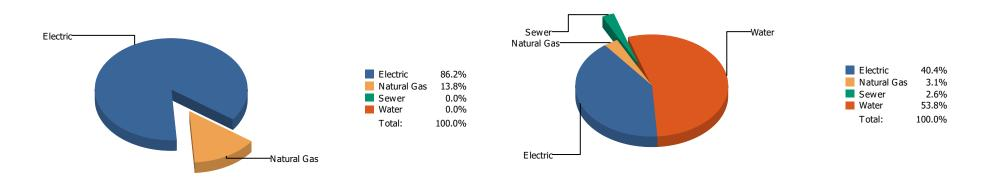




Commodity	Common Use	Energy Use	Energy Use / Area	Total Cost	Cost / Unit	Cost / Area
Place: [GUERRERO]	ROSA GUERRERO ELEMENTARY	163 [BUILDING]				
Area: 88,641 SqFt						
Billing Period: Jul 202	2					
ELECTRIC	26,280.00 kWh	89,667 KBtu	1.012 KBtu/SqFt	\$5,207.58	\$0.198 /kWh	\$0.059 /SqFt
NATURALGAS	79.00 CCF	8,137 KBtu	0.092 KBtu/SqFt	\$505.31	\$6.396 /CCF	\$0.006 /SqFt
SEWER	47.00 CCF			\$508.43	\$10.818 /CCF	\$0.006 /SqFt
WATER	164.00 CCF			\$714.50	\$4.357 /CCF	\$0.008 /SqFt
Totals:		97,804 KBtu	1.103 KBtu/SqFt	\$6,935.82		

8/16/2022 4:10:37PM Page 43 of 105

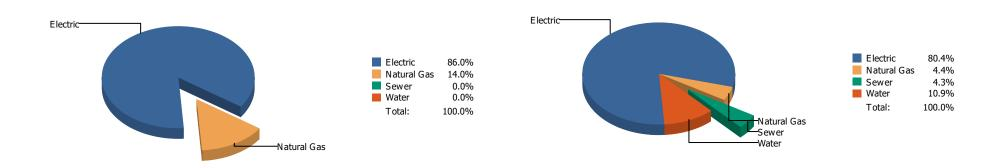




Commodity	Common Use	Energy Use	Energy Use / Area	Total Cost	Cost / Unit	Cost / Area
Place: [GUILLEN] GUILLEN	044 [BUILDING]					
Area: 223,773 SqFt						
Billing Period: Jul 2022						
ELECTRIC	63,283.00 kWh	215,922 KBtu	0.965 KBtu/SqFt	\$10,102.40	\$0.160 /kWh	\$0.045 /SqFt
NATURALGAS	336.00 CCF	34,608 KBtu	0.155 KBtu/SqFt	\$779.14	\$2.319 /CCF	\$0.003 /SqFt
SEWER	108.00 CCF			\$660.32	\$6.114 /CCF	\$0.003 /SqFt
WATER	2,319.00 CCF			\$13,439.15	\$5.795 /CCF	\$0.060 /SqFt
Totals:		250,530 KBtu	1.120 KBtu/SqFt	\$24,981.01		

8/16/2022 4:10:37PM Page 44 of 105

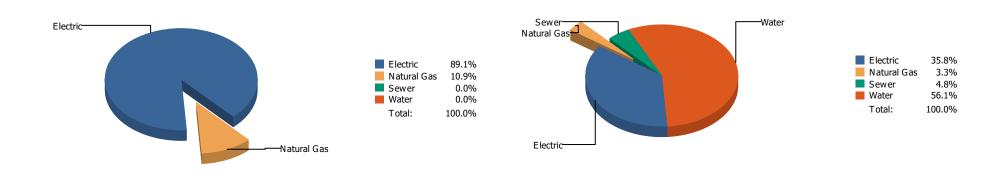




Commodity	Common Use	Energy Use	Energy Use / Area	Total Cost	Cost / Unit	Cost / Area
Place: [HART] HART	118 [BUILDING]					
Area: 63,357 SqFt						
Billing Period: Jul 2022						
ELECTRIC	40,680.00 kWh	138,800 KBtu	2.191 KBtu/SqFt	\$8,116.04	\$0.200 /kWh	\$0.128 /SqFt
NATURALGAS	220.00 CCF	22,660 KBtu	0.358 KBtu/SqFt	\$444.55	\$2.021 /CCF	\$0.007 /SqFt
SEWER	65.00 CCF			\$431.33	\$6.636 /CCF	\$0.007 /SqFt
WATER	173.00 CCF			\$1,100.98	\$6.364 /CCF	\$0.017 /SqFt
Totals:		161,460 KBtu	2.548 KBtu/SqFt	\$10,092.90		

8/16/2022 4:10:37PM Page 45 of 105

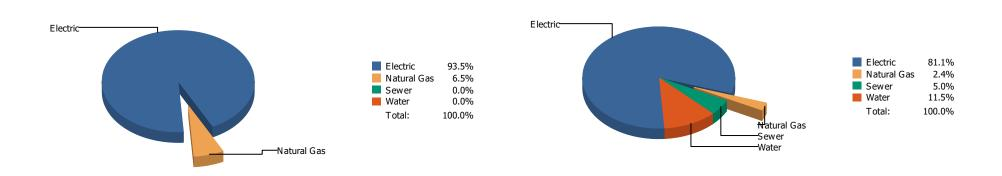




Commodity	Common Use	Energy Use	Energy Use / Area	Total Cost	Cost / Unit	Cost / Area
Place: [HAWKINS] HAWKIN	S 119 [BUILDING					
Area: 57,207 SqFt						
Billing Period: Jul 2022						
ELECTRIC	17,268.00 kWh	58,918 KBtu	1.030 KBtu/SqFt	\$3,085.85	\$0.179 /kWh	\$0.054 /SqFt
NATURALGAS	70.00 CCF	7,210 KBtu	0.126 KBtu/SqFt	\$284.65	\$4.066 /CCF	\$0.005 /SqFt
SEWER	67.00 CCF			\$410.67	\$6.129 /CCF	\$0.007 /SqFt
WATER	999.00 CCF			\$4,831.37	\$4.836 /CCF	\$0.084 /SqFt
Totals:		66,128 KBtu	1.156 KBtu/SqFt	\$8,612.54		

8/16/2022 4:10:37PM Page 46 of 105






Commodity	Common Use	Energy Use	Energy Use / Area	Total Cost	Cost / Unit	Cost / Area
Place: [HERRERA_1] HERI	RERA ELEMENTARY	174 [BUILDING]				
Area: 86,275 SqFt						
Billing Period: Jul 2022						
ELECTRIC	48,800.00 kWh	166,506 KBtu	1.930 KBtu/SqFt	\$11,016.11	\$0.226 /kWh	\$0.128 /SqFt
NATURALGAS	112.00 CCF	11,536 KBtu	0.134 KBtu/SqFt	\$329.87	\$2.945 /CCF	\$0.004 /SqFt
SEWER	105.00 CCF			\$676.51	\$6.443 /CCF	\$0.008 /SqFt
WATER	244.00 CCF			\$1,564.42	\$6.412 /CCF	\$0.018 /SqFt
Totals:		178,042 KBtu	2.064 KBtu/SqFt	\$13,586.91		

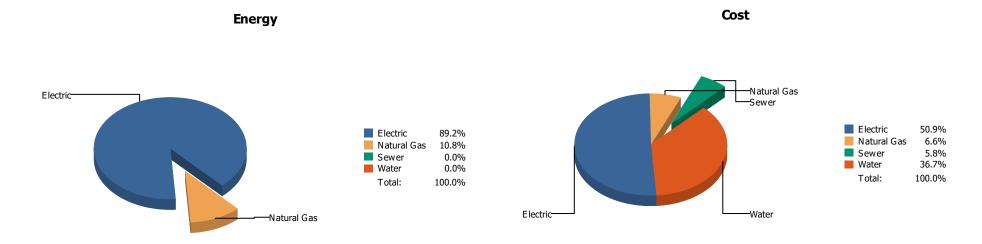
8/16/2022 4:10:37PM Page 47 of 105





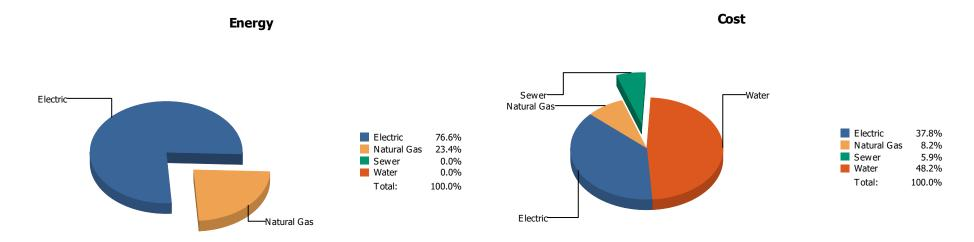
Commodity	Common Use	Energy Use	Energy Use / Area	Total Cost	Cost / Unit	Cost / Area
Place: [HIGHLAND] HI	GHLAND/ANNEX 120 [BUILDING]				
Area: 33,705 SqFt						
Billing Period: Jul 2022						
ELECTRIC	30,680.00 kWh	104,680 KBtu	3.106 KBtu/SqFt	\$3,782.10	\$0.123 /kWh	\$0.112 /SqFt
Totals:		104,680 KBtu	3.106 KBtu/SqFt	\$3,782.10		

8/16/2022 4:10:37PM Page 48 of 105



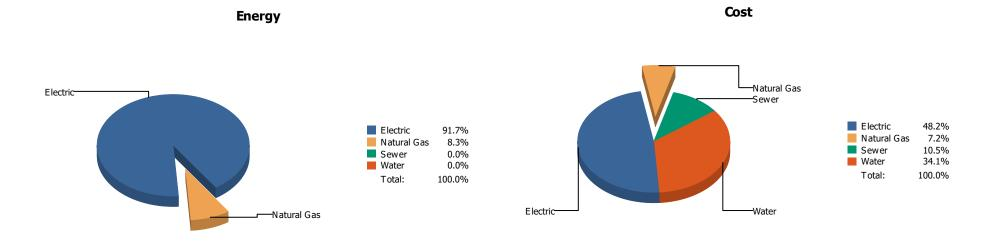
Commodity	Common Use	Energy Use	Energy Use / Area	Total Cost	Cost / Unit	Cost / Area
Place: [HILLSIDE] HILLSIDE	121 [BUILDING]					
Area: 80,656 SqFt						
Billing Period: Jul 2022						
ELECTRIC	33,079.00 kWh	112,866 KBtu	1.399 KBtu/SqFt	\$5,974.73	\$0.181 /kWh	\$0.074 /SqFt
NATURALGAS	133.00 CCF	13,699 KBtu	0.170 KBtu/SqFt	\$773.07	\$5.813 /CCF	\$0.009 /SqFt
SEWER	117.00 CCF			\$682.73	\$5.835 /CCF	\$0.008 /SqFt
WATER	640.00 CCF			\$4,315.57	\$6.743 /CCF	\$0.053 /SqFt
Totals:		126,565 KBtu	1.569 KBtu/SqFt	\$11,746.10		

8/16/2022 4:10:37PM Page 49 of 105



Commodity	Common Use	Energy Use	Energy Use / Area	Total Cost	Cost / Unit	Cost / Area
Place: [HOUSTON] HOUSTO	N 122 [BUILDING]					
Area: 84,178 SqFt						
Billing Period: Jul 2022						
ELECTRIC	18,480.00 kWh	63,054 KBtu	0.749 KBtu/SqFt	\$2,870.75	\$0.155 /kWh	\$0.034 /SqFt
NATURALGAS	187.00 CCF	19,261 KBtu	0.229 KBtu/SqFt	\$620.29	\$3.317 /CCF	\$0.007 /SqFt
SEWER	23.00 CCF			\$448.67	\$19.507 /CCF	\$0.005 /SqFt
WATER	810.00 CCF			\$3,661.95	\$4.521 /CCF	\$0.043 /SqFt
Totals:		82,315 KBtu	0.978 KBtu/SqFt	\$7,601.66		

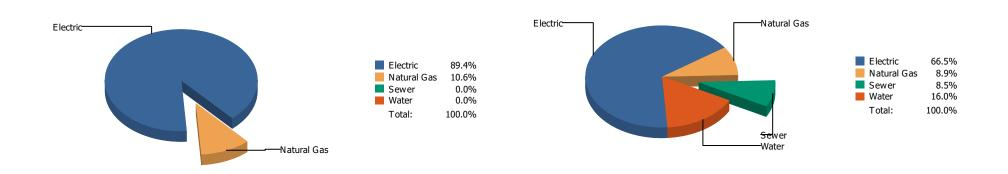
8/16/2022 4:10:37PM Page 50 of 105



Commodity	Common Use	Energy Use	Energy Use / Area	Total Cost	Cost / Unit	Cost / Area
Place: [HUGHEY] HUGHEY	123 [BUILDING]					
Area: 74,815 SqFt						
Billing Period: Jul 2022						
ELECTRIC	12,998.00 kWh	44,349 KBtu	0.593 KBtu/SqFt	\$3,563.90	\$0.274 /kWh	\$0.048 /SqFt
NATURALGAS	39.00 CCF	4,017 KBtu	0.054 KBtu/SqFt	\$531.26	\$13.622 /CCF	\$0.007 /SqFt
SEWER	107.00 CCF			\$779.75	\$7.287 /CCF	\$0.010 /SqFt
WATER	397.00 CCF			\$2,519.00	\$6.345 /CCF	\$0.034 /SqFt
Totals:		48,366 KBtu	0.646 KBtu/SqFt	\$7,393.91		

8/16/2022 4:10:37PM Page 51 of 105






Commodity	Common Use	Energy Use	Energy Use / Area	Total Cost	Cost / Unit	Cost / Area
Discour STRATANI TRATANI	000 [BUILDING]					
Place: [IRVIN] IRVIN	008 [BUILDING]					
Area: 303,804 SqFt						
Billing Period: Jul 2022						
ELECTRIC	116,403.00 kWh	397,167 KBtu	1.307 KBtu/SqFt	\$19,279.95	\$0.166 /kWh	\$0.063 /SqFt
NATURALGAS	455.00 CCF	46,865 KBtu	0.154 KBtu/SqFt	\$2,591.26	\$5.695 /CCF	\$0.008 /SqFt
SEWER	887.00 CCF			\$2,478.11	\$2.794 /CCF	\$0.008 /SqFt
WATER	1,166.00 CCF			\$4,642.87	\$3.982 /CCF	\$0.015 /SqFt
Totals:		444,032 KBtu	1.462 KBtu/SqFt	\$28,992.19		

8/16/2022 4:10:37PM Page 52 of 105

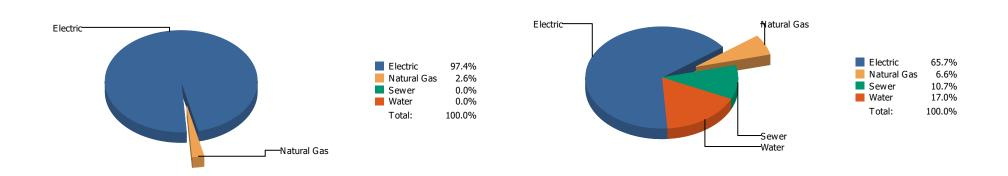




Commodity	Common Use	Energy Use	Energy Use / Area	Total Cost	Cost / Unit	Cost / Area
Place: [J_V_TINAJERO] J.	V. TINAJERO 000 [ORGANIZ	ATION]				
* Area Missing						
Billing Period: Jul 2022						
ELECTRIC	70,137.00 kWh	239,307 KBtu		\$14,124.34	\$0.201 /kWh	
NATURALGAS	0.00 CCF	0 KBtu		\$278.86	\$0.000 /CCF	
SEWER	57.00 CCF			\$678.91	\$11.911 /CCF	
WATER	800.00 CCF			\$4,392.20	\$5.490 /CCF	
Totals:		239,307 KBtu		\$19,474.31		

8/16/2022 4:10:37PM Page 53 of 105

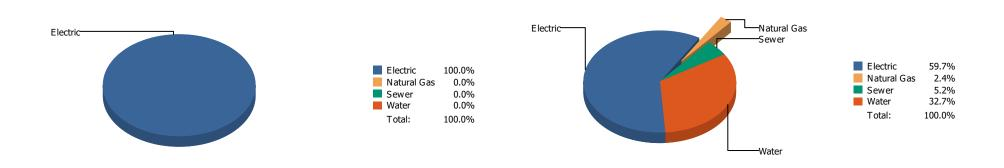




Commodity	Common Use	Energy Use	Energy Use / Area	Total Cost	Cost / Unit	Cost / Area
Place: [JEFFERSN] JEFFERS	ON 009 [BUILDING	6]				
Area: 257,708 SqFt						
Billing Period: Jul 2022						
ELECTRIC	61,650.00 kWh	210,350 KBtu	0.816 KBtu/SqFt	\$11,071.25	\$0.180 /kWh	\$0.043 /SqFt
NATURALGAS	54.00 CCF	5,562 KBtu	0.022 KBtu/SqFt	\$1,110.65	\$20.568 /CCF	\$0.004 /SqFt
SEWER	472.00 CCF			\$1,804.67	\$3.823 /CCF	\$0.007 /SqFt
WATER	519.00 CCF			\$2,863.16	\$5.517 /CCF	\$0.011 /SqFt
Totals:		215,912 KBtu	0.838 KBtu/SqFt	\$16,849.73		

8/16/2022 4:10:37PM Page 54 of 105

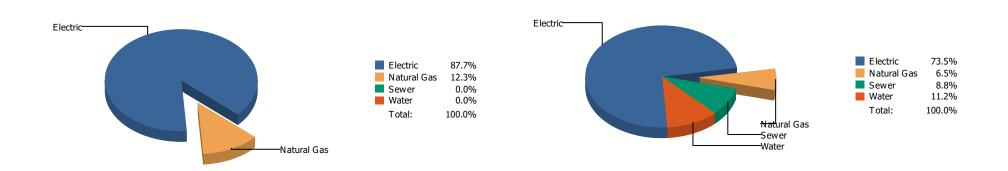




Commodity	Common Use	Energy Use	Energy Use / Area	Total Cost	Cost / Unit	Cost / Area
Place: [JOHNSON] L.B. JOH	INSON 155 [BUILDII	NG]				
Area: 87,993 SqFt						
Billing Period: Jul 2022						
ELECTRIC	27,850.00 kWh	95,024 KBtu	1.080 KBtu/SqFt	\$5,164.65	\$0.185 /kWh	\$0.059 /SqFt
NATURALGAS	0.00 CCF	0 KBtu	0.000 KBtu/SqFt	\$210.50	\$0.000 /CCF	\$0.002 /SqFt
SEWER	73.00 CCF			\$451.25	\$6.182 /CCF	\$0.005 /SqFt
WATER	498.00 CCF			\$2,829.13	\$5.681 /CCF	\$0.032 /SqFt
Totals:		95,024 KBtu	1.080 KBtu/SqFt	\$8,655.53		

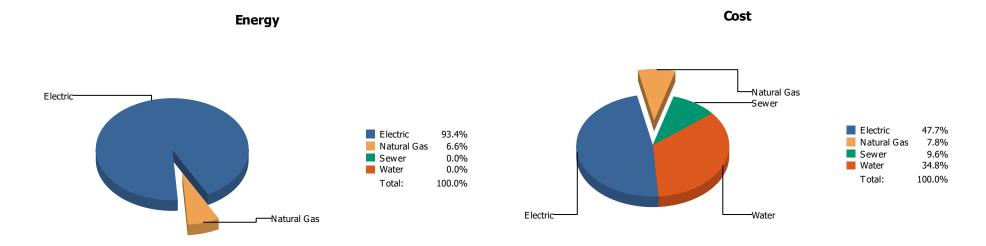
8/16/2022 4:10:37PM Page 55 of 105





Commodity	Common Use	Energy Use	Energy Use / Area	Total Cost	Cost / Unit	Cost / Area
Place: [KOHLBERG] KOHLE	BERG ELEMENTARY [BUILDING]					
Area: 99,884 SqFt						
Billing Period: Jul 2022						
ELECTRIC	42,500.00 kWh	145,010 KBtu	1.452 KBtu/SqFt	\$7,100.45	\$0.167 /kWh	\$0.071 /SqFt
NATURALGAS	198.00 CCF	20,394 KBtu	0.204 KBtu/SqFt	\$632.05	\$3.192 /CCF	\$0.006 /SqFt
SEWER	195.00 CCF			\$851.92	\$4.369 /CCF	\$0.008 /SqFt
WATER	289.00 CCF			\$1,082.22	\$3.745 /CCF	\$0.011 /SqFt
Totals:		165,404 KBtu	1.656 KBtu/SqFt	\$9,666.64		

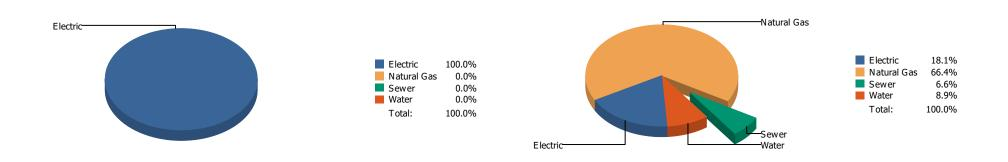
8/16/2022 4:10:37PM Page 56 of 105



Commodity	Common Use	Energy Use	Energy Use / Area	Total Cost	Cost / Unit	Cost / Area
Place: [LAMAR] LAMAR	125 [BUILDING]					
Area: 76,252 SqFt						
Billing Period: Jul 2022						
ELECTRIC	30,900.00 kWh	105,431 KBtu	1.383 KBtu/SqFt	\$4,307.40	\$0.139 /kWh	\$0.056 /SqFt
NATURALGAS	72.00 CCF	7,416 KBtu	0.097 KBtu/SqFt	\$708.24	\$9.837 /CCF	\$0.009 /SqFt
SEWER	83.00 CCF			\$867.55	\$10.452 /CCF	\$0.011 /SqFt
WATER	575.00 CCF			\$3,139.18	\$5.459 /CCF	\$0.041 /SqFt
Totals:		112,847 KBtu	1.480 KBtu/SqFt	\$9,022.37		


8/16/2022 4:10:37PM Page 57 of 105

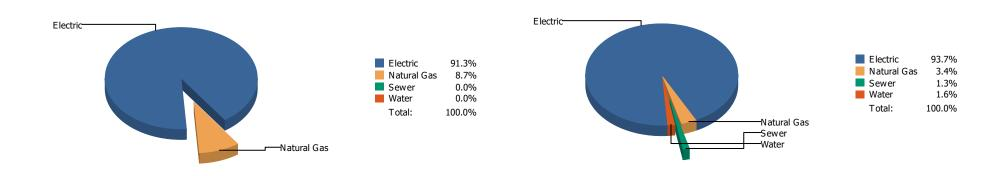




Commodity	Common Use	Energy Use	Energy Use / Area	Total Cost	Cost / Unit	Cost / Area
Place: [LIVE-MAT] LIVE M	ATERIAL CENTER 929	[BUILDING]				
Area: 2,483 SqFt						
Billing Period: Jul 2022						
ELECTRIC	501.00 kWh	1,709 KBtu	0.688 KBtu/SqFt	\$114.94	\$0.229 /kWh	\$0.046 /SqFt
NATURALGAS	0.00 CCF	0 KBtu	0.000 KBtu/SqFt	\$421.00	\$0.000 /CCF	\$0.169 /SqFt
SEWER	1.00 CCF			\$42.07	\$42.070 /CCF	\$0.017 /SqFt
WATER	3.00 CCF			\$56.48	\$18.827 /CCF	\$0.023 /SqFt
Totals:		1,709 KBtu	0.688 KBtu/SqFt	\$634.49		

8/16/2022 4:10:37PM Page 58 of 105

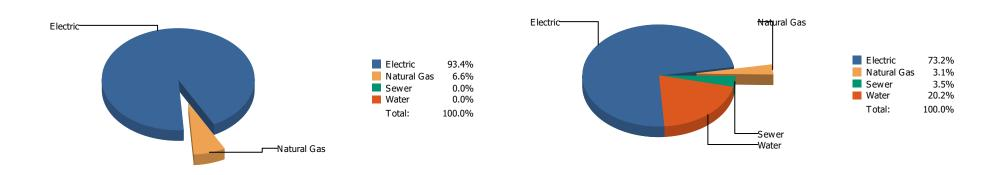




Commodity	Common Use	Energy Use	Energy Use / Area	Total Cost	Cost / Unit	Cost / Area
Place: [LOGAN] LOGAN	128 [BUILDING]					
Area: 72,248 SqFt						
Billing Period: Jul 2022						
ELECTRIC	48,800.00 kWh	166,506 KBtu	2.305 KBtu/SqFt	\$10,342.87	\$0.212 /kWh	\$0.143 /SqFt
NATURALGAS	154.00 CCF	15,862 KBtu	0.220 KBtu/SqFt	\$374.81	\$2.434 /CCF	\$0.005 /SqFt
SEWER	8.00 CCF			\$141.84	\$17.730 /CCF	\$0.002 /SqFt
WATER	19.00 CCF			\$180.92	\$9.522 /CCF	\$0.003 /SqFt
Totals:		182,368 KBtu	2.524 KBtu/SqFt	\$11,040.44		

8/16/2022 4:10:37PM Page 59 of 105

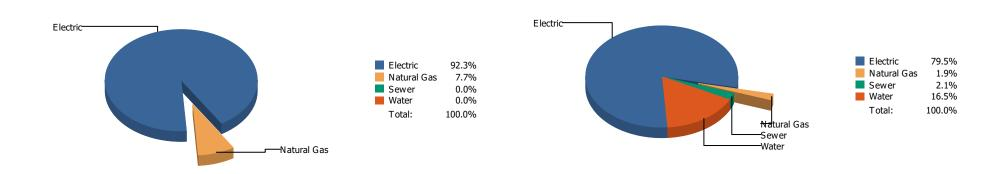




Commodity	Common Use	Energy Use	Energy Use / Area	Total Cost	Cost / Unit	Cost / Area
Place: [LUNDY_2] LUNDY	177 [BU]	LDING]				
Area: 112,731 SqFt						
Billing Period: Jul 2022						
ELECTRIC	54,400.00 kWh	185,613 KBtu	1.647 KBtu/SqFt	\$13,199.92	\$0.243 /kWh	\$0.117 /SqFt
NATURALGAS	127.00 CCF	13,081 KBtu	0.116 KBtu/SqFt	\$556.38	\$4.381 /CCF	\$0.005 /SqFt
SEWER	87.00 CCF			\$631.69	\$7.261 /CCF	\$0.006 /SqFt
WATER	531.00 CCF			\$3,633.80	\$6.843 /CCF	\$0.032 /SqFt
Totals:		198,694 KBtu	1.763 KBtu/SqFt	\$18,021.79		

8/16/2022 4:10:37PM Page 60 of 105

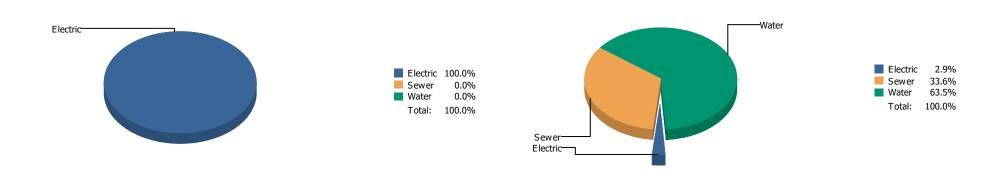




Commodity	Common Use	Energy Use	Energy Use / Area	Total Cost	Cost / Unit	Cost / Area
Place: [MAC] MACARTHUR	129 [BUILDING]					
Area: 143,341 SqFt						
Billing Period: Jul 2022						
ELECTRIC	88,000.00 kWh	300,256 KBtu	2.095 KBtu/SqFt	\$19,605.84	\$0.223 /kWh	\$0.137 /SqFt
NATURALGAS	243.00 CCF	25,029 KBtu	0.175 KBtu/SqFt	\$469.52	\$1.932 /CCF	\$0.003 /SqFt
SEWER	103.00 CCF			\$525.95	\$5.106 /CCF	\$0.004 /SqFt
WATER	655.00 CCF			\$4,060.43	\$6.199 /CCF	\$0.028 /SqFt
Totals:		325,285 KBtu	2.269 KBtu/SqFt	\$24,661.74		

8/16/2022 4:10:37PM Page 61 of 105

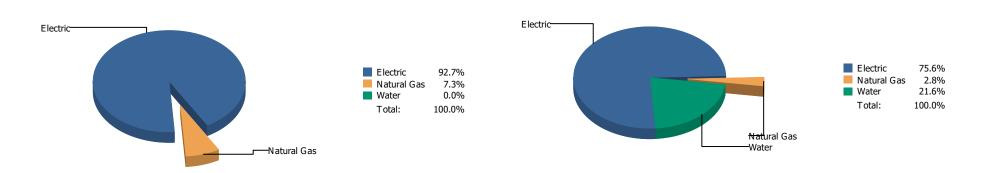




Commodity	Common Use	Energy Use	Energy Use / Area	Total Cost	Cost / Unit	Cost / Area
Place: [MAGOFFIN] MAGOF	FIN OLD 047 [BUILD	DING]				
Area: 76,378 SqFt						
Billing Period: Jul 2022						
ELECTRIC	84.00 kWh	287 KBtu	0.004 KBtu/SqFt	\$39.94	\$0.475 /kWh	\$0.000 /SqFt
SEWER	21.00 CCF			\$467.35	\$22.255 /CCF	\$0.006 /SqFt
WATER	24.00 CCF			\$883.30	\$36.804 /CCF	\$0.012 /SqFt
Totals:		287 KBtu	0.004 KBtu/SqFt	\$1,390.59		

8/16/2022 4:10:37PM Page 62 of 105

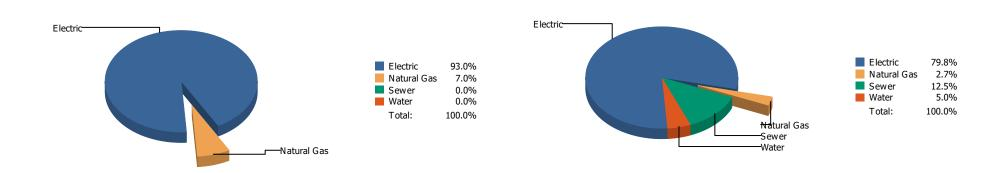




Commodity	Common Use	Energy Use	Energy Use / Area	Total Cost	Cost / Unit	Cost / Area		
Place: [MAGOFFINNEWMIDDLESCHOOL] MAGOFFIN NEW MIDDLE SCHOOL [BUILDING]								
Area: 116,136 SqFt								
Billing Period: Jul 2022								
ELECTRIC	92,000.00 kWh	313,904 KBtu	2.703 KBtu/SqFt	\$18,048.88	\$0.196 /kWh	\$0.155 /SqFt		
NATURALGAS	241.00 CCF	24,823 KBtu	0.214 KBtu/SqFt	\$677.42	\$2.811 /CCF	\$0.006 /SqFt		
WATER	759.00 CCF			\$5,151.15	\$6.787 /CCF	\$0.044 /SqFt		
Totals:		338,727 KBtu	2.917 KBtu/SqFt	\$23,877.45				

8/16/2022 4:10:37PM Page 63 of 105

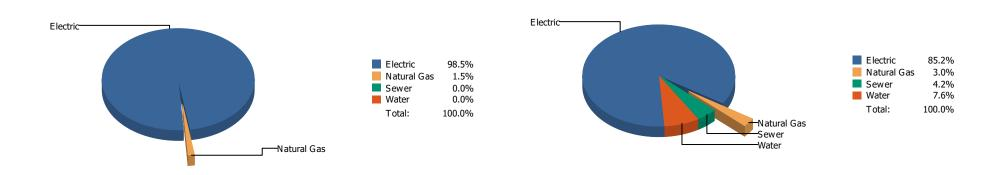




Commodity	Common Use	Energy Use	Energy Use / Area	Total Cost	Cost / Unit	Cost / Area
Place: [MAXINE] MAXINE S	ILVA HEALTH MAGNET 011	[BUILDING]				
Area: 80,909 SqFt						
Billing Period: Jul 2022						
ELECTRIC	69,000.00 kWh	235,428 KBtu	2.910 KBtu/SqFt	\$11,487.06	\$0.166 /kWh	\$0.142 /SqFt
NATURALGAS	171.00 CCF	17,613 KBtu	0.218 KBtu/SqFt	\$392.77	\$2.297 /CCF	\$0.005 /SqFt
SEWER	616.00 CCF			\$1,803.32	\$2.927 /CCF	\$0.022 /SqFt
WATER	159.00 CCF			\$718.36	\$4.518 /CCF	\$0.009 /SqFt
Totals:		253,041 KBtu	3.127 KBtu/SqFt	\$14,401.51		

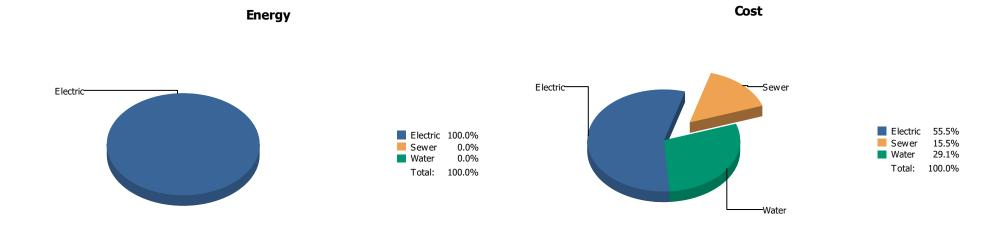
8/16/2022 4:10:37PM Page 64 of 105





Commodity	Common Use	Energy Use	Energy Use / Area	Total Cost	Cost / Unit	Cost / Area
Place: [MESITA] MESITA	130 [BUILDING]					
Area: 100,583 SqFt						
Billing Period: Jul 2022						
ELECTRIC	65,280.00 kWh	222,735 KBtu	2.214 KBtu/SqFt	\$13,054.26	\$0.200 /kWh	\$0.130 /SqFt
NATURALGAS	33.00 CCF	3,399 KBtu	0.034 KBtu/SqFt	\$456.16	\$13.823 /CCF	\$0.004 /SqFt
SEWER	94.00 CCF			\$649.12	\$6.906 /CCF	\$0.006 /SqFt
WATER	99.00 CCF			\$1,168.69	\$11.805 /CCF	\$0.012 /SqFt
Totals:		226,134 KBtu	2.248 KBtu/SqFt	\$15,328.23		

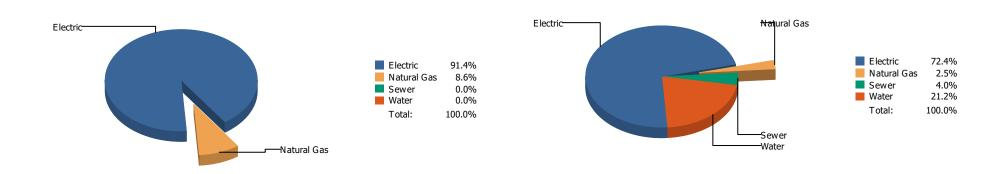
8/16/2022 4:10:37PM Page 65 of 105



Commodity	Common Use	Energy Use	Energy Use / Area	Total Cost	Cost / Unit	Cost / Area
Place: [MILAM] MILAM	131 [BUILDING]					
Area: 63,641 SqFt						
Billing Period: Jul 2022						
ELECTRIC	9,720.00 kWh	33,165 KBtu	0.521 KBtu/SqFt	\$1,661.60	\$0.171 /kWh	\$0.026 /SqFt
SEWER	78.00 CCF			\$463.70	\$5.945 /CCF	\$0.007 /SqFt
WATER	190.00 CCF			\$870.87	\$4.584 /CCF	\$0.014 /SqFt
Totals:		33,165 KBtu	0.521 KBtu/SqFt	\$2,996.17		

8/16/2022 4:10:37PM Page 66 of 105

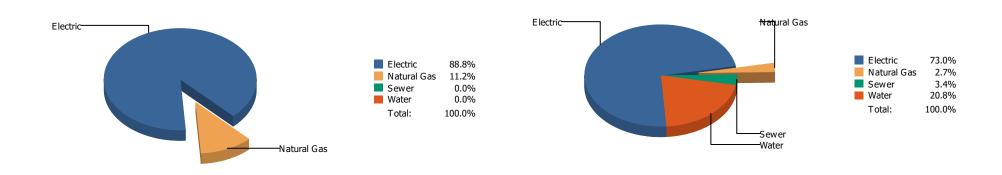




Commodity	Common Use	Energy Use	Energy Use / Area	Total Cost	Cost / Unit	Cost / Area
Place: [MOREHEAD] MOREH	HEAD 046 [BUILDIN	IG]				
Area: 119,353 SqFt						
Billing Period: Jul 2022						
ELECTRIC	41,526.00 kWh	141,687 KBtu	1.187 KBtu/SqFt	\$10,042.88	\$0.242 /kWh	\$0.084 /SqFt
NATURALGAS	129.00 CCF	13,287 KBtu	0.111 KBtu/SqFt	\$348.00	\$2.698 /CCF	\$0.003 /SqFt
SEWER	54.00 CCF			\$549.52	\$10.176 /CCF	\$0.005 /SqFt
WATER	1,043.00 CCF			\$2,938.76	\$2.818 /CCF	\$0.025 /SqFt
Totals:		154,974 KBtu	1.298 KBtu/SqFt	\$13,879.16		

8/16/2022 4:10:37PM Page 67 of 105

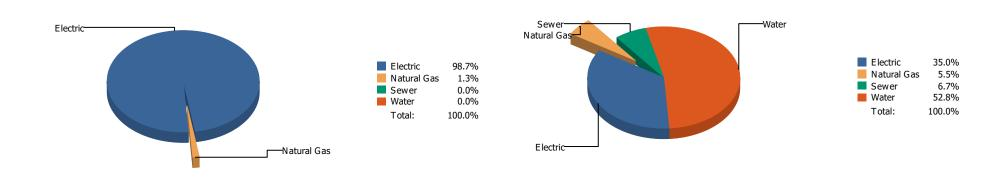




Commodity	Common Use	Energy Use	Energy Use / Area	Total Cost	Cost / Unit	Cost / Area
Place: [MOYE_2] MOYE [B	UILDING]					
Area: 93,197 SqFt						
Billing Period: Jul 2022						
ELECTRIC	44,400.00 kWh	151,493 KBtu	1.626 KBtu/SqFt	\$10,888.26	\$0.245 /kWh	\$0.117 /SqFt
NATURALGAS	185.00 CCF	19,055 KBtu	0.204 KBtu/SqFt	\$407.69	\$2.204 /CCF	\$0.004 /SqFt
SEWER	39.00 CCF			\$512.17	\$13.133 /CCF	\$0.005 /SqFt
WATER	780.00 CCF			\$3,103.69	\$3.979 /CCF	\$0.033 /SqFt
Totals:		170,548 KBtu	1.830 KBtu/SqFt	\$14,911.81		

8/16/2022 4:10:37PM Page 68 of 105






Commodity	Common Use	Energy Use	Energy Use / Area	Total Cost	Cost / Unit	Cost / Area
Place: [MULTI-MEDIACENTE	R] MULTI-MEDIA CENTER [E	BUILDING]				
Area: 27,633 SqFt						
Billing Period: Jul 2022						
ELECTRIC	9,071.00 kWh	30,950 KBtu	1.120 KBtu/SqFt	\$1,362.21	\$0.150 /kWh	\$0.049 /SqFt
NATURALGAS	4.00 CCF	412 KBtu	0.015 KBtu/SqFt	\$214.75	\$53.688 /CCF	\$0.008 /SqFt
SEWER	55.00 CCF			\$258.87	\$4.707 /CCF	\$0.009 /SqFt
WATER	300.00 CCF			\$2,052.80	\$6.843 /CCF	\$0.074 /SqFt
Totals:		31,362 KBtu	1.135 KBtu/SqFt	\$3,888.63		

8/16/2022 4:10:37PM Page 69 of 105

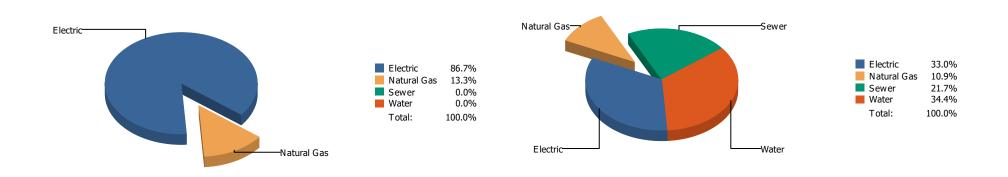




Commodity	Common Use	Energy Use	Energy Use / Area	Total Cost	Cost / Unit	Cost / Area
Place: [NE-AREA-OFFICES]	N.E. AREA OFFICES	882 [BUILDING]				
Area: 7,328 SqFt						
Billing Period: Jul 2022						
ELECTRIC	80.00 kWh	273 KBtu	0.037 KBtu/SqFt	\$32.64	\$0.408 /kWh	\$0.004 /SqFt
Totals:		273 KBtu	0.037 KBtu/SqFt	\$32.64		

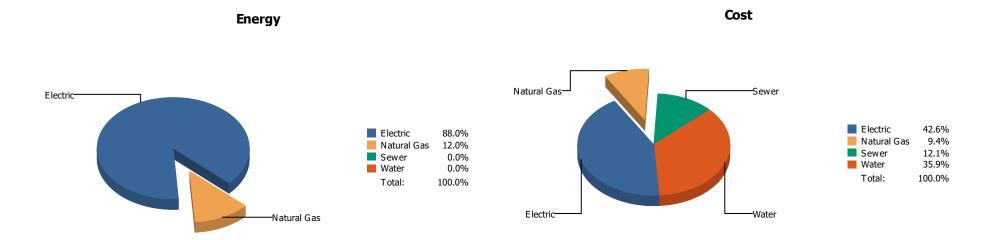
8/16/2022 4:10:37PM Page 70 of 105





Commodity	Common Use	Energy Use	Energy Use / Area	Total Cost	Cost / Unit	Cost / Area
Place: [NETRANSPORTATION	I] N.E. TRANSPORTATION	826 [BUILDING]				
Area: 5,995 SqFt						
Billing Period: Jul 2022						
ELECTRIC	6,119.00 kWh	20,878 KBtu	3.483 KBtu/SqFt	\$735.94	\$0.120 /kWh	\$0.123 /SqFt
NATURALGAS	31.00 CCF	3,193 KBtu	0.533 KBtu/SqFt	\$243.53	\$7.856 /CCF	\$0.041 /SqFt
SEWER	28.00 CCF			\$484.78	\$17.314 /CCF	\$0.081 /SqFt
WATER	138.00 CCF			\$767.22	\$5.560 /CCF	\$0.128 /SqFt
Totals:		24,071 KBtu	4.015 KBtu/SqFt	\$2,231.47		

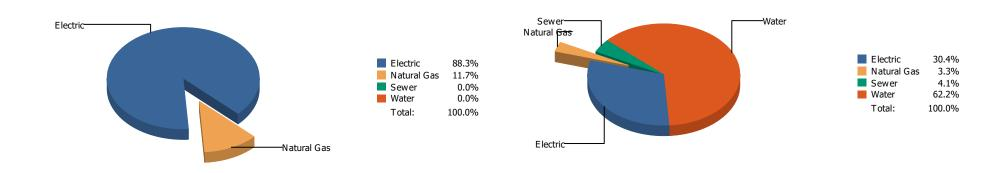
8/16/2022 4:10:37PM Page 71 of 105



Commodity	Common Use	Energy Use	Energy Use / Area	Total Cost	Cost / Unit	Cost / Area
Place: [NEWMAN] NEWMAN	N ELEMENTARY	133 [BUILDING]				
Area: 73,291 SqFt						
Billing Period: Jul 2022						
ELECTRIC	14,151.00 kWh	48,283 KBtu	0.659 KBtu/SqFt	\$3,155.77	\$0.223 /kWh	\$0.043 /SqFt
NATURALGAS	64.00 CCF	6,592 KBtu	0.090 KBtu/SqFt	\$699.72	\$10.933 /CCF	\$0.009 /SqFt
SEWER	271.00 CCF			\$893.60	\$3.297 /CCF	\$0.012 /SqFt
WATER	646.00 CCF			\$2,660.23	\$4.118 /CCF	\$0.036 /SqFt
Totals:		54,875 KBtu	0.749 KBtu/SqFt	\$7,409.32		

8/16/2022 4:10:37PM Page 72 of 105

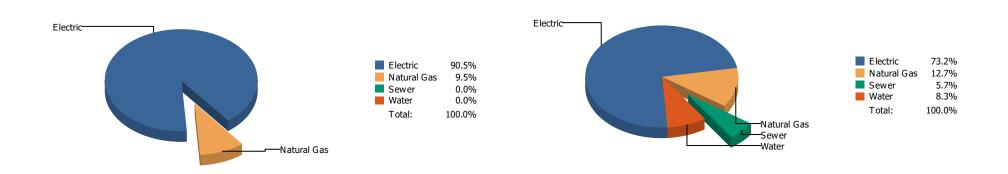




Commodity	Common Use	Energy Use	Energy Use / Area	Total Cost	Cost / Unit	Cost / Area
Place: [NIXON] L.A. NIXON	161 [BUILDING]					
Area: 76,873 SqFt						
Billing Period: Jul 2022						
ELECTRIC	25,800.00 kWh	88,030 KBtu	1.145 KBtu/SqFt	\$5,067.30	\$0.196 /kWh	\$0.066 /SqFt
NATURALGAS	113.00 CCF	11,639 KBtu	0.151 KBtu/SqFt	\$541.43	\$4.791 /CCF	\$0.007 /SqFt
SEWER	81.00 CCF			\$689.98	\$8.518 /CCF	\$0.009 /SqFt
WATER	1,278.00 CCF			\$10,351.88	\$8.100 /CCF	\$0.135 /SqFt
Totals:		99,669 KBtu	1.297 KBtu/SqFt	\$16,650.59		

8/16/2022 4:10:37PM Page 73 of 105

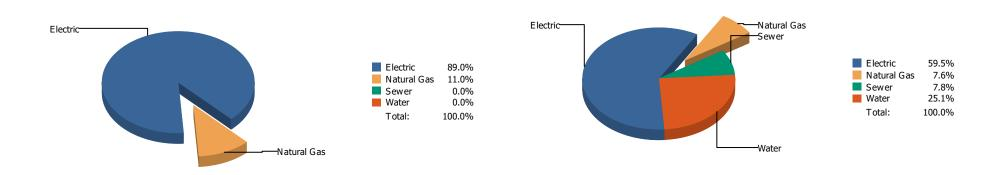




Commodity	Common Use	Energy Use	Energy Use / Area	Total Cost	Cost / Unit	Cost / Area
Place: [OCC-CTR] OCCUPAT	TONAL CTR. [BUILDING]					
Area: 11,845 SqFt						
Billing Period: Jul 2022						
ELECTRIC	7,500.00 kWh	25,590 KBtu	2.160 KBtu/SqFt	\$1,368.26	\$0.182 /kWh	\$0.116 /SqFt
NATURALGAS	26.00 CCF	2,678 KBtu	0.226 KBtu/SqFt	\$238.21	\$9.162 /CCF	\$0.020 /SqFt
SEWER	4.00 CCF			\$106.85	\$26.713 /CCF	\$0.009 /SqFt
WATER	27.00 CCF			\$156.05	\$5.780 /CCF	\$0.013 /SqFt
Totals:		28,268 KBtu	2.386 KBtu/SqFt	\$1,869.37		

8/16/2022 4:10:37PM Page 74 of 105

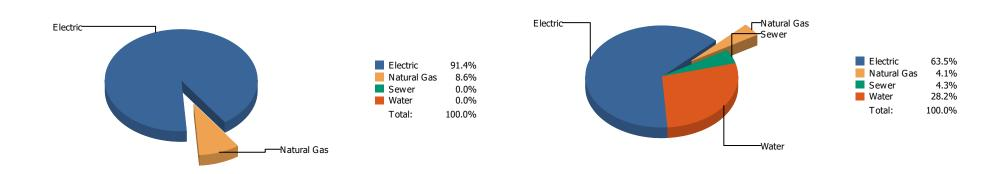




Commodity	Common Use	Energy Use	Energy Use / Area	Total Cost	Cost / Unit	Cost / Area
Place: [PARK] PARK	134 [BUILDING]					
Area: 63,609 SqFt						
Billing Period: Jul 2022						
ELECTRIC	20,946.00 kWh	71,468 KBtu	1.124 KBtu/SqFt	\$4,040.40	\$0.193 /kWh	\$0.063 /SqFt
NATURALGAS	86.00 CCF	8,858 KBtu	0.139 KBtu/SqFt	\$512.46	\$5.959 /CCF	\$0.008 /SqFt
SEWER	77.00 CCF			\$532.46	\$6.915 /CCF	\$0.008 /SqFt
WATER	261.00 CCF			\$1,702.11	\$6.521 /CCF	\$0.027 /SqFt
Totals:		80,326 KBtu	1.263 KBtu/SqFt	\$6,787.43		

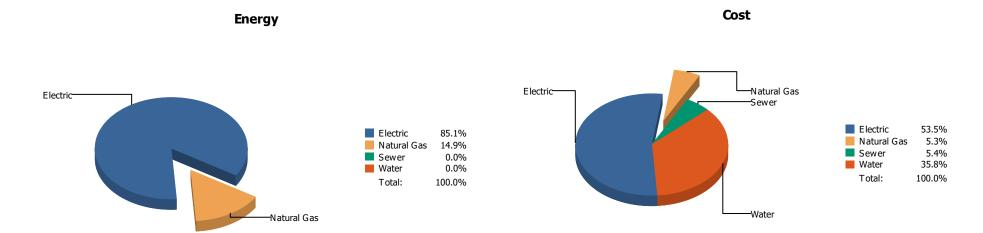
8/16/2022 4:10:37PM Page 75 of 105





Commodity	Common Use	Energy Use	Energy Use / Area	Total Cost	Cost / Unit	Cost / Area
Place: [PAUL-MORENO_1]	PAUL MORENO	167 [BUILDING]				
Area: 87,824 SqFt						
Billing Period: Jul 2022						
ELECTRIC	37,400.00 kWh	127,609 KBtu	1.453 KBtu/SqFt	\$8,522.96	\$0.228 /kWh	\$0.097 /SqFt
NATURALGAS	117.00 CCF	12,051 KBtu	0.137 KBtu/SqFt	\$545.71	\$4.664 /CCF	\$0.006 /SqFt
SEWER	84.00 CCF			\$575.53	\$6.852 /CCF	\$0.007 /SqFt
WATER	1,024.00 CCF			\$3,780.62	\$3.692 /CCF	\$0.043 /SqFt
Totals:		139,660 KBtu	1.590 KBtu/SqFt	\$13,424.82		

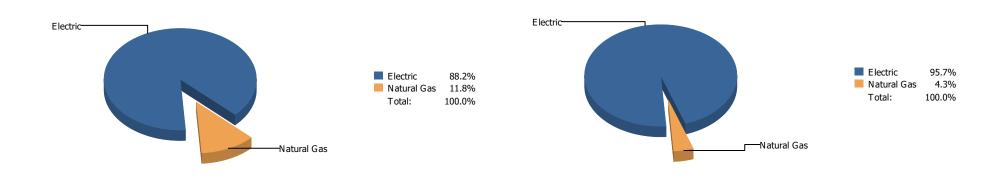
8/16/2022 4:10:37PM Page 76 of 105



Commodity	Common Use	Energy Use	Energy Use / Area	Total Cost	Cost / Unit	Cost / Area
Place: [POLK] POLK	159 [BUILDING]					
Area: 67,321 SqFt						
Billing Period: Jul 2022						
ELECTRIC	32,980.00 kWh	112,528 KBtu	1.672 KBtu/SqFt	\$6,324.15	\$0.192 /kWh	\$0.094 /SqFt
NATURALGAS	192.00 CCF	19,776 KBtu	0.294 KBtu/SqFt	\$625.65	\$3.259 /CCF	\$0.009 /SqFt
SEWER	149.00 CCF			\$640.49	\$4.299 /CCF	\$0.010 /SqFt
WATER	674.00 CCF			\$4,238.41	\$6.288 /CCF	\$0.063 /SqFt
Totals:		132,304 KBtu	1.965 KBtu/SqFt	\$11,828.70		

8/16/2022 4:10:37PM Page 77 of 105

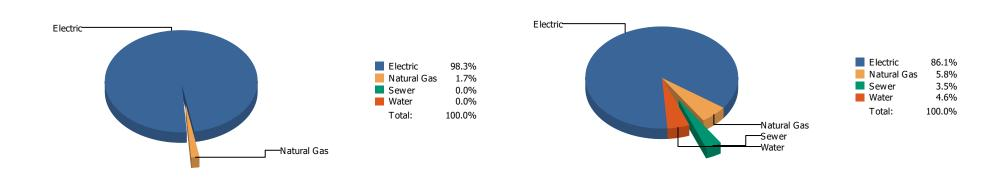




Commodity	Common Use	Energy Use	Energy Use / Area	Total Cost	Cost / Unit	Cost / Area
Place: [POWELL_2] POWEL	L	175 [BUILDING]				
Area: 79,770 SqFt						
Billing Period: Jul 2022						
ELECTRIC	30,600.00 kWh	104,407 KBtu	1.309 KBtu/SqFt	\$7,962.25	\$0.260 /kWh	\$0.100 /SqFt
NATURALGAS	135.00 CCF	13,905 KBtu	0.174 KBtu/SqFt	\$354.39	\$2.625 /CCF	\$0.004 /SqFt
Totals:		118,312 KBtu	1.483 KBtu/SqFt	\$8,316.64		

8/16/2022 4:10:37PM Page 78 of 105

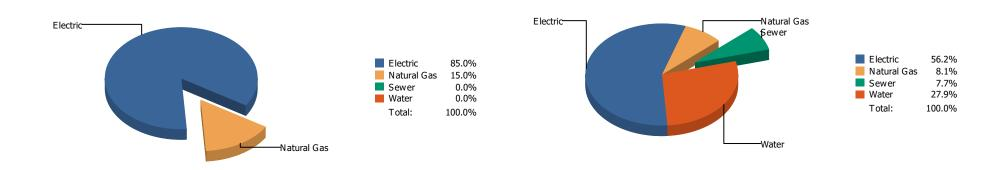




Commodity	Common Use	Energy Use	Energy Use / Area	Total Cost	Cost / Unit	Cost / Area
Place: [PROFESSIONAL-DEV]	EPISD PROF DEVELOPMENT CE	NTER931 [BUILDING	1			
Area: 18,400 SqFt						
Billing Period: Jul 2022						
ELECTRIC	16,960.00 kWh	57,868 KBtu	3.145 KBtu/SqFt	\$3,271.83	\$0.193 /kWh	\$0.178 /SqFt
NATURALGAS	10.00 CCF	1,030 KBtu	0.056 KBtu/SqFt	\$221.16	\$22.116 /CCF	\$0.012 /SqFt
SEWER	14.00 CCF			\$131.75	\$9.411 /CCF	\$0.007 /SqFt
WATER	18.00 CCF			\$174.58	\$9.699 /CCF	\$0.009 /SqFt
Totals:		58,898 KBtu	3.201 KBtu/SqFt	\$3,799.32		

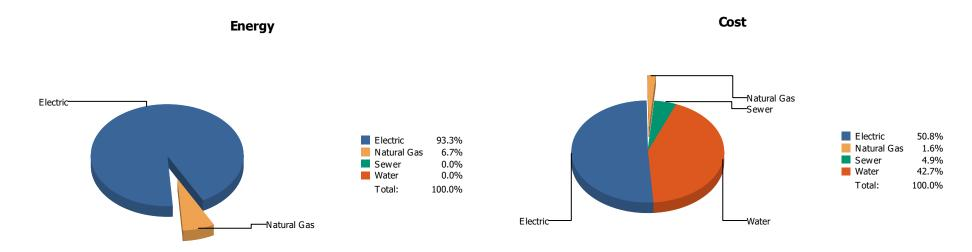
8/16/2022 4:10:37PM Page 79 of 105





Commodity	Common Use	Energy Use	Energy Use / Area	Total Cost	Cost / Unit	Cost / Area
Place: [PUTNAM] PUTNAM	135 [BUILDING]					
Area: 61,978 SqFt						
Billing Period: Jul 2022						
ELECTRIC	14,860.00 kWh	50,702 KBtu	0.818 KBtu/SqFt	\$3,543.82	\$0.238 /kWh	\$0.057 /SqFt
NATURALGAS	87.00 CCF	8,961 KBtu	0.145 KBtu/SqFt	\$513.73	\$5.905 /CCF	\$0.008 /SqFt
SEWER	90.00 CCF			\$488.44	\$5.427 /CCF	\$0.008 /SqFt
WATER	270.00 CCF			\$1,763.10	\$6.530 /CCF	\$0.028 /SqFt
Totals:		59,663 KBtu	0.963 KBtu/SqFt	\$6,309.09		

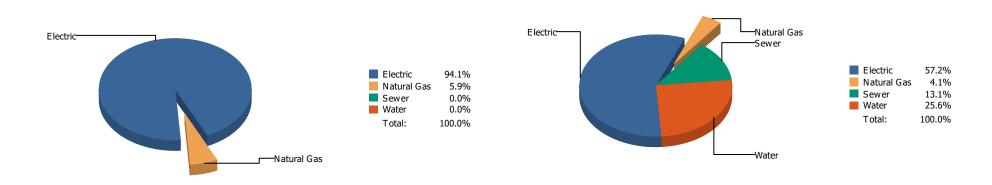
8/16/2022 4:10:37PM Page 80 of 105



Commodity	Common Use	Energy Use	Energy Use / Area	Total Cost	Cost / Unit	Cost / Area
Place: [RICHARDS] RICHA	RDSON [BUILDING]					
Area: 115,872 SqFt						
Billing Period: Jul 2022						
ELECTRIC	55,200.00 kWh	188,342 KBtu	1.625 KBtu/SqFt	\$10,895.60	\$0.197 /kWh	\$0.094 /SqFt
NATURALGAS	131.00 CCF	13,493 KBtu	0.116 KBtu/SqFt	\$350.13	\$2.673 /CCF	\$0.003 /SqFt
SEWER	314.00 CCF			\$1,051.34	\$3.348 /CCF	\$0.009 /SqFt
WATER	2,688.00 CCF			\$9,158.20	\$3.407 /CCF	\$0.079 /SqFt
Totals:		201,835 KBtu	1.742 KBtu/SqFt	\$21,455.27		

8/16/2022 4:10:37PM Page 81 of 105

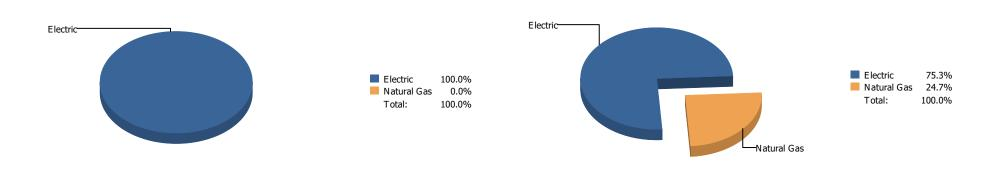




Commodity	Common Use	Energy Use	Energy Use / Area	Total Cost	Cost / Unit	Cost / Area
Place: [RIVERA] RIVERA	156 [BUILDING]					
Area: 77,562 SqFt						
Billing Period: Jul 2022						
ELECTRIC	24,042.00 kWh	82,031 KBtu	1.058 KBtu/SqFt	\$6,692.39	\$0.278 /kWh	\$0.086 /SqFt
NATURALGAS	50.00 CCF	5,150 KBtu	0.066 KBtu/SqFt	\$474.30	\$9.486 /CCF	\$0.006 /SqFt
SEWER	459.00 CCF			\$1,534.31	\$3.343 /CCF	\$0.020 /SqFt
WATER	460.00 CCF			\$2,994.28	\$6.509 /CCF	\$0.038 /SqFt
Totals:		87,181 KBtu	1.124 KBtu/SqFt	\$11,695.28		

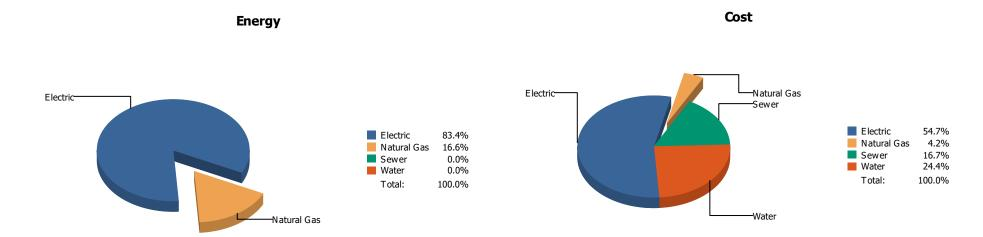
8/16/2022 4:10:37PM Page 82 of 105





Commodity	Common Use	Energy Use	Energy Use / Area	Total Cost	Cost / Unit	Cost / Area
Place: [ROBERTS] ROBERTS	136 [BUILDING]					
Area: 81,457 SqFt						
Billing Period: Jul 2022						
ELECTRIC	5,000.00 kWh	17,060 KBtu	0.209 KBtu/SqFt	\$640.50	\$0.128 /kWh	\$0.008 /SqFt
NATURALGAS	0.00 CCF	0 KBtu	0.000 KBtu/SqFt	\$210.50	\$0.000 /CCF	\$0.003 /SqFt
Totals:		17,060 KBtu	0.209 KBtu/SqFt	\$851.00		

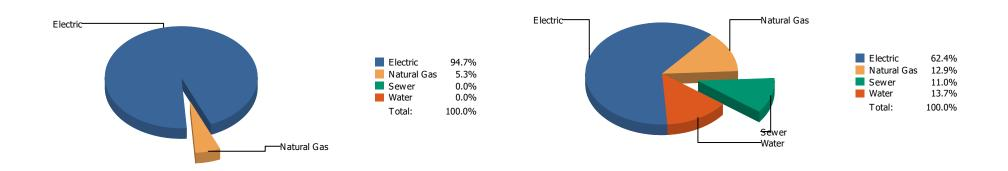
8/16/2022 4:10:37PM Page 83 of 105



Commodity	Common Use	Energy Use	Energy Use / Area	Total Cost	Cost / Unit	Cost / Area
Place: [ROSS] ROSS	042 [BUILDING]					
Area: 131,497 SqFt						
Billing Period: Jul 2022						
ELECTRIC	30,853.00 kWh	105,270 KBtu	0.801 KBtu/SqFt	\$5,627.64	\$0.182 /kWh	\$0.043 /SqFt
NATURALGAS	203.00 CCF	20,909 KBtu	0.159 KBtu/SqFt	\$426.88	\$2.103 /CCF	\$0.003 /SqFt
SEWER	582.00 CCF			\$1,718.66	\$2.953 /CCF	\$0.013 /SqFt
WATER	857.00 CCF			\$2,507.43	\$2.926 /CCF	\$0.019 /SqFt
Totals:		126,179 KBtu	0.960 KBtu/SqFt	\$10,280.61		

8/16/2022 4:10:37PM Page 84 of 105






Commodity	Common Use	Energy Use	Energy Use / Area	Total Cost	Cost / Unit	Cost / Area
	400 50000000					
Place: [RUSK] RUSK	138 [BUILDING]					
Area: 67,240 SqFt						
Billing Period: Jul 2022						
ELECTRIC	12,334.00 kWh	42,084 KBtu	0.626 KBtu/SqFt	\$2,145.75	\$0.174 /kWh	\$0.032 /SqFt
NATURALGAS	23.00 CCF	2,369 KBtu	0.035 KBtu/SqFt	\$445.52	\$19.370 /CCF	\$0.007 /SqFt
SEWER	54.00 CCF			\$378.30	\$7.006 /CCF	\$0.006 /SqFt
WATER	80.00 CCF			\$471.88	\$5.899 /CCF	\$0.007 /SqFt
Totals:		44,453 KBtu	0.661 KBtu/SqFt	\$3,441.45		

8/16/2022 4:10:37PM Page 85 of 105






Commodity	Common Use	Energy Use	Energy Use / Area	Total Cost	Cost / Unit	Cost / Area
Place: [SAN-JAC] SAN JACI	NTO 139 [BUILDING	1				
Area: 29,589 SqFt						
Billing Period: Jul 2022						
ELECTRIC	9,500.00 kWh	32,414 KBtu	1.095 KBtu/SqFt	\$2,441.06	\$0.257 /kWh	\$0.082 /SqFt
NATURALGAS	0.00 CCF	0 KBtu	0.000 KBtu/SqFt	\$210.50	\$0.000 /CCF	\$0.007 /SqFt
SEWER	12.00 CCF			\$151.80	\$12.650 /CCF	\$0.005 /SqFt
WATER	12.00 CCF			\$162.58	\$13.548 /CCF	\$0.005 /SqFt
Totals:		32,414 KBtu	1.095 KBtu/SqFt	\$2,965.94		

8/16/2022 4:10:37PM Page 86 of 105

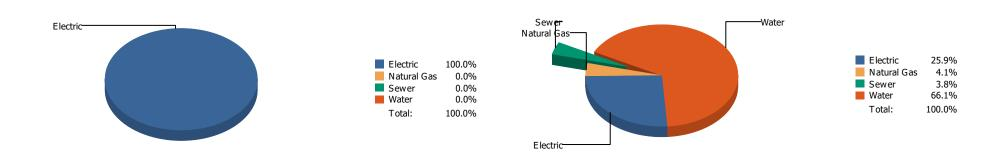




Commodity	Common Use	Energy Use	Energy Use / Area	Total Cost	Cost / Unit	Cost / Area
Place: [SCHUSTER] SCHU	STER 140 [BUILDIN	G]				
Area: 34,371 SqFt						
Billing Period: Jul 2022						
ELECTRIC	95.00 kWh	324 KBtu	0.009 KBtu/SqFt	\$268.81	\$2.830 /kWh	\$0.008 /SqFt
Totals:		324 KBtu	0.009 KBtu/SqFt	\$268.81		

8/16/2022 4:10:37PM Page 87 of 105

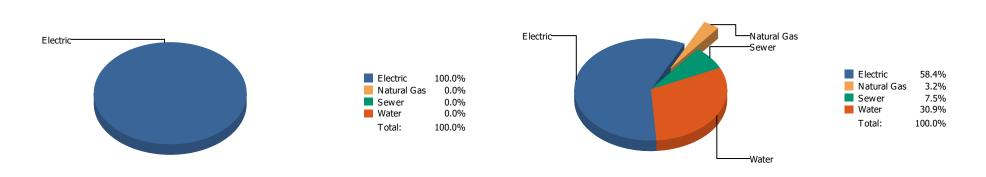




Commodity	Common Use	Energy Use	Energy Use / Area	Total Cost	Cost / Unit	Cost / Area
Place: [STANTON] STANTON	141 [BUILDING]					
Area: 75,957 SqFt						
Billing Period: Jul 2022						
ELECTRIC	13,471.00 kWh	45,963 KBtu	0.605 KBtu/SqFt	\$2,640.60	\$0.196 /kWh	\$0.035 /SqFt
NATURALGAS	0.00 CCF	0 KBtu	0.000 KBtu/SqFt	\$421.00	\$0.000 /CCF	\$0.005 /SqFt
SEWER	69.00 CCF			\$390.62	\$5.661 /CCF	\$0.005 /SqFt
WATER	846.00 CCF			\$6,733.09	\$7.959 /CCF	\$0.089 /SqFt
Totals:		45,963 KBtu	0.605 KBtu/SqFt	\$10,185.31		

8/16/2022 4:10:37PM Page 88 of 105

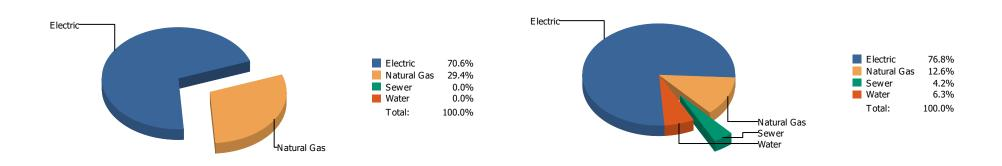




Commodity	Common Use	Energy Use	Energy Use / Area	Total Cost	Cost / Unit	Cost / Area
Place: [SUNRISEMOUNT]	SUNRISE MOUNTAIN ELEMEN	TARY 150 [BUILDING]				
Area: 78,368 SqFt						
Billing Period: Jul 2022						
ELECTRIC	19,230.00 kWh	65,613 KBtu	0.837 KBtu/SqFt	\$3,855.89	\$0.201 /kWh	\$0.049 /SqFt
NATURALGAS	0.00 CCF	0 KBtu	0.000 KBtu/SqFt	\$210.50	\$0.000 /CCF	\$0.003 /SqFt
SEWER	53.00 CCF			\$498.34	\$9.403 /CCF	\$0.006 /SqFt
WATER	434.00 CCF			\$2,036.68	\$4.693 /CCF	\$0.026 /SqFt
Totals:		65,613 KBtu	0.837 KBtu/SqFt	\$6,601.41		

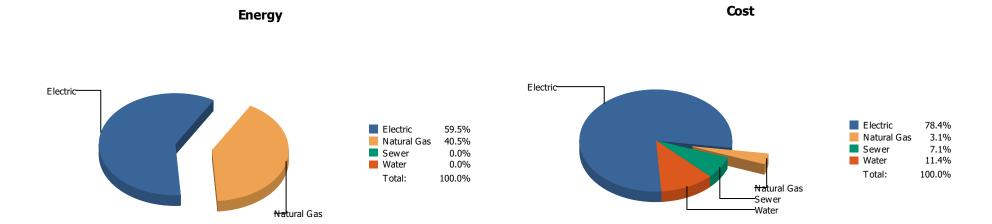
8/16/2022 4:10:37PM Page 89 of 105





Commodity	Common Use	Energy Use	Energy Use / Area	Total Cost	Cost / Unit	Cost / Area
Place: [SUNSET-HIGH_1]	TECHNOLOGY SERVICES [BUILDING]				
Area: 33,263 SqFt						
Billing Period: Jul 2022						
ELECTRIC	27,720.00 kWh	94,581 KBtu	2.843 KBtu/SqFt	\$3,764.63	\$0.136 /kWh	\$0.113 /SqFt
NATURALGAS	383.00 CCF	39,449 KBtu	1.186 KBtu/SqFt	\$619.05	\$1.616 /CCF	\$0.019 /SqFt
SEWER	34.00 CCF			\$206.58	\$6.076 /CCF	\$0.006 /SqFt
WATER	65.00 CCF			\$308.60	\$4.748 /CCF	\$0.009 /SqFt
Totals:		134,030 KBtu	4.029 KBtu/SqFt	\$4,898.86		

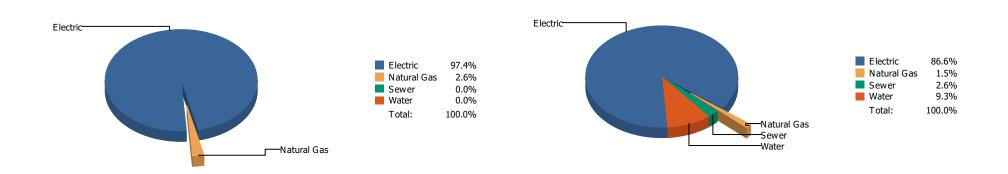
8/16/2022 4:10:37PM Page 90 of 105



Commodity	Common Use	Energy Use	Energy Use / Area	Total Cost	Cost / Unit	Cost / Area
Place: [TIPPENELEMENTARY] TIPPIN ELEMENTARY	168 [BUILDING]				
Area: 88,360 SqFt						
Billing Period: Jul 2022						
ELECTRIC	6,840.00 kWh	23,338 KBtu	0.264 KBtu/SqFt	\$9,424.21	\$1.378 /kWh	\$0.107 /SqFt
NATURALGAS	154.00 CCF	15,862 KBtu	0.180 KBtu/SqFt	\$374.81	\$2.434 /CCF	\$0.004 /SqFt
SEWER	234.00 CCF			\$852.14	\$3.642 /CCF	\$0.010 /SqFt
WATER	289.00 CCF			\$1,367.65	\$4.732 /CCF	\$0.015 /SqFt
Totals:		39,200 KBtu	0.444 KBtu/SqFt	\$12,018.81		

8/16/2022 4:10:37PM Page 91 of 105

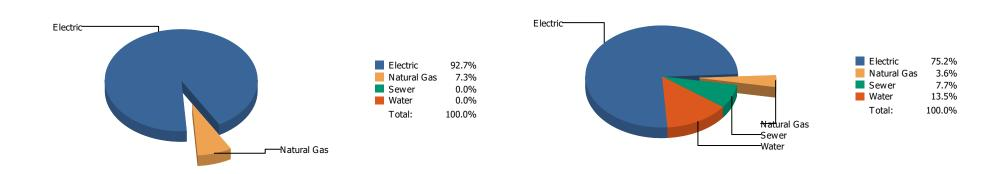




Commodity	Common Use	Energy Use	Energy Use / Area	Total Cost	Cost / Unit	Cost / Area
Place: [TOMLEA_2] TOM LE	A 178 [BUILDING]					
Area: 88,828 SqFt						
Billing Period: Jul 2022						
ELECTRIC	73,960.00 kWh	252,352 KBtu	2.841 KBtu/SqFt	\$16,148.48	\$0.218 /kWh	\$0.182 /SqFt
NATURALGAS	65.00 CCF	6,695 KBtu	0.075 KBtu/SqFt	\$279.78	\$4.304 /CCF	\$0.003 /SqFt
SEWER	84.00 CCF			\$478.64	\$5.698 /CCF	\$0.005 /SqFt
WATER	254.00 CCF			\$1,739.22	\$6.847 /CCF	\$0.019 /SqFt
Totals:		259,047 KBtu	2.916 KBtu/SqFt	\$18,646.12		

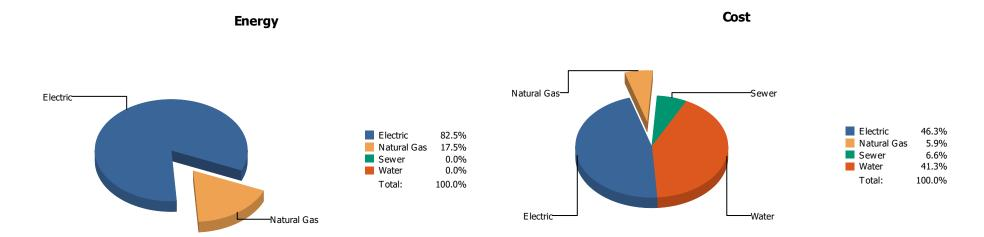
8/16/2022 4:10:37PM Page 92 of 105





Commodity	Common Use	Energy Use	Energy Use / Area	Total Cost	Cost / Unit	Cost / Area
Place: [TORRES] TORRES	158 [BUILDING]					
Area: 59,142 SqFt						
Billing Period: Jul 2022						
ELECTRIC	54,800.00 kWh	186,978 KBtu	3.162 KBtu/SqFt	\$8,914.62	\$0.163 /kWh	\$0.151 /SqFt
NATURALGAS	143.00 CCF	14,729 KBtu	0.249 KBtu/SqFt	\$431.29	\$3.016 /CCF	\$0.007 /SqFt
SEWER	31.00 CCF			\$907.31	\$29.268 /CCF	\$0.015 /SqFt
WATER	180.00 CCF			\$1,603.74	\$8.910 /CCF	\$0.027 /SqFt
Totals:		201,707 KBtu	3.411 KBtu/SqFt	\$11,856.96		

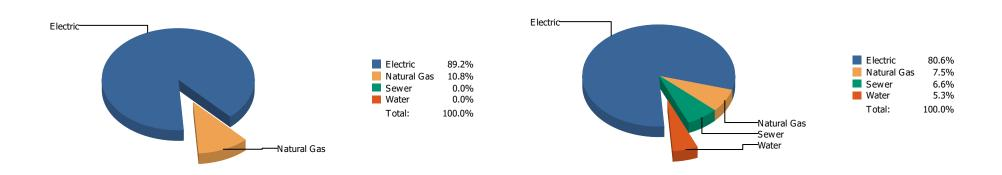
8/16/2022 4:10:37PM Page 93 of 105



Commodity	Common Use	Energy Use	Energy Use / Area	Total Cost	Cost / Unit	Cost / Area
Place: [TRAVIS] TRAVIS	143 [BUILDING]					
Area: 78,925 SqFt						
Billing Period: Jul 2022						
ELECTRIC	13,335.00 kWh	45,499 KBtu	0.576 KBtu/SqFt	\$2,441.18	\$0.183 /kWh	\$0.031 /SqFt
NATURALGAS	94.00 CCF	9,682 KBtu	0.123 KBtu/SqFt	\$310.69	\$3.305 /CCF	\$0.004 /SqFt
SEWER	52.00 CCF			\$348.29	\$6.698 /CCF	\$0.004 /SqFt
WATER	537.00 CCF			\$2,177.13	\$4.054 /CCF	\$0.028 /SqFt
Totals:		55,181 KBtu	0.699 KBtu/SqFt	\$5,277.29		

8/16/2022 4:10:37PM Page 94 of 105

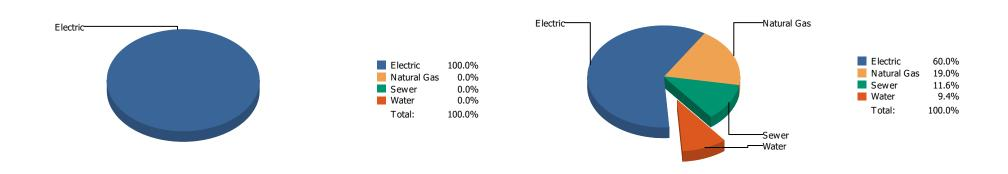




Commodity	Common Use	Energy Use	Energy Use / Area	Total Cost	Cost / Unit	Cost / Area
Place: [VILAS] VILAS	144 [BUILDING]					
Area: 66,992 SqFt						
Billing Period: Jul 2022						
ELECTRIC	30,024.00 kWh	102,442 KBtu	1.529 KBtu/SqFt	\$8,163.25	\$0.272 /kWh	\$0.122 /SqFt
NATURALGAS	121.00 CCF	12,463 KBtu	0.186 KBtu/SqFt	\$760.88	\$6.288 /CCF	\$0.011 /SqFt
SEWER	71.00 CCF			\$664.47	\$9.359 /CCF	\$0.010 /SqFt
WATER	83.00 CCF			\$535.70	\$6.454 /CCF	\$0.008 /SqFt
Totals:		114,905 KBtu	1.715 KBtu/SqFt	\$10,124.30		

8/16/2022 4:10:37PM Page 95 of 105






Commodity	Common Use	Energy Use	Energy Use / Area	Total Cost	Cost / Unit	Cost / Area
Place: [WAINWRIG] WAI	NWRIGHT 145 [BU	JILDING]				
Area: 38,227 SqFt						
Billing Period: Jul 2022						
ELECTRIC	10,049.00 kWh	34,287 KBtu	0.897 KBtu/SqFt	\$1,332.73	\$0.133 /kWh	\$0.035 /SqFt
NATURALGAS	0.00 CCF	0 KBtu	0.000 KBtu/SqFt	\$421.00	\$0.000 /CCF	\$0.011 /SqFt
SEWER	6.00 CCF			\$258.78	\$43.130 /CCF	\$0.007 /SqFt
WATER	19.00 CCF			\$208.90	\$10.995 /CCF	\$0.005 /SqFt
Totals:		34,287 KBtu	0.897 KBtu/SqFt	\$2,221.41		

8/16/2022 4:10:37PM Page 96 of 105

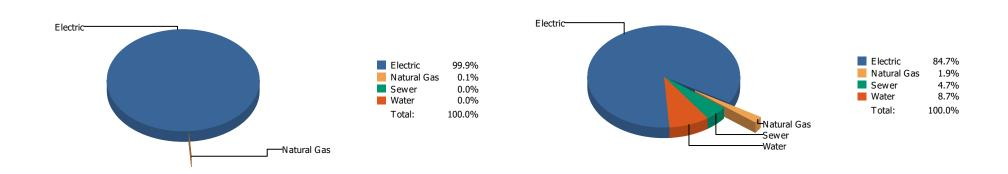




Commodity	Common Use	Energy Use	Energy Use / Area	Total Cost	Cost / Unit	Cost / Area
Place: [WESTSIDE]	WESTSIDE TRANPORTATION	951 [BUILDING]				
Area: 4,040 SqFt						
Billing Period: Jul 20	22					
ELECTRIC	2,573.00 kWh	8,779 KBtu	2.173 KBtu/SqFt	\$416.65	\$0.162 /kWh	\$0.103 /SqFt
Totals:		8,779 KBtu	2.173 KBtu/SqFt	\$416.65		

8/16/2022 4:10:37PM Page 97 of 105

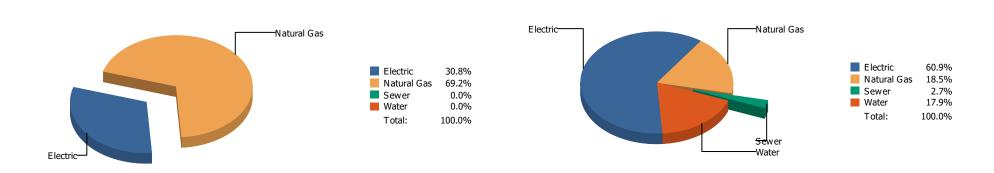




Commodity	Common Use	Energy Use	Energy Use / Area	Total Cost	Cost / Unit	Cost / Area
Place: [W-HILLS] WESTERN	HILLS 146 [BUILD]	ING]				
Area: 77,753 SqFt						
Billing Period: Jul 2022						
ELECTRIC	54,360.00 kWh	185,476 KBtu	2.385 KBtu/SqFt	\$9,347.06	\$0.172 /kWh	\$0.120 /SqFt
NATURALGAS	2.00 CCF	206 KBtu	0.003 KBtu/SqFt	\$212.62	\$106.310 /CCF	\$0.003 /SqFt
SEWER	41.00 CCF			\$517.15	\$12.613 /CCF	\$0.007 /SqFt
WATER	213.00 CCF			\$957.33	\$4.495 /CCF	\$0.012 /SqFt
Totals:		185,682 KBtu	2.388 KBtu/SqFt	\$11,034.16		

8/16/2022 4:10:37PM Page 98 of 105

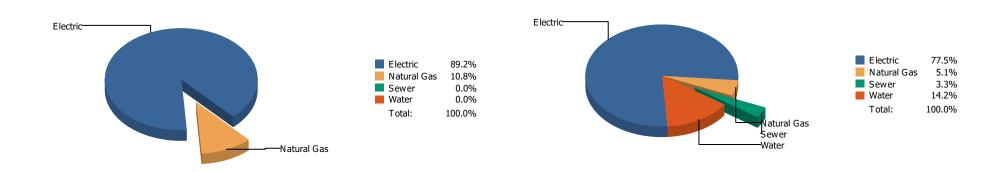




Commodity	Common Use	Energy Use	Energy Use / Area	Total Cost	Cost / Unit	Cost / Area
Place: [WHITAKER] WHITA	KER 153 [BI	UILDING]				
Area: 89,458 SqFt						
Billing Period: Jul 2022						
ELECTRIC	38,400.00 kWh	131,021 KBtu	1.465 KBtu/SqFt	\$10,562.76	\$0.275 /kWh	\$0.118 /SqFt
NATURALGAS	2,858.00 CCF	294,374 KBtu	3.291 KBtu/SqFt	\$3,206.11	\$1.122 /CCF	\$0.036 /SqFt
SEWER	33.00 CCF			\$473.57	\$14.351 /CCF	\$0.005 /SqFt
WATER	763.00 CCF			\$3,111.54	\$4.078 /CCF	\$0.035 /SqFt
Totals:		425,395 KBtu	4.755 KBtu/SqFt	\$17,353.98		


8/16/2022 4:10:37PM Page 99 of 105

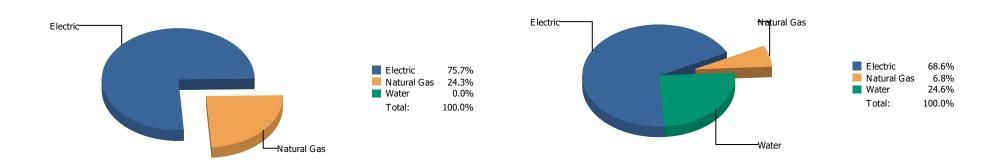




Commodity	Common Use	Energy Use	Energy Use / Area	Total Cost	Cost / Unit	Cost / Area
Place: [WHITE] ZACH WHIT	TE ELEMENTARY NEW-1997	[BUILDING]				
Area: 92,458 SqFt						
Billing Period: Jul 2022						
ELECTRIC	57,900.00 kWh	197,555 KBtu	2.137 KBtu/SqFt	\$10,248.22	\$0.177 /kWh	\$0.111 /SqFt
NATURALGAS	233.00 CCF	23,999 KBtu	0.260 KBtu/SqFt	\$669.59	\$2.874 /CCF	\$0.007 /SqFt
SEWER	77.00 CCF			\$435.57	\$5.657 /CCF	\$0.005 /SqFt
WATER	464.00 CCF			\$1,875.98	\$4.043 /CCF	\$0.020 /SqFt
Totals:		221,554 KBtu	2.396 KBtu/SqFt	\$13,229.36		

8/16/2022 4:10:37PM Page 100 of 105






Commodity	Common Use	Energy Use	Energy Use / Area	Total Cost	Cost / Unit	Cost / Area
Place: [WIGGS] WIGGS	052 [BUILDING]					
Area: 110,689 SqFt						
Billing Period: Jul 2022						
ELECTRIC	32,200.00 kWh	109,866 KBtu	0.993 KBtu/SqFt	\$5,812.34	\$0.181 /kWh	\$0.052 /SqFt
NATURALGAS	342.00 CCF	35,226 KBtu	0.318 KBtu/SqFt	\$575.04	\$1.681 /CCF	\$0.005 /SqFt
WATER	513.00 CCF			\$2,083.17	\$4.061 /CCF	\$0.019 /SqFt
Totals:		145,092 KBtu	1.311 KBtu/SqFt	\$8,470.55		

8/16/2022 4:10:37PM Page 101 of 105

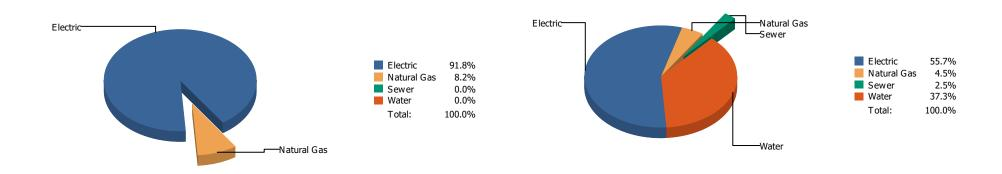
Natural Gas



Commodity	Common Use	Energy Use	Energy Use / Area	Total Cost	Cost / Unit	Cost / Area
Place: [ZANEGREYWARE	HOUSE] ZANE GREY WAREHO	USE [BUILDING]				
Area: 0 SqFt						
Billing Period: Jul 2022						
ELECTRIC	987.00 kWh	3,368 KBtu		\$353.21	\$0.358 /kWh	
NATURALGAS	0.00 CCF	0 KBtu		\$210.50	\$0.000 /CCF	
Totals:		3,368 KBtu		\$563.71		

8/16/2022 4:10:37PM Page 102 of 105





Commodity	Common Use	Energy Use	Energy Use / Area	Total Cost	Cost / Unit	Cost / Area
Place: [ZAVALA] ZAVALA	148 [BUILDING]					
Area: 53,356 SqFt						
Billing Period: Jul 2022						
ELECTRIC	27,662.00 kWh	94,383 KBtu	1.769 KBtu/SqFt	\$4,573.48	\$0.165 /kWh	\$0.086 /SqFt
NATURALGAS	82.00 CCF	8,446 KBtu	0.158 KBtu/SqFt	\$366.26	\$4.467 /CCF	\$0.007 /SqFt
SEWER	34.00 CCF			\$206.58	\$6.076 /CCF	\$0.004 /SqFt
WATER	502.00 CCF			\$3,065.36	\$6.106 /CCF	\$0.057 /SqFt
Totals:		102,829 KBtu	1.927 KBtu/SqFt	\$8,211.68		

8/16/2022 4:10:37PM Page 103 of 105

Requested by: eagarci2

Client version: Report version: 9

Filters: Meters in Building Name: Not one of ZACH WHITE MODULAR SCHOOL 147|START SCHOOL EARLY 1 DAY VALUE|STADIUM RATE CHANGES|SKY PARK IB1|S

KY PARK I 200¦SKY PARK¦ROOSEVELT 137¦REMCON COTTAGES¦PARKDALE COTTAGES 957¦NORTHEAST BOOK DEPOSITORY 814¦NEW

COMPUTERS SINCE JUNE 1990¦Lighting¦HERCULES COTTAGES 141A¦CANYON HILLS PORTABLES¦Butterfield Trail Warehouse¦BRANON COTTAGES 955

|BLUE FLAME BLDG.|BARCELONA COTTAGES|ALL REFUNDS AND REBATES; ; Bill is Void Equals 0; Account is Active Equals 1; Bill is from External Vendor Equals 1; ;

Billing Period Equals Jul 2022

Record count: 0

8/16/2022 4:10:37PM Page 105 of 105