


Commodity	Common Use	Energy Use	Energy Use / Area	Total Cost	Cost / Unit	Cost / Area
Place: [ALAMO] ALAMO	101 [BUILDING]					
Area: 58,978 SqFt						
Billing Period: Jul 2019						
ELECTRIC	2,600.00 kWh	8,871 KBtu	0.150 KBtu/SqFt	\$331.88	\$0.128 /kWh	\$0.006 /SqFt
Totals:		8,871 KBtu	0.150 KBtu/SqFt	\$331.88		

9/24/2019 1:17:31PM Page 1 of 107






Commodity	Common Use	Energy Use	Energy Use / Area	Total Cost	Cost / Unit	Cost / Area
Place: [ALTA] ALTA VISTA	102 [BUILDING]					
Area: 68,463 SqFt						
Billing Period: Jul 2019						
ELECTRIC	9,750.00 kWh	33,267 KBtu	0.486 KBtu/SqFt	\$2,086.22	\$0.214 /kWh	\$0.030 /SqFt
NATURALGAS	0.00 CCF	0 KBtu	0.000 KBtu/SqFt	\$146.99	\$0.000 /CCF	\$0.002 /SqFt
SEWER	50.00 CCF			\$203.73	\$4.075 /CCF	\$0.003 /SqFt
WATER	187.00 CCF			\$986.72	\$5.277 /CCF	\$0.014 /SqFt
Totals:		33,267 KBtu	0.486 KBtu/SqFt	\$3,423.66		

9/24/2019 1:17:31PM Page 2 of 107

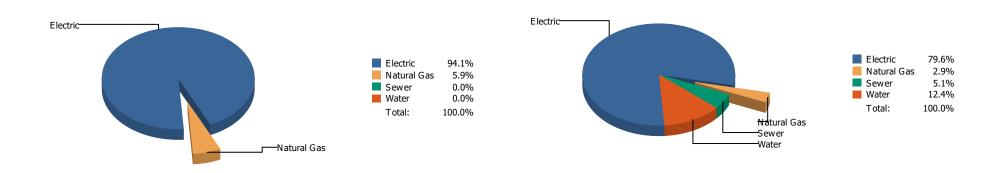




Commodity	Common Use	Energy Use	Energy Use / Area	Total Cost	Cost / Unit	Cost / Area
Place: [ANDRESS] ANDRESS	S 001 [BUILDING]					
Area: 266,968 SqFt						
Billing Period: Jul 2019						
ELECTRIC	22,384.00 kWh	76,374 KBtu	0.286 KBtu/SqFt	\$3,589.67	\$0.160 /kWh	\$0.013 /SqFt
NATURALGAS	0.00 CCF	0 KBtu	0.000 KBtu/SqFt	\$440.97	\$0.000 /CCF	\$0.002 /SqFt
SEWER	388.00 CCF			\$1,021.95	\$2.634 /CCF	\$0.004 /SqFt
WATER	799.00 CCF			\$2,480.91	\$3.105 /CCF	\$0.009 /SqFt
Totals:		76,374 KBtu	0.286 KBtu/SqFt	\$7,533.50		

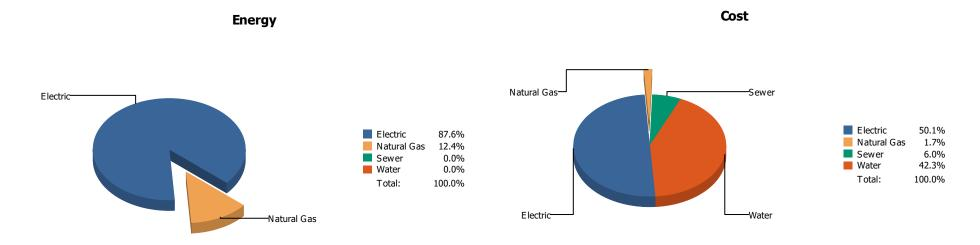
9/24/2019 1:17:31PM Page 3 of 107





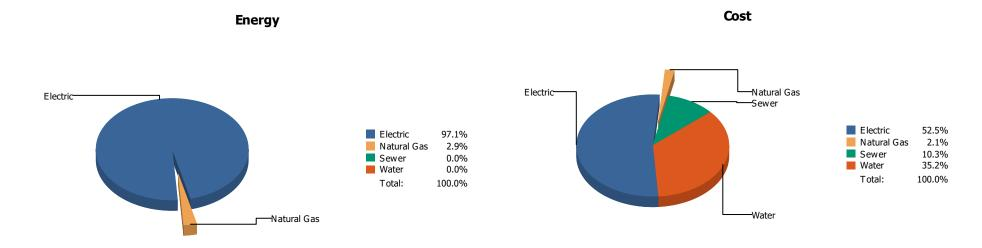
Commodity	Common Use	Energy Use	Energy Use / Area	Total Cost	Cost / Unit	Cost / Area
Place: [AOY] AOY	103 [BUILDING]					
Area: 105,486 SqFt						
Billing Period: Jul 2019						
ELECTRIC	34,645.00 kWh	118,209 KBtu	1.121 KBtu/SqFt	\$8,775.61	\$0.253 /kWh	\$0.083 /SqFt
NATURALGAS	72.00 CCF	7,416 KBtu	0.070 KBtu/SqFt	\$321.81	\$4.470 /CCF	\$0.003 /SqFt
SEWER	70.00 CCF			\$567.22	\$8.103 /CCF	\$0.005 /SqFt
WATER	143.00 CCF			\$1,363.91	\$9.538 /CCF	\$0.013 /SqFt
Totals:		125,625 KBtu	1.191 KBtu/SqFt	\$11,028.55		

9/24/2019 1:17:31PM Page 4 of 107




Commodity	Common Use	Energy Use	Energy Use / Area	Total Cost	Cost / Unit	Cost / Area
Place: [ARMENDARIZ_1]	ARMENDARIZ MIDDLE SCHOOL	[BUILDING]				
Area: 133,779 SqFt						
Billing Period: Jul 2019						
ELECTRIC	56,500.00 kWh	192,778 KBtu	1.441 KBtu/SqFt	\$7,527.09	\$0.133 /kWh	\$0.056 /SqFt
NATURALGAS	265.00 CCF	27,295 KBtu	0.204 KBtu/SqFt	\$249.45	\$0.941 /CCF	\$0.002 /SqFt
SEWER	269.00 CCF			\$897.10	\$3.335 /CCF	\$0.007 /SqFt
WATER	1,634.00 CCF			\$6,360.89	\$3.893 /CCF	\$0.048 /SqFt
Totals:		220,073 KBtu	1.645 KBtu/SqFt	\$15,034.53		

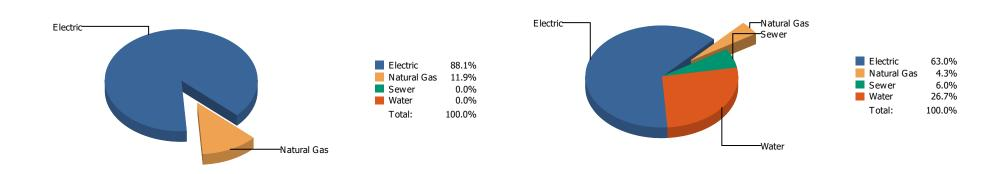
9/24/2019 1:17:31PM Page 5 of 107



Commodity	Common Use	Energy Use	Energy Use / Area	Total Cost	Cost / Unit	Cost / Area
Place: [AUSTIN] AUSTIN	002 [BUILDING]					
Area: 269,216 SqFt						
Billing Period: Jul 2019						
ELECTRIC	91,985.00 kWh	313,853 KBtu	1.166 KBtu/SqFt	\$12,180.30	\$0.132 /kWh	\$0.045 /SqFt
NATURALGAS	91.00 CCF	9,373 KBtu	0.035 KBtu/SqFt	\$476.15	\$5.232 /CCF	\$0.002 /SqFt
SEWER	725.00 CCF			\$2,380.88	\$3.284 /CCF	\$0.009 /SqFt
WATER	1,979.00 CCF			\$8,179.71	\$4.133 /CCF	\$0.030 /SqFt
Totals:		323,226 KBtu	1.201 KBtu/SqFt	\$23,217.04		

9/24/2019 1:17:31PM Page 6 of 107

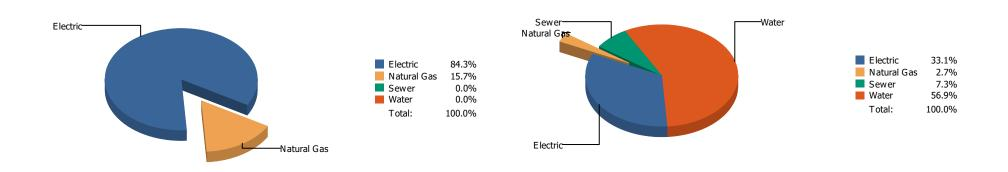




Commodity	Common Use	Energy Use	Energy Use / Area	Total Cost	Cost / Unit	Cost / Area
Place: [BARRON ELEMENTAR	Y] Barron Elementary 165	[BUILDING]				
Area: 87,818 SqFt						
Billing Period: Jul 2019						
ELECTRIC	29,806.00 kWh	101,698 KBtu	1.158 KBtu/SqFt	\$5,055.87	\$0.170 /kWh	\$0.058 /SqFt
NATURALGAS	134.00 CCF	13,802 KBtu	0.157 KBtu/SqFt	\$345.80	\$2.581 /CCF	\$0.004 /SqFt
SEWER	51.00 CCF			\$485.64	\$9.522 /CCF	\$0.006 /SqFt
WATER	322.00 CCF			\$2,143.30	\$6.656 /CCF	\$0.024 /SqFt
Totals:		115,500 KBtu	1.315 KBtu/SqFt	\$8,030.61		

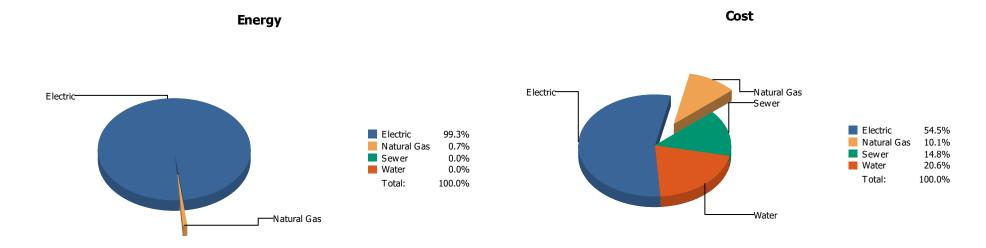
9/24/2019 1:17:31PM Page 7 of 107





Commodity	Common Use	Energy Use	Energy Use / Area	Total Cost	Cost / Unit	Cost / Area
Place: [BASSETT] BASSETT	049 [BUILDING]					
Area: 174,250 SqFt						
Billing Period: Jul 2019						
ELECTRIC	39,650.00 kWh	135,286 KBtu	0.776 KBtu/SqFt	\$4,746.88	\$0.120 /kWh	\$0.027 /SqFt
NATURALGAS	244.00 CCF	25,132 KBtu	0.144 KBtu/SqFt	\$388.34	\$1.592 /CCF	\$0.002 /SqFt
SEWER	403.00 CCF			\$1,052.85	\$2.613 /CCF	\$0.006 /SqFt
WATER	1,770.00 CCF			\$8,160.19	\$4.610 /CCF	\$0.047 /SqFt
Totals:		160,418 KBtu	0.921 KBtu/SqFt	\$14,348.26		

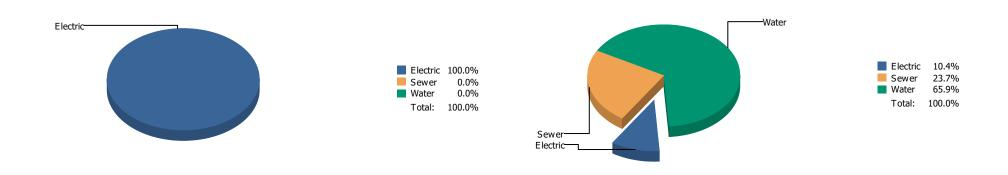
9/24/2019 1:17:31PM Page 8 of 107



Commodity	Common Use	Energy Use	Energy Use / Area	Total Cost	Cost / Unit	Cost / Area
Place: [BEALL] BEALL	104 [BUILDING]					
Area: 74,454 SqFt						
Billing Period: Jul 2019						
ELECTRIC	8,383.00 kWh	28,603 KBtu	0.384 KBtu/SqFt	\$1,588.18	\$0.189 /kWh	\$0.021 /SqFt
NATURALGAS	2.00 CCF	206 KBtu	0.003 KBtu/SqFt	\$294.75	\$147.375 /CCF	\$0.004 /SqFt
SEWER	101.00 CCF			\$430.73	\$4.265 /CCF	\$0.006 /SqFt
WATER	168.00 CCF			\$600.83	\$3.576 /CCF	\$0.008 /SqFt
Totals:		28,809 KBtu	0.387 KBtu/SqFt	\$2,914.49		

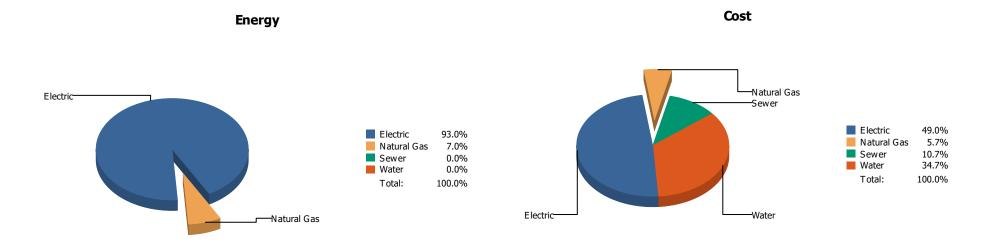
9/24/2019 1:17:31PM Page 9 of 107





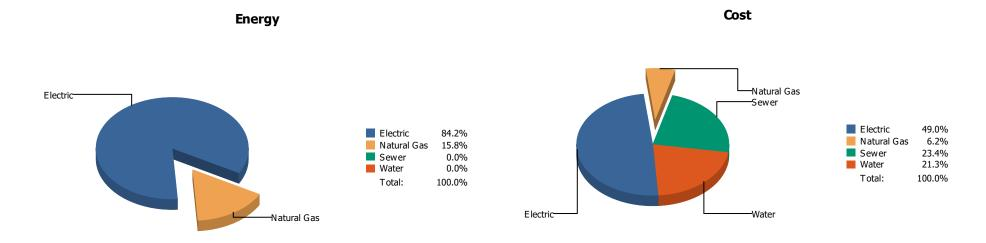
Commodity	Common Use	Energy Use	Energy Use / Area	Total Cost	Cost / Unit	Cost / Area
Place: [BLISS] BLISS	105 [BUILDING]					
Area: 78,820 SqFt						
Billing Period: Jul 2019						
ELECTRIC	9,418.00 kWh	32,134 KBtu	0.408 KBtu/SqFt	\$1,406.89	\$0.149 /kWh	\$0.018 /SqFt
SEWER	1,451.00 CCF			\$3,211.73	\$2.213 /CCF	\$0.041 /SqFt
WATER	3,038.00 CCF			\$8,933.03	\$2.940 /CCF	\$0.113 /SqFt
Totals:		32,134 KBtu	0.408 KBtu/SqFt	\$13,551.65		

9/24/2019 1:17:31PM Page 10 of 107



Commodity	Common Use	Energy Use	Energy Use / Area	Total Cost	Cost / Unit	Cost / Area
Place: [BOND_2] BOND	160 [BUILDING]				_	
Area: 89,988 SqFt						
Billing Period: Jul 2019						
ELECTRIC	15,594.00 kWh	53,207 KBtu	0.591 KBtu/SqFt	\$2,668.14	\$0.171 /kWh	\$0.030 /SqFt
NATURALGAS	39.00 CCF	4,017 KBtu	0.045 KBtu/SqFt	\$309.27	\$7.930 /CCF	\$0.003 /SqFt
SEWER	125.00 CCF			\$580.90	\$4.647 /CCF	\$0.006 /SqFt
WATER	393.00 CCF			\$1,889.04	\$4.807 /CCF	\$0.021 /SqFt
Totals:		57,224 KBtu	0.636 KBtu/SqFt	\$5,447.35		

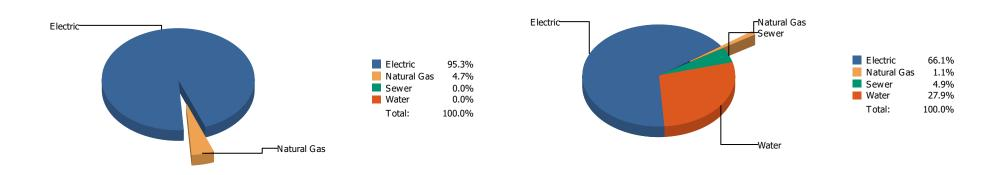
9/24/2019 1:17:31PM Page 11 of 107



Commodity	Common Use	Energy Use	Energy Use / Area	Total Cost	Cost / Unit	Cost / Area
Disease [DONIJAM] DONIJAM	10C [BUILDING]					
Place: [BONHAM] BONHAM	106 [BUILDING]					
Area: 53,522 SqFt						
Billing Period: Jul 2019						
ELECTRIC	11,073.00 kWh	37,781 KBtu	0.706 KBtu/SqFt	\$1,370.49	\$0.124 /kWh	\$0.025 /SqFt
NATURALGAS	69.00 CCF	7,107 KBtu	0.133 KBtu/SqFt	\$173.68	\$2.517 /CCF	\$0.003 /SqFt
SEWER	222.00 CCF			\$654.46	\$2.948 /CCF	\$0.012 /SqFt
WATER	179.00 CCF			\$595.89	\$3.329 /CCF	\$0.011 /SqFt
Totals:		44,888 KBtu	0.839 KBtu/SqFt	\$2,794.52		

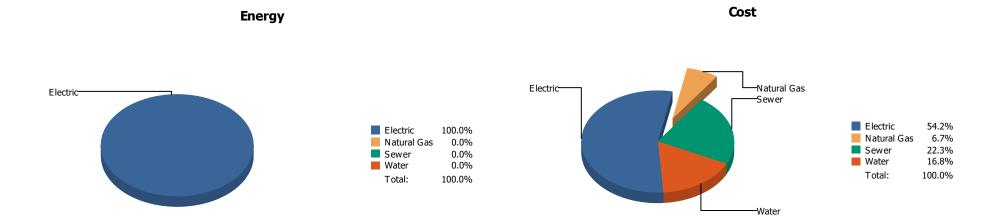
9/24/2019 1:17:31PM Page 12 of 107





Commodity	Common Use	Energy Use	Energy Use / Area	Total Cost	Cost / Unit	Cost / Area
Place [POWIE] POWIE	003 [BUILDING]					
Place: [BOWIE] BOWIE	ממז [פסורטואפ]					
Area: 282,931 SqFt						
Billing Period: Jul 2019						
ELECTRIC	232,381.00 kWh	792,884 KBtu	2.802 KBtu/SqFt	\$27,583.21	\$0.119 /kWh	\$0.097 /SqFt
NATURALGAS	381.00 CCF	39,243 KBtu	0.139 KBtu/SqFt	\$441.32	\$1.158 /CCF	\$0.002 /SqFt
SEWER	676.00 CCF			\$2,058.92	\$3.046 /CCF	\$0.007 /SqFt
WATER	5,050.00 CCF			\$11,656.02	\$2.308 /CCF	\$0.041 /SqFt
Totals:		832,127 KBtu	2.941 KBtu/SqFt	\$41,739.47		

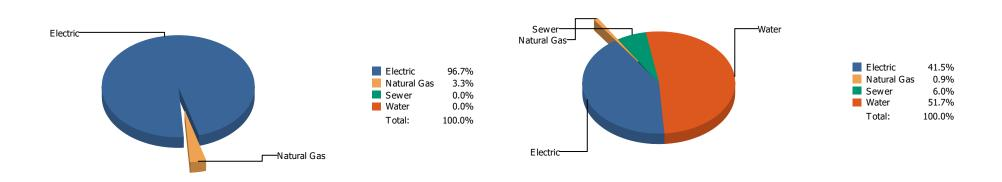
9/24/2019 1:17:31PM Page 13 of 107



Commodity	Common Use	Energy Use	Energy Use / Area	Total Cost	Cost / Unit	Cost / Area
Place: [BRADLEY] BRADLEY	158 [BUILDING]					
Area: 59,142 SqFt						
Billing Period: Jul 2019						
ELECTRIC	12,300.00 kWh	41,968 KBtu	0.710 KBtu/SqFt	\$1,190.07	\$0.097 /kWh	\$0.020 /SqFt
NATURALGAS	0.00 CCF	0 KBtu	0.000 KBtu/SqFt	\$146.99	\$0.000 /CCF	\$0.002 /SqFt
SEWER	71.00 CCF			\$489.22	\$6.890 /CCF	\$0.008 /SqFt
WATER	9.00 CCF			\$367.65	\$40.850 /CCF	\$0.006 /SqFt
Totals:		41,968 KBtu	0.710 KBtu/SqFt	\$2,193.93		

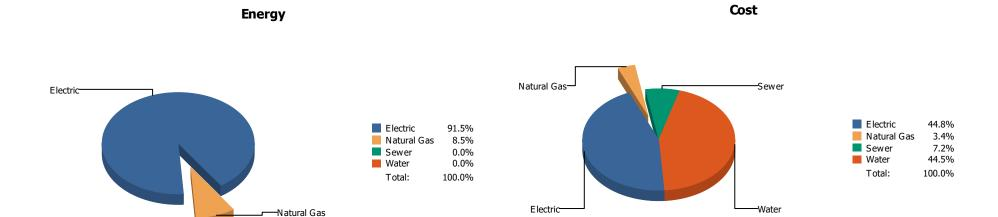
9/24/2019 1:17:31PM Page 14 of 107





Commodity	Common Use	Energy Use	Energy Use / Area	Total Cost	Cost / Unit	Cost / Area
Place: [BROWN] BROWN M	IDDLE SCHOOL 056 [BUILDI	NG]				
Area: 173,263 SqFt						
Billing Period: Jul 2019						
ELECTRIC	67,200.00 kWh	229,286 KBtu	1.323 KBtu/SqFt	\$8,481.05	\$0.126 /kWh	\$0.049 /SqFt
NATURALGAS	77.00 CCF	7,931 KBtu	0.046 KBtu/SqFt	\$176.76	\$2.296 /CCF	\$0.001 /SqFt
SEWER	426.00 CCF			\$1,220.52	\$2.865 /CCF	\$0.007 /SqFt
WATER	1,982.00 CCF			\$10,570.59	\$5.333 /CCF	\$0.061 /SqFt
Totals:		237,217 KBtu	1.369 KBtu/SqFt	\$20,448.92		

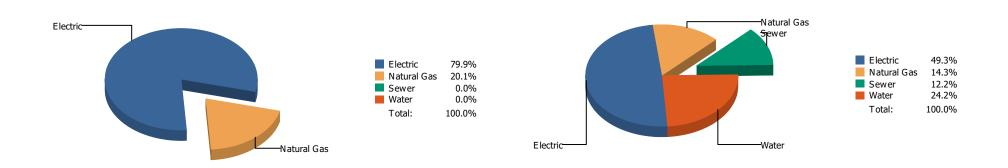
9/24/2019 1:17:31PM Page 15 of 107



Commodity	Common Use	Energy Use	Energy Use / Area	Total Cost	Cost / Unit	Cost / Area
Place: [BURGES] BURGES	004 [BUILDING]					
Area: 241,219 SqFt						
Billing Period: Jul 2019						
ELECTRIC	47,606.00 kWh	162,432 KBtu	0.673 KBtu/SqFt	\$6,585.08	\$0.138 /kWh	\$0.027 /SqFt
NATURALGAS	146.00 CCF	15,038 KBtu	0.062 KBtu/SqFt	\$497.43	\$3.407 /CCF	\$0.002 /SqFt
SEWER	241.00 CCF			\$1,062.09	\$4.407 /CCF	\$0.004 /SqFt
WATER	1,186.00 CCF			\$6,538.56	\$5.513 /CCF	\$0.027 /SqFt
Totals:		177,470 KBtu	0.736 KBtu/SqFt	\$14,683.16		

9/24/2019 1:17:31PM Page 16 of 107

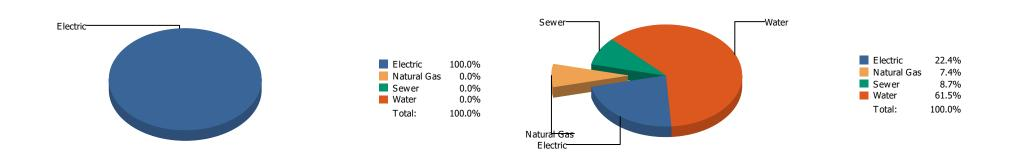




Commodity	Common Use	Energy Use	Energy Use / Area	Total Cost	Cost / Unit	Cost / Area
Place: [BURLESON] BURLE	SON 107 [BUILDIN	G]				
Area: 73,772 SqFt						
Billing Period: Jul 2019						
ELECTRIC	9,607.00 kWh	32,779 KBtu	0.444 KBtu/SqFt	\$1,621.37	\$0.169 /kWh	\$0.022 /SqFt
NATURALGAS	80.00 CCF	8,240 KBtu	0.112 KBtu/SqFt	\$471.90	\$5.899 /CCF	\$0.006 /SqFt
SEWER	97.00 CCF			\$401.28	\$4.137 /CCF	\$0.005 /SqFt
WATER	338.00 CCF			\$795.02	\$2.352 /CCF	\$0.011 /SqFt
Totals:		41,019 KBtu	0.556 KBtu/SqFt	\$3,289.57		

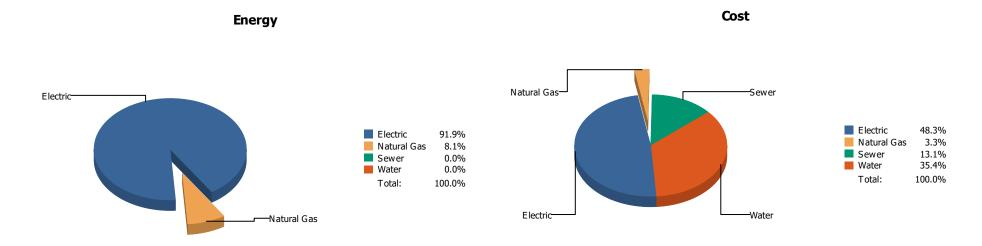
9/24/2019 1:17:31PM Page 17 of 107





Commodity	Common Use	Energy Use	Energy Use / Area	Total Cost	Cost / Unit	Cost / Area
Place: [BURNET] BURNET	108 [BUILDING]					
Area: 50,520 SqFt						
Billing Period: Jul 2019						
ELECTRIC	4,940.00 kWh	16,855 KBtu	0.334 KBtu/SqFt	\$892.40	\$0.181 /kWh	\$0.018 /SqFt
NATURALGAS	0.00 CCF	0 KBtu	0.000 KBtu/SqFt	\$293.98	\$0.000 /CCF	\$0.006 /SqFt
SEWER	71.00 CCF			\$347.72	\$4.897 /CCF	\$0.007 /SqFt
WATER	443.00 CCF			\$2,448.13	\$5.526 /CCF	\$0.048 /SqFt
Totals:		16,855 KBtu	0.334 KBtu/SqFt	\$3,982.23		

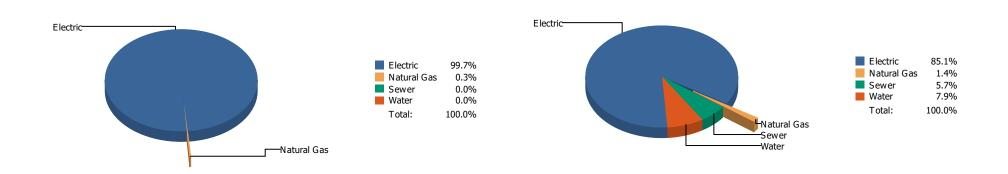
9/24/2019 1:17:31PM Page 18 of 107



Commodity	Common Use	Energy Use	Energy Use / Area	Total Cost	Cost / Unit	Cost / Area
Place: [CANYON HILLS]	CANYON HILLS	043 [BUILDING]				
Area: 133,149 SqFt						
Billing Period: Jul 2019						
ELECTRIC	30,730.00 kWh	104,851 KBtu	0.787 KBtu/SqFt	\$4,877.73	\$0.159 /kWh	\$0.037 /SqFt
NATURALGAS	90.00 CCF	9,270 KBtu	0.070 KBtu/SqFt	\$328.64	\$3.652 /CCF	\$0.002 /SqFt
SEWER	309.00 CCF			\$1,322.46	\$4.280 /CCF	\$0.010 /SqFt
WATER	851.00 CCF			\$3,579.47	\$4.206 /CCF	\$0.027 /SqFt
Totals:		114,121 KBtu	0.857 KBtu/SqFt	\$10,108.30		

9/24/2019 1:17:31PM Page 19 of 107

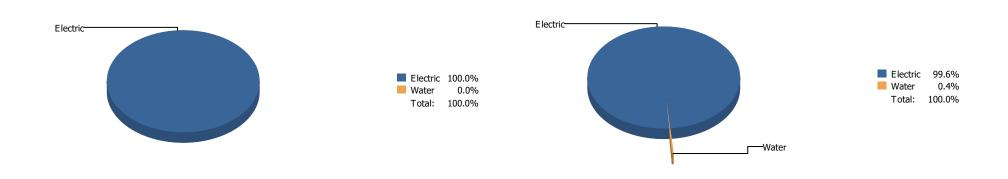




Commodity	Common Use	Energy Use	Energy Use / Area	Total Cost	Cost / Unit	Cost / Area
Place: [CAREER] CAREER AI	ND TECHNOLOGY [BUILDING]					
Area: 146,485 SqFt						
Billing Period: Jul 2019						
ELECTRIC	81,170.00 kWh	276,952 KBtu	1.891 KBtu/SqFt	\$9,450.92	\$0.116 /kWh	\$0.064 /SqFt
NATURALGAS	9.00 CCF	927 KBtu	0.006 KBtu/SqFt	\$150.68	\$16.742 /CCF	\$0.001 /SqFt
SEWER	159.00 CCF			\$630.27	\$3.964 /CCF	\$0.004 /SqFt
WATER	234.00 CCF			\$879.31	\$3.758 /CCF	\$0.006 /SqFt
Totals:		277,879 KBtu	1.897 KBtu/SqFt	\$11,111.18		

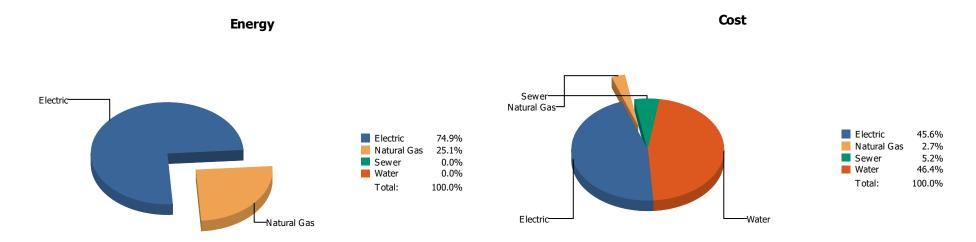
9/24/2019 1:17:31PM Page 20 of 107





Commodity	Common Use	Energy Use	Energy Use / Area	Total Cost	Cost / Unit	Cost / Area
Place: [CHAPIN] CHAPIN	012 [BUILDING]					
Area: 273,727 SqFt						
Billing Period: Jul 2019						
ELECTRIC	281,587.00 kWh	960,775 KBtu	3.510 KBtu/SqFt	\$28,323.23	\$0.101 /kWh	\$0.103 /SqFt
WATER	0.00 CCF			\$105.95	\$0.000 /CCF	\$0.000 /SqFt
Totals:		960,775 KBtu	3.510 KBtu/SqFt	\$28,429.18		

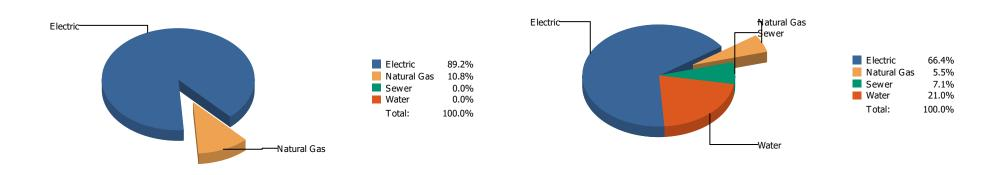
9/24/2019 1:17:31PM Page 21 of 107



Commodity	Common Use	Energy Use	Energy Use / Area	Total Cost	Cost / Unit	Cost / Area
Place: [CHARLES] H.E. CHA	RLES 045 [BUILDING	G]				
Area: 107,867 SqFt						
Billing Period: Jul 2019						
ELECTRIC	36,073.00 kWh	123,081 KBtu	1.141 KBtu/SqFt	\$7,473.25	\$0.207 /kWh	\$0.069 /SqFt
NATURALGAS	401.00 CCF	41,303 KBtu	0.383 KBtu/SqFt	\$449.04	\$1.120 /CCF	\$0.004 /SqFt
SEWER	249.00 CCF			\$855.90	\$3.437 /CCF	\$0.008 /SqFt
WATER	1,329.00 CCF			\$7,611.44	\$5.727 /CCF	\$0.071 /SqFt
Totals:		164,384 KBtu	1.524 KBtu/SqFt	\$16,389.63		

9/24/2019 1:17:31PM Page 22 of 107

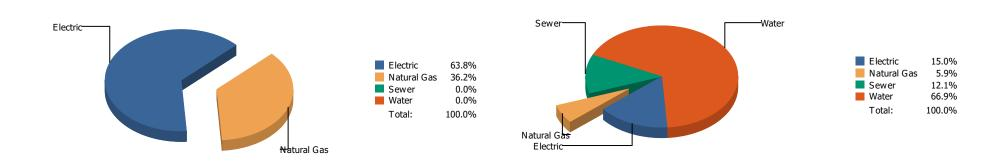




Commodity	Common Use	Energy Use	Energy Use / Area	Total Cost	Cost / Unit	Cost / Area
Place: [CIELO VI] CIELO VI	STA 151 [BUILDING]					
Area: 66,034 SqFt						
Billing Period: Jul 2019						
ELECTRIC	18,780.00 kWh	64,077 KBtu	0.970 KBtu/SqFt	\$3,907.25	\$0.208 /kWh	\$0.059 /SqFt
NATURALGAS	75.00 CCF	7,725 KBtu	0.117 KBtu/SqFt	\$323.00	\$4.307 /CCF	\$0.005 /SqFt
SEWER	95.00 CCF			\$418.37	\$4.404 /CCF	\$0.006 /SqFt
WATER	328.00 CCF			\$1,238.84	\$3.777 /CCF	\$0.019 /SqFt
Totals:		71,802 KBtu	1.087 KBtu/SqFt	\$5,887.46		

9/24/2019 1:17:31PM Page 23 of 107

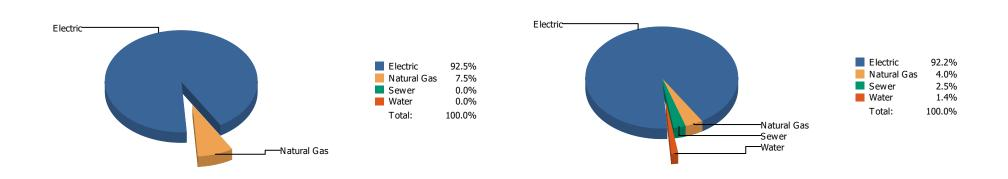




Commodity	Common Use	Energy Use	Energy Use / Area	Total Cost	Cost / Unit	Cost / Area
Place: [CLARDY] CLARDY	109 [BUILDING]					
Area: 70,700 SqFt						
Billing Period: Jul 2019						
ELECTRIC	6,072.00 kWh	20,718 KBtu	0.293 KBtu/SqFt	\$855.30	\$0.141 /kWh	\$0.012 /SqFt
NATURALGAS	114.00 CCF	11,742 KBtu	0.166 KBtu/SqFt	\$338.05	\$2.965 /CCF	\$0.005 /SqFt
SEWER	178.00 CCF			\$690.08	\$3.877 /CCF	\$0.010 /SqFt
WATER	732.00 CCF			\$3,812.82	\$5.209 /CCF	\$0.054 /SqFt
Totals:		32,460 KBtu	0.459 KBtu/SqFt	\$5,696.25		

9/24/2019 1:17:31PM Page 24 of 107

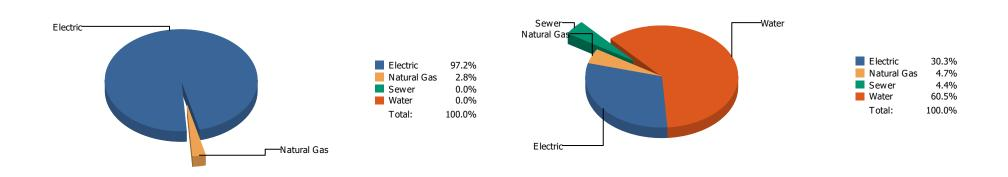




Commodity	Common Use	Energy Use	Energy Use / Area	Total Cost	Cost / Unit	Cost / Area
Place: [CLENDENIN] (CLENDENIN 149 [BUILDING]				
Area: 62,721 SqFt						
Billing Period: Jul 2019						
ELECTRIC	20,223.00 kWh	69,001 KBtu	1.100 KBtu/SqFt	\$3,910.06	\$0.193 /kWh	\$0.062 /SqFt
NATURALGAS	54.00 CCF	5,562 KBtu	0.089 KBtu/SqFt	\$167.87	\$3.109 /CCF	\$0.003 /SqFt
SEWER	2.00 CCF			\$104.85	\$52.425 /CCF	\$0.002 /SqFt
WATER	0.00 CCF			\$57.97	\$0.000 /CCF	\$0.001 /SqFt
Totals:		74,563 KBtu	1.189 KBtu/SqFt	\$4,240.75		

9/24/2019 1:17:31PM Page 25 of 107

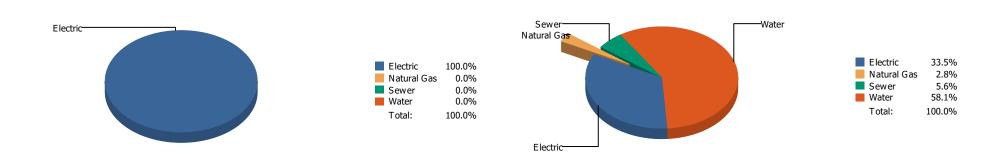




Commodity	Common Use	Energy Use	Energy Use / Area	Total Cost	Cost / Unit	Cost / Area
Place: [COLDWELL] COLDW	ELL 110 [BUILD	ING]				
Area: 67,310 SqFt						
Billing Period: Jul 2019						
ELECTRIC	28,780.00 kWh	98,197 KBtu	1.459 KBtu/SqFt	\$2,904.06	\$0.101 /kWh	\$0.043 /SqFt
NATURALGAS	27.00 CCF	2,781 KBtu	0.041 KBtu/SqFt	\$451.51	\$16.723 /CCF	\$0.007 /SqFt
SEWER	70.00 CCF			\$425.72	\$6.082 /CCF	\$0.006 /SqFt
WATER	813.00 CCF			\$5,798.18	\$7.132 /CCF	\$0.086 /SqFt
Totals:		100,978 KBtu	1.500 KBtu/SqFt	\$9,579.47		

9/24/2019 1:17:31PM Page 26 of 107

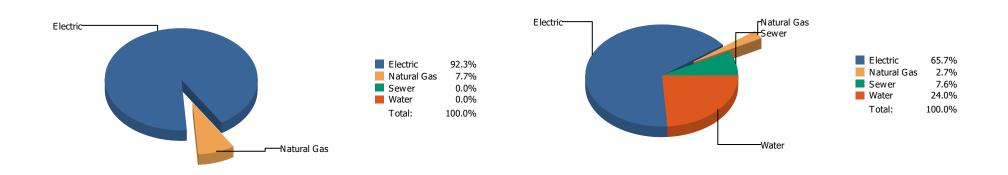




Commodity	Common Use	Energy Use	Energy Use / Area	Total Cost	Cost / Unit	Cost / Area
Place: [COLLING] COLLING	142 [BUT DINC]					
Place: [COLLINS] COLLINS	142 [BUILDING]					
Area: 81,245 SqFt						
Billing Period: Jul 2019						
ELECTRIC	28,799.00 kWh	98,262 KBtu	1.209 KBtu/SqFt	\$3,571.28	\$0.124 /kWh	\$0.044 /SqFt
NATURALGAS	0.00 CCF	0 KBtu	0.000 KBtu/SqFt	\$293.98	\$0.000 /CCF	\$0.004 /SqFt
SEWER	181.00 CCF			\$595.53	\$3.290 /CCF	\$0.007 /SqFt
WATER	992.00 CCF			\$6,195.22	\$6.245 /CCF	\$0.076 /SqFt
Totals:		98,262 KBtu	1.209 KBtu/SqFt	\$10,656.01		

9/24/2019 1:17:31PM Page 27 of 107

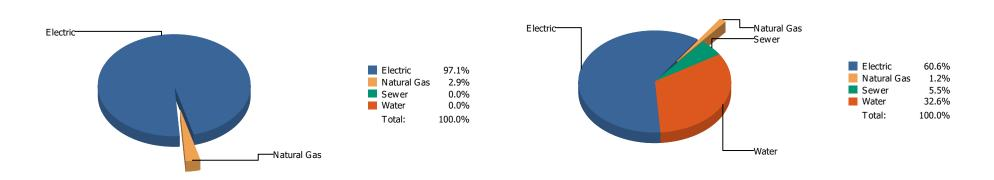




Commodity	Common Use	Energy Use	Energy Use / Area	Total Cost	Cost / Unit	Cost / Area
Place: [COOLEY] COOLEY	111 [BUILDING]					
Area: 95,590 SqFt						
Billing Period: Jul 2019						
ELECTRIC	50,000.00 kWh	170,600 KBtu	1.785 KBtu/SqFt	\$8,332.22	\$0.167 /kWh	\$0.087 /SqFt
NATURALGAS	138.00 CCF	14,214 KBtu	0.149 KBtu/SqFt	\$347.36	\$2.517 /CCF	\$0.004 /SqFt
SEWER	174.00 CCF			\$963.36	\$5.537 /CCF	\$0.010 /SqFt
WATER	522.00 CCF			\$3,037.64	\$5.819 /CCF	\$0.031 /SqFt
Totals:		184,814 KBtu	1.933 KBtu/SqFt	\$12,680.58		

9/24/2019 1:17:31PM Page 28 of 107

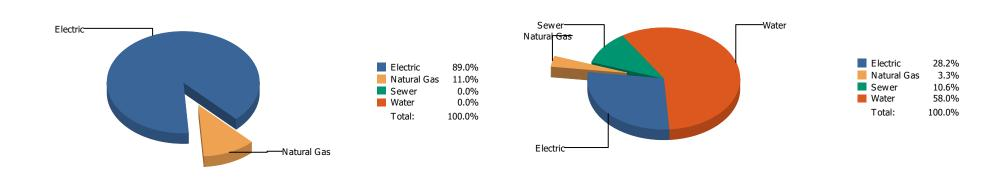




Commodity	Common Use	Energy Use	Energy Use / Area	Total Cost	Cost / Unit	Cost / Area
Place: [CORONADO] COR	ONADO 005 [BUILDI	NG]				
Area: 406,757 SqFt						
Billing Period: Jul 2019						
ELECTRIC	108,326.00 kWh	369,608 KBtu	0.909 KBtu/SqFt	\$17,176.34	\$0.159 /kWh	\$0.041 /SqFt
NATURALGAS	109.00 CCF	11,227 KBtu	0.028 KBtu/SqFt	\$336.11	\$3.084 /CCF	\$0.001 /SqFt
SEWER	522.00 CCF			\$1,568.06	\$3.004 /CCF	\$0.004 /SqFt
WATER	3,911.00 CCF			\$9,248.74	\$2.365 /CCF	\$0.022 /SqFt
Totals:		380,835 KBtu	0.936 KBtu/SqFt	\$28,329.25		

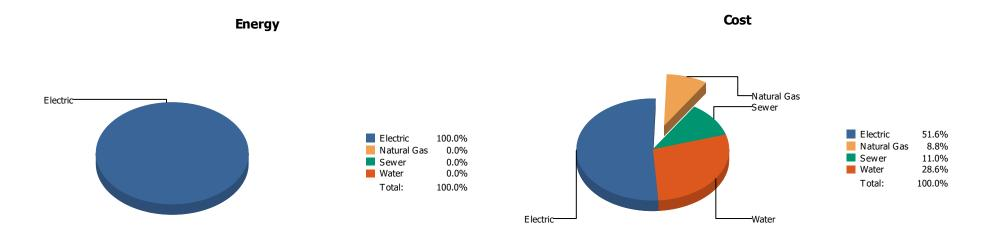
9/24/2019 1:17:31PM Page 29 of 107





Commodity	Common Use	Energy Use	Energy Use / Area	Total Cost	Cost / Unit	Cost / Area
Place: [CROCKETT_1] CRO	CKETT 112 [BUILDI	NG]				
Area: 92,585 SqFt						
Billing Period: Jul 2019						
ELECTRIC	10,474.00 kWh	35,737 KBtu	0.386 KBtu/SqFt	\$1,388.72	\$0.133 /kWh	\$0.015 /SqFt
NATURALGAS	43.00 CCF	4,429 KBtu	0.048 KBtu/SqFt	\$163.62	\$3.805 /CCF	\$0.002 /SqFt
SEWER	106.00 CCF			\$520.55	\$4.911 /CCF	\$0.006 /SqFt
WATER	541.00 CCF			\$2,860.23	\$5.287 /CCF	\$0.031 /SqFt
Totals:		40,166 KBtu	0.434 KBtu/SqFt	\$4,933.12		

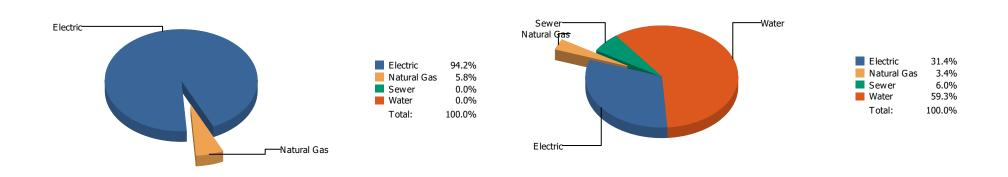
9/24/2019 1:17:31PM Page 30 of 107



Commodity	Common Use	Energy Use	Energy Use / Area	Total Cost	Cost / Unit	Cost / Area
Place: [CROSBY] CROSBY	113 [BUILDING]					
Area: 83,100 SqFt						
Billing Period: Jul 2019						
ELECTRIC	10,826.00 kWh	36,938 KBtu	0.445 KBtu/SqFt	\$1,714.03	\$0.158 /kWh	\$0.021 /SqFt
NATURALGAS	0.00 CCF	0 KBtu	0.000 KBtu/SqFt	\$293.98	\$0.000 /CCF	\$0.003 /SqFt
SEWER	80.00 CCF			\$366.26	\$4.578 /CCF	\$0.004 /SqFt
WATER	224.00 CCF			\$950.23	\$4.242 /CCF	\$0.011 /SqFt
Totals:		36,938 KBtu	0.445 KBtu/SqFt	\$3,324.50		

9/24/2019 1:17:31PM Page 31 of 107

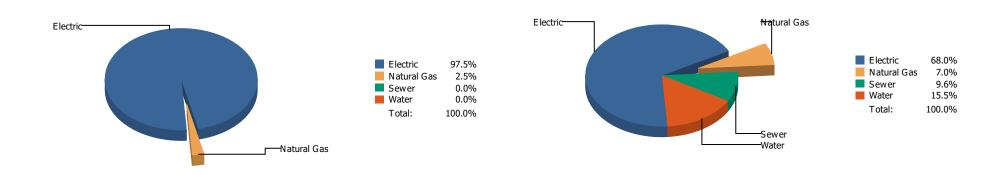




Commodity	Common Use	Energy Use	Energy Use / Area	Total Cost	Cost / Unit	Cost / Area
Place: [DOUGLASS] DOUGL	ASS 114 [BUILDIN	NG]				
Area: 86,903 SqFt						
Billing Period: Jul 2019						
ELECTRIC	22,473.00 kWh	76,678 KBtu	0.882 KBtu/SqFt	\$2,901.21	\$0.129 /kWh	\$0.033 /SqFt
NATURALGAS	46.00 CCF	4,738 KBtu	0.055 KBtu/SqFt	\$311.74	\$6.777 /CCF	\$0.003 /SqFt
SEWER	134.00 CCF			\$553.84	\$4.133 /CCF	\$0.006 /SqFt
WATER	903.00 CCF			\$5,481.58	\$6.070 /CCF	\$0.063 /SqFt
Totals:		81,416 KBtu	0.937 KBtu/SqFt	\$9,248.37		

9/24/2019 1:17:31PM Page 32 of 107

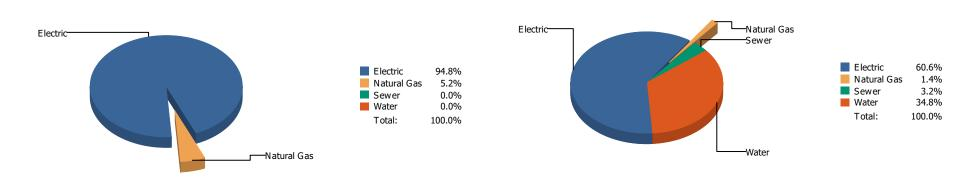




Commodity	Common Use	Energy Use	Energy Use / Area	Total Cost	Cost / Unit	Cost / Area
Place: [DOWELL] DOWELL	115 [BUILDING]					
Area: 55,801 SqFt						
Billing Period: Jul 2019						
ELECTRIC	10,406.00 kWh	35,505 KBtu	0.636 KBtu/SqFt	\$1,462.02	\$0.140 /kWh	\$0.026 /SqFt
NATURALGAS	9.00 CCF	927 KBtu	0.017 KBtu/SqFt	\$150.68	\$16.742 /CCF	\$0.003 /SqFt
SEWER	61.00 CCF			\$205.72	\$3.372 /CCF	\$0.004 /SqFt
WATER	103.00 CCF			\$332.91	\$3.232 /CCF	\$0.006 /SqFt
Totals:		36,432 KBtu	0.653 KBtu/SqFt	\$2,151.33		

9/24/2019 1:17:31PM Page 33 of 107

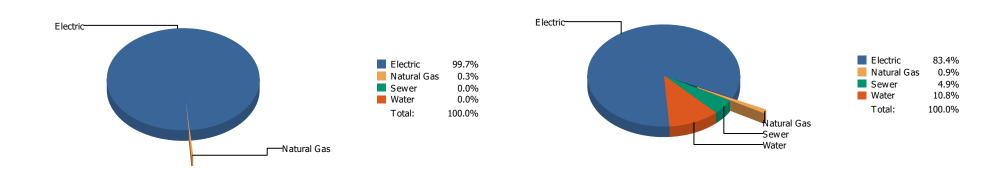




Commodity	Common Use	Energy Use	Energy Use / Area	Total Cost	Cost / Unit	Cost / Area
Place: [DRHORNEDOMIDDLE	SCHOOL_1] DR. HORNEDO MI	DDLE SCHOOL 058 [B	UILDING]			
Area: 184,871 SqFt						
Billing Period: Jul 2019						
ELECTRIC	57,400.00 kWh	195,849 KBtu	1.059 KBtu/SqFt	\$8,266.95	\$0.144 /kWh	\$0.045 /SqFt
NATURALGAS	105.00 CCF	10,815 KBtu	0.059 KBtu/SqFt	\$187.59	\$1.787 /CCF	\$0.001 /SqFt
SEWER	46.00 CCF			\$437.72	\$9.516 /CCF	\$0.002 /SqFt
WATER	859.00 CCF			\$4,755.42	\$5.536 /CCF	\$0.026 /SqFt
Totals:		206,664 KBtu	1.118 KBtu/SqFt	\$13,647.68		

9/24/2019 1:17:31PM Page 34 of 107

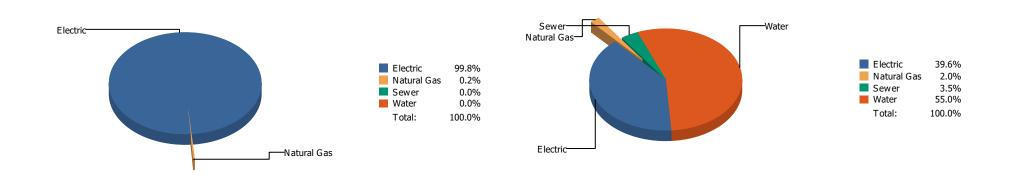




Commodity	Common Use	Energy Use	Energy Use / Area	Total Cost	Cost / Unit	Cost / Area
Place: [ED CENTER] ED CEN	ITER 919 [BUILDI	NG]				
Area: 220,243 SqFt						
Billing Period: Jul 2019						
ELECTRIC	230,454.00 kWh	786,309 KBtu	3.570 KBtu/SqFt	\$27,043.38	\$0.117 /kWh	\$0.122 /SqFt
NATURALGAS	24.00 CCF	2,472 KBtu	0.011 KBtu/SqFt	\$303.26	\$12.636 /CCF	\$0.001 /SqFt
SEWER	355.00 CCF			\$1,578.45	\$4.446 /CCF	\$0.007 /SqFt
WATER	843.00 CCF			\$3,496.98	\$4.148 /CCF	\$0.016 /SqFt
Totals:		788,781 KBtu	3.581 KBtu/SqFt	\$32,422.07		

9/24/2019 1:17:31PM Page 35 of 107

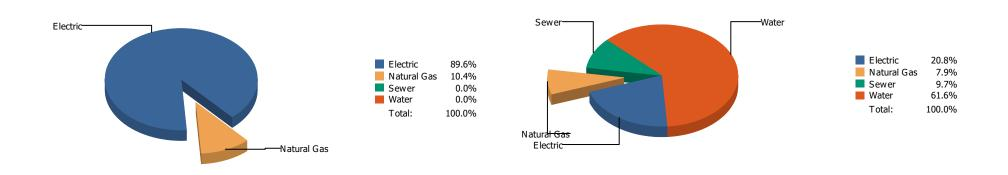




Commodity	Common Use	Energy Use	Energy Use / Area	Total Cost	Cost / Unit	Cost / Area
Place: [EL PASO] EL PASO H	HIGH 006 [BUILDING	1				
Area: 236,062 SqFt						
Billing Period: Jul 2019						
ELECTRIC	80,025.00 kWh	273,045 KBtu	1.157 KBtu/SqFt	\$11,956.29	\$0.149 /kWh	\$0.050 /SqFt
NATURALGAS	4.00 CCF	412 KBtu	0.002 KBtu/SqFt	\$589.50	\$147.375 /CCF	\$0.002 /SqFt
SEWER	191.00 CCF			\$1,059.82	\$5.549 /CCF	\$0.004 /SqFt
WATER	2,715.00 CCF			\$16,623.11	\$6.123 /CCF	\$0.070 /SqFt
Totals:		273,457 KBtu	1.158 KBtu/SqFt	\$30,228.72		

9/24/2019 1:17:31PM Page 36 of 107

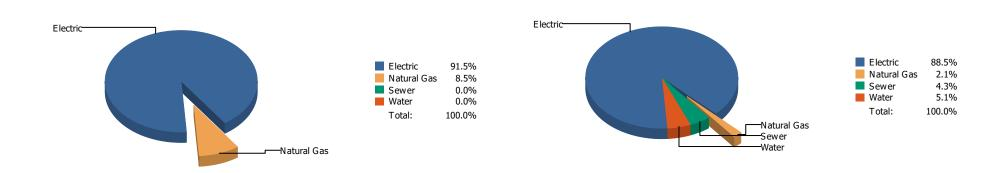




Commodity	Common Use	Energy Use	Energy Use / Area	Total Cost	Cost / Unit	Cost / Area
Place: [FANNIN] FANNIN	116 [BUILDING]					
Area: 73,291 SqFt						
Billing Period: Jul 2019						
ELECTRIC	11,642.00 kWh	39,723 KBtu	0.542 KBtu/SqFt	\$1,211.23	\$0.104 /kWh	\$0.016 /SqFt
NATURALGAS	45.00 CCF	4,635 KBtu	0.063 KBtu/SqFt	\$458.37	\$10.186 /CCF	\$0.006 /SqFt
SEWER	116.00 CCF			\$562.36	\$4.848 /CCF	\$0.008 /SqFt
WATER	1,130.00 CCF			\$3,578.19	\$3.167 /CCF	\$0.049 /SqFt
Totals:		44,358 KBtu	0.605 KBtu/SqFt	\$5,810.15		

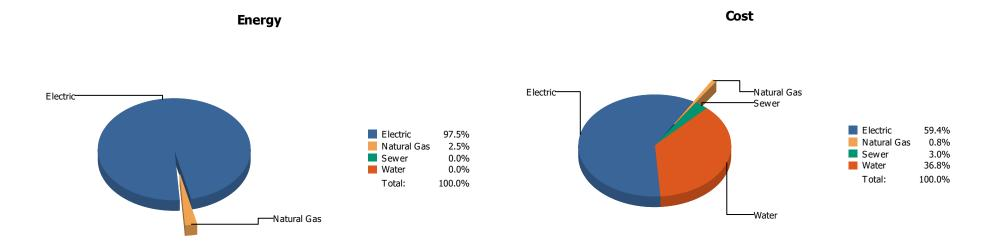
9/24/2019 1:17:31PM Page 37 of 107





Commodity	Common Use	Energy Use	Energy Use / Area	Total Cost	Cost / Unit	Cost / Area
Place: [FRANKLIN] FRAN	KLIN HIGH SCHOOL	010 [BUILDING]				
Area: 329,377 SqFt						
Billing Period: Jul 2019						
ELECTRIC	151,432.00 kWh	516,686 KBtu	1.569 KBtu/SqFt	\$19,965.79	\$0.132 /kWh	\$0.060 /SqFt
NATURALGAS	466.00 CCF	47,998 KBtu	0.146 KBtu/SqFt	\$474.22	\$1.018 /CCF	\$0.001 /SqFt
SEWER	309.00 CCF			\$979.50	\$3.170 /CCF	\$0.003 /SqFt
WATER	331.00 CCF			\$1,145.59	\$3.461 /CCF	\$0.003 /SqFt
Totals:		564,684 KBtu	1.714 KBtu/SqFt	\$22,565.10		

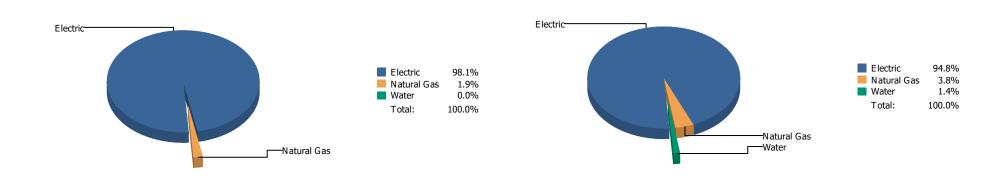
9/24/2019 1:17:31PM Page 38 of 107



Commodity	Common Use	Energy Use	Energy Use / Area	Total Cost	Cost / Unit	Cost / Area
Place: [FRANKLIN9THGRAD	DECENTER_2] FRANKLIN 9TH	GRADE CENTER 053 [BI	UILDING]			
Area: 193,158 SqFt						
Billing Period: Jul 2019						
ELECTRIC	88,000.00 kWh	300,256 KBtu	1.554 KBtu/SqFt	\$12,417.97	\$0.141 /kWh	\$0.064 /SqFt
NATURALGAS	75.00 CCF	7,725 KBtu	0.040 KBtu/SqFt	\$176.01	\$2.347 /CCF	\$0.001 /SqFt
SEWER	133.00 CCF			\$616.94	\$4.639 /CCF	\$0.003 /SqFt
WATER	3,623.00 CCF			\$7,699.28	\$2.125 /CCF	\$0.040 /SqFt
Totals:		307,981 KBtu	1.594 KBtu/SqFt	\$20,910.20		

9/24/2019 1:17:31PM Page 39 of 107

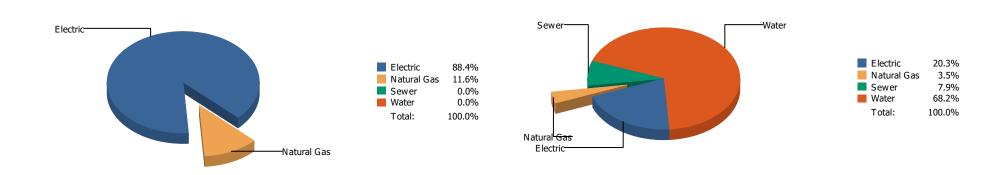




Commodity	Common Use	Energy Use	Energy Use / Area	Total Cost	Cost / Unit	Cost / Area
Place: [GAMBLE] JAMES GA	MBLE WAREHOUSE [BUILDING]					
Area: 53,241 SqFt						
Billing Period: Jul 2019						
ELECTRIC	29,400.00 kWh	100,313 KBtu	1.884 KBtu/SqFt	\$3,821.65	\$0.130 /kWh	\$0.072 /SqFt
NATURALGAS	19.00 CCF	1,957 KBtu	0.037 KBtu/SqFt	\$154.37	\$8.125 /CCF	\$0.003 /SqFt
WATER	0.00 CCF			\$56.66	\$0.000 /CCF	\$0.001 /SqFt
Totals:		102,270 KBtu	1.921 KBtu/SqFt	\$4,032.68		

9/24/2019 1:17:31PM Page 40 of 107

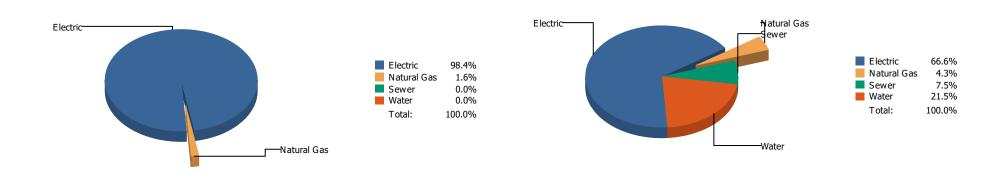




Commodity	Common Use	Energy Use	Energy Use / Area	Total Cost	Cost / Unit	Cost / Area
Place: [GREEN] GREEN EL	EMENTARY SCHOOL	162 [BUILDING]				
Area: 88,156 SqFt						
Billing Period: Jul 2019						
ELECTRIC	24,300.00 kWh	82,912 KBtu	0.941 KBtu/SqFt	\$1,924.97	\$0.079 /kWh	\$0.022 /SqFt
NATURALGAS	106.00 CCF	10,918 KBtu	0.124 KBtu/SqFt	\$335.11	\$3.161 /CCF	\$0.004 /SqFt
SEWER	149.00 CCF			\$750.63	\$5.038 /CCF	\$0.008 /SqFt
WATER	1,034.00 CCF			\$6,464.74	\$6.252 /CCF	\$0.073 /SqFt
Totals:		93,830 KBtu	1.064 KBtu/SqFt	\$9,475.45		

9/24/2019 1:17:31PM Page 41 of 107

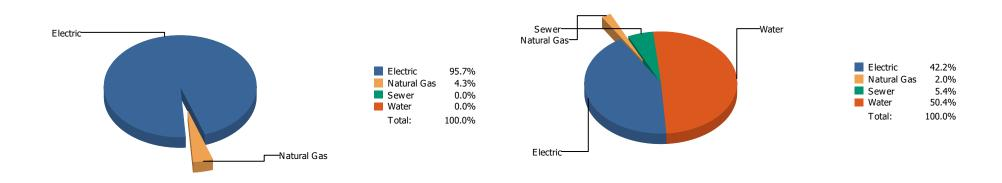




Commodity	Common Use	Energy Use	Energy Use / Area	Total Cost	Cost / Unit	Cost / Area
Place: [GUERRERO]	ROSA GUERRERO ELEMENTARY	163 [BUILDING]				
Area: 88,641 SqFt						
Billing Period: Jul 20:	19					
ELECTRIC	15,100.00 kWh	51,521 KBtu	0.581 KBtu/SqFt	\$4,572.11	\$0.303 /kWh	\$0.051 /SqFt
NATURALGAS	8.00 CCF	824 KBtu	0.009 KBtu/SqFt	\$297.14	\$37.143 /CCF	\$0.003 /SqFt
SEWER	94.00 CCF			\$517.04	\$5.500 /CCF	\$0.006 /SqFt
WATER	642.00 CCF			\$1,473.77	\$2.296 /CCF	\$0.017 /SqFt
Totals:		52,345 KBtu	0.591 KBtu/SqFt	\$6,860.06		


9/24/2019 1:17:31PM Page 42 of 107

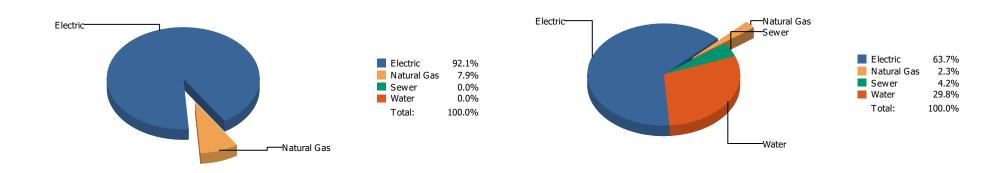




Commodity	Common Use	Energy Use	Energy Use / Area	Total Cost	Cost / Unit	Cost / Area
Place: [GUILLEN] GUILLEN	044 [BUILDING]					
Area: 223,773 SqFt						
Billing Period: Jul 2019						
ELECTRIC	57,744.00 kWh	197,023 KBtu	0.880 KBtu/SqFt	\$6,952.24	\$0.120 /kWh	\$0.031 /SqFt
NATURALGAS	85.00 CCF	8,755 KBtu	0.039 KBtu/SqFt	\$326.84	\$3.845 /CCF	\$0.001 /SqFt
SEWER	272.00 CCF			\$883.72	\$3.249 /CCF	\$0.004 /SqFt
WATER	1,868.00 CCF			\$8,301.66	\$4.444 /CCF	\$0.037 /SqFt
Totals:		205,778 KBtu	0.920 KBtu/SqFt	\$16,464.46		

9/24/2019 1:17:31PM Page 43 of 107

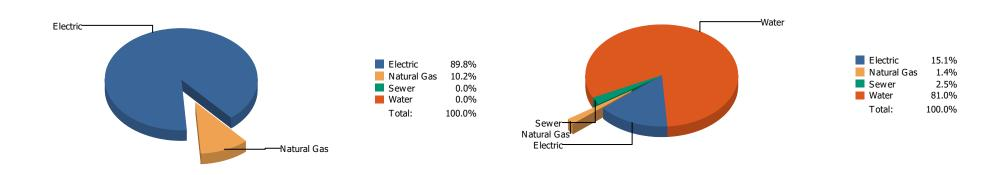




Commodity	Common Use	Energy Use	Energy Use / Area	Total Cost	Cost / Unit	Cost / Area
Place: [HART] HART	118 [BUILDING]					
Area: 63,357 SqFt						
Billing Period: Jul 2019						
ELECTRIC	38,160.00 kWh	130,202 KBtu	2.055 KBtu/SqFt	\$5,279.21	\$0.138 /kWh	\$0.083 /SqFt
NATURALGAS	109.00 CCF	11,227 KBtu	0.177 KBtu/SqFt	\$189.19	\$1.736 /CCF	\$0.003 /SqFt
SEWER	61.00 CCF			\$348.33	\$5.710 /CCF	\$0.005 /SqFt
WATER	404.00 CCF			\$2,473.10	\$6.122 /CCF	\$0.039 /SqFt
Totals:		141,429 KBtu	2.232 KBtu/SqFt	\$8,289.83		

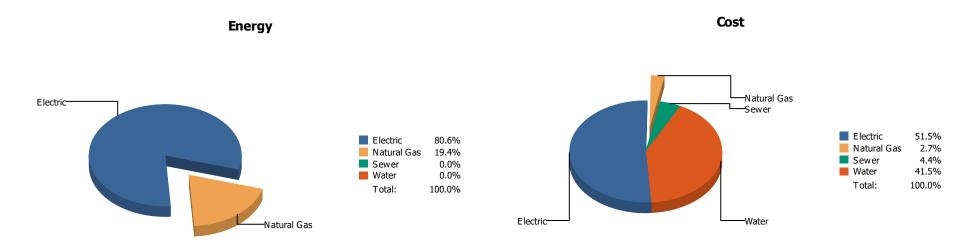
9/24/2019 1:17:31PM Page 44 of 107





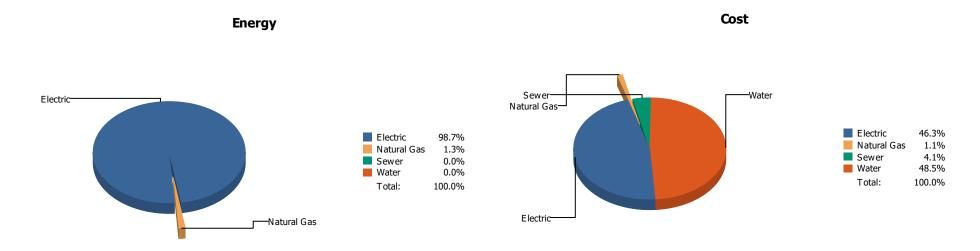
Commodity	Common Use	Energy Use	Energy Use / Area	Total Cost	Cost / Unit	Cost / Area
Place: [HAWKINS] HAWKIN	S 119 [BUILDING	1				
Area: 57,207 SqFt						
Billing Period: Jul 2019						
ELECTRIC	17,329.00 kWh	59,127 KBtu	1.034 KBtu/SqFt	\$1,853.16	\$0.107 /kWh	\$0.032 /SqFt
NATURALGAS	65.00 CCF	6,695 KBtu	0.117 KBtu/SqFt	\$172.14	\$2.648 /CCF	\$0.003 /SqFt
SEWER	50.00 CCF			\$304.46	\$6.089 /CCF	\$0.005 /SqFt
WATER	1,349.00 CCF			\$9,918.09	\$7.352 /CCF	\$0.173 /SqFt
Totals:		65,822 KBtu	1.151 KBtu/SqFt	\$12,247.85		

9/24/2019 1:17:31PM Page 45 of 107



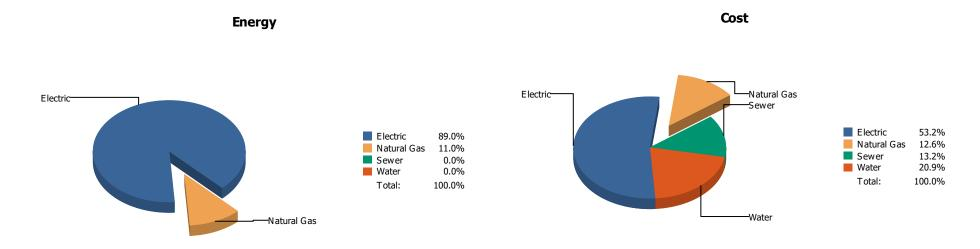
Commodity	Common Use	Energy Use	Energy Use / Area	Total Cost	Cost / Unit	Cost / Area
Place: [HENDERSO] HENDE	RSON 041 [BUILDIN	IG]				
Area: 145,254 SqFt						
Billing Period: Jul 2019						
ELECTRIC	33,324.00 kWh	113,701 KBtu	0.783 KBtu/SqFt	\$4,758.32	\$0.143 /kWh	\$0.033 /SqFt
NATURALGAS	265.00 CCF	27,295 KBtu	0.188 KBtu/SqFt	\$249.45	\$0.941 /CCF	\$0.002 /SqFt
SEWER	147.00 CCF			\$403.55	\$2.745 /CCF	\$0.003 /SqFt
WATER	1,117.00 CCF			\$3,836.96	\$3.435 /CCF	\$0.026 /SqFt
Totals:		140,996 KBtu	0.971 KBtu/SqFt	\$9,248.28		

9/24/2019 1:17:31PM Page 46 of 107



Commodity	Common Use	Energy Use	Energy Use / Area	Total Cost	Cost / Unit	Cost / Area
Discon EUEDDEDA 43 U	IFDDEDA ELEMENTADY	474 FRUIT BYNGI				
Place: [HERRERA_1] H	IERREKA ELEMENTAKY	174 [BUILDING]				
Area: 86,275 SqFt						
Billing Period: Jul 2019						
ELECTRIC	30,000.00 kWh	102,360 KBtu	1.186 KBtu/SqFt	\$6,292.03	\$0.210 /kWh	\$0.073 /SqFt
NATURALGAS	13.00 CCF	1,339 KBtu	0.016 KBtu/SqFt	\$152.01	\$11.693 /CCF	\$0.002 /SqFt
SEWER	104.00 CCF			\$557.20	\$5.358 /CCF	\$0.006 /SqFt
WATER	1,157.00 CCF			\$6,595.68	\$5.701 /CCF	\$0.076 /SqFt
Totals:		103,699 KBtu	1.202 KBtu/SqFt	\$13,596.92		

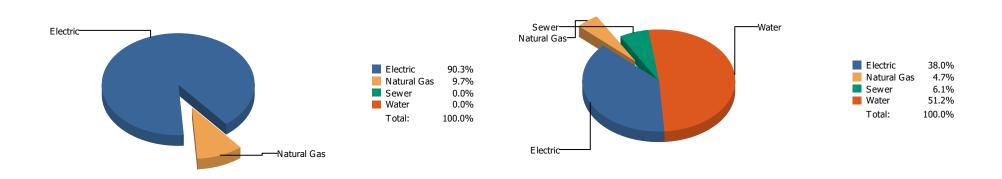
9/24/2019 1:17:31PM Page 47 of 107



Commodity	Common Use	Energy Use	Energy Use / Area	Total Cost	Cost / Unit	Cost / Area
Place: [HILLSIDE] HILLSIDE	E 121 [BUILDING]					
Area: 80,656 SqFt						
Billing Period: Jul 2019						
ELECTRIC	19,584.00 kWh	66,821 KBtu	0.828 KBtu/SqFt	\$1,985.05	\$0.101 /kWh	\$0.025 /SqFt
NATURALGAS	80.00 CCF	8,240 KBtu	0.102 KBtu/SqFt	\$471.90	\$5.899 /CCF	\$0.006 /SqFt
SEWER	83.00 CCF			\$494.38	\$5.956 /CCF	\$0.006 /SqFt
WATER	198.00 CCF			\$780.36	\$3.941 /CCF	\$0.010 /SqFt
Totals:		75,061 KBtu	0.931 KBtu/SqFt	\$3,731.69		

9/24/2019 1:17:31PM Page 48 of 107

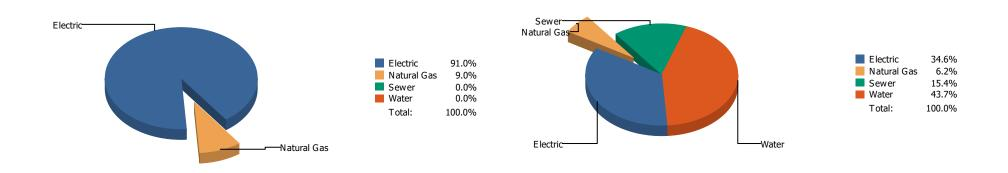




Commodity	Common Use	Energy Use	Energy Use / Area	Total Cost	Cost / Unit	Cost / Area
Place: [HOUSTON] HOUSTO	N 122 [BUILDING]					
Area: 84,178 SqFt						
Billing Period: Jul 2019						
ELECTRIC	20,400.00 kWh	69,605 KBtu	0.827 KBtu/SqFt	\$2,623.64	\$0.129 /kWh	\$0.031 /SqFt
NATURALGAS	73.00 CCF	7,519 KBtu	0.089 KBtu/SqFt	\$322.19	\$4.414 /CCF	\$0.004 /SqFt
SEWER	48.00 CCF			\$422.28	\$8.798 /CCF	\$0.005 /SqFt
WATER	877.00 CCF			\$3,538.95	\$4.035 /CCF	\$0.042 /SqFt
Totals:		77,124 KBtu	0.916 KBtu/SqFt	\$6,907.06		


9/24/2019 1:17:31PM Page 49 of 107

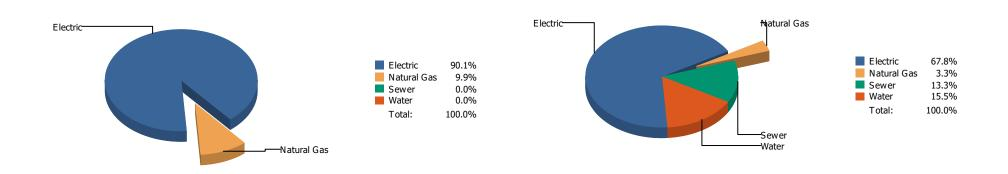




Commodity	Common Use	Energy Use	Energy Use / Area	Total Cost	Cost / Unit	Cost / Area
Place: [HIICHEV] HIICHEV	122 [BUILDING]					
Place: [HUGHEY] HUGHEY	123 [BUILDING]					
Area: 74,815 SqFt						
Billing Period: Jul 2019						
ELECTRIC	17,768.00 kWh	60,624 KBtu	0.810 KBtu/SqFt	\$2,569.40	\$0.145 /kWh	\$0.034 /SqFt
NATURALGAS	58.00 CCF	5,974 KBtu	0.080 KBtu/SqFt	\$463.55	\$7.992 /CCF	\$0.006 /SqFt
SEWER	350.00 CCF			\$1,145.13	\$3.272 /CCF	\$0.015 /SqFt
WATER	870.00 CCF			\$3,240.79	\$3.725 /CCF	\$0.043 /SqFt
Totals:		66,598 KBtu	0.890 KBtu/SqFt	\$7,418.87		

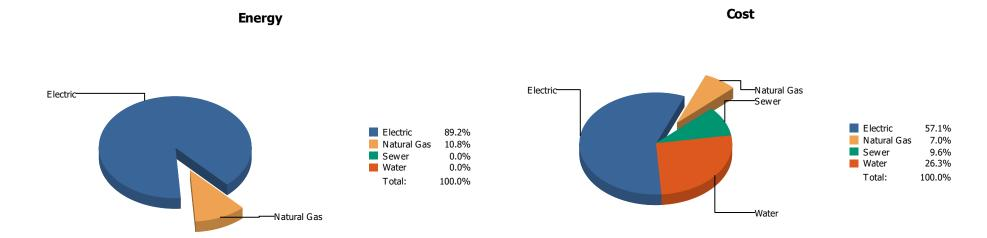
9/24/2019 1:17:31PM Page 50 of 107





Commodity	Common Use	Energy Use	Energy Use / Area	Total Cost	Cost / Unit	Cost / Area
Place: [IRVIN] IRVIN	008 [BUILDING]					
	009 [BOILDING]					
Area: 303,804 SqFt						
Billing Period: Jul 2019						
ELECTRIC	63,175.75 kWh	215,556 KBtu	0.710 KBtu/SqFt	\$7,767.79	\$0.123 /kWh	\$0.025 /SqFt
NATURALGAS	230.00 CCF	23,690 KBtu	0.078 KBtu/SqFt	\$382.91	\$1.665 /CCF	\$0.001 /SqFt
SEWER	633.00 CCF			\$1,526.65	\$2.412 /CCF	\$0.005 /SqFt
WATER	693.00 CCF			\$1,776.83	\$2.564 /CCF	\$0.006 /SqFt
Totals:		239,246 KBtu	0.788 KBtu/SqFt	\$11,454.18		

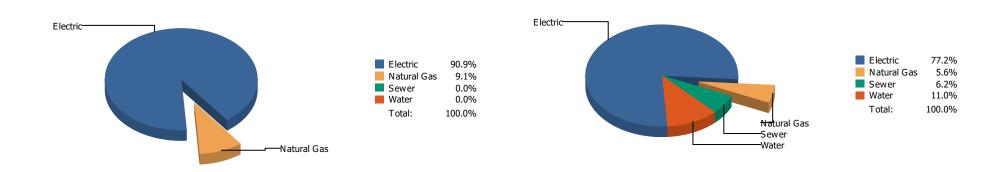
9/24/2019 1:17:31PM Page 51 of 107



Commodity	Common Use	Energy Use	Energy Use / Area	Total Cost	Cost / Unit	Cost / Area
Place: [JEFFERSN] JEFFERS	SON 009 [BUILDIN	IG]				
Area: 257,708 SqFt						
Billing Period: Jul 2019						
ELECTRIC	95,923.00 kWh	327,289 KBtu	1.270 KBtu/SqFt	\$10,817.60	\$0.113 /kWh	\$0.042 /SqFt
NATURALGAS	383.00 CCF	39,449 KBtu	0.153 KBtu/SqFt	\$1,324.00	\$3.457 /CCF	\$0.005 /SqFt
SEWER	612.00 CCF			\$1,818.34	\$2.971 /CCF	\$0.007 /SqFt
WATER	1,521.00 CCF			\$4,973.22	\$3.270 /CCF	\$0.019 /SqFt
Totals:		366,738 KBtu	1.423 KBtu/SqFt	\$18,933.16		

9/24/2019 1:17:31PM Page 52 of 107






Commodity	Common Use	Energy Use	Energy Use / Area	Total Cost	Cost / Unit	Cost / Area
Place: [JOHNSON] L.B. JOH	NSON 155 [BUILDIN	G]				
Area: 87,993 SqFt						
Billing Period: Jul 2019						
ELECTRIC	38,500.00 kWh	131,362 KBtu	1.493 KBtu/SqFt	\$4,764.48	\$0.124 /kWh	\$0.054 /SqFt
NATURALGAS	128.00 CCF	13,184 KBtu	0.150 KBtu/SqFt	\$343.46	\$2.683 /CCF	\$0.004 /SqFt
SEWER	77.00 CCF			\$381.29	\$4.952 /CCF	\$0.004 /SqFt
WATER	239.00 CCF			\$679.51	\$2.843 /CCF	\$0.008 /SqFt
Totals:		144,546 KBtu	1.643 KBtu/SqFt	\$6,168.74		

9/24/2019 1:17:31PM Page 53 of 107

-Water



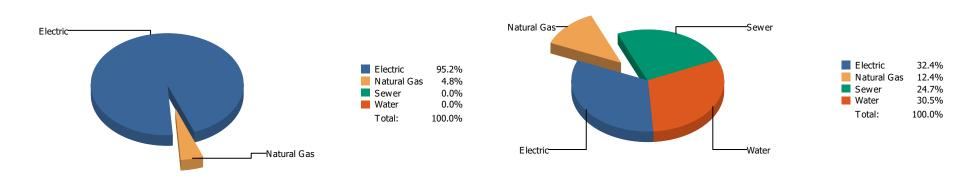
-Natural Gas

Electric-

Commodity	Common Use	Energy Use	Energy Use / Area	Total Cost	Cost / Unit	Cost / Area
Place: [KOHLBERG] KOHLB	ERG ELEMENTARY [BUILDING]					
Area: 99,884 SqFt						
Billing Period: Jul 2019						
ELECTRIC	12,260.00 kWh	41,831 KBtu	0.419 KBtu/SqFt	\$2,240.85	\$0.183 /kWh	\$0.022 /SqFt
NATURALGAS	45.00 CCF	4,635 KBtu	0.046 KBtu/SqFt	\$311.38	\$6.920 /CCF	\$0.003 /SqFt
SEWER	342.00 CCF			\$1,007.25	\$2.945 /CCF	\$0.010 /SqFt
WATER	820.00 CCF			\$2,885.80	\$3.519 /CCF	\$0.029 /SqFt
Totals:		46,466 KBtu	0.465 KBtu/SqFt	\$6,445.28		

9/24/2019 1:17:31PM Page 54 of 107






Commodity	Common Use	Energy Use	Energy Use / Area	Total Cost	Cost / Unit	Cost / Area
Place: [LAMAR] LAMAR	125 [BUILDING]					
Area: 76,252 SqFt						
Billing Period: Jul 2019						
ELECTRIC	10,200.00 kWh	34,802 KBtu	0.456 KBtu/SqFt	\$1,170.82	\$0.115 /kWh	\$0.015 /SqFt
NATURALGAS	17.00 CCF	1,751 KBtu	0.023 KBtu/SqFt	\$447.51	\$26.324 /CCF	\$0.006 /SqFt
SEWER	168.00 CCF			\$892.15	\$5.310 /CCF	\$0.012 /SqFt
WATER	266.00 CCF			\$1,099.53	\$4.134 /CCF	\$0.014 /SqFt
Totals:		36,553 KBtu	0.479 KBtu/SqFt	\$3,610.01		

9/24/2019 1:17:31PM Page 55 of 107

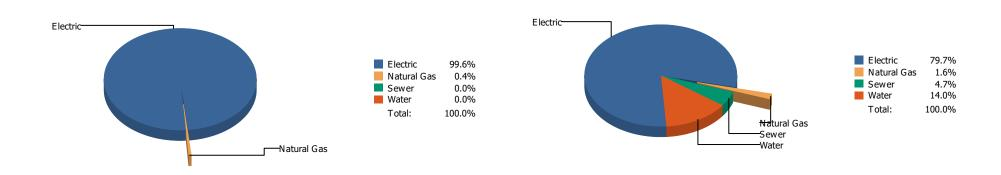




Commodity	Common Use	Energy Use	Energy Use / Area	Total Cost	Cost / Unit	Cost / Area
Place: [LEE] LEE	150 [BUILDING]					
Area: 78,368 SqFt						
Billing Period: Jul 2019						
ELECTRIC	9,910.00 kWh	33,813 KBtu	0.431 KBtu/SqFt	\$1,048.76	\$0.106 /kWh	\$0.013 /SqFt
NATURALGAS	0.00 CCF	0 KBtu	0.000 KBtu/SqFt	\$146.99	\$0.000 /CCF	\$0.002 /SqFt
SEWER	76.00 CCF			\$579.58	\$7.626 /CCF	\$0.007 /SqFt
WATER	165.00 CCF			\$1,157.86	\$7.017 /CCF	\$0.015 /SqFt
Totals:		33,813 KBtu	0.431 KBtu/SqFt	\$2,933.19		

9/24/2019 1:17:31PM Page 56 of 107






Commodity	Common Use	Energy Use	Energy Use / Area	Total Cost	Cost / Unit	Cost / Area
Place: [LINCOLN] LINCOLN	051 [BUILDING]					
Area: 163,678 SqFt						
Billing Period: Jul 2019						
ELECTRIC	60,192.00 kWh	205,375 KBtu	1.255 KBtu/SqFt	\$7,294.12	\$0.121 /kWh	\$0.044 /SqFt
NATURALGAS	9.00 CCF	927 KBtu	0.006 KBtu/SqFt	\$150.46	\$16.718 /CCF	\$0.001 /SqFt
SEWER	99.00 CCF			\$426.61	\$4.309 /CCF	\$0.003 /SqFt
WATER	314.00 CCF			\$1,283.99	\$4.089 /CCF	\$0.008 /SqFt
Totals:		206,302 KBtu	1.260 KBtu/SqFt	\$9,155.18		


9/24/2019 1:17:31PM Page 57 of 107

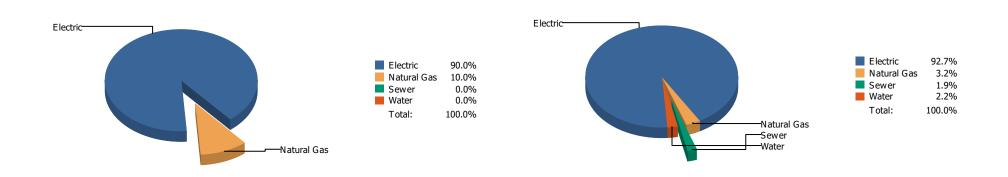




Commodity	Common Use	Energy Use	Energy Use / Area	Total Cost	Cost / Unit	Cost / Area		
Place: [LIVE MAT] LIVE MATERIAL CENTER 929 [BUILDING]								
Area: 2,483 SqFt								
Billing Period: Jul 2019								
ELECTRIC	425.00 kWh	1,450 KBtu	0.584 KBtu/SqFt	\$86.02	\$0.202 /kWh	\$0.035 /SqFt		
NATURALGAS	0.00 CCF	0 KBtu	0.000 KBtu/SqFt	\$293.98	\$0.000 /CCF	\$0.118 /SqFt		
SEWER	3.00 CCF			\$38.88	\$12.960 /CCF	\$0.016 /SqFt		
WATER	11.00 CCF			\$61.62	\$5.602 /CCF	\$0.025 /SqFt		
Totals:		1,450 KBtu	0.584 KBtu/SqFt	\$480.50				

9/24/2019 1:17:31PM Page 58 of 107

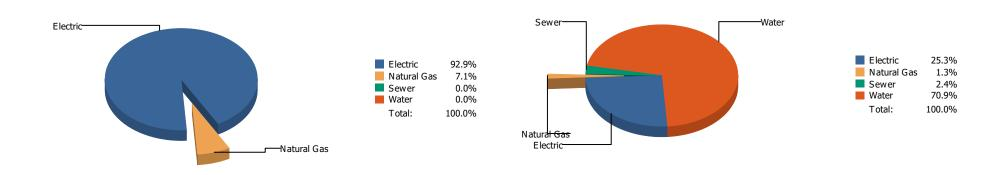




Commodity	Common Use	Energy Use	Energy Use / Area	Total Cost	Cost / Unit	Cost / Area
Place: [LOGAN] LOGAN	128 [BUILDING]					
Area: 72,248 SqFt						
Billing Period: Jul 2019						
ELECTRIC	42,600.00 kWh	145,351 KBtu	2.012 KBtu/SqFt	\$6,000.60	\$0.141 /kWh	\$0.083 /SqFt
NATURALGAS	157.00 CCF	16,171 KBtu	0.224 KBtu/SqFt	\$207.70	\$1.323 /CCF	\$0.003 /SqFt
SEWER	11.00 CCF			\$123.39	\$11.217 /CCF	\$0.002 /SqFt
WATER	13.00 CCF			\$141.45	\$10.881 /CCF	\$0.002 /SqFt
Totals:		161,522 KBtu	2.236 KBtu/SqFt	\$6,473.14		

9/24/2019 1:17:31PM Page 59 of 107

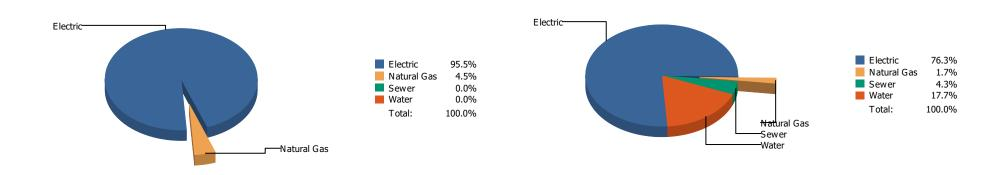




Commodity	Common Use	Energy Use	Energy Use / Area	Total Cost	Cost / Unit	Cost / Area
Place: [LUNDY_2] LUNDY	177 [BUII	LDING]				
Area: 112,731 SqFt						
Billing Period: Jul 2019						
ELECTRIC	25,400.00 kWh	86,665 KBtu	0.769 KBtu/SqFt	\$6,196.54	\$0.244 /kWh	\$0.055 /SqFt
NATURALGAS	64.00 CCF	6,592 KBtu	0.058 KBtu/SqFt	\$318.68	\$4.979 /CCF	\$0.003 /SqFt
SEWER	124.00 CCF			\$598.40	\$4.826 /CCF	\$0.005 /SqFt
WATER	3,186.00 CCF			\$17,348.18	\$5.445 /CCF	\$0.154 /SqFt
Totals:		93,257 KBtu	0.827 KBtu/SqFt	\$24,461.80		

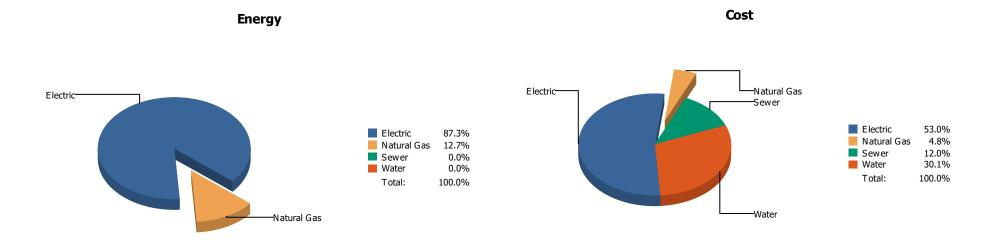
9/24/2019 1:17:31PM Page 60 of 107





Commodity	Common Use	Energy Use	Energy Use / Area	Total Cost	Cost / Unit	Cost / Area
Place: [MAC] MACARTHUR	129 [BUILDING]					
Area: 143,341 SqFt						
Billing Period: Jul 2019						
ELECTRIC	65,840.00 kWh	224,646 KBtu	1.567 KBtu/SqFt	\$8,609.98	\$0.131 /kWh	\$0.060 /SqFt
NATURALGAS	103.00 CCF	10,609 KBtu	0.074 KBtu/SqFt	\$186.81	\$1.814 /CCF	\$0.001 /SqFt
SEWER	130.00 CCF			\$490.47	\$3.773 /CCF	\$0.003 /SqFt
WATER	363.00 CCF			\$1,994.21	\$5.494 /CCF	\$0.014 /SqFt
Totals:		235,255 KBtu	1.641 KBtu/SqFt	\$11,281.47		

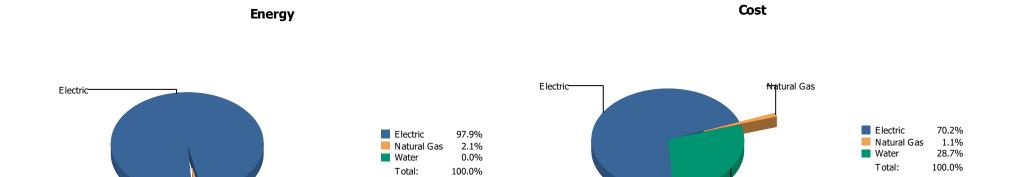
9/24/2019 1:17:31PM Page 61 of 107



Commodity	Common Use	Energy Use	Energy Use / Area	Total Cost	Cost / Unit	Cost / Area
Place: [MAGOFFIN] MAGO	OFFIN 047 [BUIL	DING]				
Area: 76,378 SqFt						
Billing Period: Jul 2019						
ELECTRIC	9,504.00 kWh	32,428 KBtu	0.425 KBtu/SqFt	\$1,806.21	\$0.190 /kWh	\$0.024 /SqFt
NATURALGAS	46.00 CCF	4,738 KBtu	0.062 KBtu/SqFt	\$164.90	\$3.585 /CCF	\$0.002 /SqFt
SEWER	32.00 CCF			\$408.88	\$12.778 /CCF	\$0.005 /SqFt
WATER	145.00 CCF			\$1,025.94	\$7.075 /CCF	\$0.013 /SqFt
Totals:		37,166 KBtu	0.487 KBtu/SqFt	\$3,405.93		

9/24/2019 1:17:31PM Page 62 of 107

-Water

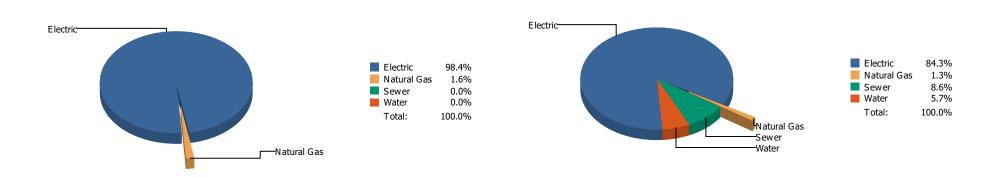


─Natural Gas

Commodity	Common Use	Energy Use	Energy Use / Area	Total Cost	Cost / Unit	Cost / Area
Place: [MAGOFFINNEWN	MIDDLESCHOOL] MAGOFFIN NE	W MIDDLE SCHOOL [BUIL	LDING]			
Area: 116,136 SqFt						
Billing Period: Jul 2019						
ELECTRIC	81,400.00 kWh	277,737 KBtu	2.391 KBtu/SqFt	\$11,291.33	\$0.139 /kWh	\$0.097 /SqFt
NATURALGAS	59.00 CCF	6,077 KBtu	0.052 KBtu/SqFt	\$169.81	\$2.878 /CCF	\$0.001 /SqFt
WATER	797.00 CCF			\$4,613.56	\$5.789 /CCF	\$0.040 /SqFt
Totals:		283,814 KBtu	2.444 KBtu/SqFt	\$16,074.70		

9/24/2019 1:17:31PM Page 63 of 107

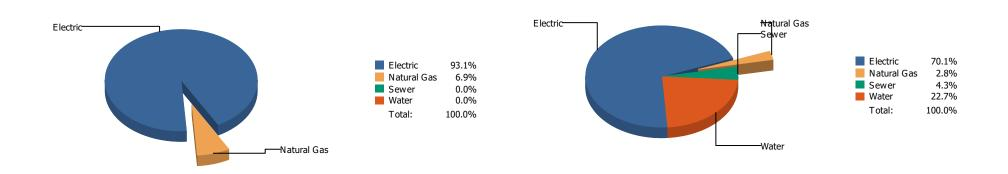




Commodity	Common Use	Energy Use	Energy Use / Area	Total Cost	Cost / Unit	Cost / Area
Place: [MAXINE] MAXINE	SILVA HEALTH MAGNET 011	[BUILDING]				
Area: 80,909 SqFt						
Billing Period: Jul 2019						
ELECTRIC	90,600.00 kWh	309,127 KBtu	3.821 KBtu/SqFt	\$10,673.83	\$0.118 /kWh	\$0.132 /SqFt
NATURALGAS	50.00 CCF	5,150 KBtu	0.064 KBtu/SqFt	\$166.32	\$3.326 /CCF	\$0.002 /SqFt
SEWER	423.00 CCF			\$1,094.05	\$2.586 /CCF	\$0.014 /SqFt
WATER	207.00 CCF			\$722.19	\$3.489 /CCF	\$0.009 /SqFt
Totals:		314,277 KBtu	3.884 KBtu/SqFt	\$12,656.39		

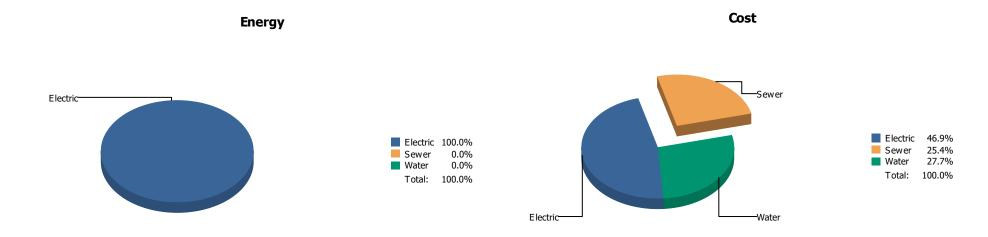
9/24/2019 1:17:31PM Page 64 of 107





Commodity	Common Use	Energy Use	Energy Use / Area	Total Cost	Cost / Unit	Cost / Area
Place: [MESITA] MESITA	130 [BUILDING]					
Area: 100,583 SqFt						
Billing Period: Jul 2019						
ELECTRIC	61,560.00 kWh	210,043 KBtu	2.088 KBtu/SqFt	\$8,884.21	\$0.144 /kWh	\$0.088 /SqFt
NATURALGAS	150.00 CCF	15,450 KBtu	0.154 KBtu/SqFt	\$351.98	\$2.347 /CCF	\$0.003 /SqFt
SEWER	100.00 CCF			\$548.96	\$5.490 /CCF	\$0.005 /SqFt
WATER	472.00 CCF			\$2,880.17	\$6.102 /CCF	\$0.029 /SqFt
Totals:		225,493 KBtu	2.242 KBtu/SqFt	\$12,665.32		

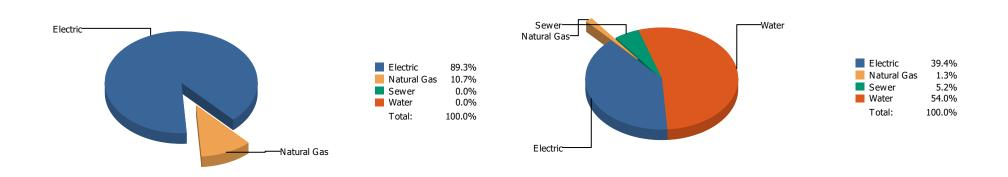
9/24/2019 1:17:31PM Page 65 of 107



Commodity	Common Use	Energy Use	Energy Use / Area	Total Cost	Cost / Unit	Cost / Area
Place: [MILAM] MILAM	131 [BUILDING]					
	131 [BOILDING]					
Area: 63,641 SqFt						
Billing Period: Jul 2019						
ELECTRIC	4,560.00 kWh	15,559 KBtu	0.244 KBtu/SqFt	\$682.60	\$0.150 /kWh	\$0.011 /SqFt
SEWER	71.00 CCF			\$368.93	\$5.196 /CCF	\$0.006 /SqFt
WATER	80.00 CCF			\$403.71	\$5.046 /CCF	\$0.006 /SqFt
Totals:		15,559 KBtu	0.244 KBtu/SqFt	\$1,455.24		

9/24/2019 1:17:31PM Page 66 of 107

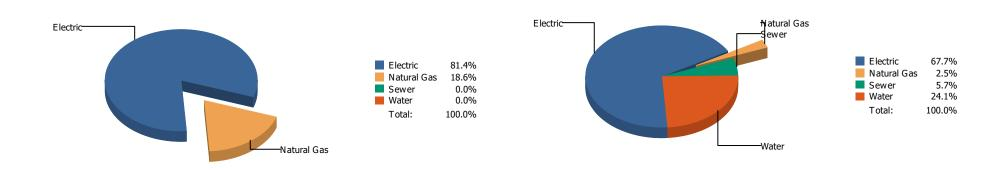




Commodity	Common Use	Energy Use	Energy Use / Area	Total Cost	Cost / Unit	Cost / Area
Place: [MOREHEAD] MORE	HEAD 046 [BUILDI	NG]				
Area: 119,353 SqFt						
Billing Period: Jul 2019						
ELECTRIC	59,780.00 kWh	203,969 KBtu	1.709 KBtu/SqFt	\$7,147.98	\$0.120 /kWh	\$0.060 /SqFt
NATURALGAS	238.00 CCF	24,514 KBtu	0.205 KBtu/SqFt	\$239.04	\$1.004 /CCF	\$0.002 /SqFt
SEWER	295.00 CCF			\$950.66	\$3.223 /CCF	\$0.008 /SqFt
WATER	2,691.00 CCF			\$9,788.38	\$3.637 /CCF	\$0.082 /SqFt
Totals:		228,483 KBtu	1.914 KBtu/SqFt	\$18,126.06		

9/24/2019 1:17:31PM Page 67 of 107

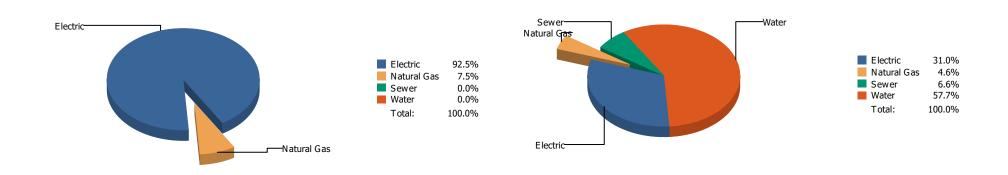




Commodity	Common Use	Energy Use	Energy Use / Area	Total Cost	Cost / Unit	Cost / Area
Place: [MOYE_2] HR MOYE	[BUILDING]					
Area: 93,197 SqFt						
Billing Period: Jul 2019						
ELECTRIC	21,840.00 kWh	74,518 KBtu	0.800 KBtu/SqFt	\$5,664.61	\$0.259 /kWh	\$0.061 /SqFt
NATURALGAS	165.00 CCF	16,995 KBtu	0.182 KBtu/SqFt	\$210.80	\$1.278 /CCF	\$0.002 /SqFt
SEWER	65.00 CCF			\$476.86	\$7.336 /CCF	\$0.005 /SqFt
WATER	204.00 CCF			\$2,015.43	\$9.880 /CCF	\$0.022 /SqFt
Totals:		91,513 KBtu	0.982 KBtu/SqFt	\$8,367.70		

9/24/2019 1:17:31PM Page 68 of 107

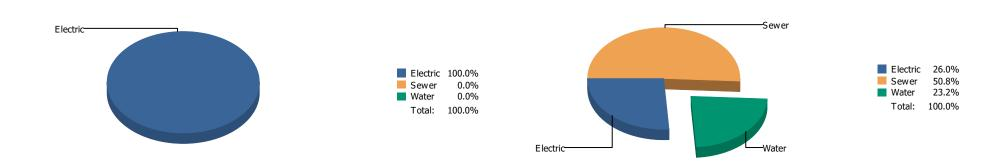




Commodity	Common Use	Energy Use	Energy Use / Area	Total Cost	Cost / Unit	Cost / Area
Place: [MULTI-MEDIA CENTE	R] MULTI-MEDIA CENTER [[BUILDING]				
Area: 27,633 SqFt						
Billing Period: Jul 2019						
ELECTRIC	8,591.00 kWh	29,312 KBtu	1.061 KBtu/SqFt	\$1,044.73	\$0.122 /kWh	\$0.038 /SqFt
NATURALGAS	23.00 CCF	2,369 KBtu	0.086 KBtu/SqFt	\$155.88	\$6.777 /CCF	\$0.006 /SqFt
SEWER	59.00 CCF			\$222.27	\$3.767 /CCF	\$0.008 /SqFt
WATER	330.00 CCF			\$1,944.53	\$5.893 /CCF	\$0.070 /SqFt
Totals:		31,681 KBtu	1.147 KBtu/SqFt	\$3,367.41		

9/24/2019 1:17:31PM Page 69 of 107

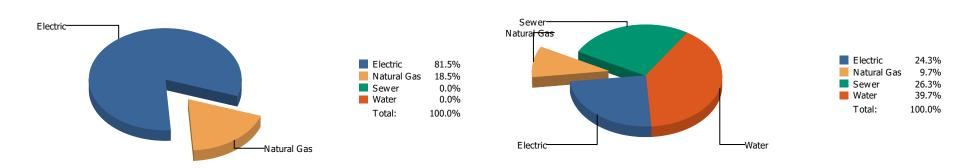




Commodity	Common Use	Energy Use	Energy Use / Area	Total Cost	Cost / Unit	Cost / Area
Place: [NE AREA OFFICES	N.E. AREA OFFICES	882 [BUILDING]				
Area: 7,328 SqFt						
Billing Period: Jul 2019						
ELECTRIC	120.00 kWh	409 KBtu	0.056 KBtu/SqFt	\$33.43	\$0.279 /kWh	\$0.005 /SqFt
SEWER	0.00 CCF			\$65.40	\$0.000 /CCF	\$0.009 /SqFt
WATER	0.00 CCF			\$29.80	\$0.000 /CCF	\$0.004 /SqFt
Totals:		409 KBtu	0.056 KBtu/SqFt	\$128.63		

9/24/2019 1:17:31PM Page 70 of 107

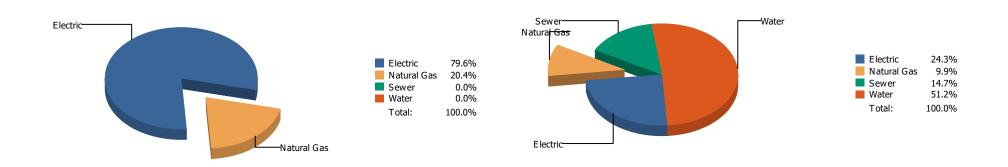




Commodity	Common Use	Energy Use	Energy Use / Area	Total Cost	Cost / Unit	Cost / Area
Place: [NE TRANSPORTATIO	N] N.E. TRANSPORTATION	826 [BUILDING]				
Area: 5,995 SqFt						
Billing Period: Jul 2019						
ELECTRIC	4,252.00 kWh	14,508 KBtu	2.420 KBtu/SqFt	\$399.56	\$0.094 /kWh	\$0.067 /SqFt
NATURALGAS	32.00 CCF	3,296 KBtu	0.550 KBtu/SqFt	\$159.36	\$4.980 /CCF	\$0.027 /SqFt
SEWER	44.00 CCF			\$433.60	\$9.855 /CCF	\$0.072 /SqFt
WATER	137.00 CCF			\$654.37	\$4.776 /CCF	\$0.109 /SqFt
Totals:		17,804 KBtu	2.970 KBtu/SqFt	\$1,646.89		

9/24/2019 1:17:31PM Page 71 of 107

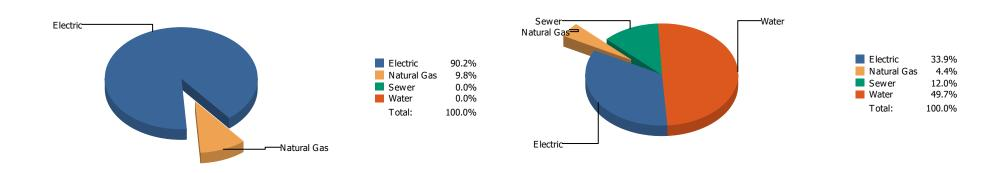




Commodity	Common Use	Energy Use	Energy Use / Area	Total Cost	Cost / Unit	Cost / Area
Place: [NEWMAN] NEWMAN	I ELEMENTARY	133 [BUILDING]				
Area: 73,291 SqFt						
Billing Period: Jul 2019						
ELECTRIC	7,551.00 kWh	25,764 KBtu	0.352 KBtu/SqFt	\$1,143.70	\$0.151 /kWh	\$0.015 /SqFt
NATURALGAS	64.00 CCF	6,592 KBtu	0.090 KBtu/SqFt	\$465.71	\$7.277 /CCF	\$0.006 /SqFt
SEWER	248.00 CCF			\$691.67	\$2.789 /CCF	\$0.009 /SqFt
WATER	653.00 CCF			\$2,412.05	\$3.694 /CCF	\$0.033 /SqFt
Totals:		32,356 KBtu	0.441 KBtu/SqFt	\$4,713.13		

9/24/2019 1:17:31PM Page 72 of 107

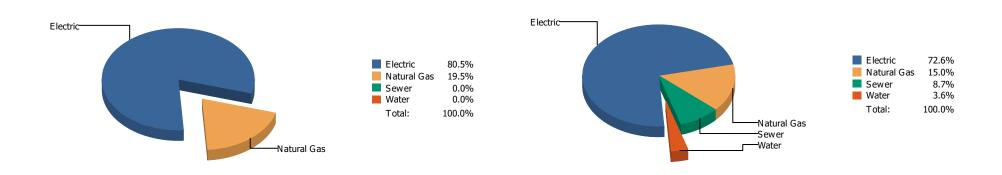




Commodity	Common Use	Energy Use	Energy Use / Area	Total Cost	Cost / Unit	Cost / Area
Place: [NIXON] L.A. NIXON	161 [BUILDING]					
Area: 76,873 SqFt						
Billing Period: Jul 2019						
ELECTRIC	17,960.00 kWh	61,280 KBtu	0.797 KBtu/SqFt	\$2,454.30	\$0.137 /kWh	\$0.032 /SqFt
NATURALGAS	65.00 CCF	6,695 KBtu	0.087 KBtu/SqFt	\$319.13	\$4.910 /CCF	\$0.004 /SqFt
SEWER	226.00 CCF			\$869.02	\$3.845 /CCF	\$0.011 /SqFt
WATER	750.00 CCF			\$3,602.72	\$4.804 /CCF	\$0.047 /SqFt
Totals:		67,975 KBtu	0.884 KBtu/SqFt	\$7,245.17		

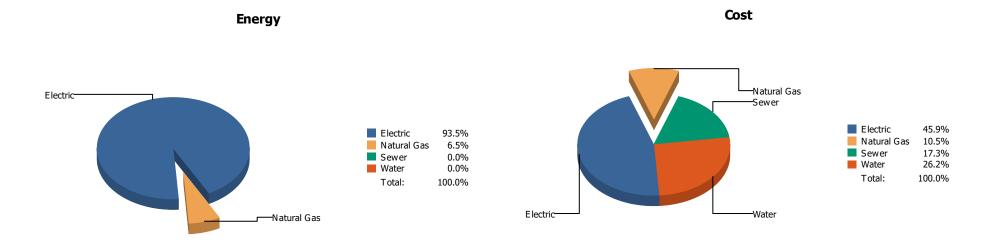
9/24/2019 1:17:31PM Page 73 of 107





Commodity	Common Use	Energy Use	Energy Use / Area	Total Cost	Cost / Unit	Cost / Area
Place: [OCC. CTR] OCCUPAT	TIONAL CTR. [BUILDING]					
Area: 11,845 SqFt						
Billing Period: Jul 2019						
ELECTRIC	5,100.00 kWh	17,401 KBtu	1.469 KBtu/SqFt	\$786.46	\$0.154 /kWh	\$0.066 /SqFt
NATURALGAS	41.00 CCF	4,223 KBtu	0.357 KBtu/SqFt	\$162.83	\$3.971 /CCF	\$0.014 /SqFt
SEWER	7.00 CCF			\$94.48	\$13.497 /CCF	\$0.008 /SqFt
WATER	1.00 CCF			\$39.13	\$39.130 /CCF	\$0.003 /SqFt
Totals:		21,624 KBtu	1.826 KBtu/SqFt	\$1,082.90		

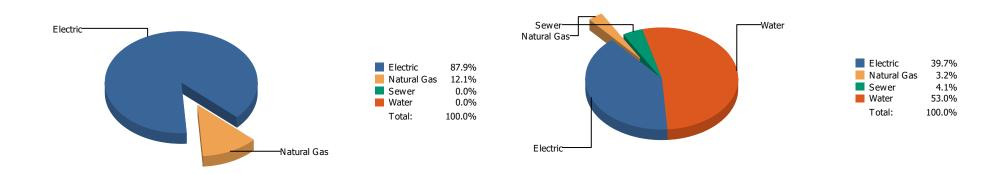
9/24/2019 1:17:31PM Page 74 of 107



Commodity	Common Use	Energy Use	Energy Use / Area	Total Cost	Cost / Unit	Cost / Area
Place: [PARK] PARK	134 [BUILDING]					
Area: 63,609 SqFt						
Billing Period: Jul 2019						
ELECTRIC	6,907.00 kWh	23,567 KBtu	0.370 KBtu/SqFt	\$1,314.95	\$0.190 /kWh	\$0.021 /SqFt
NATURALGAS	16.00 CCF	1,648 KBtu	0.026 KBtu/SqFt	\$300.34	\$18.771 /CCF	\$0.005 /SqFt
SEWER	104.00 CCF			\$495.76	\$4.767 /CCF	\$0.008 /SqFt
WATER	189.00 CCF			\$750.80	\$3.972 /CCF	\$0.012 /SqFt
Totals:		25,215 KBtu	0.396 KBtu/SqFt	\$2,861.85		

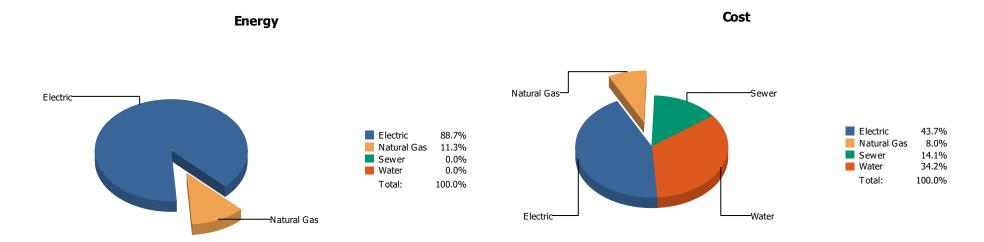
9/24/2019 1:17:31PM Page 75 of 107





Commodity	Common Use	Energy Use	Energy Use / Area	Total Cost	Cost / Unit	Cost / Area
Place: [PAUL MORENO_1]	PAUL MORENO	167 [BUILDING]				
Area: 87,824 SqFt						
Billing Period: Jul 2019						
ELECTRIC	37,800.00 kWh	128,974 KBtu	1.469 KBtu/SqFt	\$4,521.54	\$0.120 /kWh	\$0.051 /SqFt
NATURALGAS	172.00 CCF	17,716 KBtu	0.202 KBtu/SqFt	\$360.49	\$2.096 /CCF	\$0.004 /SqFt
SEWER	82.00 CCF			\$471.65	\$5.752 /CCF	\$0.005 /SqFt
WATER	846.00 CCF			\$6,041.16	\$7.141 /CCF	\$0.068 /SqFt
Totals:		146,690 KBtu	1.670 KBtu/SqFt	\$11,394.84		

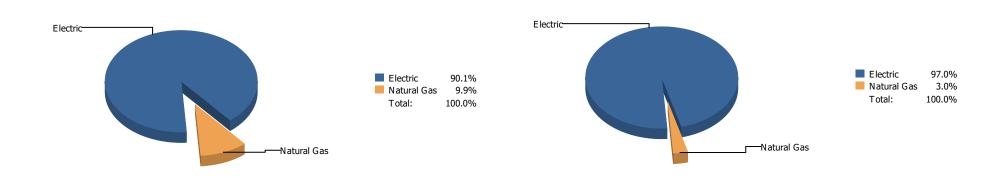
9/24/2019 1:17:31PM Page 76 of 107



Commodity	Common Use	Energy Use	Energy Use / Area	Total Cost	Cost / Unit	Cost / Area
Place: [POLK] POLK	159 [BUILDING]					
Area: 67,321 SqFt						
Billing Period: Jul 2019						
ELECTRIC	11,800.00 kWh	40,262 KBtu	0.598 KBtu/SqFt	\$1,710.40	\$0.145 /kWh	\$0.025 /SqFt
NATURALGAS	50.00 CCF	5,150 KBtu	0.076 KBtu/SqFt	\$313.31	\$6.266 /CCF	\$0.005 /SqFt
SEWER	160.00 CCF			\$552.27	\$3.452 /CCF	\$0.008 /SqFt
WATER	364.00 CCF			\$1,337.66	\$3.675 /CCF	\$0.020 /SqFt
Totals:		45,412 KBtu	0.675 KBtu/SqFt	\$3,913.64		

9/24/2019 1:17:31PM Page 77 of 107

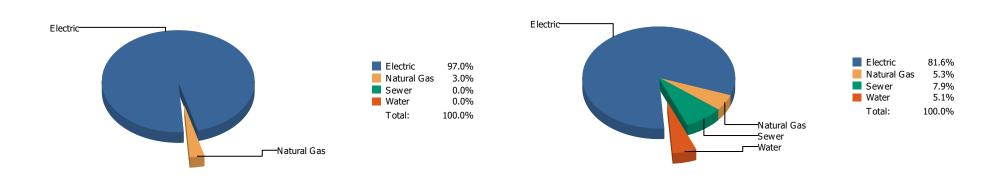




Commodity	Common Use	Energy Use	Energy Use / Area	Total Cost	Cost / Unit	Cost / Area
Place: [POWELL_2] POWEL	L	175 [BUILDING]				
Area: 79,770 SqFt						
Billing Period: Jul 2019						
ELECTRIC	32,880.00 kWh	112,187 KBtu	1.406 KBtu/SqFt	\$6,216.34	\$0.189 /kWh	\$0.078 /SqFt
NATURALGAS	120.00 CCF	12,360 KBtu	0.155 KBtu/SqFt	\$193.38	\$1.612 /CCF	\$0.002 /SqFt
Totals:		124,547 KBtu	1.561 KBtu/SqFt	\$6,409.72		

9/24/2019 1:17:31PM Page 78 of 107

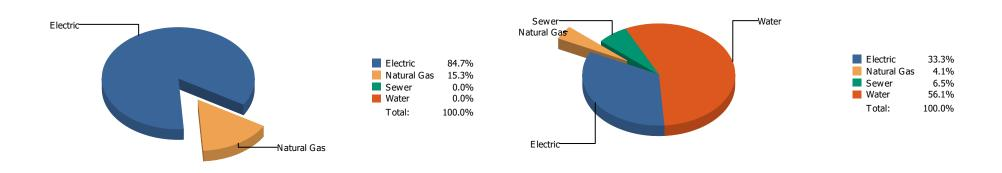




Commodity	Common Use	Energy Use	Energy Use / Area	Total Cost	Cost / Unit	Cost / Area
Place: [PROFESSIONAL DEV]	EPISD PROF DEVELOPMENT C	ENTER931 [BUILDING	5]			
Area: 18,400 SqFt						
Billing Period: Jul 2019						
ELECTRIC	16,440.00 kWh	56,093 KBtu	3.049 KBtu/SqFt	\$2,345.69	\$0.143 /kWh	\$0.127 /SqFt
NATURALGAS	17.00 CCF	1,751 KBtu	0.095 KBtu/SqFt	\$153.53	\$9.031 /CCF	\$0.008 /SqFt
SEWER	72.00 CCF			\$228.38	\$3.172 /CCF	\$0.012 /SqFt
WATER	17.00 CCF			\$147.23	\$8.661 /CCF	\$0.008 /SqFt
Totals:		57,844 KBtu	3.144 KBtu/SqFt	\$2,874.83		

9/24/2019 1:17:31PM Page 79 of 107

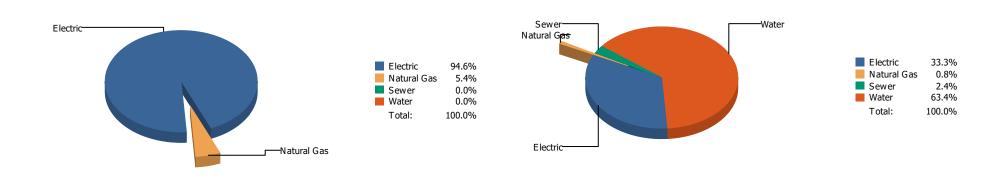




Commodity	Common Use	Energy Use	Energy Use / Area	Total Cost	Cost / Unit	Cost / Area
Place: [PUTNAM] PUTNAM	135 [BUILDING]					
Area: 61,978 SqFt						
Billing Period: Jul 2019						
ELECTRIC	19,076.00 kWh	65,087 KBtu	1.050 KBtu/SqFt	\$2,743.38	\$0.144 /kWh	\$0.044 /SqFt
NATURALGAS	114.00 CCF	11,742 KBtu	0.189 KBtu/SqFt	\$338.05	\$2.965 /CCF	\$0.005 /SqFt
SEWER	152.00 CCF			\$531.53	\$3.497 /CCF	\$0.008 /SqFt
WATER	818.00 CCF			\$4,620.30	\$5.648 /CCF	\$0.074 /SqFt
Totals:		76,829 KBtu	1.240 KBtu/SqFt	\$8,233.26		

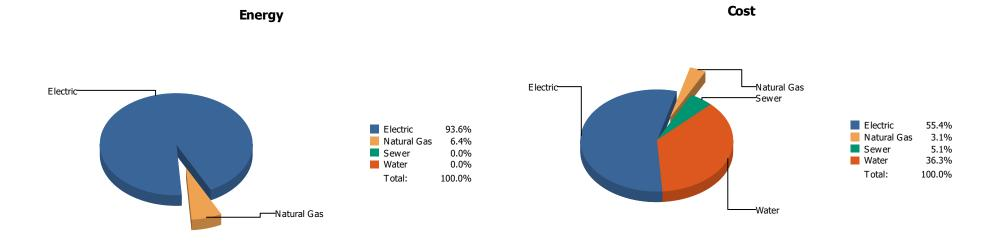
9/24/2019 1:17:31PM Page 80 of 107





Commodity	Common Use	Energy Use	Energy Use / Area	Total Cost	Cost / Unit	Cost / Area
Place: [RICHARDS] RICHAR	RDSON [BUILDING]					
Area: 115,872 SqFt						
Billing Period: Jul 2019						
ELECTRIC	48,600.00 kWh	165,823 KBtu	1.431 KBtu/SqFt	\$7,179.23	\$0.148 /kWh	\$0.062 /SqFt
NATURALGAS	92.00 CCF	9,476 KBtu	0.082 KBtu/SqFt	\$182.56	\$1.984 /CCF	\$0.002 /SqFt
SEWER	140.00 CCF			\$511.07	\$3.651 /CCF	\$0.004 /SqFt
WATER	1,902.00 CCF			\$13,662.54	\$7.183 /CCF	\$0.118 /SqFt
Totals:		175,299 KBtu	1.513 KBtu/SqFt	\$21,535.40		

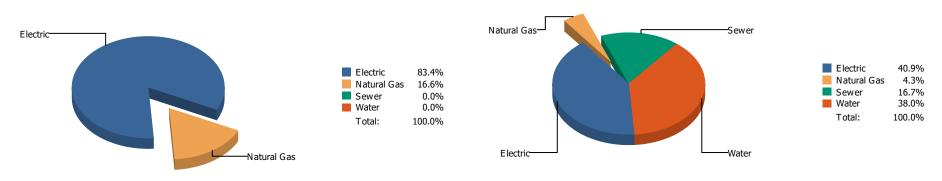
9/24/2019 1:17:31PM Page 81 of 107



Commodity	Common Use	Energy Use	Energy Use / Area	Total Cost	Cost / Unit	Cost / Area
Place: [RIVERA] RIVERA	156 [BUILDING]					
Area: 77,562 SqFt						
Billing Period: Jul 2019						
ELECTRIC	17,760.00 kWh	60,597 KBtu	0.781 KBtu/SqFt	\$5,444.17	\$0.307 /kWh	\$0.070 /SqFt
NATURALGAS	40.00 CCF	4,120 KBtu	0.053 KBtu/SqFt	\$309.44	\$7.736 /CCF	\$0.004 /SqFt
SEWER	87.00 CCF			\$502.62	\$5.777 /CCF	\$0.006 /SqFt
WATER	649.00 CCF			\$3,567.77	\$5.497 /CCF	\$0.046 /SqFt
Totals:		64,717 KBtu	0.834 KBtu/SqFt	\$9,824.00		

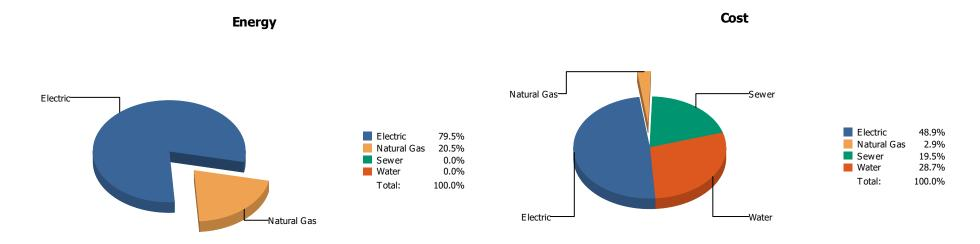
9/24/2019 1:17:31PM Page 82 of 107





Commodity	Common Use	Energy Use	Energy Use / Area	Total Cost	Cost / Unit	Cost / Area
Place: [ROBERTS] ROBERTS	136 [BUILDING]					
Area: 81,457 SqFt						
Billing Period: Jul 2019						
ELECTRIC	14,580.00 kWh	49,747 KBtu	0.611 KBtu/SqFt	\$1,740.01	\$0.119 /kWh	\$0.021 /SqFt
NATURALGAS	96.00 CCF	9,888 KBtu	0.121 KBtu/SqFt	\$184.10	\$1.918 /CCF	\$0.002 /SqFt
SEWER	236.00 CCF			\$708.83	\$3.004 /CCF	\$0.009 /SqFt
WATER	486.00 CCF			\$1,617.15	\$3.327 /CCF	\$0.020 /SqFt
Totals:		59,635 KBtu	0.732 KBtu/SqFt	\$4,250.09		

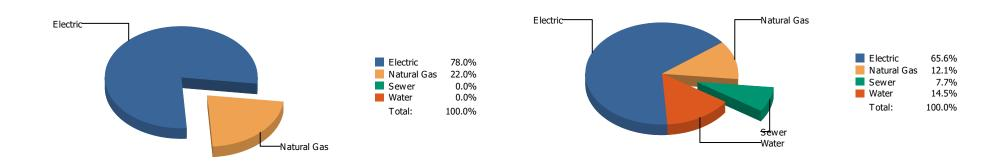
9/24/2019 1:17:31PM Page 83 of 107



Commodity	Common Use	Energy Use	Energy Use / Area	Total Cost	Cost / Unit	Cost / Area
Place: [ROSS] ROSS	042 [BUILDING]					
Area: 131,497 SqFt						
Billing Period: Jul 2019						
ELECTRIC	27,413.00 kWh	93,533 KBtu	0.711 KBtu/SqFt	\$4,072.22	\$0.149 /kWh	\$0.031 /SqFt
NATURALGAS	234.00 CCF	24,102 KBtu	0.183 KBtu/SqFt	\$237.48	\$1.015 /CCF	\$0.002 /SqFt
SEWER	679.00 CCF			\$1,621.41	\$2.388 /CCF	\$0.012 /SqFt
WATER	966.00 CCF			\$2,388.35	\$2.472 /CCF	\$0.018 /SqFt
Totals:		117,635 KBtu	0.895 KBtu/SqFt	\$8,319.46		

9/24/2019 1:17:31PM Page 84 of 107

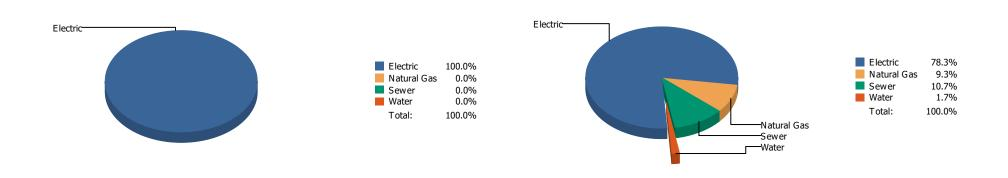




Commodity	Common Use	Energy Use	Energy Use / Area	Total Cost	Cost / Unit	Cost / Area
Place: [RUSK] RUSK	138 [BUILDING]					
Area: 67,240 SqFt						
Billing Period: Jul 2019						
ELECTRIC	14,098.00 kWh	48,102 KBtu	0.715 KBtu/SqFt	\$1,867.91	\$0.132 /kWh	\$0.028 /SqFt
NATURALGAS	132.00 CCF	13,596 KBtu	0.202 KBtu/SqFt	\$344.99	\$2.614 /CCF	\$0.005 /SqFt
SEWER	9.00 CCF			\$220.00	\$24.444 /CCF	\$0.003 /SqFt
WATER	100.00 CCF			\$412.49	\$4.125 /CCF	\$0.006 /SqFt
Totals:		61,698 KBtu	0.918 KBtu/SqFt	\$2,845.39		

9/24/2019 1:17:31PM Page 85 of 107

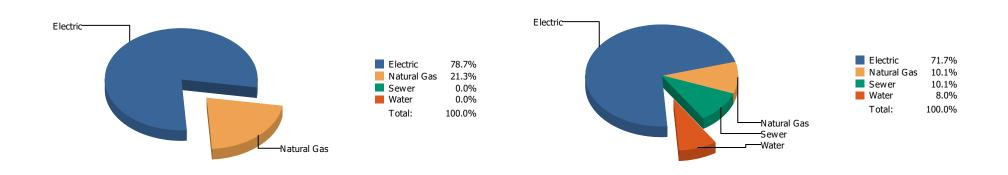




Commodity	Common Use	Energy Use	Energy Use / Area	Total Cost	Cost / Unit	Cost / Area
Place: [SAN JAC] SAN JACI	NTO 139 [BUILDING]					
Area: 29,589 SqFt						
Billing Period: Jul 2019						
ELECTRIC	5,900.00 kWh	20,131 KBtu	0.680 KBtu/SqFt	\$1,232.09	\$0.209 /kWh	\$0.042 /SqFt
NATURALGAS	0.00 CCF	0 KBtu	0.000 KBtu/SqFt	\$146.99	\$0.000 /CCF	\$0.005 /SqFt
SEWER	33.00 CCF			\$168.71	\$5.112 /CCF	\$0.006 /SqFt
WATER	1.00 CCF			\$26.21	\$26.210 /CCF	\$0.001 /SqFt
Totals:		20,131 KBtu	0.680 KBtu/SqFt	\$1,574.00		

9/24/2019 1:17:31PM Page 86 of 107

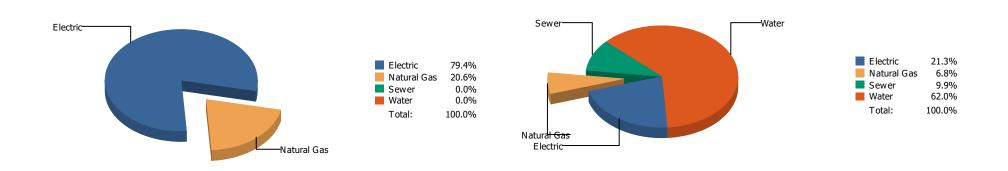




Commodity	Common Use	Energy Use	Energy Use / Area	Total Cost	Cost / Unit	Cost / Area
Place: [SCHUSTER] SCHUST	TER 140 [BUILDIN	G]				
Area: 34,371 SqFt						
Billing Period: Jul 2019						
ELECTRIC	3,225.00 kWh	11,004 KBtu	0.320 KBtu/SqFt	\$1,121.47	\$0.348 /kWh	\$0.033 /SqFt
NATURALGAS	29.00 CCF	2,987 KBtu	0.087 KBtu/SqFt	\$158.21	\$5.456 /CCF	\$0.005 /SqFt
SEWER	28.00 CCF			\$158.41	\$5.658 /CCF	\$0.005 /SqFt
WATER	6.00 CCF			\$125.77	\$20.962 /CCF	\$0.004 /SqFt
Totals:		13,991 KBtu	0.407 KBtu/SqFt	\$1,563.86		

9/24/2019 1:17:31PM Page 87 of 107

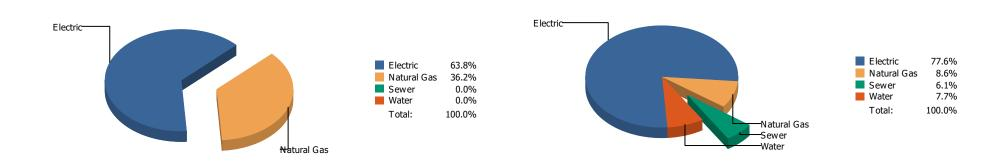




Commodity	Common Use	Energy Use	Energy Use / Area	Total Cost	Cost / Unit	Cost / Area
Place: [STANTON] STANTON	141 [BUILDING]					
Area: 75,957 SqFt						
Billing Period: Jul 2019						
ELECTRIC	6,862.00 kWh	23,413 KBtu	0.308 KBtu/SqFt	\$991.75	\$0.145 /kWh	\$0.013 /SqFt
NATURALGAS	59.00 CCF	6,077 KBtu	0.080 KBtu/SqFt	\$316.67	\$5.367 /CCF	\$0.004 /SqFt
SEWER	136.00 CCF			\$460.95	\$3.389 /CCF	\$0.006 /SqFt
WATER	568.00 CCF			\$2,889.66	\$5.087 /CCF	\$0.038 /SqFt
Totals:		29,490 KBtu	0.388 KBtu/SqFt	\$4,659.03		

9/24/2019 1:17:31PM Page 88 of 107






Commodity	Common Use	Energy Use	Energy Use / Area	Total Cost	Cost / Unit	Cost / Area
Place: [SUNSET HIGH_1]	SUNSET HIGH SCHOOL [BUI	LDING]				
Area: 33,263 SqFt						
Billing Period: Jul 2019						
ELECTRIC	22,560.00 kWh	76,975 KBtu	2.314 KBtu/SqFt	\$2,819.25	\$0.125 /kWh	\$0.085 /SqFt
NATURALGAS	424.00 CCF	43,672 KBtu	1.313 KBtu/SqFt	\$311.02	\$0.734 /CCF	\$0.009 /SqFt
SEWER	59.00 CCF			\$222.27	\$3.767 /CCF	\$0.007 /SqFt
WATER	75.00 CCF			\$280.33	\$3.738 /CCF	\$0.008 /SqFt
Totals:		120,647 KBtu	3.627 KBtu/SqFt	\$3,632.87		

9/24/2019 1:17:31PM Page 89 of 107






Commodity	Common Use	Energy Use	Energy Use / Area	Total Cost	Cost / Unit	Cost / Area
Place: [TELLES] R. TELLES	ACADEMY 027 [BUILDING	G]				
Area: 38,000 SqFt						
Billing Period: Jul 2019						
NATURALGAS	18.00 CCF	1,854 KBtu	0.049 KBtu/SqFt	\$153.94	\$8.552 /CCF	\$0.004 /SqFt
SEWER	119.00 CCF			\$467.81	\$3.931 /CCF	\$0.012 /SqFt
WATER	70.00 CCF			\$415.31	\$5.933 /CCF	\$0.011 /SqFt
Totals:		1,854 KBtu	0.049 KBtu/SqFt	\$1,037.06		

9/24/2019 1:17:31PM Page 90 of 107

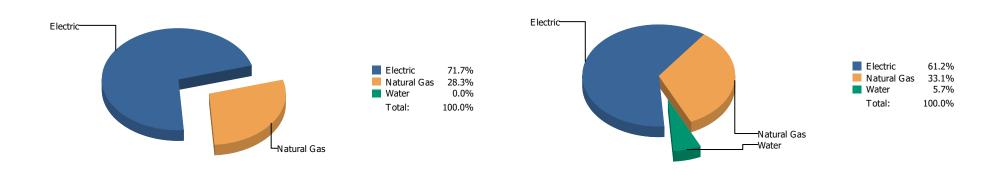




Commodity	Common Use	Energy Use	Energy Use / Area	Total Cost	Cost / Unit	Cost / Area
Place: [TENNISCENTER_2]	TENNIS CENTER 000 [BUI	LDING]				
Area: 3,867 SqFt						
Billing Period: Jul 2019						
ELECTRIC	427.00 kWh	1,457 KBtu	0.377 KBtu/SqFt	\$227.62	\$0.533 /kWh	\$0.059 /SqFt
NATURALGAS	0.00 CCF	0 KBtu	0.000 KBtu/SqFt	\$146.99	\$0.000 /CCF	\$0.038 /SqFt
SEWER	0.00 CCF			\$100.73	\$0.000 /CCF	\$0.026 /SqFt
WATER	0.00 CCF			\$23.97	\$0.000 /CCF	\$0.006 /SqFt
Totals:		1,457 KBtu	0.377 KBtu/SqFt	\$499.31		

9/24/2019 1:17:31PM Page 91 of 107

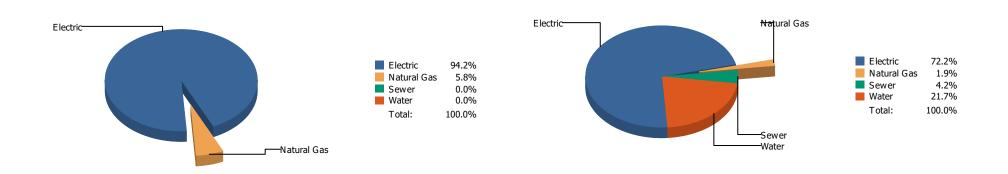




Commodity	Common Use	Energy Use	Energy Use / Area	Total Cost	Cost / Unit	Cost / Area
Place: [TERRACE] TERRACE	HILLS 048 [BUILDING]				
Area: 138,021 SqFt						
Billing Period: Jul 2019						
ELECTRIC	6,900.00 kWh	23,543 KBtu	0.171 KBtu/SqFt	\$607.51	\$0.088 /kWh	\$0.004 /SqFt
NATURALGAS	90.00 CCF	9,270 KBtu	0.067 KBtu/SqFt	\$328.96	\$3.655 /CCF	\$0.002 /SqFt
WATER	0.00 CCF			\$56.66	\$0.000 /CCF	\$0.000 /SqFt
Totals:		32,813 KBtu	0.238 KBtu/SqFt	\$993.13		

9/24/2019 1:17:31PM Page 92 of 107

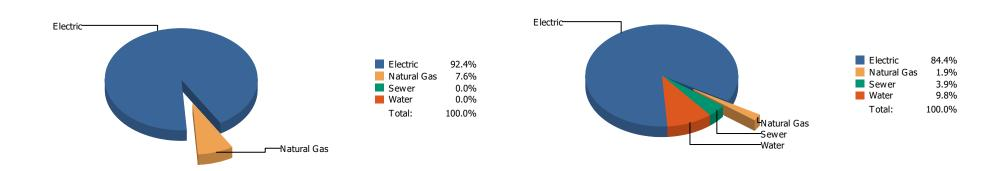




Commodity	Common Use	Energy Use	Energy Use / Area	Total Cost	Cost / Unit	Cost / Area
Place: [TIPPENELEMENTARY]	TIPPIN ELEMENTARY	168 [BUILDING]				
Area: 88,360 SqFt						
Billing Period: Jul 2019						
ELECTRIC	54,720.00 kWh	186,705 KBtu	2.113 KBtu/SqFt	\$7,271.48	\$0.133 /kWh	\$0.082 /SqFt
NATURALGAS	112.00 CCF	11,536 KBtu	0.131 KBtu/SqFt	\$190.23	\$1.698 /CCF	\$0.002 /SqFt
SEWER	96.00 CCF			\$420.43	\$4.379 /CCF	\$0.005 /SqFt
WATER	401.00 CCF			\$2,189.01	\$5.459 /CCF	\$0.025 /SqFt
Totals:		198,241 KBtu	2.244 KBtu/SqFt	\$10,071.15		

9/24/2019 1:17:31PM Page 93 of 107

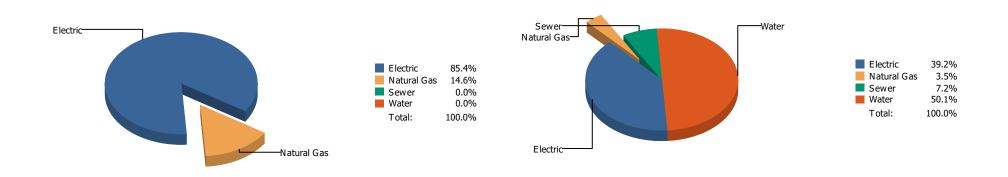




Commodity	Common Use	Energy Use	Energy Use / Area	Total Cost	Cost / Unit	Cost / Area
Place: [TOMLEA_2] TOM LE	A 178 [BUILDING]					
Area: 88,828 SqFt						
Billing Period: Jul 2019						
ELECTRIC	44,800.00 kWh	152,858 KBtu	1.721 KBtu/SqFt	\$8,400.17	\$0.188 /kWh	\$0.095 /SqFt
NATURALGAS	122.00 CCF	12,566 KBtu	0.141 KBtu/SqFt	\$194.15	\$1.591 /CCF	\$0.002 /SqFt
SEWER	81.00 CCF			\$389.53	\$4.809 /CCF	\$0.004 /SqFt
WATER	147.00 CCF			\$973.35	\$6.621 /CCF	\$0.011 /SqFt
Totals:		165,424 KBtu	1.862 KBtu/SqFt	\$9,957.20		

9/24/2019 1:17:31PM Page 94 of 107

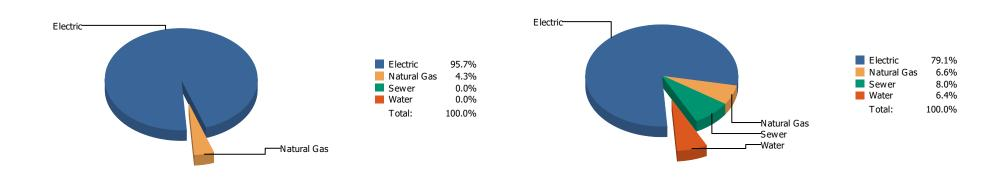




Commodity	Common Use	Energy Use	Energy Use / Area	Total Cost	Cost / Unit	Cost / Area
Place: [TRAVIS] TRAVIS	143 [BUILDING]					
Area: 78,925 SqFt						
Billing Period: Jul 2019						
ELECTRIC	10,560.00 kWh	36,031 KBtu	0.457 KBtu/SqFt	\$1,918.33	\$0.182 /kWh	\$0.024 /SqFt
NATURALGAS	60.00 CCF	6,180 KBtu	0.078 KBtu/SqFt	\$170.20	\$2.837 /CCF	\$0.002 /SqFt
SEWER	84.00 CCF			\$353.83	\$4.212 /CCF	\$0.004 /SqFt
WATER	442.00 CCF			\$2,451.68	\$5.547 /CCF	\$0.031 /SqFt
Totals:		42,211 KBtu	0.535 KBtu/SqFt	\$4,894.04		

9/24/2019 1:17:31PM Page 95 of 107

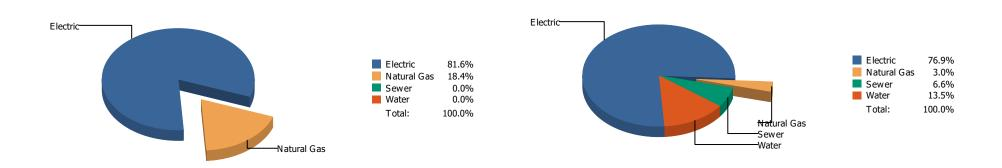




Commodity	Common Use	Energy Use	Energy Use / Area	Total Cost	Cost / Unit	Cost / Area
Place: [VILAS] VILAS	144 [BUILDING]					
	144 [BOILDING]					
Area: 66,992 SqFt						
Billing Period: Jul 2019						
ELECTRIC	28,428.00 kWh	96,996 KBtu	1.448 KBtu/SqFt	\$5,510.84	\$0.194 /kWh	\$0.082 /SqFt
NATURALGAS	42.00 CCF	4,326 KBtu	0.065 KBtu/SqFt	\$457.30	\$10.888 /CCF	\$0.007 /SqFt
SEWER	75.00 CCF			\$557.42	\$7.432 /CCF	\$0.008 /SqFt
WATER	76.00 CCF			\$442.84	\$5.827 /CCF	\$0.006 /SqFt
Totals:		101,322 KBtu	1.512 KBtu/SqFt	\$6,968.40		

9/24/2019 1:17:31PM Page 96 of 107

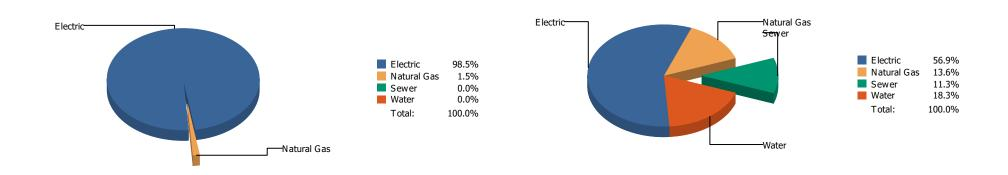




Commodity	Common Use	Energy Use	Energy Use / Area	Total Cost	Cost / Unit	Cost / Area
Place: [W HILLS] WESTERN	HILLS 146 [BUILDI	NG]				
Area: 77,753 SqFt						
Billing Period: Jul 2019						
ELECTRIC	21,360.00 kWh	72,880 KBtu	0.937 KBtu/SqFt	\$5,314.31	\$0.249 /kWh	\$0.068 /SqFt
NATURALGAS	160.00 CCF	16,480 KBtu	0.212 KBtu/SqFt	\$208.88	\$1.306 /CCF	\$0.003 /SqFt
SEWER	54.00 CCF			\$454.20	\$8.411 /CCF	\$0.006 /SqFt
WATER	302.00 CCF			\$935.32	\$3.097 /CCF	\$0.012 /SqFt
Totals:		89,360 KBtu	1.149 KBtu/SqFt	\$6,912.71		

9/24/2019 1:17:31PM Page 97 of 107






Commodity	Common Use	Energy Use	Energy Use / Area	Total Cost	Cost / Unit	Cost / Area
Place: [WAINWRIG] V	VAINWRIGHT 145 [B	UILDING]				
Area: 38,227 SqFt						
Billing Period: Jul 2019						
ELECTRIC	14,135.00 kWh	48,229 KBtu	1.262 KBtu/SqFt	\$1,244.82	\$0.088 /kWh	\$0.032 /SqFt
NATURALGAS	7.00 CCF	721 KBtu	0.019 KBtu/SqFt	\$296.68	\$42.383 /CCF	\$0.008 /SqFt
SEWER	22.00 CCF			\$246.78	\$11.217 /CCF	\$0.006 /SqFt
WATER	78.00 CCF			\$399.38	\$5.120 /CCF	\$0.010 /SqFt
Totals:		48,950 KBtu	1.280 KBtu/SqFt	\$2,187.66		

9/24/2019 1:17:31PM Page 98 of 107

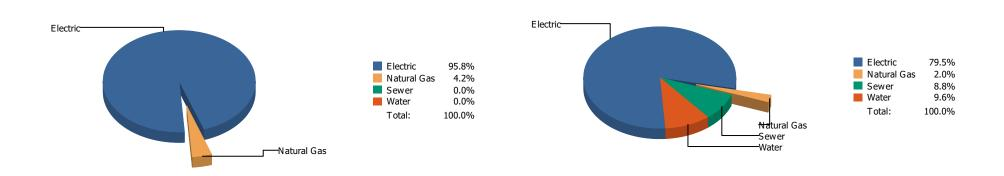




Commodity	Common Use	Energy Use	Energy Use / Area	Total Cost	Cost / Unit	Cost / Area
Place: [WESTSIDE] W	ESTSIDE TRANPORTATION	951 [BUILDING]				
Area: 4,040 SqFt						
Billing Period: Jul 2019						
ELECTRIC	1,983.00 kWh	6,766 KBtu	1.675 KBtu/SqFt	\$268.19	\$0.135 /kWh	\$0.066 /SqFt
Totals:		6,766 KBtu	1.675 KBtu/SqFt	\$268.19		

9/24/2019 1:17:31PM Page 99 of 107

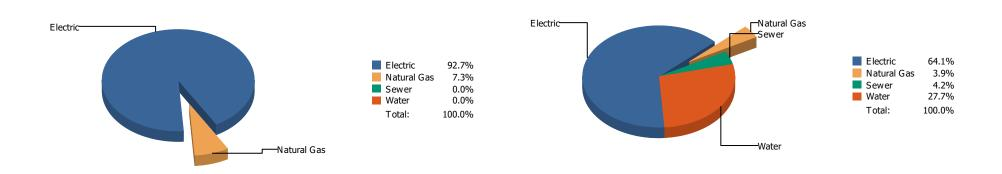




Commodity	Common Use	Energy Use	Energy Use / Area	Total Cost	Cost / Unit	Cost / Area
Place: [WHITAKER] WHITA	KER 153 [I	BUILDING]				
Area: 89,458 SqFt						
Billing Period: Jul 2019						
ELECTRIC	46,320.00 kWh	158,044 KBtu	1.767 KBtu/SqFt	\$6,842.05	\$0.148 /kWh	\$0.076 /SqFt
NATURALGAS	68.00 CCF	7,004 KBtu	0.078 KBtu/SqFt	\$173.30	\$2.549 /CCF	\$0.002 /SqFt
SEWER	211.00 CCF			\$758.06	\$3.593 /CCF	\$0.008 /SqFt
WATER	112.00 CCF			\$829.95	\$7.410 /CCF	\$0.009 /SqFt
Totals:		165,048 KBtu	1.845 KBtu/SqFt	\$8,603.36		

9/24/2019 1:17:31PM Page 100 of 107

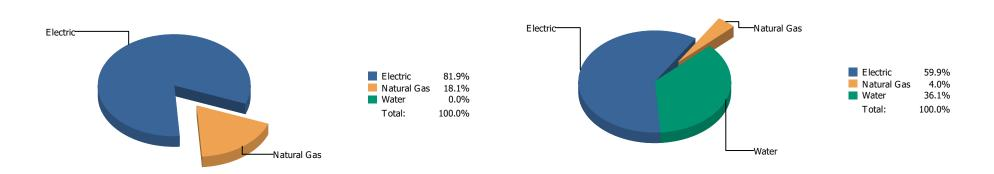




Commodity	Common Use	Energy Use	Energy Use / Area	Total Cost	Cost / Unit	Cost / Area
Place: [WHITE] ZACH WHIT	TE ELEMENTARY NEW-1997	[BUILDING]				
Area: 92,458 SqFt						
Billing Period: Jul 2019						
ELECTRIC	51,300.00 kWh	175,036 KBtu	1.893 KBtu/SqFt	\$5,625.55	\$0.110 /kWh	\$0.061 /SqFt
NATURALGAS	134.00 CCF	13,802 KBtu	0.149 KBtu/SqFt	\$345.66	\$2.580 /CCF	\$0.004 /SqFt
SEWER	82.00 CCF			\$370.38	\$4.517 /CCF	\$0.004 /SqFt
WATER	658.00 CCF			\$2,435.03	\$3.701 /CCF	\$0.026 /SqFt
Totals:		188,838 KBtu	2.042 KBtu/SqFt	\$8,776.62		

9/24/2019 1:17:31PM Page 101 of 107






Commodity	Common Use	Energy Use	Energy Use / Area	Total Cost	Cost / Unit	Cost / Area
Place: [WIGGS] WIGGS	052 [BUILDING]					
Area: 110,689 SqFt						
Billing Period: Jul 2019						
ELECTRIC	22,320.00 kWh	76,156 KBtu	0.688 KBtu/SqFt	\$3,159.73	\$0.142 /kWh	\$0.029 /SqFt
NATURALGAS	163.00 CCF	16,789 KBtu	0.152 KBtu/SqFt	\$210.01	\$1.288 /CCF	\$0.002 /SqFt
WATER	557.00 CCF			\$1,907.09	\$3.424 /CCF	\$0.017 /SqFt
Totals:		92,945 KBtu	0.840 KBtu/SqFt	\$5,276.83		

9/24/2019 1:17:31PM Page 102 of 107

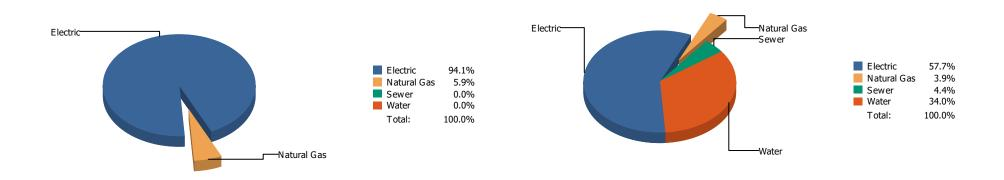




Commodity	Common Use	Energy Use	Energy Use / Area	Total Cost	Cost / Unit	Cost / Area
Place: [ZANEGREYWARE	HOUSE] ZANE GREY WAREHO	USE [BUILDING]				
Area: 0 SqFt	•					
Billing Period: Jul 2019						
ELECTRIC	631.00 kWh	2,153 KBtu		\$263.16	\$0.417 /kWh	
NATURALGAS	0.00 CCF	0 KBtu		\$56.36	\$0.000 /CCF	
Totals:		2,153 KBtu		\$319.52		

9/24/2019 1:17:31PM Page 103 of 107

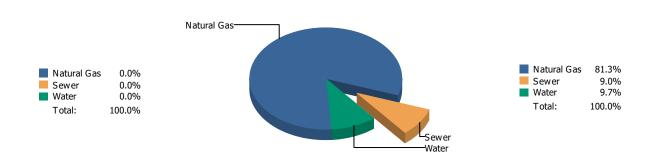




Commodity	Common Use	Energy Use	Energy Use / Area	Total Cost	Cost / Unit	Cost / Area
Place: [ZAVALA] ZAVALA	148 [BUILDING]					
Area: 53,356 SqFt						
Billing Period: Jul 2019						
ELECTRIC	10,500.00 kWh	35,826 KBtu	0.671 KBtu/SqFt	\$2,322.62	\$0.221 /kWh	\$0.044 /SqFt
NATURALGAS	22.00 CCF	2,266 KBtu	0.042 KBtu/SqFt	\$155.49	\$7.068 /CCF	\$0.003 /SqFt
SEWER	37.00 CCF			\$176.95	\$4.782 /CCF	\$0.003 /SqFt
WATER	199.00 CCF			\$1,367.82	\$6.873 /CCF	\$0.026 /SqFt
Totals:		38,092 KBtu	0.714 KBtu/SqFt	\$4,022.88		

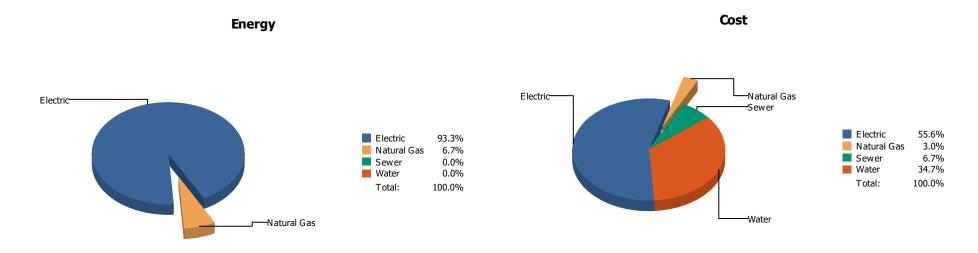
9/24/2019 1:17:31PM Page 104 of 107





Commodity	Common Use	Energy Use	Energy Use / Area	Total Cost	Cost / Unit	Cost / Area
Place: [ZUNI] ZUNI COTTAG	GES 952 [BUILDING]					
Area: 3,505 SqFt						
Billing Period: Jul 2019						
NATURALGAS	0.00 CCF	0 KBtu	0.000 KBtu/SqFt	\$293.98	\$0.000 /CCF	\$0.084 /SqFt
SEWER	0.00 CCF			\$32.70	\$0.000 /CCF	\$0.009 /SqFt
WATER	4.00 CCF			\$34.90	\$8.725 /CCF	\$0.010 /SqFt
Totals:		0 KBtu	0.000 KBtu/SqFt	\$361.58		

9/24/2019 1:17:31PM Page 105 of 107



Commodity	Common Use	Energy Use	Energy Use / Area	Total Cost	Cost / Unit	Cost / Area
Place Summary Report						
Area: 10,704,959 SqFt						
Billing Period: Jul 2019						
ELECTRIC	3,770,131.75 kWh	12,863,690 KBtu	1.201 KBtu/SqFt	\$521,728.70	\$0.138 /kWh	\$0.049 /SqFt
NATURALGAS	8,977.00 CCF	924,631 KBtu	0.086 KBtu/SqFt	\$28,517.02	\$3.177 /CCF	\$0.003 /SqFt
SEWER	16,948.00 CCF			\$62,639.89	\$3.696 /CCF	\$0.006 /SqFt
WATER	74,211.00 CCF			\$325,104.16	\$4.381 /CCF	\$0.030 /SqFt
Totals:		13,788,321 KBtu	1.288 KBtu/SqFt	\$937,989.77		

^{*} Please note per area calculations only include buildings with a floor area greater than 0.

9/24/2019 1:17:31PM Page 106 of 107

Requested by: eagarci2

Client version: Report version: 9

Filters: Meters in Building Name: Not one of ZACH WHITE MODULAR SCHOOL 147|START SCHOOL EARLY 1 DAY VALUE|STADIUM RATE CHANGES|SKY PARK IB1|S

KY PARK I 200¦SKY PARK¦ROOSEVELT 137¦REMCON COTTAGES¦PARKDALE COTTAGES 957¦NORTHEAST BOOK DEPOSITORY 814¦NEW

COMPUTERS SINCE JUNE 1990¦Lighting¦HERCULES COTTAGES 141A¦Butterfield Trail Warehouse¦BRANON COTTAGES 955¦BLUE FLAME BLDG,¦BARCEL

ONA COTTAGES; ALL REFUNDS AND REBATES; ; Bill is Void Equals 0; Account is Active Equals 1; Bill is from External Vendor Equals 1; ; Billing Period Equals Jul 2019

Record count: 0

9/24/2019 1:17:31PM Page 107 of 107