
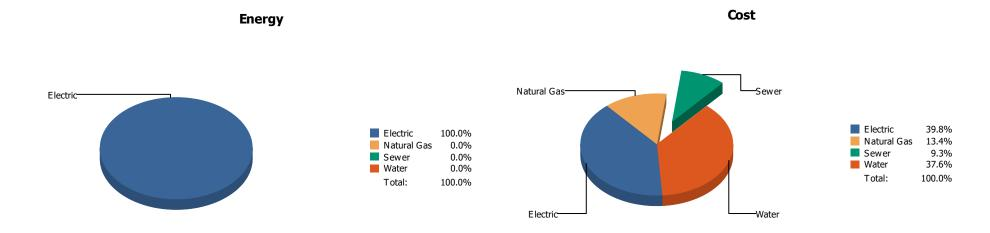
## Energy Cost



Commodity	Common Use	Energy Use	Energy Use / Area	Total Cost	Cost / Unit	Cost / Area
Place: [ALAMO] ALAMO	101 [BUILDING]					
Area: 58,978 SqFt						
Billing Period: Oct 2019						
ELECTRIC	2,400.00 kWh	8,189 KBtu	0.139 KBtu/SqFt	\$288.45	\$0.120 /kWh	\$0.005 /SqFt
Totals:		8,189 KBtu	0.139 KBtu/SqFt	\$288.45		

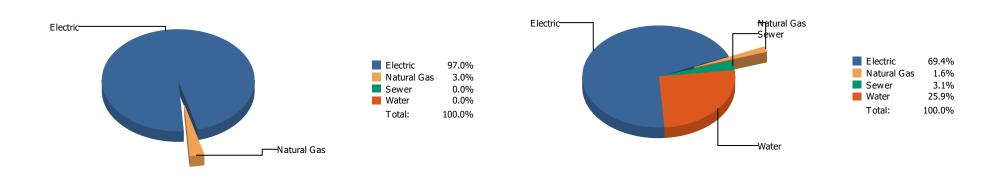
12/11/2019 1:29:33PM Page 1 of 107



Commodity	Common Use	Energy Use	Energy Use / Area	Total Cost	Cost / Unit	Cost / Area
Place: [ALTA] ALTA VISTA	102 [BUILDING]					
Area: 68,463 SqFt						
Billing Period: Oct 2019						
ELECTRIC	7,350.00 kWh	25,078 KBtu	0.366 KBtu/SqFt	\$876.60	\$0.119 /kWh	\$0.013 /SqFt
NATURALGAS	0.00 CCF	0 KBtu	0.000 KBtu/SqFt	\$293.98	\$0.000 /CCF	\$0.004 /SqFt
SEWER	50.00 CCF			\$203.73	\$4.075 /CCF	\$0.003 /SqFt
WATER	166.00 CCF			\$827.33	\$4.984 /CCF	\$0.012 /SqFt
Totals:		25,078 KBtu	0.366 KBtu/SqFt	\$2,201.64		

12/11/2019 1:29:33PM Page 2 of 107

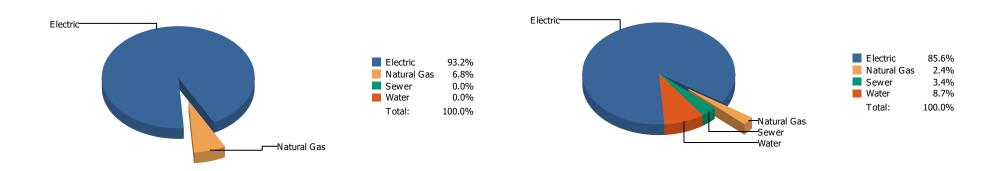




Commodity	Common Use	Energy Use	Energy Use / Area	Total Cost	Cost / Unit	Cost / Area
Disease [ANDDECC] ANDDECC	2 ANA ERUTERTHEI					
Place: [ANDRESS] ANDRESS	6 001 [BUILDING]					
Area: 266,968 SqFt						
Billing Period: Oct 2019						
ELECTRIC	179,279.00 kWh	611,700 KBtu	2.291 KBtu/SqFt	\$22,721.65	\$0.127 /kWh	\$0.085 /SqFt
NATURALGAS	185.00 CCF	19,055 KBtu	0.071 KBtu/SqFt	\$523.36	\$2.829 /CCF	\$0.002 /SqFt
SEWER	388.00 CCF			\$1,021.95	\$2.634 /CCF	\$0.004 /SqFt
WATER	1,671.00 CCF			\$8,463.27	\$5.065 /CCF	\$0.032 /SqFt
Totals:		630,755 KBtu	2.363 KBtu/SqFt	\$32,730.23		

12/11/2019 1:29:33PM Page 3 of 107

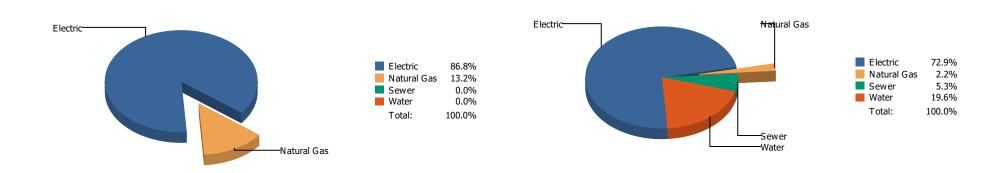




Commodity	Common Use	Energy Use	Energy Use / Area	Total Cost	Cost / Unit	Cost / Area
Place: [AOY] AOY	103 [BUILDING]					
Area: 105,486 SqFt						
Billing Period: Oct 2019						
ELECTRIC	97,201.00 kWh	331,650 KBtu	3.144 KBtu/SqFt	\$14,475.51	\$0.149 /kWh	\$0.137 /SqFt
NATURALGAS	235.00 CCF	24,205 KBtu	0.229 KBtu/SqFt	\$400.00	\$1.702 /CCF	\$0.004 /SqFt
SEWER	70.00 CCF			\$567.22	\$8.103 /CCF	\$0.005 /SqFt
WATER	239.00 CCF			\$1,474.54	\$6.170 /CCF	\$0.014 /SqFt
Totals:		355,855 KBtu	3.373 KBtu/SqFt	\$16,917.27		

12/11/2019 1:29:33PM Page 4 of 107

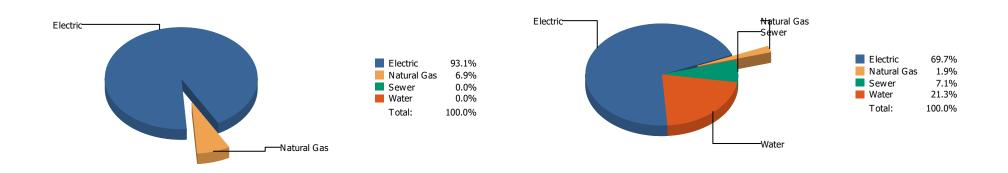




Commodity	Common Use	Energy Use	Energy Use / Area	Total Cost	Cost / Unit	Cost / Area
Place: [ARMENDARIZ_1]	ARMENDARIZ MIDDLE SCHOOL	. [BUILDING]				
Area: 133,779 SqFt						
Billing Period: Oct 2019						
ELECTRIC	99,500.00 kWh	339,494 KBtu	2.538 KBtu/SqFt	\$12,242.85	\$0.123 /kWh	\$0.092 /SqFt
NATURALGAS	503.00 CCF	51,809 KBtu	0.387 KBtu/SqFt	\$370.95	\$0.737 /CCF	\$0.003 /SqFt
SEWER	269.00 CCF			\$897.10	\$3.335 /CCF	\$0.007 /SqFt
WATER	951.00 CCF			\$3,284.60	\$3.454 /CCF	\$0.024 /SqFt
Totals:		391,303 KBtu	2.925 KBtu/SqFt	\$16,795.50		

12/11/2019 1:29:33PM Page 5 of 107

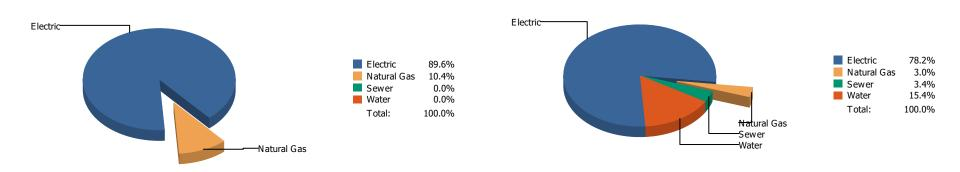




Commodity	Common Use	Energy Use	Energy Use / Area	Total Cost	Cost / Unit	Cost / Area
Place: [AUSTIN] AUSTIN	002 [BUILDING]					
Area: 269,216 SqFt						
Billing Period: Oct 2019						
ELECTRIC	179,901.00 kWh	613,822 KBtu	2.280 KBtu/SqFt	\$23,540.36	\$0.131 /kWh	\$0.087 /SqFt
NATURALGAS	442.00 CCF	45,526 KBtu	0.169 KBtu/SqFt	\$640.08	\$1.448 /CCF	\$0.002 /SqFt
SEWER	725.00 CCF			\$2,380.88	\$3.284 /CCF	\$0.009 /SqFt
WATER	1,757.00 CCF			\$7,196.70	\$4.096 /CCF	\$0.027 /SqFt
Totals:		659,348 KBtu	2.449 KBtu/SqFt	\$33,758.02		

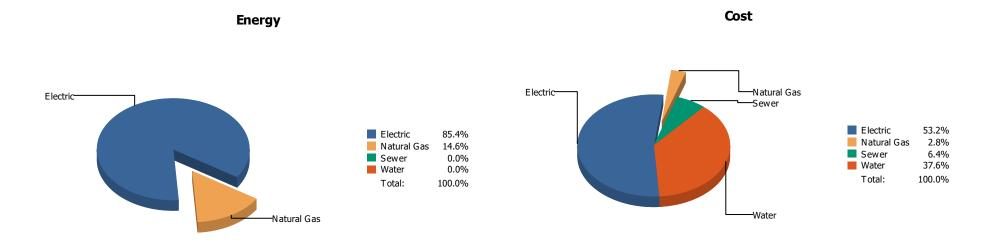
12/11/2019 1:29:33PM Page 6 of 107





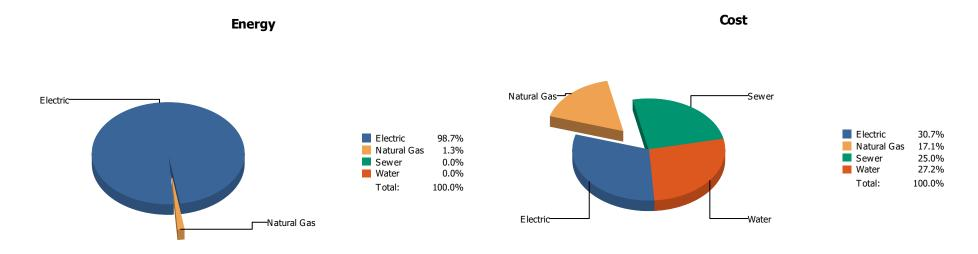
Commodity	Common Use	Energy Use	Energy Use / Area	Total Cost	Cost / Unit	Cost / Area
Place: [BARRON ELEMENTAR	Y] Barron Elementary 165 [	BUILDING]				
Area: 87,818 SqFt						
Billing Period: Oct 2019						
ELECTRIC	79,938.00 kWh	272,748 KBtu	3.106 KBtu/SqFt	\$11,135.26	\$0.139 /kWh	\$0.127 /SqFt
NATURALGAS	306.00 CCF	31,518 KBtu	0.359 KBtu/SqFt	\$430.23	\$1.406 /CCF	\$0.005 /SqFt
SEWER	51.00 CCF			\$485.64	\$9.522 /CCF	\$0.006 /SqFt
WATER	378.00 CCF			\$2,193.84	\$5.804 /CCF	\$0.025 /SqFt
Totals:		304,266 KBtu	3.465 KBtu/SqFt	\$14,244.97		

12/11/2019 1:29:33PM Page 7 of 107



Commodity	Common Use	Energy Use	Energy Use / Area	Total Cost	Cost / Unit	Cost / Area
Place: [BASSETT] BASSETT	049 [BUILDING]					
Area: 174,250 SqFt						
Billing Period: Oct 2019						
ELECTRIC	66,300.00 kWh	226,216 KBtu	1.298 KBtu/SqFt	\$8,710.32	\$0.131 /kWh	\$0.050 /SqFt
NATURALGAS	376.00 CCF	38,728 KBtu	0.222 KBtu/SqFt	\$461.44	\$1.227 /CCF	\$0.003 /SqFt
SEWER	403.00 CCF			\$1,052.85	\$2.613 /CCF	\$0.006 /SqFt
WATER	1,430.00 CCF			\$6,150.04	\$4.301 /CCF	\$0.035 /SqFt
Totals:		264,944 KBtu	1.520 KBtu/SqFt	\$16,374.65		

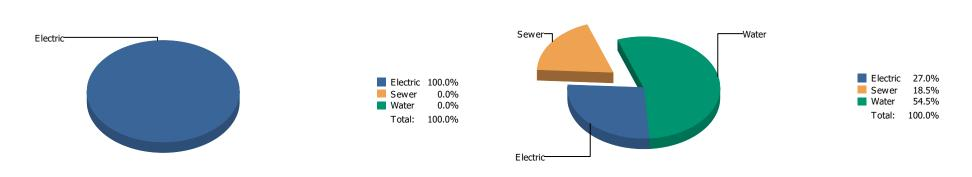
12/11/2019 1:29:33PM Page 8 of 107



Commodity	Common Use	Energy Use	Energy Use / Area	Total Cost	Cost / Unit	Cost / Area
Place: [BEALL] BEALL	104 [BUILDING]					
Area: 74,454 SqFt						
Billing Period: Oct 2019						
ELECTRIC	4,710.00 kWh	16,071 KBtu	0.216 KBtu/SqFt	\$529.89	\$0.113 /kWh	\$0.007 /SqFt
NATURALGAS	2.00 CCF	206 KBtu	0.003 KBtu/SqFt	\$294.86	\$147.430 /CCF	\$0.004 /SqFt
SEWER	101.00 CCF			\$430.73	\$4.265 /CCF	\$0.006 /SqFt
WATER	109.00 CCF			\$468.67	\$4.300 /CCF	\$0.006 /SqFt
Totals:		16,277 KBtu	0.219 KBtu/SqFt	\$1,724.15		

12/11/2019 1:29:33PM Page 9 of 107

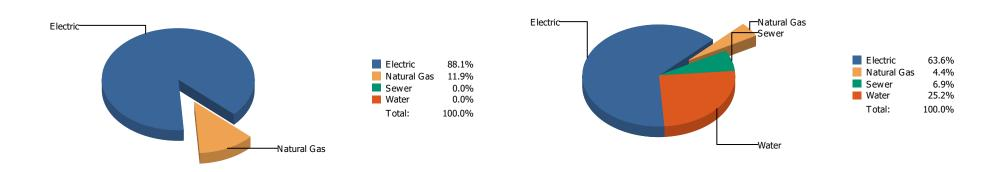




Commodity	Common Use	Energy Use	Energy Use / Area	Total Cost	Cost / Unit	Cost / Area
Place: [BLISS] BLISS	105 [BUILDING]					
Area: 78,820 SqFt						
Billing Period: Oct 2019						
ELECTRIC	32,101.00 kWh	109,529 KBtu	1.390 KBtu/SqFt	\$4,703.68	\$0.147 /kWh	\$0.060 /SqFt
SEWER	1,451.00 CCF			\$3,211.73	\$2.213 /CCF	\$0.041 /SqFt
WATER	3,140.00 CCF			\$9,474.65	\$3.017 /CCF	\$0.120 /SqFt
Totals:		109,529 KBtu	1.390 KBtu/SqFt	\$17,390.06		

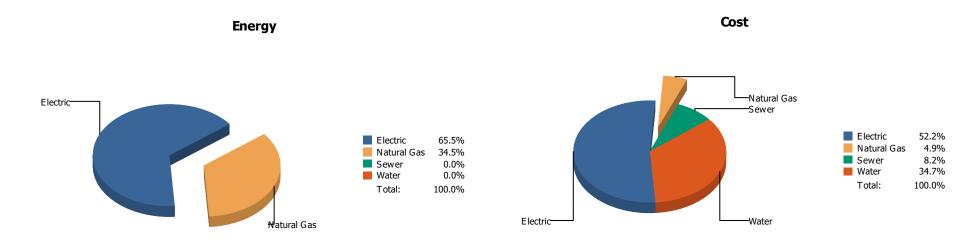
12/11/2019 1:29:33PM Page 10 of 107





Commodity	Common Use	Energy Use	Energy Use / Area	Total Cost	Cost / Unit	Cost / Area
Place: [BOND_2] BOND	160 [BUILDING]					
Area: 89,988 SqFt						
Billing Period: Oct 2019						
ELECTRIC	37,581.00 kWh	128,226 KBtu	1.425 KBtu/SqFt	\$5,373.05	\$0.143 /kWh	\$0.060 /SqFt
NATURALGAS	168.00 CCF	17,304 KBtu	0.192 KBtu/SqFt	\$369.67	\$2.200 /CCF	\$0.004 /SqFt
SEWER	125.00 CCF			\$580.90	\$4.647 /CCF	\$0.006 /SqFt
WATER	422.00 CCF			\$2,127.96	\$5.043 /CCF	\$0.024 /SqFt
Totals:		145,530 KBtu	1.617 KBtu/SqFt	\$8,451.58		

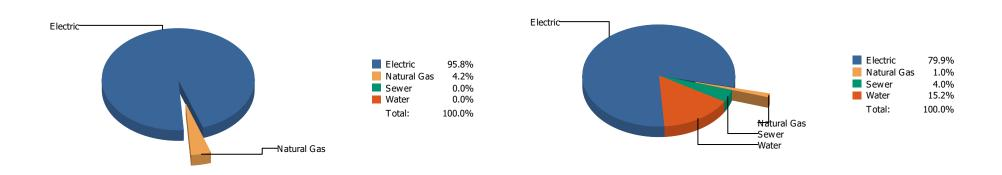
12/11/2019 1:29:33PM Page 11 of 107



Commodity	Common Use	Energy Use	Energy Use / Area	Total Cost	Cost / Unit	Cost / Area
Place: [BONHAM] BONHAM	106 [BUILDING]					
Area: 53,522 SqFt						
Billing Period: Oct 2019						
ELECTRIC	31,645.00 kWh	107,973 KBtu	2.017 KBtu/SqFt	\$4,169.71	\$0.132 /kWh	\$0.078 /SqFt
NATURALGAS	552.00 CCF	56,856 KBtu	1.062 KBtu/SqFt	\$394.92	\$0.715 /CCF	\$0.007 /SqFt
SEWER	222.00 CCF			\$654.46	\$2.948 /CCF	\$0.012 /SqFt
WATER	574.00 CCF			\$2,774.10	\$4.833 /CCF	\$0.052 /SqFt
Totals:		164,829 KBtu	3.080 KBtu/SqFt	\$7,993.19		

12/11/2019 1:29:33PM Page 12 of 107

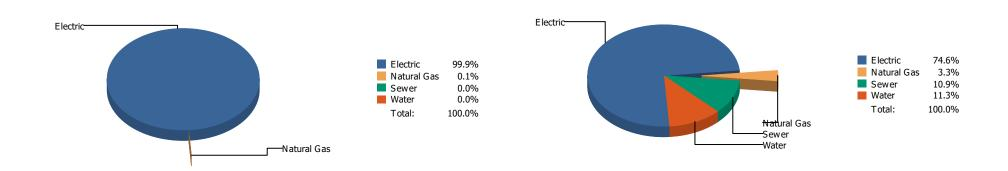




Commodity	Common Use	Energy Use	Energy Use / Area	Total Cost	Cost / Unit	Cost / Area
Place: [BOWIE] BOWIE	003 [BUILDING]					
Area: 282,931 SqFt						
Billing Period: Oct 2019						
ELECTRIC	330,166.00 kWh	1,126,526 KBtu	3.982 KBtu/SqFt	\$41,187.90	\$0.125 /kWh	\$0.145 /SqFt
NATURALGAS	484.00 CCF	49,852 KBtu	0.176 KBtu/SqFt	\$512.33	\$1.059 /CCF	\$0.002 /SqFt
SEWER	676.00 CCF			\$2,058.92	\$3.046 /CCF	\$0.007 /SqFt
WATER	2,759.00 CCF			\$7,815.16	\$2.833 /CCF	\$0.027 /SqFt
Totals:		1,176,378 KBtu	4.158 KBtu/SqFt	\$51,574.31		

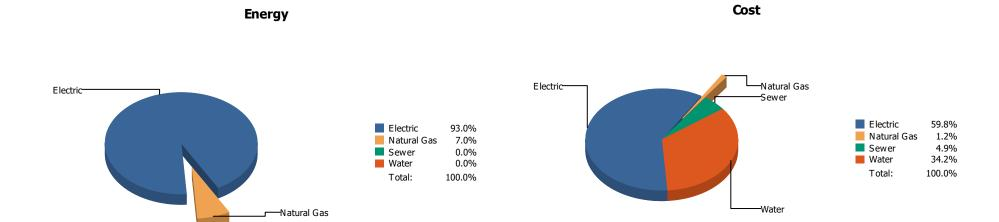
12/11/2019 1:29:33PM Page 13 of 107





Commodity	Common Use	Energy Use	Energy Use / Area	Total Cost	Cost / Unit	Cost / Area
Place: [BRADLEY] BRADLEY	158 [BUILDING]					
Area: 59,142 SqFt						
Billing Period: Oct 2019						
ELECTRIC	23,240.00 kWh	79,295 KBtu	1.341 KBtu/SqFt	\$3,358.31	\$0.145 /kWh	\$0.057 /SqFt
NATURALGAS	1.00 CCF	103 KBtu	0.002 KBtu/SqFt	\$147.43	\$147.430 /CCF	\$0.002 /SqFt
SEWER	71.00 CCF			\$489.22	\$6.890 /CCF	\$0.008 /SqFt
WATER	72.00 CCF			\$508.77	\$7.066 /CCF	\$0.009 /SqFt
Totals:		79,398 KBtu	1.342 KBtu/SqFt	\$4,503.73		

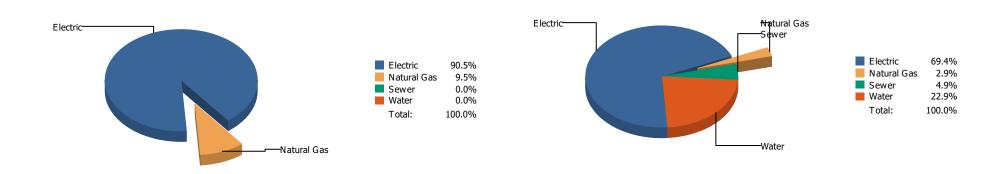
12/11/2019 1:29:33PM Page 14 of 107



Commodity	Common Use	Energy Use	Energy Use / Area	Total Cost	Cost / Unit	Cost / Area
Place: [BROWN] BRO	OWN MIDDLE SCHOOL 056 [BUILD	ING]				
Area: 173,263 SqFt						
Billing Period: Oct 2019	9					
ELECTRIC	135,000.00 kWh	460,620 KBtu	2.659 KBtu/SqFt	\$14,917.28	\$0.110 /kWh	\$0.086 /SqFt
NATURALGAS	337.00 CCF	34,711 KBtu	0.200 KBtu/SqFt	\$299.02	\$0.887 /CCF	\$0.002 /SqFt
SEWER	426.00 CCF			\$1,220.52	\$2.865 /CCF	\$0.007 /SqFt
WATER	1,713.00 CCF			\$8,528.88	\$4.979 /CCF	\$0.049 /SqFt
Totals:		495,331 KBtu	2.859 KBtu/SqFt	\$24,965.70		

12/11/2019 1:29:33PM Page 15 of 107

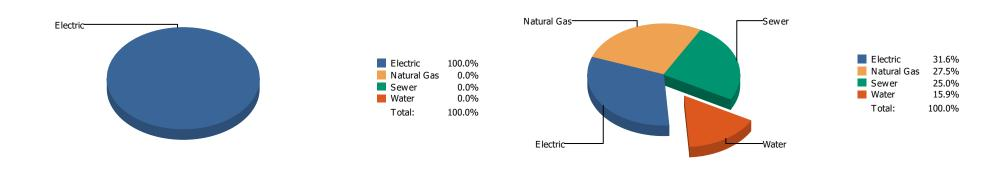




Commodity	Common Use	Energy Use	Energy Use / Area	Total Cost	Cost / Unit	Cost / Area
Place: [BURGES] BURGES	004 [BUILDING]					
Area: 241,219 SqFt						
Billing Period: Oct 2019						
ELECTRIC	117,259.00 kWh	400,088 KBtu	1.659 KBtu/SqFt	\$15,200.12	\$0.130 /kWh	\$0.063 /SqFt
NATURALGAS	408.00 CCF	42,024 KBtu	0.174 KBtu/SqFt	\$625.02	\$1.532 /CCF	\$0.003 /SqFt
SEWER	241.00 CCF			\$1,062.09	\$4.407 /CCF	\$0.004 /SqFt
WATER	1,002.00 CCF			\$5,010.21	\$5.000 /CCF	\$0.021 /SqFt
Totals:		442,112 KBtu	1.833 KBtu/SqFt	\$21,897.44		

12/11/2019 1:29:33PM Page 16 of 107

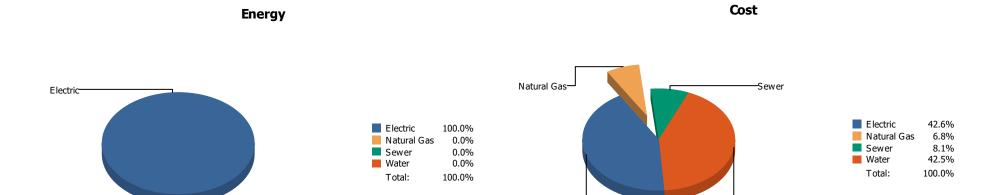




Commodity	Common Use	Energy Use	Energy Use / Area	Total Cost	Cost / Unit	Cost / Area
Place: [BURLESON] BURLES	SON 107 [BUILDIN	IG]				
Area: 73,772 SqFt						
Billing Period: Oct 2019						
ELECTRIC	4,750.00 kWh	16,207 KBtu	0.220 KBtu/SqFt	\$507.21	\$0.107 /kWh	\$0.007 /SqFt
NATURALGAS	0.00 CCF	0 KBtu	0.000 KBtu/SqFt	\$440.97	\$0.000 /CCF	\$0.006 /SqFt
SEWER	97.00 CCF			\$401.28	\$4.137 /CCF	\$0.005 /SqFt
WATER	113.00 CCF			\$255.14	\$2.258 /CCF	\$0.003 /SqFt
Totals:		16,207 KBtu	0.220 KBtu/SqFt	\$1,604.60		

12/11/2019 1:29:33PM Page 17 of 107

-Water

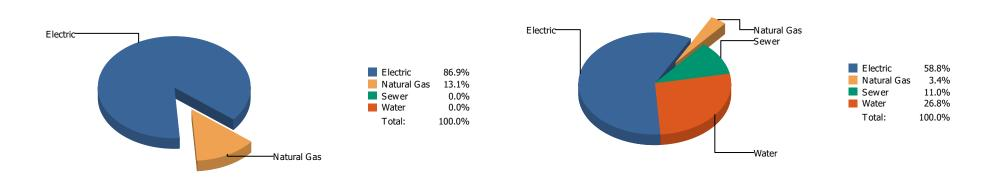


Electric-

Commodity	Common Use	Energy Use	Energy Use / Area	Total Cost	Cost / Unit	Cost / Area
Place: [BURNET] BURNET	108 [BUILDING]					
Area: 50,520 SqFt						
Billing Period: Oct 2019						
ELECTRIC	9,905.00 kWh	33,796 KBtu	0.669 KBtu/SqFt	\$1,833.10	\$0.185 /kWh	\$0.036 /SqFt
NATURALGAS	0.00 CCF	0 KBtu	0.000 KBtu/SqFt	\$293.98	\$0.000 /CCF	\$0.006 /SqFt
SEWER	71.00 CCF			\$347.72	\$4.897 /CCF	\$0.007 /SqFt
WATER	361.00 CCF			\$1,825.75	\$5.057 /CCF	\$0.036 /SqFt
Totals:		33,796 KBtu	0.669 KBtu/SqFt	\$4,300.55		

12/11/2019 1:29:33PM Page 18 of 107

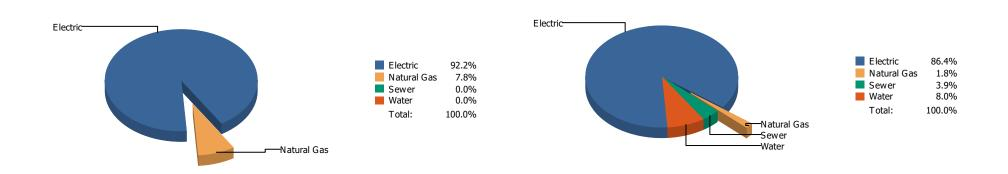




Commodity	Common Use	Energy Use	Energy Use / Area	Total Cost	Cost / Unit	Cost / Area
Place: [CANYON-HILLS]	CANYON HILLS	043 [BUILDING]				
Area: 133,149 SqFt						
Billing Period: Oct 2019						
ELECTRIC	51,690.00 kWh	176,366 KBtu	1.325 KBtu/SqFt	\$7,065.48	\$0.137 /kWh	\$0.053 /SqFt
NATURALGAS	258.00 CCF	26,574 KBtu	0.200 KBtu/SqFt	\$408.87	\$1.585 /CCF	\$0.003 /SqFt
SEWER	309.00 CCF			\$1,322.46	\$4.280 /CCF	\$0.010 /SqFt
WATER	757.00 CCF			\$3,228.34	\$4.265 /CCF	\$0.024 /SqFt
Totals:		202,940 KBtu	1.524 KBtu/SqFt	\$12,025.15		


12/11/2019 1:29:33PM Page 19 of 107

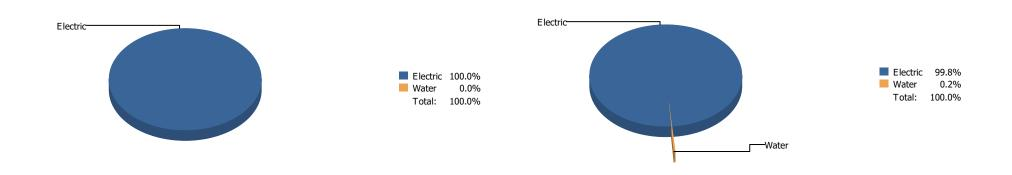




Commodity	Common Use	Energy Use	Energy Use / Area	Total Cost	Cost / Unit	Cost / Area
Place: [CAREER] CAREER A	ND TECHNOLOGY [BUILDING]					
Area: 146,485 SqFt						
Billing Period: Oct 2019						
ELECTRIC	117,606.00 kWh	401,272 KBtu	2.739 KBtu/SqFt	\$14,111.84	\$0.120 /kWh	\$0.096 /SqFt
NATURALGAS	330.00 CCF	33,990 KBtu	0.232 KBtu/SqFt	\$293.99	\$0.891 /CCF	\$0.002 /SqFt
SEWER	159.00 CCF			\$630.27	\$3.964 /CCF	\$0.004 /SqFt
WATER	363.00 CCF			\$1,303.35	\$3.590 /CCF	\$0.009 /SqFt
Totals:		435,262 KBtu	2.971 KBtu/SqFt	\$16,339.45		

12/11/2019 1:29:33PM Page 20 of 107

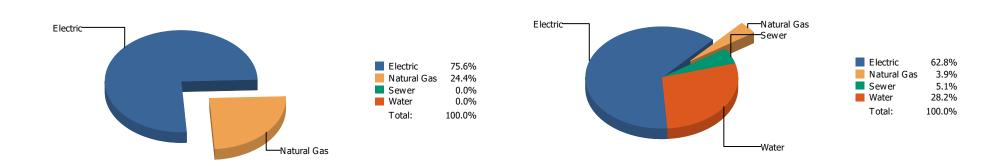




Commodity	Common Use	Energy Use	Energy Use / Area	Total Cost	Cost / Unit	Cost / Area
Place: [CHAPIN] CHAPIN	012 [BUILDING]					
Area: 273,727 SqFt						
Billing Period: Oct 2019						
ELECTRIC	395,336.00 kWh	1,348,886 KBtu	4.928 KBtu/SqFt	\$42,559.36	\$0.108 /kWh	\$0.155 /SqFt
WATER	0.00 CCF			\$68.00	\$0.000 /CCF	\$0.000 /SqFt
Totals:		1,348,886 KBtu	4.928 KBtu/SqFt	\$42,627.36		

12/11/2019 1:29:33PM Page 21 of 107

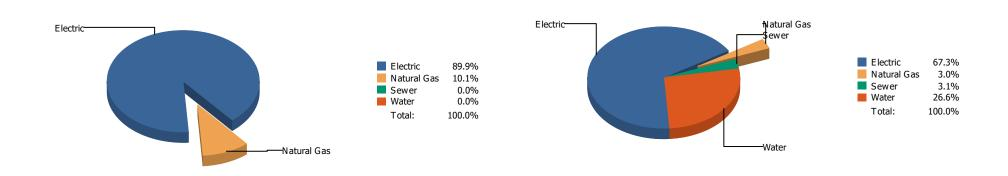




Commodity	Common Use	Energy Use	Energy Use / Area	Total Cost	Cost / Unit	Cost / Area
Place: [CHARLES] H.E. CHA	RLES 045 [BUILDING	]				
Area: 107,867 SqFt						
Billing Period: Oct 2019						
ELECTRIC	79,149.00 kWh	270,056 KBtu	2.504 KBtu/SqFt	\$10,604.49	\$0.134 /kWh	\$0.098 /SqFt
NATURALGAS	847.00 CCF	87,241 KBtu	0.809 KBtu/SqFt	\$663.76	\$0.784 /CCF	\$0.006 /SqFt
SEWER	249.00 CCF			\$855.90	\$3.437 /CCF	\$0.008 /SqFt
WATER	954.00 CCF			\$4,765.19	\$4.995 /CCF	\$0.044 /SqFt
Totals:		357,297 KBtu	3.312 KBtu/SqFt	\$16,889.34		

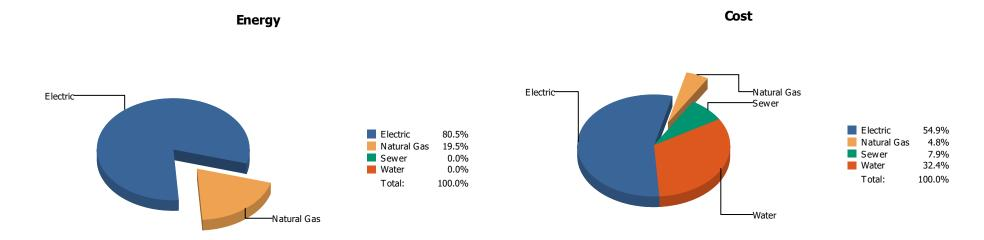
12/11/2019 1:29:33PM Page 22 of 107





Commodity	Common Use	Energy Use	Energy Use / Area	Total Cost	Cost / Unit	Cost / Area
Place: [CIELO-VISTA] CIEL	O VISTA 151 [BUILDI	NG]				
Area: 66,034 SqFt						
Billing Period: Oct 2019						
ELECTRIC	63,480.00 kWh	216,594 KBtu	3.280 KBtu/SqFt	\$8,974.12	\$0.141 /kWh	\$0.136 /SqFt
NATURALGAS	237.00 CCF	24,411 KBtu	0.370 KBtu/SqFt	\$400.88	\$1.691 /CCF	\$0.006 /SqFt
SEWER	95.00 CCF			\$418.37	\$4.404 /CCF	\$0.006 /SqFt
WATER	729.00 CCF			\$3,544.57	\$4.862 /CCF	\$0.054 /SqFt
Totals:		241,005 KBtu	3.650 KBtu/SqFt	\$13,337.94		

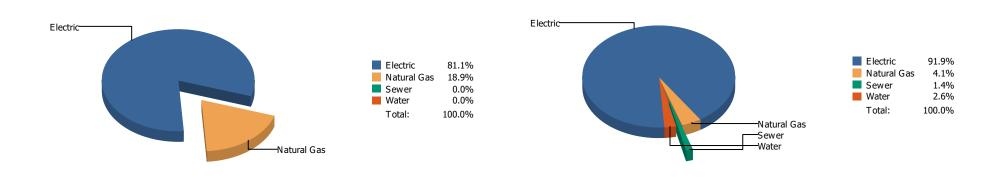
12/11/2019 1:29:33PM Page 23 of 107



Commodity	Common Use	Energy Use	Energy Use / Area	Total Cost	Cost / Unit	Cost / Area
Place: [CLARDY] CLARDY	109 [BUILDING]					
Area: 70,700 SqFt						
Billing Period: Oct 2019						
ELECTRIC	35,234.00 kWh	120,218 KBtu	1.700 KBtu/SqFt	\$4,799.81	\$0.136 /kWh	\$0.068 /SqFt
NATURALGAS	283.00 CCF	29,149 KBtu	0.412 KBtu/SqFt	\$421.65	\$1.490 /CCF	\$0.006 /SqFt
SEWER	178.00 CCF			\$690.08	\$3.877 /CCF	\$0.010 /SqFt
WATER	611.00 CCF			\$2,832.99	\$4.637 /CCF	\$0.040 /SqFt
Totals:		149,367 KBtu	2.113 KBtu/SqFt	\$8,744.53		

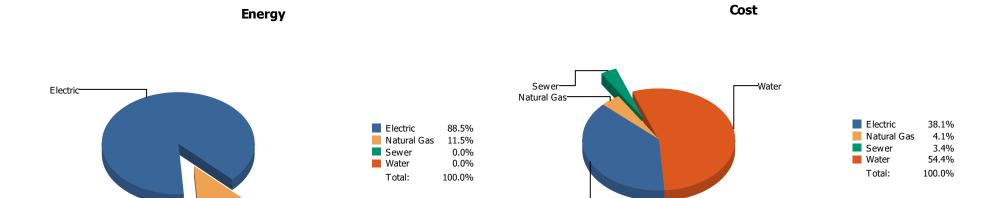
12/11/2019 1:29:33PM Page 24 of 107





Commodity	Common Use	Energy Use	Energy Use / Area	Total Cost	Cost / Unit	Cost / Area
Place: [CLENDENIN] CLEN	NDENIN 149 [BUILD	ING]				
Area: 62,721 SqFt						
Billing Period: Oct 2019						
ELECTRIC	49,525.00 kWh	168,979 KBtu	2.694 KBtu/SqFt	\$7,099.12	\$0.143 /kWh	\$0.113 /SqFt
NATURALGAS	382.00 CCF	39,346 KBtu	0.627 KBtu/SqFt	\$317.11	\$0.830 /CCF	\$0.005 /SqFt
SEWER	2.00 CCF			\$104.85	\$52.425 /CCF	\$0.002 /SqFt
WATER	24.00 CCF			\$200.09	\$8.337 /CCF	\$0.003 /SqFt
Totals:		208,325 KBtu	3.321 KBtu/SqFt	\$7,721.17		

12/11/2019 1:29:33PM Page 25 of 107

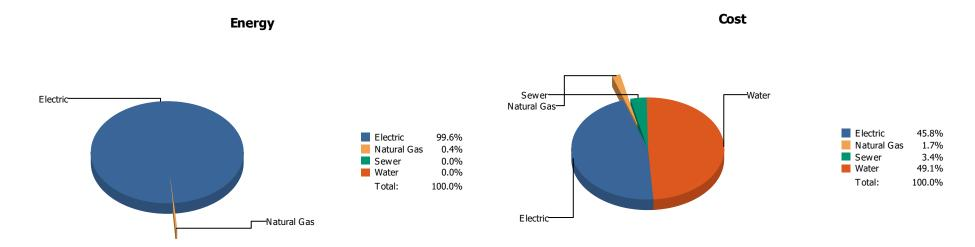


-Natural Gas

E lectric-

Commodity	Common Use	Energy Use	Energy Use / Area	Total Cost	Cost / Unit	Cost / Area
Place: [COLDWELL] COLDW	/ELL 110 [BUILD]	[NG]				
Area: 67,310 SqFt						
Billing Period: Oct 2019						
ELECTRIC	39,855.00 kWh	135,985 KBtu	2.020 KBtu/SqFt	\$4,788.78	\$0.120 /kWh	\$0.071 /SqFt
NATURALGAS	172.00 CCF	17,716 KBtu	0.263 KBtu/SqFt	\$517.51	\$3.009 /CCF	\$0.008 /SqFt
SEWER	70.00 CCF			\$425.72	\$6.082 /CCF	\$0.006 /SqFt
WATER	1,015.00 CCF			\$6,840.61	\$6.740 /CCF	\$0.101 /SqFt
Totals:		153,701 KBtu	2.283 KBtu/SqFt	\$12,572.62		

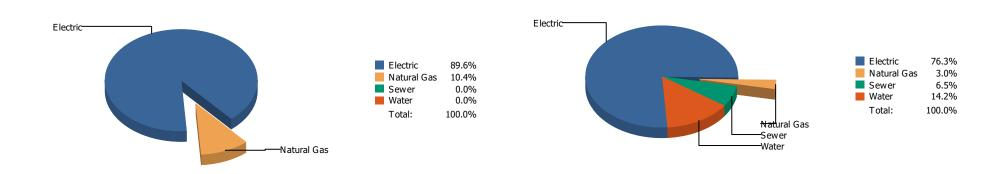
12/11/2019 1:29:33PM Page 26 of 107



Commodity	Common Use	Energy Use	Energy Use / Area	Total Cost	Cost / Unit	Cost / Area
Place: [COLLINS] COLLINS	142 [BUILDING]					
Area: 81,245 SqFt						
Billing Period: Oct 2019						
ELECTRIC	54,671.00 kWh	186,537 KBtu	2.296 KBtu/SqFt	\$8,004.04	\$0.146 /kWh	\$0.098 /SqFt
NATURALGAS	7.00 CCF	721 KBtu	0.009 KBtu/SqFt	\$297.09	\$42.441 /CCF	\$0.004 /SqFt
SEWER	181.00 CCF			\$595.53	\$3.290 /CCF	\$0.007 /SqFt
WATER	1,350.00 CCF			\$8,592.80	\$6.365 /CCF	\$0.106 /SqFt
Totals:		187,258 KBtu	2.305 KBtu/SqFt	\$17,489.46		

12/11/2019 1:29:33PM Page 27 of 107

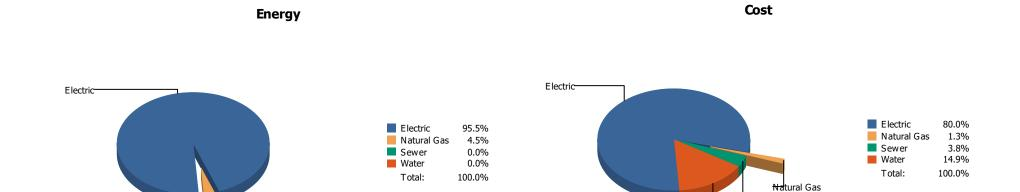




Commodity	Common Use	Energy Use	Energy Use / Area	Total Cost	Cost / Unit	Cost / Area
Place: [COOLEY] COOLEY	111 [BUILDING]					
Area: 95,590 SqFt						
Billing Period: Oct 2019						
ELECTRIC	91,200.00 kWh	311,174 KBtu	3.255 KBtu/SqFt	\$11,325.07	\$0.124 /kWh	\$0.118 /SqFt
NATURALGAS	351.00 CCF	36,153 KBtu	0.378 KBtu/SqFt	\$452.33	\$1.289 /CCF	\$0.005 /SqFt
SEWER	174.00 CCF			\$963.36	\$5.537 /CCF	\$0.010 /SqFt
WATER	499.00 CCF			\$2,111.48	\$4.231 /CCF	\$0.022 /SqFt
Totals:		347,327 KBtu	3.634 KBtu/SqFt	\$14,852.24		

12/11/2019 1:29:33PM Page 28 of 107

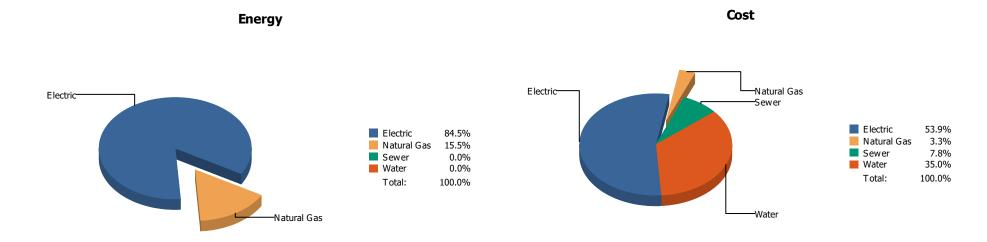
-Sewer -Water



-Natural Gas

Commodity	Common Use	Energy Use	Energy Use / Area	Total Cost	Cost / Unit	Cost / Area
Place: [CORONADO] CORO	NADO 005 [BUILD	[NG]				
Area: 406,757 SqFt						
Billing Period: Oct 2019						
ELECTRIC	277,046.00 kWh	945,281 KBtu	2.324 KBtu/SqFt	\$32,669.25	\$0.118 /kWh	\$0.080 /SqFt
NATURALGAS	432.00 CCF	44,496 KBtu	0.109 KBtu/SqFt	\$538.46	\$1.246 /CCF	\$0.001 /SqFt
SEWER	522.00 CCF			\$1,568.06	\$3.004 /CCF	\$0.004 /SqFt
WATER	1,977.00 CCF			\$6,074.91	\$3.073 /CCF	\$0.015 /SqFt
Totals:		989,777 KBtu	2.433 KBtu/SqFt	\$40,850.68		

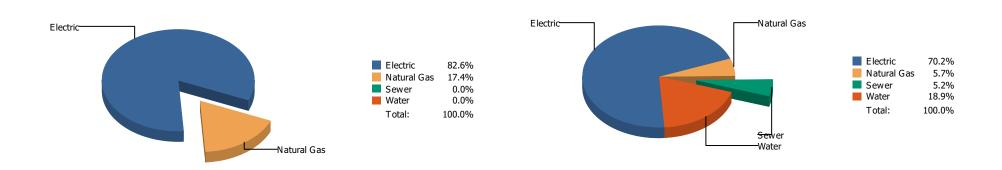
12/11/2019 1:29:33PM Page 29 of 107



Commodity	Common Use	Energy Use	Energy Use / Area	Total Cost	Cost / Unit	Cost / Area
Place: [CROCKETT_1] CRO	CKETT 112 [BUILDIN	IG]				
Area: 92,585 SqFt						
Billing Period: Oct 2019						
ELECTRIC	26,728.00 kWh	91,196 KBtu	0.985 KBtu/SqFt	\$3,615.59	\$0.135 /kWh	\$0.039 /SqFt
NATURALGAS	162.00 CCF	16,686 KBtu	0.180 KBtu/SqFt	\$219.14	\$1.353 /CCF	\$0.002 /SqFt
SEWER	106.00 CCF			\$520.55	\$4.911 /CCF	\$0.006 /SqFt
WATER	417.00 CCF			\$2,347.82	\$5.630 /CCF	\$0.025 /SqFt
Totals:		107,882 KBtu	1.165 KBtu/SqFt	\$6,703.10		

12/11/2019 1:29:33PM Page 30 of 107

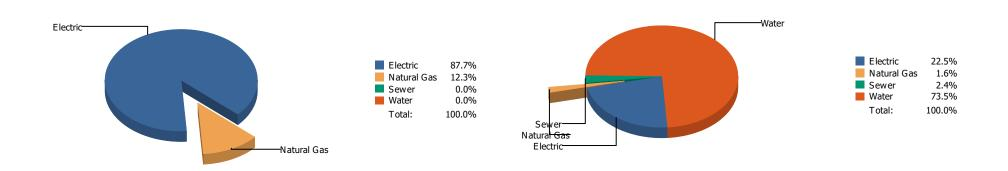




Commodity	Common Use	Energy Use	Energy Use / Area	Total Cost	Cost / Unit	Cost / Area
Place: [CROSBY] CROSBY	113 [BUILDING]					
Area: 83,100 SqFt						
Billing Period: Oct 2019						
ELECTRIC	36,175.00 kWh	123,429 KBtu	1.485 KBtu/SqFt	\$4,982.63	\$0.138 /kWh	\$0.060 /SqFt
NATURALGAS	252.00 CCF	25,956 KBtu	0.312 KBtu/SqFt	\$406.19	\$1.612 /CCF	\$0.005 /SqFt
SEWER	80.00 CCF			\$366.26	\$4.578 /CCF	\$0.004 /SqFt
WATER	286.00 CCF			\$1,343.32	\$4.697 /CCF	\$0.016 /SqFt
Totals:		149,385 KBtu	1.798 KBtu/SqFt	\$7,098.40		

12/11/2019 1:29:33PM Page 31 of 107

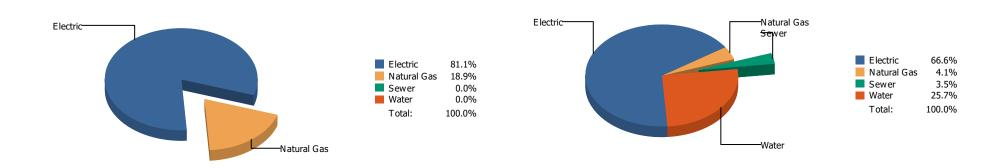




Commodity	Common Use	Energy Use	Energy Use / Area	Total Cost	Cost / Unit	Cost / Area
Place: [DOUGLASS] DOUGL	ASS 114 [BUILDIN	IG]				
Area: 86,903 SqFt						
Billing Period: Oct 2019						
ELECTRIC	39,095.00 kWh	133,392 KBtu	1.535 KBtu/SqFt	\$5,173.50	\$0.132 /kWh	\$0.059 /SqFt
NATURALGAS	182.00 CCF	18,746 KBtu	0.216 KBtu/SqFt	\$376.09	\$2.066 /CCF	\$0.004 /SqFt
SEWER	134.00 CCF			\$553.84	\$4.133 /CCF	\$0.006 /SqFt
WATER	2,417.00 CCF			\$16,924.96	\$7.002 /CCF	\$0.195 /SqFt
Totals:		152,138 KBtu	1.751 KBtu/SqFt	\$23,028.39		

12/11/2019 1:29:33PM Page 32 of 107

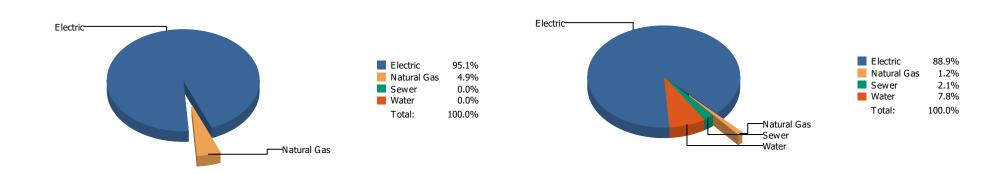




Commodity	Common Use	Energy Use	Energy Use / Area	Total Cost	Cost / Unit	Cost / Area
Place: [DOWELL] DOWELL	115 [BUILDING]					
Area: 55,801 SqFt						
Billing Period: Oct 2019						
ELECTRIC	27,341.00 kWh	93,287 KBtu	1.672 KBtu/SqFt	\$3,887.40	\$0.142 /kWh	\$0.070 /SqFt
NATURALGAS	211.00 CCF	21,733 KBtu	0.389 KBtu/SqFt	\$241.14	\$1.143 /CCF	\$0.004 /SqFt
SEWER	61.00 CCF			\$205.72	\$3.372 /CCF	\$0.004 /SqFt
WATER	277.00 CCF			\$1,500.81	\$5.418 /CCF	\$0.027 /SqFt
Totals:		115,020 KBtu	2.061 KBtu/SqFt	\$5,835.07		

12/11/2019 1:29:33PM Page 33 of 107

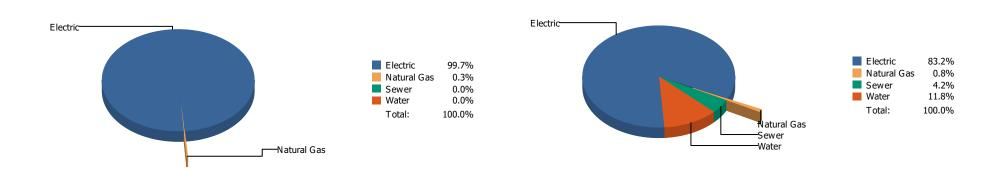




Commodity	Common Use	Energy Use	Energy Use / Area	Total Cost	Cost / Unit	Cost / Area
Place: [DRHORNEDOMIDDLI	ESCHOOL_1] DR. HORNEDO MID	DLE SCHOOL 058 [BI	UILDING]			
Area: 184,871 SqFt						
Billing Period: Oct 2019						
ELECTRIC	143,800.00 kWh	490,646 KBtu	2.654 KBtu/SqFt	\$18,627.70	\$0.130 /kWh	\$0.101 /SqFt
NATURALGAS	248.00 CCF	25,544 KBtu	0.138 KBtu/SqFt	\$257.44	\$1.038 /CCF	\$0.001 /SqFt
SEWER	46.00 CCF			\$437.72	\$9.516 /CCF	\$0.002 /SqFt
WATER	379.00 CCF			\$1,630.13	\$4.301 /CCF	\$0.009 /SqFt
Totals:		516,190 KBtu	2.792 KBtu/SqFt	\$20,952.99		

12/11/2019 1:29:33PM Page 34 of 107

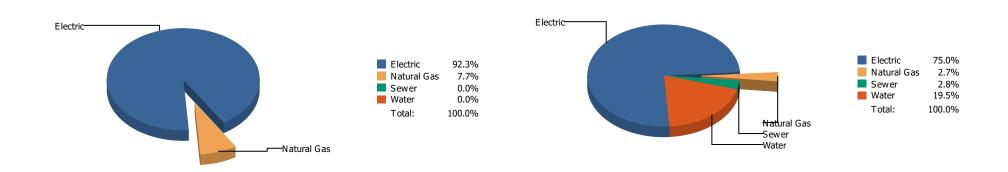




Commodity	Common Use	Energy Use	Energy Use / Area	Total Cost	Cost / Unit	Cost / Area
		D-1107				
Place: [ED-CENTER] ED C	ENTER 919 [BUIL	DINGJ				
Area: 220,243 SqFt						
Billing Period: Oct 2019						
ELECTRIC	281,462.00 kWh	960,348 KBtu	4.360 KBtu/SqFt	\$31,100.44	\$0.110 /kWh	\$0.141 /SqFt
NATURALGAS	29.00 CCF	2,987 KBtu	0.014 KBtu/SqFt	\$307.07	\$10.589 /CCF	\$0.001 /SqFt
SEWER	355.00 CCF			\$1,578.45	\$4.446 /CCF	\$0.007 /SqFt
WATER	915.00 CCF			\$4,399.76	\$4.808 /CCF	\$0.020 /SqFt
Totals:		963,335 KBtu	4.374 KBtu/SqFt	\$37,385.72		

12/11/2019 1:29:33PM Page 35 of 107

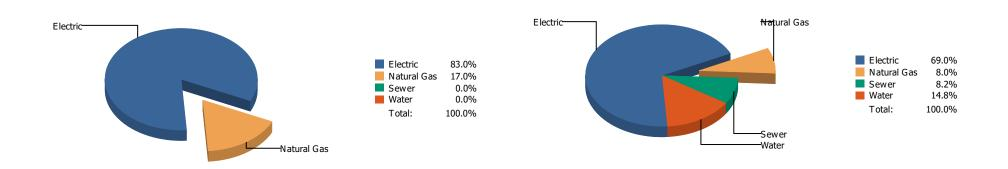




Commodity	Common Use	Energy Use	Energy Use / Area	Total Cost	Cost / Unit	Cost / Area
Place: [EL-PASO-HIGH]	EL PASO HIGH 00	06 [BUILDING]				
Area: 236,062 SqFt						
Billing Period: Oct 2019						
ELECTRIC	229,508.00 kWh	783,081 KBtu	3.317 KBtu/SqFt	\$28,272.07	\$0.123 /kWh	\$0.119 /SqFt
NATURALGAS	636.00 CCF	65,508 KBtu	0.278 KBtu/SqFt	\$1,018.44	\$1.601 /CCF	\$0.004 /SqFt
SEWER	191.00 CCF			\$1,059.82	\$5.549 /CCF	\$0.004 /SqFt
WATER	1,292.00 CCF			\$7,368.68	\$5.703 /CCF	\$0.031 /SqFt
Totals:		848,589 KBtu	3.595 KBtu/SqFt	\$37,719.01		

12/11/2019 1:29:33PM Page 36 of 107

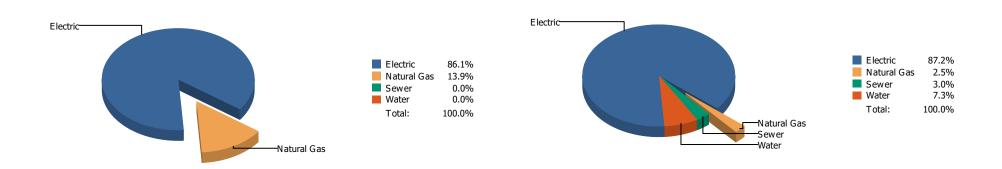




Commodity	Common Use	Energy Use	Energy Use / Area	Total Cost	Cost / Unit	Cost / Area
Place: [FANNIN] FANNIN	116 [BUILDING]					
Area: 73,291 SqFt						
Billing Period: Oct 2019						
ELECTRIC	33,814.00 kWh	115,373 KBtu	1.574 KBtu/SqFt	\$4,706.57	\$0.139 /kWh	\$0.064 /SqFt
NATURALGAS	230.00 CCF	23,690 KBtu	0.323 KBtu/SqFt	\$543.40	\$2.363 /CCF	\$0.007 /SqFt
SEWER	116.00 CCF			\$562.36	\$4.848 /CCF	\$0.008 /SqFt
WATER	241.00 CCF			\$1,007.43	\$4.180 /CCF	\$0.014 /SqFt
Totals:		139,063 KBtu	1.897 KBtu/SqFt	\$6,819.76		

12/11/2019 1:29:33PM Page 37 of 107

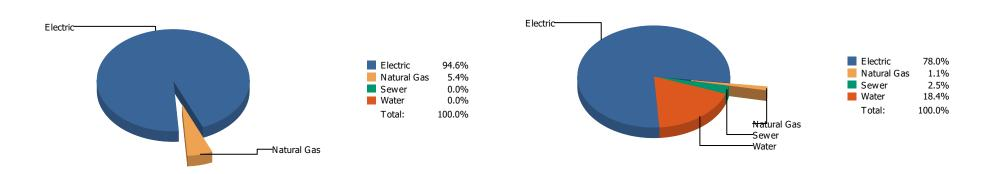




Commodity	Common Use	Energy Use	Energy Use / Area	Total Cost	Cost / Unit	Cost / Area
Place: [FRANKLIN] FRANK	LIN HIGH SCHOOL	010 [BUILDING]				
Area: 329,377 SqFt						
Billing Period: Oct 2019						
ELECTRIC	228,763.00 kWh	780,539 KBtu	2.370 KBtu/SqFt	\$28,876.83	\$0.126 /kWh	\$0.088 /SqFt
NATURALGAS	1,220.00 CCF	125,660 KBtu	0.382 KBtu/SqFt	\$832.92	\$0.683 /CCF	\$0.002 /SqFt
SEWER	309.00 CCF			\$979.50	\$3.170 /CCF	\$0.003 /SqFt
WATER	677.00 CCF			\$2,417.97	\$3.572 /CCF	\$0.007 /SqFt
Totals:		906,199 KBtu	2.751 KBtu/SqFt	\$33,107.22		

12/11/2019 1:29:33PM Page 38 of 107

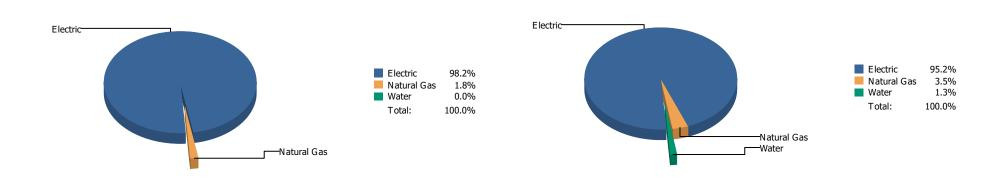




Commodity	Common Use	Energy Use	Energy Use / Area	Total Cost	Cost / Unit	Cost / Area
Place: [FRANKLIN9THGRAD	ECENTER_2] FRANKLIN 9TH GRA	ADE CENTER 053 [B	UILDING]			
Area: 193,158 SqFt						
Billing Period: Oct 2019						
ELECTRIC	144,440.00 kWh	492,829 KBtu	2.551 KBtu/SqFt	\$19,304.06	\$0.134 /kWh	\$0.100 /SqFt
NATURALGAS	271.00 CCF	27,913 KBtu	0.145 KBtu/SqFt	\$267.67	\$0.988 /CCF	\$0.001 /SqFt
SEWER	133.00 CCF			\$616.94	\$4.639 /CCF	\$0.003 /SqFt
WATER	2,059.00 CCF			\$4,544.84	\$2.207 /CCF	\$0.023 /SqFt
Totals:		520,742 KBtu	2.696 KBtu/SqFt	\$24,733.51		

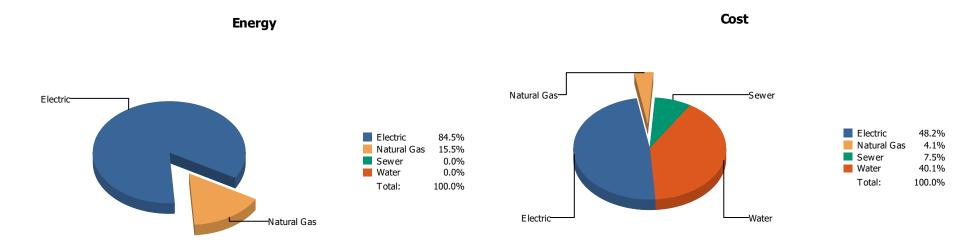
12/11/2019 1:29:33PM Page 39 of 107





Commodity	Common Use	Energy Use	Energy Use / Area	Total Cost	Cost / Unit	Cost / Area
Place: [GAMBLE] JAMES GAI	MBLE WAREHOUSE [BUILDING]					
Area: 53,241 SqFt						
Billing Period: Oct 2019						
ELECTRIC	32,000.00 kWh	109,184 KBtu	2.051 KBtu/SqFt	\$4,223.07	\$0.132 /kWh	\$0.079 /SqFt
NATURALGAS	19.00 CCF	1,957 KBtu	0.037 KBtu/SqFt	\$155.49	\$8.184 /CCF	\$0.003 /SqFt
WATER	0.00 CCF			\$56.66	\$0.000 /CCF	\$0.001 /SqFt
Totals:		111,141 KBtu	2.088 KBtu/SqFt	\$4,435.22		

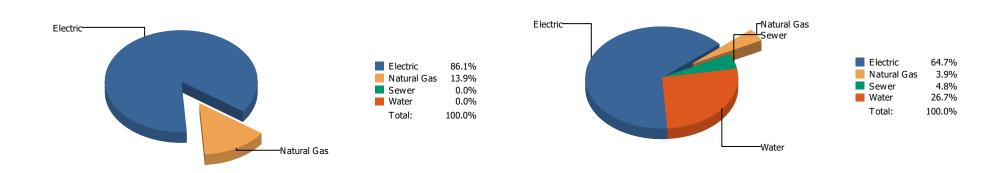
12/11/2019 1:29:33PM Page 40 of 107



Commodity	Common Use	Energy Use	Energy Use / Area	Total Cost	Cost / Unit	Cost / Area
Place: [GREEN] GREEN EL	EMENTARY SCHOOL	162 [BUILDING]				
Area: 88,156 SqFt						
Billing Period: Oct 2019						
ELECTRIC	43,200.00 kWh	147,398 KBtu	1.672 KBtu/SqFt	\$4,798.58	\$0.111 /kWh	\$0.054 /SqFt
NATURALGAS	263.00 CCF	27,089 KBtu	0.307 KBtu/SqFt	\$411.21	\$1.564 /CCF	\$0.005 /SqFt
SEWER	149.00 CCF			\$750.63	\$5.038 /CCF	\$0.008 /SqFt
WATER	710.00 CCF			\$3,995.40	\$5.627 /CCF	\$0.045 /SqFt
Totals:		174,487 KBtu	1.979 KBtu/SqFt	\$9,955.82		

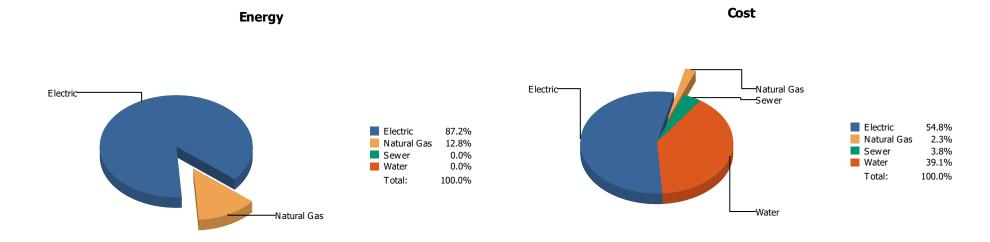
12/11/2019 1:29:33PM Page 41 of 107





Commodity	Common Use	Energy Use	Energy Use / Area	Total Cost	Cost / Unit	Cost / Area
Place: [GUERRERO]	ROSA GUERRERO ELEMENTARY	163 [BUILDING]				
Area: 88,641 SqFt						
Billing Period: Oct 201	9					
ELECTRIC	52,480.00 kWh	179,062 KBtu	2.020 KBtu/SqFt	\$7,020.78	\$0.134 /kWh	\$0.079 /SqFt
NATURALGAS	280.00 CCF	28,840 KBtu	0.325 KBtu/SqFt	\$420.14	\$1.501 /CCF	\$0.005 /SqFt
SEWER	94.00 CCF			\$517.04	\$5.500 /CCF	\$0.006 /SqFt
WATER	877.00 CCF			\$2,895.46	\$3.302 /CCF	\$0.032 /SqFt
Totals:		207,902 KBtu	2.345 KBtu/SqFt	\$10,853.42		

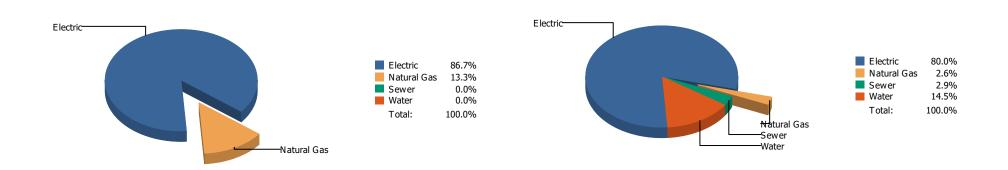
12/11/2019 1:29:33PM Page 42 of 107



Commodity	Common Use	Energy Use	Energy Use / Area	Total Cost	Cost / Unit	Cost / Area
Place: [GUILLEN] GUILLEN	044 [BUILDING]					
Area: 223,773 SqFt						
Billing Period: Oct 2019						
ELECTRIC	106,679.00 kWh	363,989 KBtu	1.627 KBtu/SqFt	\$12,788.14	\$0.120 /kWh	\$0.057 /SqFt
NATURALGAS	520.00 CCF	53,560 KBtu	0.239 KBtu/SqFt	\$528.59	\$1.017 /CCF	\$0.002 /SqFt
SEWER	272.00 CCF			\$883.72	\$3.249 /CCF	\$0.004 /SqFt
WATER	1,777.00 CCF			\$9,130.09	\$5.138 /CCF	\$0.041 /SqFt
Totals:		417,549 KBtu	1.866 KBtu/SqFt	\$23,330.54		

12/11/2019 1:29:33PM Page 43 of 107

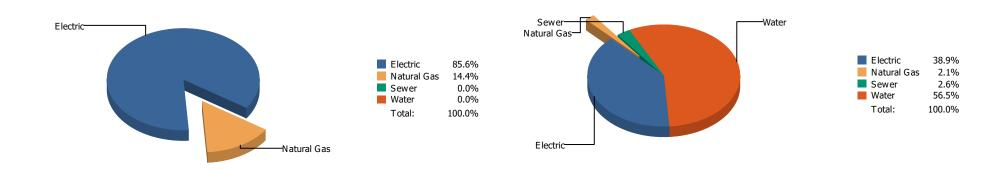




Commodity	Common Use	Energy Use	Energy Use / Area	Total Cost	Cost / Unit	Cost / Area
Place: [HART] HART	118 [BUILDING]					
Area: 63,357 SqFt						
Billing Period: Oct 2019						
ELECTRIC	70,320.00 kWh	239,932 KBtu	3.787 KBtu/SqFt	\$9,590.93	\$0.136 /kWh	\$0.151 /SqFt
NATURALGAS	358.00 CCF	36,874 KBtu	0.582 KBtu/SqFt	\$308.84	\$0.863 /CCF	\$0.005 /SqFt
SEWER	61.00 CCF			\$348.33	\$5.710 /CCF	\$0.005 /SqFt
WATER	353.00 CCF			\$1,735.65	\$4.917 /CCF	\$0.027 /SqFt
Totals:		276,806 KBtu	4.369 KBtu/SqFt	\$11,983.75		

12/11/2019 1:29:33PM Page 44 of 107

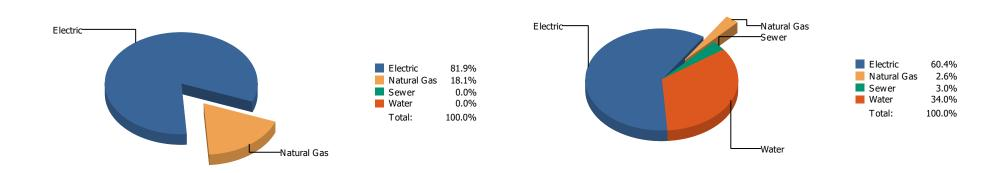




Commodity	Common Use	Energy Use	Energy Use / Area	Total Cost	Cost / Unit	Cost / Area
Place: [HAWKINS] HAWKIN	S 119 [BUILDING]					
Area: 57,207 SqFt						
Billing Period: Oct 2019						
ELECTRIC	37,610.00 kWh	128,325 KBtu	2.243 KBtu/SqFt	\$4,575.45	\$0.122 /kWh	\$0.080 /SqFt
NATURALGAS	210.00 CCF	21,630 KBtu	0.378 KBtu/SqFt	\$241.74	\$1.151 /CCF	\$0.004 /SqFt
SEWER	50.00 CCF			\$304.46	\$6.089 /CCF	\$0.005 /SqFt
WATER	968.00 CCF			\$6,640.97	\$6.861 /CCF	\$0.116 /SqFt
Totals:		149,955 KBtu	2.621 KBtu/SqFt	\$11,762.62		

12/11/2019 1:29:33PM Page 45 of 107

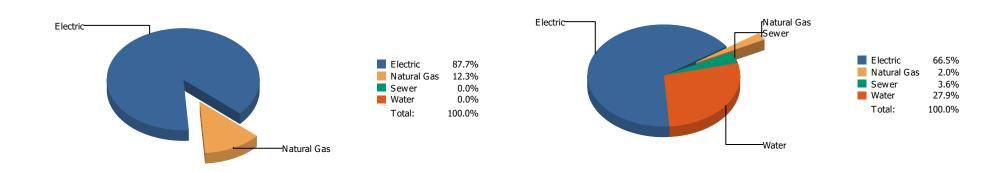




Commodity	Common Use	Energy Use	Energy Use / Area	Total Cost	Cost / Unit	Cost / Area
Place: [HENDERSO] HEND	ERSON 041 [BUILDI	NG]				
Area: 145,254 SqFt						
Billing Period: Oct 2019						
ELECTRIC	61,012.00 kWh	208,173 KBtu	1.433 KBtu/SqFt	\$8,085.53	\$0.133 /kWh	\$0.055 /SqFt
NATURALGAS	448.00 CCF	46,144 KBtu	0.318 KBtu/SqFt	\$349.11	\$0.779 /CCF	\$0.002 /SqFt
SEWER	147.00 CCF			\$403.55	\$2.745 /CCF	\$0.003 /SqFt
WATER	930.00 CCF			\$4,558.76	\$4.902 /CCF	\$0.031 /SqFt
Totals:		254,317 KBtu	1.751 KBtu/SqFt	\$13,396.95		

12/11/2019 1:29:33PM Page 46 of 107






Commodity	Common Use	Energy Use	Energy Use / Area	Total Cost	Cost / Unit	Cost / Area
Place: [HERRERA_1] HERF	RERA ELEMENTARY	174 [BUILDING]				
Area: 86,275 SqFt						
Billing Period: Oct 2019						
ELECTRIC	78,200.00 kWh	266,818 KBtu	3.093 KBtu/SqFt	\$10,251.82	\$0.131 /kWh	\$0.119 /SqFt
NATURALGAS	363.00 CCF	37,389 KBtu	0.433 KBtu/SqFt	\$310.77	\$0.856 /CCF	\$0.004 /SqFt
SEWER	104.00 CCF			\$557.20	\$5.358 /CCF	\$0.006 /SqFt
WATER	854.00 CCF			\$4,299.07	\$5.034 /CCF	\$0.050 /SqFt
Totals:		304,207 KBtu	3.526 KBtu/SqFt	\$15,418.86		

12/11/2019 1:29:33PM Page 47 of 107

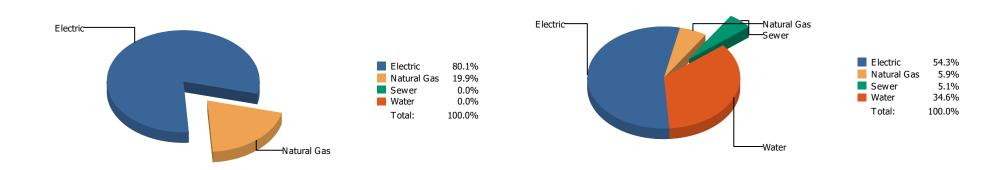




Commodity	Common Use	Energy Use	Energy Use / Area	Total Cost	Cost / Unit	Cost / Area
Place: [HIGHLAND] HIGH	HLAND/ANNEX 120 [E	BUILDING]				
Area: 33,705 SqFt						
Billing Period: Oct 2019						
ELECTRIC	34,320.00 kWh	117,100 KBtu	3.474 KBtu/SqFt	\$2,822.31	\$0.082 /kWh	\$0.084 /SqFt
Totals:		117,100 KBtu	3.474 KBtu/SqFt	\$2,822.31		

12/11/2019 1:29:33PM Page 48 of 107

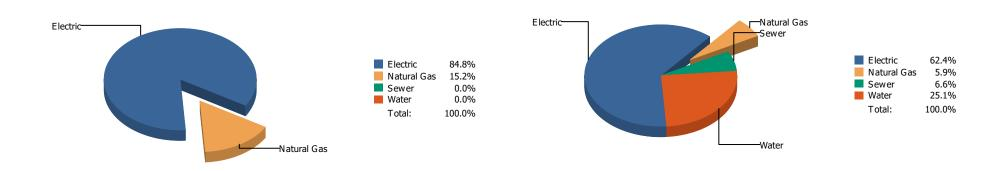




Commodity	Common Use	Energy Use	Energy Use / Area	Total Cost	Cost / Unit	Cost / Area
Place: [HILLSIDE] HILLSID	E 121 [BUILDING]					
Area: 80,656 SqFt						
Billing Period: Oct 2019						
ELECTRIC	36,296.00 kWh	123,842 KBtu	1.535 KBtu/SqFt	\$5,254.34	\$0.145 /kWh	\$0.065 /SqFt
NATURALGAS	298.00 CCF	30,694 KBtu	0.381 KBtu/SqFt	\$575.34	\$1.931 /CCF	\$0.007 /SqFt
SEWER	83.00 CCF			\$494.38	\$5.956 /CCF	\$0.006 /SqFt
WATER	606.00 CCF			\$3,346.07	\$5.522 /CCF	\$0.041 /SqFt
Totals:		154,536 KBtu	1.916 KBtu/SqFt	\$9,670.13		

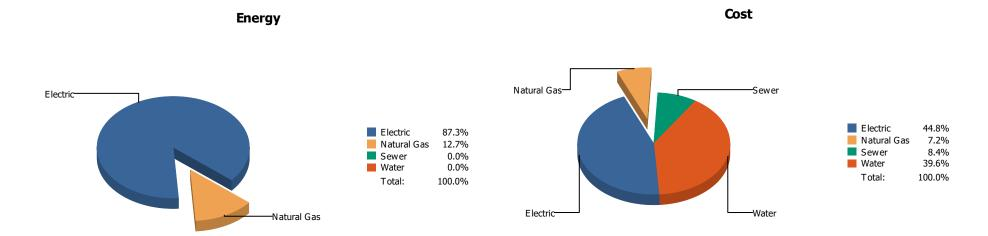
12/11/2019 1:29:33PM Page 49 of 107





Commodity	Common Use	Energy Use	Energy Use / Area	Total Cost	Cost / Unit	Cost / Area
Place: [HOUSTON] HOUSTO	N 122 [BUILDING]					
Area: 84,178 SqFt						
Billing Period: Oct 2019						
ELECTRIC	30,600.00 kWh	104,407 KBtu	1.240 KBtu/SqFt	\$3,977.48	\$0.130 /kWh	\$0.047 /SqFt
NATURALGAS	182.00 CCF	18,746 KBtu	0.223 KBtu/SqFt	\$375.02	\$2.061 /CCF	\$0.004 /SqFt
SEWER	48.00 CCF			\$422.28	\$8.798 /CCF	\$0.005 /SqFt
WATER	361.00 CCF			\$1,604.26	\$4.444 /CCF	\$0.019 /SqFt
Totals:		123,153 KBtu	1.463 KBtu/SqFt	\$6,379.04		

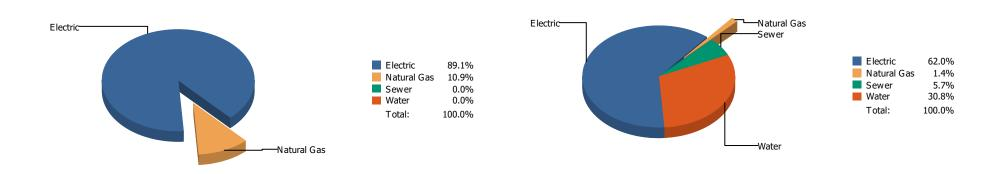
12/11/2019 1:29:33PM Page 50 of 107



Commodity	Common Use	Energy Use	Energy Use / Area	Total Cost	Cost / Unit	Cost / Area
Place: [HUGHEY] HUGHEY	123 [BUILDING]					
Area: 74,815 SqFt						
Billing Period: Oct 2019						
ELECTRIC	42,988.00 kWh	146,675 KBtu	1.961 KBtu/SqFt	\$6,082.68	\$0.141 /kWh	\$0.081 /SqFt
NATURALGAS	207.00 CCF	21,321 KBtu	0.285 KBtu/SqFt	\$975.47	\$4.712 /CCF	\$0.013 /SqFt
SEWER	350.00 CCF			\$1,145.13	\$3.272 /CCF	\$0.015 /SqFt
WATER	1,168.00 CCF			\$5,386.25	\$4.612 /CCF	\$0.072 /SqFt
Totals:		167,996 KBtu	2.245 KBtu/SqFt	\$13,589.53		

12/11/2019 1:29:33PM Page 51 of 107

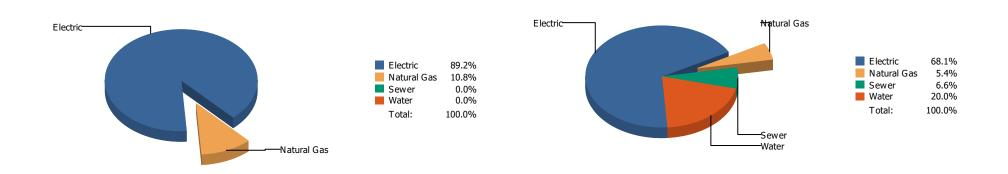




Commodity	Common Use	Energy Use	Energy Use / Area	Total Cost	Cost / Unit	Cost / Area
Place: [IRVIN] IRVIN	008 [BUILDING]					
Area: 303,804 SqFt						
Billing Period: Oct 2019						
ELECTRIC	131,264.00 kWh	447,873 KBtu	1.474 KBtu/SqFt	\$16,461.14	\$0.125 /kWh	\$0.054 /SqFt
NATURALGAS	534.00 CCF	55,002 KBtu	0.181 KBtu/SqFt	\$384.08	\$0.719 /CCF	\$0.001 /SqFt
SEWER	633.00 CCF			\$1,526.65	\$2.412 /CCF	\$0.005 /SqFt
WATER	2,004.00 CCF			\$8,187.78	\$4.086 /CCF	\$0.027 /SqFt
Totals:		502,875 KBtu	1.655 KBtu/SqFt	\$26,559.65		

12/11/2019 1:29:33PM Page 52 of 107

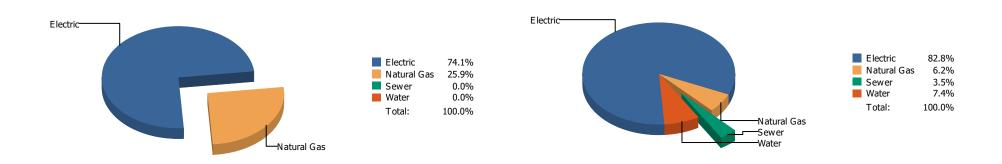




Commodity	Common Use	Energy Use	Energy Use / Area	Total Cost	Cost / Unit	Cost / Area
Place: [JEFFERSN] JEFFERS	ON 009 [BUILDING	7]				
Area: 257,708 SqFt						
Billing Period: Oct 2019						
ELECTRIC	170,874.00 kWh	583,022 KBtu	2.262 KBtu/SqFt	\$18,846.95	\$0.110 /kWh	\$0.073 /SqFt
NATURALGAS	682.00 CCF	70,246 KBtu	0.273 KBtu/SqFt	\$1,483.54	\$2.175 /CCF	\$0.005 /SqFt
SEWER	612.00 CCF			\$1,818.34	\$2.971 /CCF	\$0.007 /SqFt
WATER	1,435.00 CCF			\$5,527.76	\$3.852 /CCF	\$0.021 /SqFt
Totals:		653,268 KBtu	2.535 KBtu/SqFt	\$27,676.59		

12/11/2019 1:29:33PM Page 53 of 107

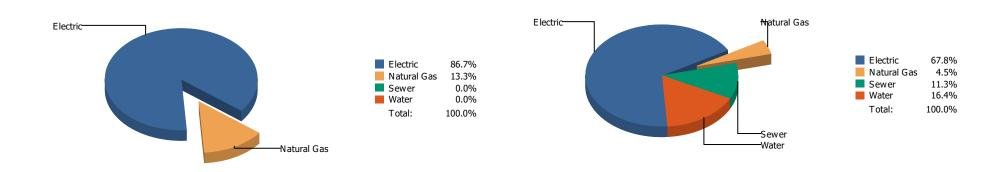




Commodity	Common Use	Energy Use	Energy Use / Area	Total Cost	Cost / Unit	Cost / Area
Place: [JOHNSON] L.B. JOH	NSON 155 [BUILDIN	IG]				
Area: 87,993 SqFt						
Billing Period: Oct 2019						
ELECTRIC	73,800.00 kWh	251,806 KBtu	2.862 KBtu/SqFt	\$8,903.45	\$0.121 /kWh	\$0.101 /SqFt
NATURALGAS	853.00 CCF	87,859 KBtu	0.998 KBtu/SqFt	\$666.29	\$0.781 /CCF	\$0.008 /SqFt
SEWER	77.00 CCF			\$381.29	\$4.952 /CCF	\$0.004 /SqFt
WATER	223.00 CCF			\$800.78	\$3.591 /CCF	\$0.009 /SqFt
Totals:		339,665 KBtu	3.860 KBtu/SqFt	\$10,751.81		

12/11/2019 1:29:33PM Page 54 of 107

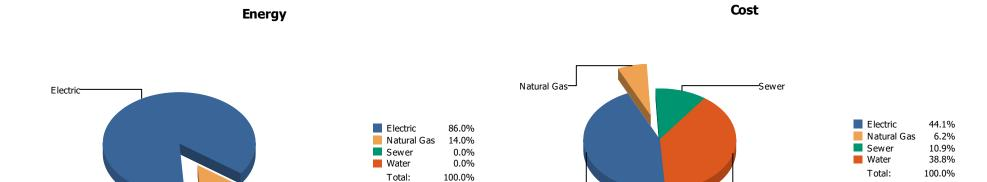




Commodity	Common Use	Energy Use	Energy Use / Area	Total Cost	Cost / Unit	Cost / Area
Place: [KOHLBERG] KOHLB	ERG ELEMENTARY [BUILDING]					
Area: 99,884 SqFt						
Billing Period: Oct 2019						
ELECTRIC	44,640.00 kWh	152,312 KBtu	1.525 KBtu/SqFt	\$6,015.20	\$0.135 /kWh	\$0.060 /SqFt
NATURALGAS	227.00 CCF	23,381 KBtu	0.234 KBtu/SqFt	\$396.38	\$1.746 /CCF	\$0.004 /SqFt
SEWER	342.00 CCF			\$1,007.25	\$2.945 /CCF	\$0.010 /SqFt
WATER	527.00 CCF			\$1,458.91	\$2.768 /CCF	\$0.014 /SqFt
Totals:		175,693 KBtu	1.759 KBtu/SqFt	\$8,877.74		

12/11/2019 1:29:33PM Page 55 of 107

-Water



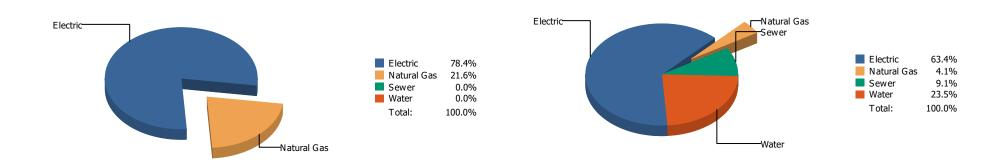
-Natural Gas

Electric-

Commodity	Common Use	Energy Use	Energy Use / Area	Total Cost	Cost / Unit	Cost / Area
Place: [LAMAR] LAMAR	125 [BUILDING]					
Area: 76,252 SqFt						
Billing Period: Oct 2019						
ELECTRIC	29,100.00 kWh	99,289 KBtu	1.302 KBtu/SqFt	\$3,610.35	\$0.124 /kWh	\$0.047 /SqFt
NATURALGAS	157.00 CCF	16,171 KBtu	0.212 KBtu/SqFt	\$510.89	\$3.254 /CCF	\$0.007 /SqFt
SEWER	168.00 CCF			\$892.15	\$5.310 /CCF	\$0.012 /SqFt
WATER	702.00 CCF			\$3,174.07	\$4.521 /CCF	\$0.042 /SqFt
Totals:		115,460 KBtu	1.514 KBtu/SqFt	\$8,187.46		

12/11/2019 1:29:33PM Page 56 of 107

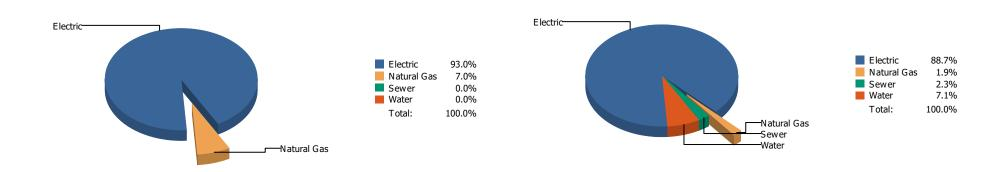




Commodity	Common Use	Energy Use	Energy Use / Area	Total Cost	Cost / Unit	Cost / Area
Place: [LEE] LEE	150 [BUILDING]					
Area: 78,368 SqFt						
Billing Period: Oct 2019						
ELECTRIC	27,900.00 kWh	95,195 KBtu	1.215 KBtu/SqFt	\$4,036.62	\$0.145 /kWh	\$0.051 /SqFt
NATURALGAS	254.00 CCF	26,162 KBtu	0.334 KBtu/SqFt	\$260.10	\$1.024 /CCF	\$0.003 /SqFt
SEWER	76.00 CCF			\$579.58	\$7.626 /CCF	\$0.007 /SqFt
WATER	287.00 CCF			\$1,495.33	\$5.210 /CCF	\$0.019 /SqFt
Totals:		121,357 KBtu	1.549 KBtu/SqFt	\$6,371.63		

12/11/2019 1:29:33PM Page 57 of 107

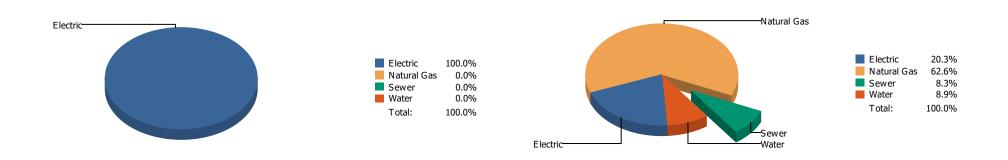




Commodity	Common Use	Energy Use	Energy Use / Area	Total Cost	Cost / Unit	Cost / Area
Place: [LINCOLN] LINCOLN	051 [BUILDING]					
Area: 163,678 SqFt						
Billing Period: Oct 2019						
ELECTRIC	184,491.00 kWh	629,483 KBtu	3.846 KBtu/SqFt	\$16,299.70	\$0.088 /kWh	\$0.100 /SqFt
NATURALGAS	463.00 CCF	47,689 KBtu	0.291 KBtu/SqFt	\$355.88	\$0.769 /CCF	\$0.002 /SqFt
SEWER	99.00 CCF			\$426.61	\$4.309 /CCF	\$0.003 /SqFt
WATER	317.00 CCF			\$1,299.92	\$4.101 /CCF	\$0.008 /SqFt
Totals:		677,172 KBtu	4.137 KBtu/SqFt	\$18,382.11		

12/11/2019 1:29:33PM Page 58 of 107

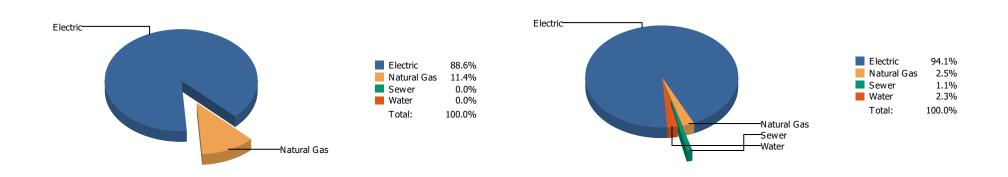




Commodity	Common Use	Energy Use	Energy Use / Area	Total Cost	Cost / Unit	Cost / Area
Place: [LIVE-MAT] LIVE M	ATERIAL CENTER 929	[BUILDING]				
Area: 2,483 SqFt						
Billing Period: Oct 2019						
ELECTRIC	477.00 kWh	1,628 KBtu	0.655 KBtu/SqFt	\$95.15	\$0.199 /kWh	\$0.038 /SqFt
NATURALGAS	0.00 CCF	0 KBtu	0.000 KBtu/SqFt	\$293.98	\$0.000 /CCF	\$0.118 /SqFt
SEWER	3.00 CCF			\$38.88	\$12.960 /CCF	\$0.016 /SqFt
WATER	7.00 CCF			\$41.62	\$5.946 /CCF	\$0.017 /SqFt
Totals:		1,628 KBtu	0.655 KBtu/SqFt	\$469.63		

12/11/2019 1:29:33PM Page 59 of 107

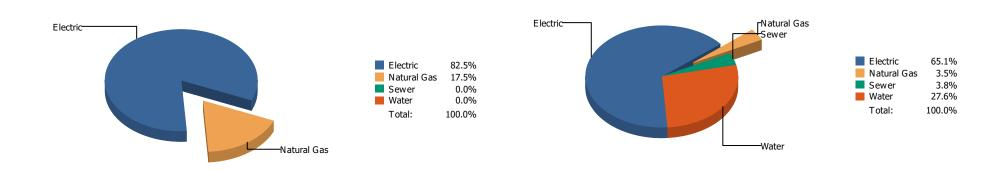




Commodity	Common Use	Energy Use	Energy Use / Area	Total Cost	Cost / Unit	Cost / Area
Place: [LOGAN] LOGAN	128 [BUILDING]					
Area: 72,248 SqFt						
Billing Period: Oct 2019						
ELECTRIC	67,000.00 kWh	228,604 KBtu	3.164 KBtu/SqFt	\$10,461.16	\$0.156 /kWh	\$0.145 /SqFt
NATURALGAS	286.00 CCF	29,458 KBtu	0.408 KBtu/SqFt	\$274.35	\$0.959 /CCF	\$0.004 /SqFt
SEWER	11.00 CCF			\$123.39	\$11.217 /CCF	\$0.002 /SqFt
WATER	63.00 CCF			\$253.45	\$4.023 /CCF	\$0.004 /SqFt
Totals:		258,062 KBtu	3.572 KBtu/SqFt	\$11,112.35		

12/11/2019 1:29:33PM Page 60 of 107

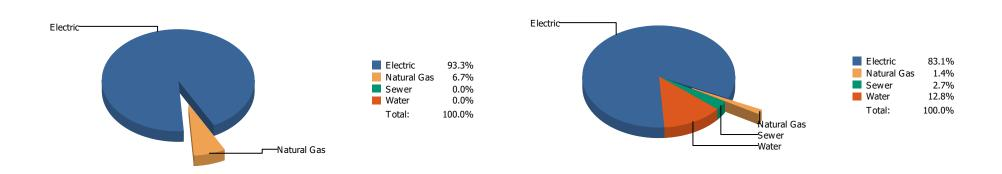




Commodity	Common Use	Energy Use	Energy Use / Area	Total Cost	Cost / Unit	Cost / Area
Place: [LUNDY_2] LUNDY	177 [BU]	LDING]				
Area: 112,731 SqFt						
Billing Period: Oct 2019						
ELECTRIC	80,400.00 kWh	274,325 KBtu	2.433 KBtu/SqFt	\$10,269.50	\$0.128 /kWh	\$0.091 /SqFt
NATURALGAS	564.00 CCF	58,092 KBtu	0.515 KBtu/SqFt	\$545.17	\$0.967 /CCF	\$0.005 /SqFt
SEWER	124.00 CCF			\$598.40	\$4.826 /CCF	\$0.005 /SqFt
WATER	863.00 CCF			\$4,356.07	\$5.048 /CCF	\$0.039 /SqFt
Totals:		332,417 KBtu	2.949 KBtu/SqFt	\$15,769.14		

12/11/2019 1:29:33PM Page 61 of 107






Commodity	Common Use	Energy Use	Energy Use / Area	Total Cost	Cost / Unit	Cost / Area
Place: [MAC] MACARTHUR	129 [BUILDING]					
Area: 143,341 SqFt						
Billing Period: Oct 2019						
ELECTRIC	110,160.00 kWh	375,866 KBtu	2.622 KBtu/SqFt	\$15,297.45	\$0.139 /kWh	\$0.107 /SqFt
NATURALGAS	260.00 CCF	26,780 KBtu	0.187 KBtu/SqFt	\$264.29	\$1.017 /CCF	\$0.002 /SqFt
SEWER	130.00 CCF			\$490.47	\$3.773 /CCF	\$0.003 /SqFt
WATER	503.00 CCF			\$2,350.79	\$4.674 /CCF	\$0.016 /SqFt
Totals:		402,646 KBtu	2.809 KBtu/SqFt	\$18,403.00		

12/11/2019 1:29:33PM Page 62 of 107

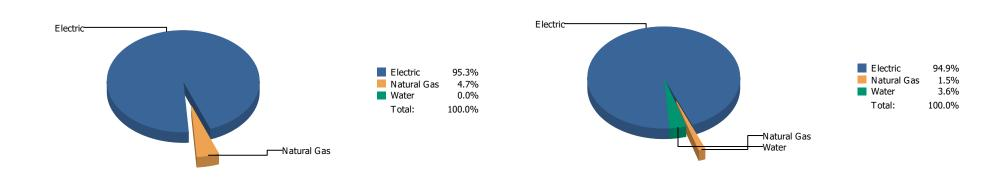




Commodity	Common Use	Energy Use	Energy Use / Area	Total Cost	Cost / Unit	Cost / Area
Place: [MAGOFFIN] MAGOF	FIN 047 [BUILDIN	<b>G</b> ]				
Area: 76,378 SqFt						
Billing Period: Oct 2019						
ELECTRIC	23,045.00 kWh	78,630 KBtu	1.029 KBtu/SqFt	\$3,066.18	\$0.133 /kWh	\$0.040 /SqFt
NATURALGAS	85.00 CCF	8,755 KBtu	0.115 KBtu/SqFt	\$185.26	\$2.180 /CCF	\$0.002 /SqFt
SEWER	32.00 CCF			\$408.88	\$12.778 /CCF	\$0.005 /SqFt
WATER	230.00 CCF			\$1,267.30	\$5.510 /CCF	\$0.017 /SqFt
Totals:		87,385 KBtu	1.144 KBtu/SqFt	\$4,927.62		

12/11/2019 1:29:33PM Page 63 of 107

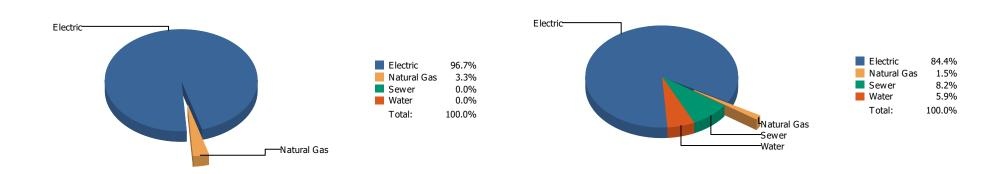




Commodity	Common Use	Energy Use	Energy Use / Area	Total Cost	Cost / Unit	Cost / Area		
Place: [MAGOFFINNEWMIDDLESCHOOL] MAGOFFIN NEW MIDDLE SCHOOL [BUILDING]								
Area: 116,136 SqFt								
Billing Period: Oct 2019								
ELECTRIC	119,800.00 kWh	408,758 KBtu	3.520 KBtu/SqFt	\$15,354.75	\$0.128 /kWh	\$0.132 /SqFt		
NATURALGAS	197.00 CCF	20,291 KBtu	0.175 KBtu/SqFt	\$234.71	\$1.191 /CCF	\$0.002 /SqFt		
WATER	38.00 CCF			\$583.27	\$15.349 /CCF	\$0.005 /SqFt		
Totals:		429,049 KBtu	3.694 KBtu/SqFt	\$16,172.73				

12/11/2019 1:29:33PM Page 64 of 107

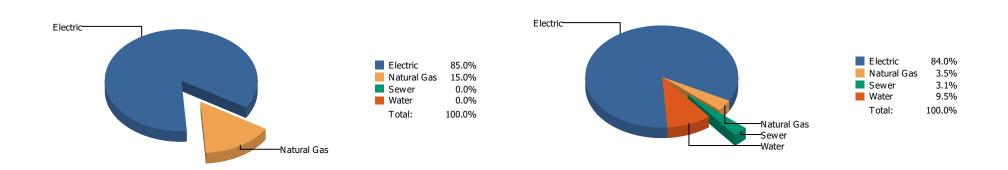




Commodity	Common Use	Energy Use	Energy Use / Area	Total Cost	Cost / Unit	Cost / Area
Place: [MAXINE] MAXINE	SILVA HEALTH MAGNET 011	[BUILDING]				
Area: 80,909 SqFt						
Billing Period: Oct 2019						
ELECTRIC	96,300.00 kWh	328,576 KBtu	4.061 KBtu/SqFt	\$11,202.04	\$0.116 /kWh	\$0.138 /SqFt
NATURALGAS	108.00 CCF	11,124 KBtu	0.137 KBtu/SqFt	\$195.72	\$1.812 /CCF	\$0.002 /SqFt
SEWER	423.00 CCF			\$1,094.05	\$2.586 /CCF	\$0.014 /SqFt
WATER	235.00 CCF			\$784.91	\$3.340 /CCF	\$0.010 /SqFt
Totals:		339,700 KBtu	4.199 KBtu/SqFt	\$13,276.72		

12/11/2019 1:29:33PM Page 65 of 107






Commodity	Common Use	Energy Use	Energy Use / Area	Total Cost	Cost / Unit	Cost / Area
Place: [MESITA] MESITA	130 [BUILDING]					
Area: 100,583 SqFt						
Billing Period: Oct 2019						
ELECTRIC	127,320.00 kWh	434,416 KBtu	4.319 KBtu/SqFt	\$15,004.93	\$0.118 /kWh	\$0.149 /SqFt
NATURALGAS	743.00 CCF	76,529 KBtu	0.761 KBtu/SqFt	\$619.66	\$0.834 /CCF	\$0.006 /SqFt
SEWER	100.00 CCF			\$548.96	\$5.490 /CCF	\$0.005 /SqFt
WATER	325.00 CCF			\$1,691.29	\$5.204 /CCF	\$0.017 /SqFt
Totals:		510,945 KBtu	5.080 KBtu/SqFt	\$17,864.84		

12/11/2019 1:29:33PM Page 66 of 107

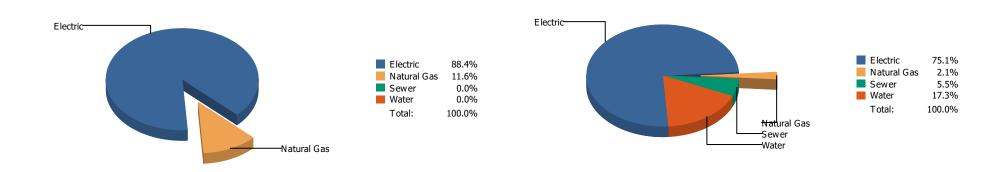




Commodity	Common Use	Energy Use	Energy Use / Area	Total Cost	Cost / Unit	Cost / Area
Place: [MILAM] MILAM	131 [BUILDING]					
Area: 63,641 SqFt						
Billing Period: Oct 2019						
ELECTRIC	24,480.00 kWh	83,526 KBtu	1.312 KBtu/SqFt	\$3,968.06	\$0.162 /kWh	\$0.062 /SqFt
SEWER	71.00 CCF			\$368.93	\$5.196 /CCF	\$0.006 /SqFt
WATER	228.00 CCF			\$827.33	\$3.629 /CCF	\$0.013 /SqFt
Totals:		83,526 KBtu	1.312 KBtu/SqFt	\$5,164.32		

12/11/2019 1:29:33PM Page 67 of 107

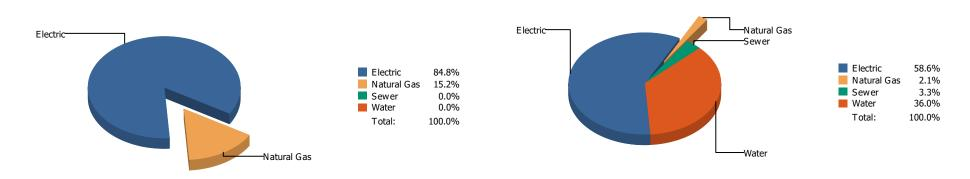




Commodity	Common Use	Energy Use	Energy Use / Area	Total Cost	Cost / Unit	Cost / Area
Place: [MOREHEAD] M	OREHEAD 046 [BUIL	DING]				
Area: 119,353 SqFt						
Billing Period: Oct 2019						
ELECTRIC	106,144.00 kWh	362,163 KBtu	3.034 KBtu/SqFt	\$12,879.23	\$0.121 /kWh	\$0.108 /SqFt
NATURALGAS	461.00 CCF	47,483 KBtu	0.398 KBtu/SqFt	\$352.28	\$0.764 /CCF	\$0.003 /SqFt
SEWER	295.00 CCF			\$950.66	\$3.223 /CCF	\$0.008 /SqFt
WATER	1,351.00 CCF			\$2,961.65	\$2.192 /CCF	\$0.025 /SqFt
Totals:		409,646 KBtu	3.432 KBtu/SqFt	\$17,143.82		

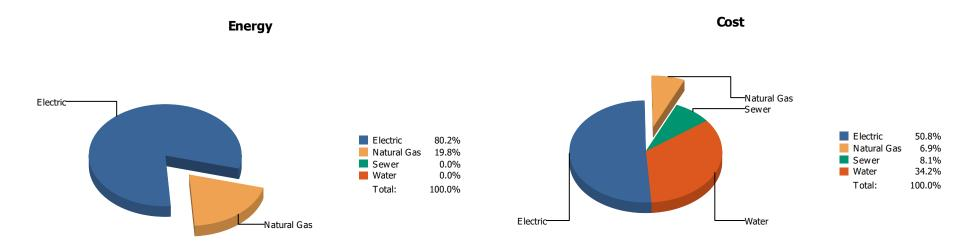
12/11/2019 1:29:33PM Page 68 of 107





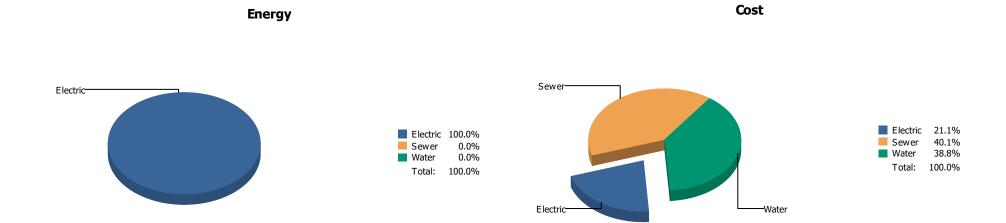
Commodity	Common Use	Energy Use	Energy Use / Area	Total Cost	Cost / Unit	Cost / Area
Place: [MOYE_2] HR MOYE	[BUILDING]					
Area: 93,197 SqFt						
Billing Period: Oct 2019						
ELECTRIC	55,680.00 kWh	189,980 KBtu	2.038 KBtu/SqFt	\$8,373.74	\$0.150 /kWh	\$0.090 /SqFt
NATURALGAS	330.00 CCF	33,990 KBtu	0.365 KBtu/SqFt	\$293.96	\$0.891 /CCF	\$0.003 /SqFt
SEWER	65.00 CCF			\$476.86	\$7.336 /CCF	\$0.005 /SqFt
WATER	700.00 CCF			\$5,138.07	\$7.340 /CCF	\$0.055 /SqFt
Totals:		223,970 KBtu	2.403 KBtu/SqFt	\$14,282.63		

12/11/2019 1:29:33PM Page 69 of 107



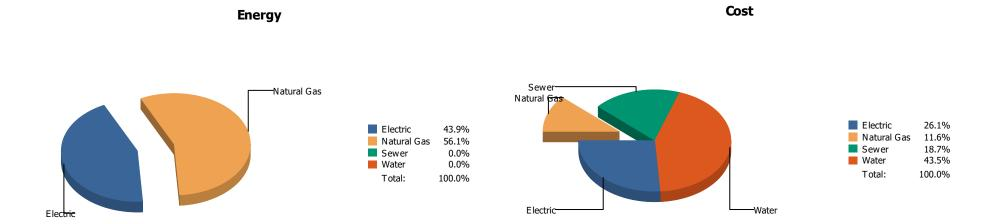
Commodity	Common Use	Energy Use	Energy Use / Area	Total Cost	Cost / Unit	Cost / Area
Place: [MULTI-MEDIACENTE	R] MULTI-MEDIA CENTER	[BUILDING]				
Area: 27,633 SqFt						
Billing Period: Oct 2019						
ELECTRIC	11,630.00 kWh	39,682 KBtu	1.436 KBtu/SqFt	\$1,389.89	\$0.120 /kWh	\$0.050 /SqFt
NATURALGAS	95.00 CCF	9,785 KBtu	0.354 KBtu/SqFt	\$189.85	\$1.998 /CCF	\$0.007 /SqFt
SEWER	59.00 CCF			\$222.27	\$3.767 /CCF	\$0.008 /SqFt
WATER	197.00 CCF			\$935.06	\$4.746 /CCF	\$0.034 /SqFt
Totals:		49,467 KBtu	1.790 KBtu/SqFt	\$2,737.07		

12/11/2019 1:29:33PM Page 70 of 107



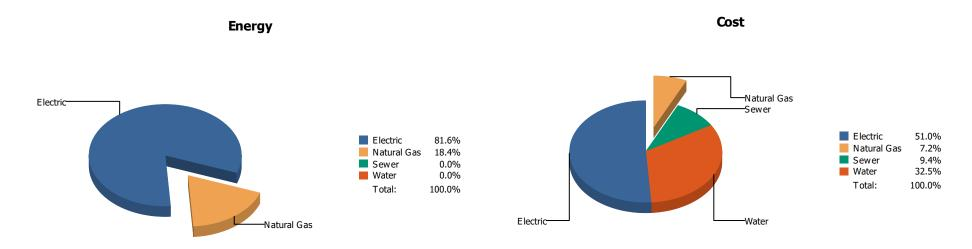
Commodity	Common Use	Energy Use	Energy Use / Area	Total Cost	Cost / Unit	Cost / Area
Place: [NE-AREA-OFFICES	6] N.E. AREA OFFICES	882 [BUILDING]				
Area: 7,328 SqFt						
Billing Period: Oct 2019						
ELECTRIC	120.00 kWh	409 KBtu	0.056 KBtu/SqFt	\$34.36	\$0.286 /kWh	\$0.005 /SqFt
SEWER	0.00 CCF			\$65.40	\$0.000 /CCF	\$0.009 /SqFt
WATER	10.00 CCF			\$63.24	\$6.324 /CCF	\$0.009 /SqFt
Totals:		409 KBtu	0.056 KBtu/SqFt	\$163.00		

12/11/2019 1:29:33PM Page 71 of 107



Commodity	Common Use	Energy Use	Energy Use / Area	Total Cost	Cost / Unit	Cost / Area
Place: [NETRANSPORTATIO	N] N.E. TRANSPORTATION	826 [BUILDING]				
Area: 5,995 SqFt						
Billing Period: Oct 2019						
ELECTRIC	6,500.00 kWh	22,178 KBtu	3.699 KBtu/SqFt	\$604.10	\$0.093 /kWh	\$0.101 /SqFt
NATURALGAS	275.00 CCF	28,325 KBtu	4.725 KBtu/SqFt	\$269.45	\$0.980 /CCF	\$0.045 /SqFt
SEWER	44.00 CCF			\$433.60	\$9.855 /CCF	\$0.072 /SqFt
WATER	277.00 CCF			\$1,007.88	\$3.639 /CCF	\$0.168 /SqFt
Totals:		50,503 KBtu	8.424 KBtu/SqFt	\$2,315.03		

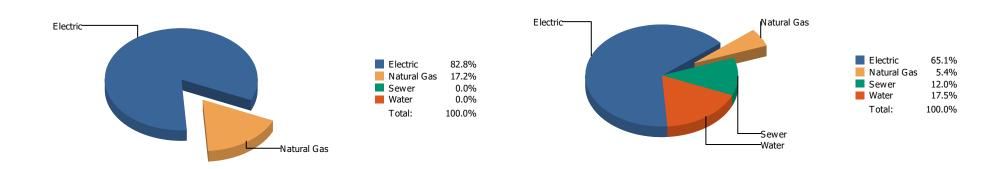
12/11/2019 1:29:33PM Page 72 of 107



Commodity	Common Use	Energy Use	Energy Use / Area	Total Cost	Cost / Unit	Cost / Area
Place: [NEWMAN] NEWMAN	N ELEMENTARY	133 [BUILDING]				
Area: 73,291 SqFt						
Billing Period: Oct 2019						
ELECTRIC	27,177.00 kWh	92,728 KBtu	1.265 KBtu/SqFt	\$3,770.05	\$0.139 /kWh	\$0.051 /SqFt
NATURALGAS	203.00 CCF	20,909 KBtu	0.285 KBtu/SqFt	\$531.37	\$2.618 /CCF	\$0.007 /SqFt
SEWER	248.00 CCF			\$691.67	\$2.789 /CCF	\$0.009 /SqFt
WATER	653.00 CCF			\$2,402.81	\$3.680 /CCF	\$0.033 /SqFt
Totals:		113,637 KBtu	1.550 KBtu/SqFt	\$7,395.90		

12/11/2019 1:29:33PM Page 73 of 107

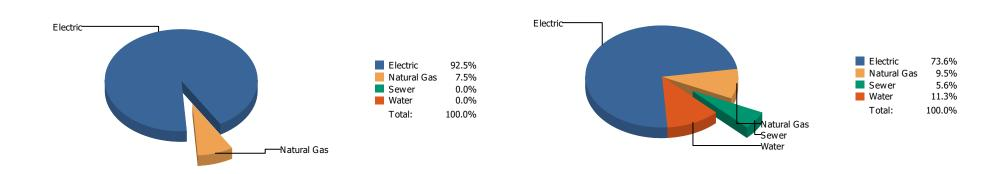




Commodity	Common Use	Energy Use	Energy Use / Area	Total Cost	Cost / Unit	Cost / Area
Place: [NIXON] L.A. NIXON	161 [BUILDING]					
Area: 76,873 SqFt						
Billing Period: Oct 2019						
ELECTRIC	31,160.00 kWh	106,318 KBtu	1.383 KBtu/SqFt	\$4,707.26	\$0.151 /kWh	\$0.061 /SqFt
NATURALGAS	214.00 CCF	22,042 KBtu	0.287 KBtu/SqFt	\$389.30	\$1.819 /CCF	\$0.005 /SqFt
SEWER	226.00 CCF			\$869.02	\$3.845 /CCF	\$0.011 /SqFt
WATER	382.00 CCF			\$1,267.67	\$3.319 /CCF	\$0.016 /SqFt
Totals:		128,360 KBtu	1.670 KBtu/SqFt	\$7,233.25		

12/11/2019 1:29:33PM Page 74 of 107

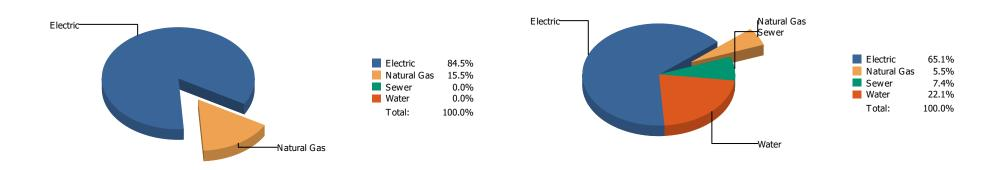




Commodity	Common Use	Energy Use	Energy Use / Area	Total Cost	Cost / Unit	Cost / Area
Place: [OCC-CTR] OCCUPAT	IONAL CTR. [BUILDING]					
Area: 11,845 SqFt						
Billing Period: Oct 2019						
ELECTRIC	10,100.00 kWh	34,461 KBtu	2.909 KBtu/SqFt	\$1,238.36	\$0.123 /kWh	\$0.105 /SqFt
NATURALGAS	27.00 CCF	2,781 KBtu	0.235 KBtu/SqFt	\$159.17	\$5.895 /CCF	\$0.013 /SqFt
SEWER	7.00 CCF			\$94.48	\$13.497 /CCF	\$0.008 /SqFt
WATER	22.00 CCF			\$190.42	\$8.655 /CCF	\$0.016 /SqFt
Totals:		37,242 KBtu	3.144 KBtu/SqFt	\$1,682.43		

12/11/2019 1:29:33PM Page 75 of 107

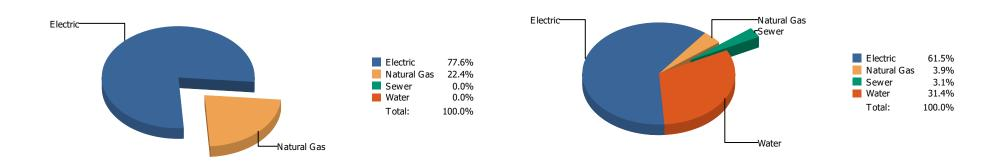




Commodity	Common Use	Energy Use	Energy Use / Area	Total Cost	Cost / Unit	Cost / Area
Place: [PARK] PARK	134 [BUILDING]					
Area: 63,609 SqFt						
Billing Period: Oct 2019						
ELECTRIC	27,056.00 kWh	92,315 KBtu	1.451 KBtu/SqFt	\$4,380.02	\$0.162 /kWh	\$0.069 /SqFt
NATURALGAS	165.00 CCF	16,995 KBtu	0.267 KBtu/SqFt	\$367.50	\$2.227 /CCF	\$0.006 /SqFt
SEWER	104.00 CCF			\$495.76	\$4.767 /CCF	\$0.008 /SqFt
WATER	330.00 CCF			\$1,484.57	\$4.499 /CCF	\$0.023 /SqFt
Totals:		109,310 KBtu	1.718 KBtu/SqFt	\$6,727.85		

12/11/2019 1:29:33PM Page 76 of 107

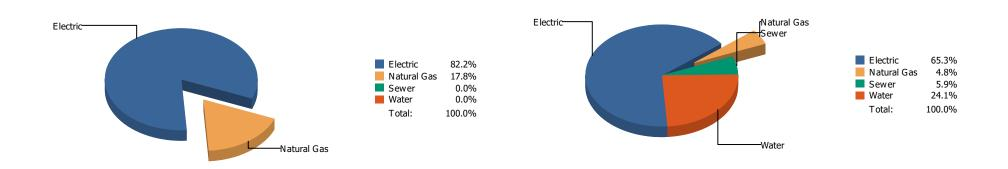




Commodity	Common Use	Energy Use	Energy Use / Area	Total Cost	Cost / Unit	Cost / Area
Place: [PAUL-MORENO_1]	PAUL MORENO	167 [BUILDING]				
Area: 87,824 SqFt						
Billing Period: Oct 2019						
ELECTRIC	70,000.00 kWh	238,840 KBtu	2.720 KBtu/SqFt	\$9,253.80	\$0.132 /kWh	\$0.105 /SqFt
NATURALGAS	669.00 CCF	68,907 KBtu	0.785 KBtu/SqFt	\$588.28	\$0.879 /CCF	\$0.007 /SqFt
SEWER	82.00 CCF			\$471.65	\$5.752 /CCF	\$0.005 /SqFt
WATER	700.00 CCF			\$4,729.96	\$6.757 /CCF	\$0.054 /SqFt
Totals:		307,747 KBtu	3.504 KBtu/SqFt	\$15,043.69		

12/11/2019 1:29:33PM Page 77 of 107

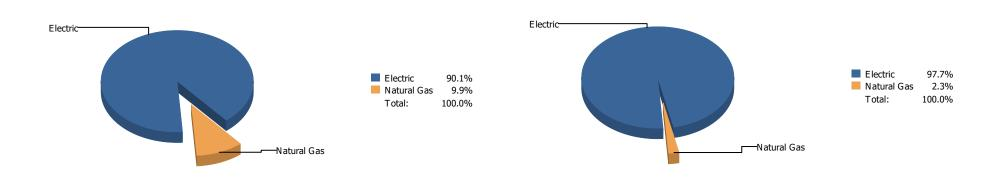




Commodity	Common Use	Energy Use	Energy Use / Area	Total Cost	Cost / Unit	Cost / Area
Place: [POLK] POLK	159 [BUILDING]					
Area: 67,321 SqFt						
Billing Period: Oct 2019						
ELECTRIC	47,600.00 kWh	162,411 KBtu	2.412 KBtu/SqFt	\$6,121.03	\$0.129 /kWh	\$0.091 /SqFt
NATURALGAS	341.00 CCF	35,123 KBtu	0.522 KBtu/SqFt	\$445.84	\$1.307 /CCF	\$0.007 /SqFt
SEWER	160.00 CCF			\$552.27	\$3.452 /CCF	\$0.008 /SqFt
WATER	510.00 CCF			\$2,261.12	\$4.434 /CCF	\$0.034 /SqFt
Totals:		197,534 KBtu	2.934 KBtu/SqFt	\$9,380.26		

12/11/2019 1:29:33PM Page 78 of 107

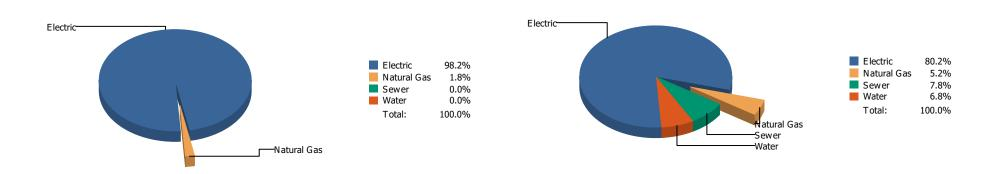




Commodity	Common Use	Energy Use	Energy Use / Area	Total Cost	Cost / Unit	Cost / Area
Place: [POWELL_2] POWEL	L	175 [BUILDING]				
Area: 79,770 SqFt						
Billing Period: Oct 2019						
ELECTRIC	62,640.00 kWh	213,728 KBtu	2.679 KBtu/SqFt	\$10,351.49	\$0.165 /kWh	\$0.130 /SqFt
NATURALGAS	229.00 CCF	23,587 KBtu	0.296 KBtu/SqFt	\$248.96	\$1.087 /CCF	\$0.003 /SqFt
Totals:		237,315 KBtu	2.975 KBtu/SqFt	\$10,600.45		

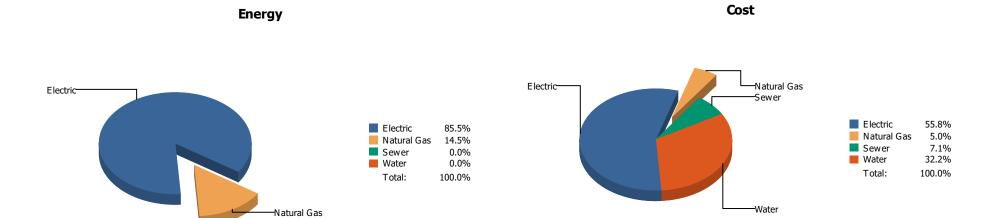
12/11/2019 1:29:33PM Page 79 of 107





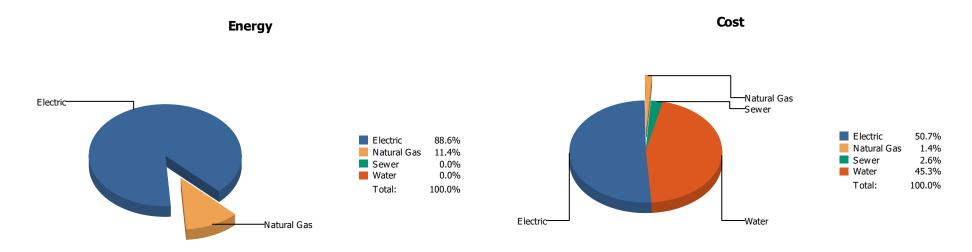
Commodity	Common Use	Energy Use	Energy Use / Area	Total Cost	Cost / Unit	Cost / Area
Place: [PROFESSIONAL-DEV]	EPISD PROF DEVELOPMENT C	ENTER931 [BUILDING	i]			
Area: 18,400 SqFt						
Billing Period: Oct 2019						
ELECTRIC	17,720.00 kWh	60,461 KBtu	3.286 KBtu/SqFt	\$2,357.92	\$0.133 /kWh	\$0.128 /SqFt
NATURALGAS	11.00 CCF	1,133 KBtu	0.062 KBtu/SqFt	\$151.94	\$13.813 /CCF	\$0.008 /SqFt
SEWER	72.00 CCF			\$228.38	\$3.172 /CCF	\$0.012 /SqFt
WATER	41.00 CCF			\$200.99	\$4.902 /CCF	\$0.011 /SqFt
Totals:		61,594 KBtu	3.347 KBtu/SqFt	\$2,939.23		

12/11/2019 1:29:33PM Page 80 of 107



Commodity	Common Use	Energy Use	Energy Use / Area	Total Cost	Cost / Unit	Cost / Area
Place: [PUTNAM] PUTNAM	135 [BUILDING]					
Area: 61,978 SqFt						
Billing Period: Oct 2019						
ELECTRIC	32,842.00 kWh	112,057 KBtu	1.808 KBtu/SqFt	\$4,207.22	\$0.128 /kWh	\$0.068 /SqFt
NATURALGAS	185.00 CCF	19,055 KBtu	0.307 KBtu/SqFt	\$376.37	\$2.034 /CCF	\$0.006 /SqFt
SEWER	152.00 CCF			\$531.53	\$3.497 /CCF	\$0.008 /SqFt
WATER	501.00 CCF			\$2,424.17	\$4.839 /CCF	\$0.039 /SqFt
Totals:		131,112 KBtu	2.115 KBtu/SqFt	\$7,539.29		

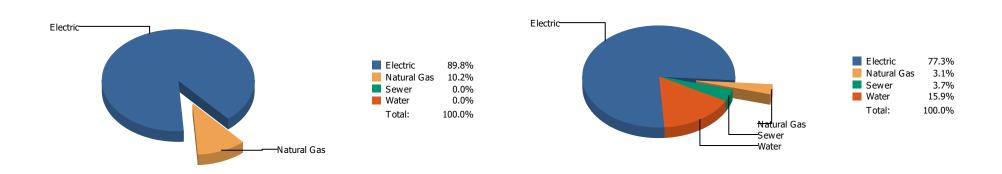
12/11/2019 1:29:33PM Page 81 of 107



Commodity	Common Use	Energy Use	Energy Use / Area	Total Cost	Cost / Unit	Cost / Area
Place [PICHAPPC] PICHA	DCON [BUT DINC]					
Place: [RICHARDS] RICHAR	RDSON [BUILDING]					
Area: 115,872 SqFt						
Billing Period: Oct 2019						
ELECTRIC	66,600.00 kWh	227,239 KBtu	1.961 KBtu/SqFt	\$9,986.83	\$0.150 /kWh	\$0.086 /SqFt
NATURALGAS	283.00 CCF	29,149 KBtu	0.252 KBtu/SqFt	\$273.02	\$0.965 /CCF	\$0.002 /SqFt
SEWER	140.00 CCF			\$511.07	\$3.651 /CCF	\$0.004 /SqFt
WATER	1,290.00 CCF			\$8,917.14	\$6.913 /CCF	\$0.077 /SqFt
Totals:		256,388 KBtu	2.213 KBtu/SqFt	\$19,688.06		

12/11/2019 1:29:33PM Page 82 of 107

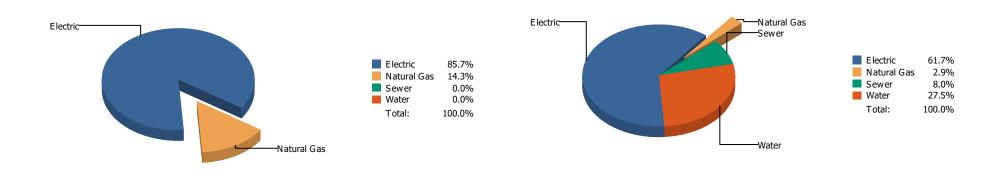




Commodity	Common Use	Energy Use	Energy Use / Area	Total Cost	Cost / Unit	Cost / Area
Place: [RIVERA] RIVERA	156 [BUILDING]					
Area: 77,562 SqFt						
Billing Period: Oct 2019						
ELECTRIC	77,674.00 kWh	265,024 KBtu	3.417 KBtu/SqFt	\$10,419.63	\$0.134 /kWh	\$0.134 /SqFt
NATURALGAS	293.00 CCF	30,179 KBtu	0.389 KBtu/SqFt	\$424.47	\$1.449 /CCF	\$0.005 /SqFt
SEWER	87.00 CCF			\$502.62	\$5.777 /CCF	\$0.006 /SqFt
WATER	435.00 CCF			\$2,139.11	\$4.917 /CCF	\$0.027 /SqFt
Totals:		295,203 KBtu	3.806 KBtu/SqFt	\$13,485.83		

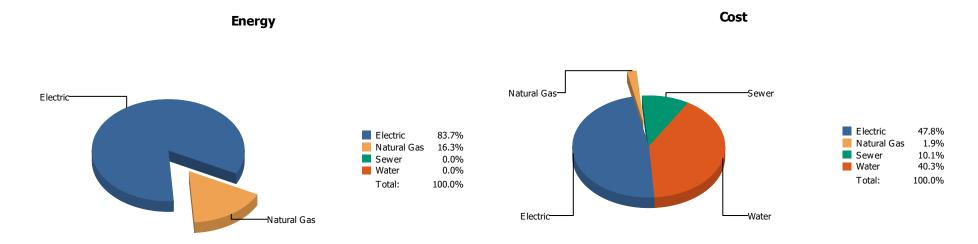
12/11/2019 1:29:33PM Page 83 of 107





Commodity	Common Use	Energy Use	Energy Use / Area	Total Cost	Cost / Unit	Cost / Area
Place: [ROBERTS] ROBERTS	136 [BUILDING]					
Area: 81,457 SqFt						
Billing Period: Oct 2019						
ELECTRIC	42,940.00 kWh	146,511 KBtu	1.799 KBtu/SqFt	\$5,472.82	\$0.127 /kWh	\$0.067 /SqFt
NATURALGAS	238.00 CCF	24,514 KBtu	0.301 KBtu/SqFt	\$254.38	\$1.069 /CCF	\$0.003 /SqFt
SEWER	236.00 CCF			\$708.83	\$3.004 /CCF	\$0.009 /SqFt
WATER	641.00 CCF			\$2,440.20	\$3.807 /CCF	\$0.030 /SqFt
Totals:		171,025 KBtu	2.100 KBtu/SqFt	\$8,876.23		

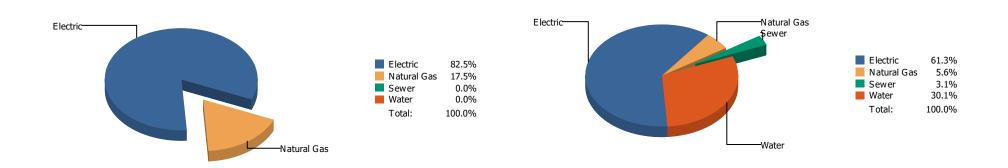
12/11/2019 1:29:33PM Page 84 of 107



Commodity	Common Use	Energy Use	Energy Use / Area	Total Cost	Cost / Unit	Cost / Area
Place: [ROSS] ROSS	042 [BUILDING]					
Area: 131,497 SqFt						
Billing Period: Oct 2019						
ELECTRIC	53,905.00 kWh	183,924 KBtu	1.399 KBtu/SqFt	\$7,701.74	\$0.143 /kWh	\$0.058 /SqFt
NATURALGAS	348.00 CCF	35,844 KBtu	0.273 KBtu/SqFt	\$304.00	\$0.874 /CCF	\$0.002 /SqFt
SEWER	679.00 CCF			\$1,621.41	\$2.388 /CCF	\$0.012 /SqFt
WATER	1,834.00 CCF			\$6,490.88	\$3.539 /CCF	\$0.049 /SqFt
Totals:		219,768 KBtu	1.671 KBtu/SqFt	\$16,118.03		

12/11/2019 1:29:33PM Page 85 of 107

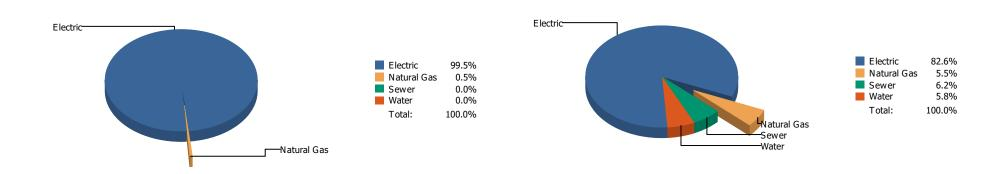




Commodity	Common Use	Energy Use	Energy Use / Area	Total Cost	Cost / Unit	Cost / Area
Place: [RUSK] RUSK	138 [BUILDING]					
Area: 67,240 SqFt						
Billing Period: Oct 2019						
ELECTRIC	32,978.00 kWh	112,521 KBtu	1.673 KBtu/SqFt	\$4,382.50	\$0.133 /kWh	\$0.065 /SqFt
NATURALGAS	231.00 CCF	23,793 KBtu	0.354 KBtu/SqFt	\$396.85	\$1.718 /CCF	\$0.006 /SqFt
SEWER	9.00 CCF			\$220.00	\$24.444 /CCF	\$0.003 /SqFt
WATER	347.00 CCF			\$2,149.84	\$6.196 /CCF	\$0.032 /SqFt
Totals:		136,314 KBtu	2.027 KBtu/SqFt	\$7,149.19		

12/11/2019 1:29:33PM Page 86 of 107

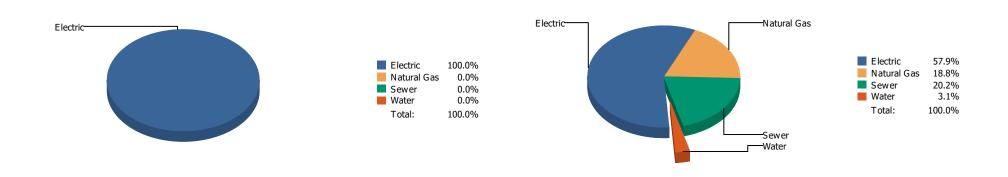




Commodity	Common Use	Energy Use	Energy Use / Area	Total Cost	Cost / Unit	Cost / Area
Place: [SAN-JAC] SAN JACI	NTO 139 [BUILDING	1				
Area: 29,589 SqFt						
Billing Period: Oct 2019						
ELECTRIC	13,000.00 kWh	44,356 KBtu	1.499 KBtu/SqFt	\$2,243.93	\$0.173 /kWh	\$0.076 /SqFt
NATURALGAS	2.00 CCF	206 KBtu	0.007 KBtu/SqFt	\$148.22	\$74.110 /CCF	\$0.005 /SqFt
SEWER	33.00 CCF			\$168.71	\$5.112 /CCF	\$0.006 /SqFt
WATER	20.00 CCF			\$157.13	\$7.857 /CCF	\$0.005 /SqFt
Totals:		44,562 KBtu	1.506 KBtu/SqFt	\$2,717.99		

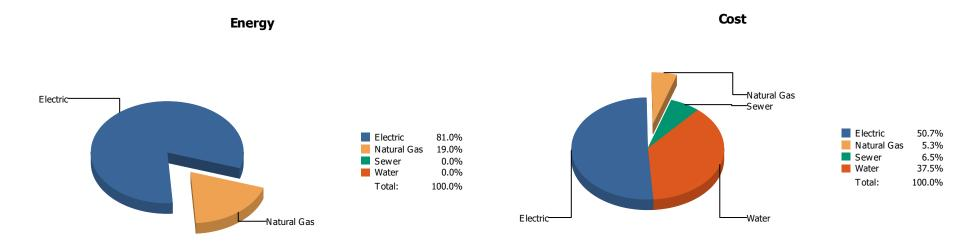
12/11/2019 1:29:33PM Page 87 of 107





Commodity	Common Use	Energy Use	Energy Use / Area	Total Cost	Cost / Unit	Cost / Area
Place: [SCHUSTER] SCHUST	TER 140 [BUILDIN	<b>G</b> ]				
Area: 34,371 SqFt						
Billing Period: Oct 2019						
ELECTRIC	1,988.00 kWh	6,783 KBtu	0.197 KBtu/SqFt	\$453.14	\$0.228 /kWh	\$0.013 /SqFt
NATURALGAS	0.00 CCF	0 KBtu	0.000 KBtu/SqFt	\$146.99	\$0.000 /CCF	\$0.004 /SqFt
SEWER	28.00 CCF			\$158.41	\$5.658 /CCF	\$0.005 /SqFt
WATER	0.00 CCF			\$23.97	\$0.000 /CCF	\$0.001 /SqFt
Totals:		6,783 KBtu	0.197 KBtu/SqFt	\$782.51		

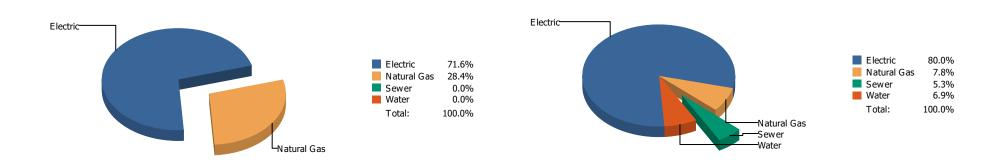
12/11/2019 1:29:33PM Page 88 of 107



Commodity	Common Use	Energy Use	Energy Use / Area	Total Cost	Cost / Unit	Cost / Area
Disco. [CTANTON] CTANTON	144 [DUTI DINC]					
Place: [STANTON] STANTON	I 141 [BUILDING]					
Area: 75,957 SqFt						
Billing Period: Oct 2019						
ELECTRIC	22,791.00 kWh	77,763 KBtu	1.024 KBtu/SqFt	\$3,578.41	\$0.157 /kWh	\$0.047 /SqFt
NATURALGAS	177.00 CCF	18,231 KBtu	0.240 KBtu/SqFt	\$372.94	\$2.107 /CCF	\$0.005 /SqFt
SEWER	136.00 CCF			\$460.95	\$3.389 /CCF	\$0.006 /SqFt
WATER	534.00 CCF			\$2,645.06	\$4.953 /CCF	\$0.035 /SqFt
Totals:		95,994 KBtu	1.264 KBtu/SqFt	\$7,057.36		

12/11/2019 1:29:33PM Page 89 of 107

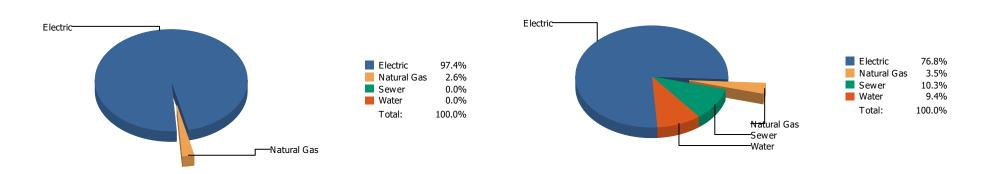




Commodity	Common Use	Energy Use	Energy Use / Area	Total Cost	Cost / Unit	Cost / Area
Place: [SUNSET-HIGH_1]	SUNSET HIGH SCHOOL [BUI	LDING]				
Area: 33,263 SqFt						
Billing Period: Oct 2019						
ELECTRIC	30,560.00 kWh	104,271 KBtu	3.135 KBtu/SqFt	\$3,341.92	\$0.109 /kWh	\$0.100 /SqFt
NATURALGAS	401.00 CCF	41,303 KBtu	1.242 KBtu/SqFt	\$325.57	\$0.812 /CCF	\$0.010 /SqFt
SEWER	59.00 CCF			\$222.27	\$3.767 /CCF	\$0.007 /SqFt
WATER	78.00 CCF			\$287.05	\$3.680 /CCF	\$0.009 /SqFt
Totals:		145,574 KBtu	4.376 KBtu/SqFt	\$4,176.81		

12/11/2019 1:29:33PM Page 90 of 107

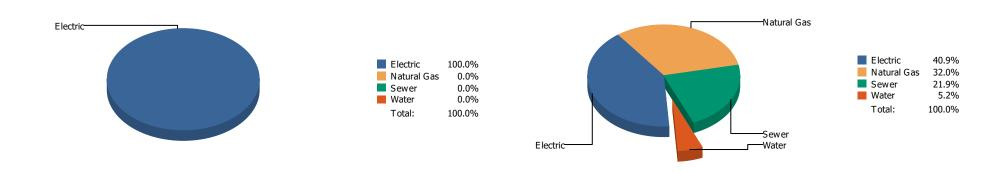




Commodity	Common Use	Energy Use	Energy Use / Area	Total Cost	Cost / Unit	Cost / Area
Place: [TELLES] R. TELLES A	ACADEMY 027 [BUILDIN	G]				
Area: 38,000 SqFt						
Billing Period: Oct 2019						
ELECTRIC	29,600.00 kWh	100,995 KBtu	2.658 KBtu/SqFt	\$3,485.07	\$0.118 /kWh	\$0.092 /SqFt
NATURALGAS	26.00 CCF	2,678 KBtu	0.070 KBtu/SqFt	\$158.71	\$6.104 /CCF	\$0.004 /SqFt
SEWER	119.00 CCF			\$467.81	\$3.931 /CCF	\$0.012 /SqFt
WATER	74.00 CCF			\$424.27	\$5.733 /CCF	\$0.011 /SqFt
Totals:		103,673 KBtu	2.728 KBtu/SqFt	\$4,535.86		

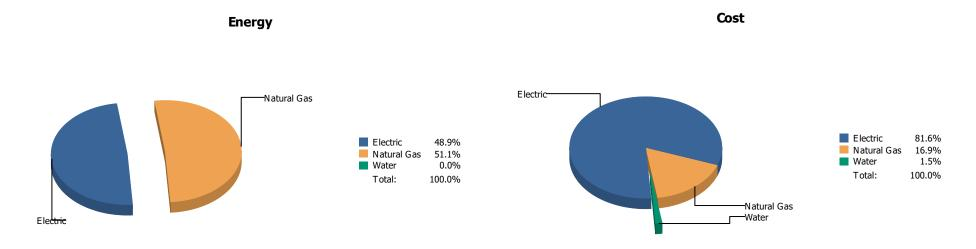
12/11/2019 1:29:33PM Page 91 of 107





Commodity	Common Use	Energy Use	Energy Use / Area	Total Cost	Cost / Unit	Cost / Area
Place: [TENNISCENTER_2]	TENNIS CENTER 000 [BU]	[LDING]				
Area: 3,867 SqFt						
Billing Period: Oct 2019						
ELECTRIC	139.00 kWh	474 KBtu	0.123 KBtu/SqFt	\$188.04	\$1.353 /kWh	\$0.048 /SqFt
NATURALGAS	0.00 CCF	0 KBtu	0.000 KBtu/SqFt	\$146.99	\$0.000 /CCF	\$0.038 /SqFt
SEWER	0.00 CCF			\$100.73	\$0.000 /CCF	\$0.026 /SqFt
WATER	0.00 CCF			\$23.97	\$0.000 /CCF	\$0.006 /SqFt
Totals:		474 KBtu	0.123 KBtu/SqFt	\$459.73		

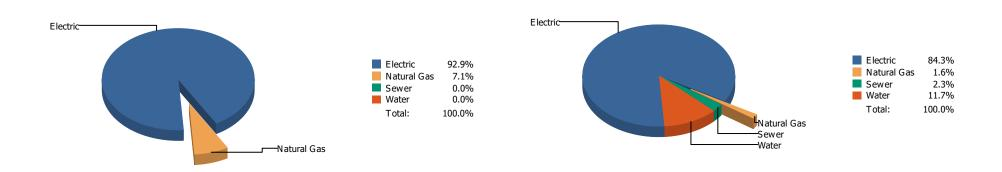
12/11/2019 1:29:33PM Page 92 of 107



Commodity	Common Use	Energy Use	Energy Use / Area	Total Cost	Cost / Unit	Cost / Area
Place: [TERRACE] TERRAC	E HILLS 048 [BUILDI	NG]				
Area: 138,021 SqFt						
Billing Period: Oct 2019						
ELECTRIC	21,600.00 kWh	73,699 KBtu	0.534 KBtu/SqFt	\$3,027.08	\$0.140 /kWh	\$0.022 /SqFt
NATURALGAS	747.00 CCF	76,941 KBtu	0.557 KBtu/SqFt	\$626.79	\$0.839 /CCF	\$0.005 /SqFt
WATER	0.00 CCF			\$56.66	\$0.000 /CCF	\$0.000 /SqFt
Totals:		150,640 KBtu	1.091 KBtu/SqFt	\$3,710.53		

12/11/2019 1:29:33PM Page 93 of 107

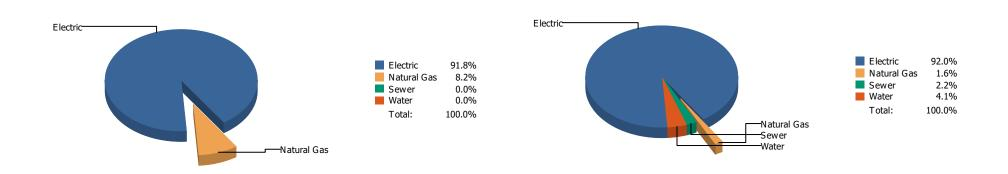




Commodity	Common Use	Energy Use	Energy Use / Area	Total Cost	Cost / Unit	Cost / Area
Place: [TIPPENELEMENTARY	] TIPPIN ELEMENTARY	168 [BUILDING]				
Area: 88,360 SqFt						
Billing Period: Oct 2019						
ELECTRIC	128,280.00 kWh	437,691 KBtu	4.954 KBtu/SqFt	\$15,368.11	\$0.120 /kWh	\$0.174 /SqFt
NATURALGAS	325.00 CCF	33,475 KBtu	0.379 KBtu/SqFt	\$292.16	\$0.899 /CCF	\$0.003 /SqFt
SEWER	96.00 CCF			\$420.43	\$4.379 /CCF	\$0.005 /SqFt
WATER	297.00 CCF			\$2,139.31	\$7.203 /CCF	\$0.024 /SqFt
Totals:		471,166 KBtu	5.332 KBtu/SqFt	\$18,220.01		

12/11/2019 1:29:33PM Page 94 of 107

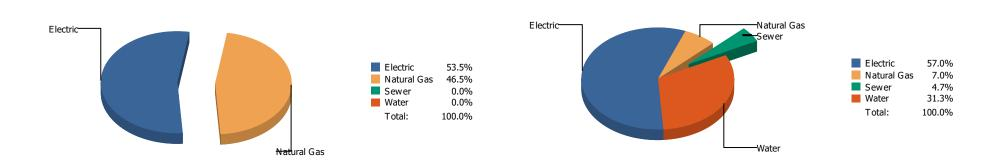




Commodity	Common Use	Energy Use	Energy Use / Area	Total Cost	Cost / Unit	Cost / Area
Place: [TOMLEA_2] TOM LE	A 178 [BUILDING]					
Area: 88,828 SqFt						
Billing Period: Oct 2019						
ELECTRIC	103,880.00 kWh	354,439 KBtu	3.990 KBtu/SqFt	\$16,087.28	\$0.155 /kWh	\$0.181 /SqFt
NATURALGAS	308.00 CCF	31,724 KBtu	0.357 KBtu/SqFt	\$284.14	\$0.923 /CCF	\$0.003 /SqFt
SEWER	81.00 CCF			\$389.53	\$4.809 /CCF	\$0.004 /SqFt
WATER	194.00 CCF			\$720.11	\$3.712 /CCF	\$0.008 /SqFt
Totals:		386,163 KBtu	4.347 KBtu/SqFt	\$17,481.06		

12/11/2019 1:29:33PM Page 95 of 107

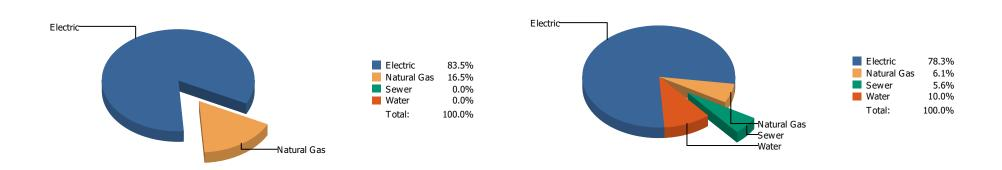




Commodity	Common Use	Energy Use	Energy Use / Area	Total Cost	Cost / Unit	Cost / Area
Place [TRAVIC] TRAVIC	142 [BUT DING]					
Place: [TRAVIS] TRAVIS	143 [BUILDING]					
Area: 78,925 SqFt						
Billing Period: Oct 2019						
ELECTRIC	30,600.00 kWh	104,407 KBtu	1.323 KBtu/SqFt	\$4,325.14	\$0.141 /kWh	\$0.055 /SqFt
NATURALGAS	881.00 CCF	90,743 KBtu	1.150 KBtu/SqFt	\$531.14	\$0.603 /CCF	\$0.007 /SqFt
SEWER	84.00 CCF			\$353.83	\$4.212 /CCF	\$0.004 /SqFt
WATER	435.00 CCF			\$2,375.43	\$5.461 /CCF	\$0.030 /SqFt
Totals:		195,150 KBtu	2.473 KBtu/SqFt	\$7,585.54		

12/11/2019 1:29:33PM Page 96 of 107





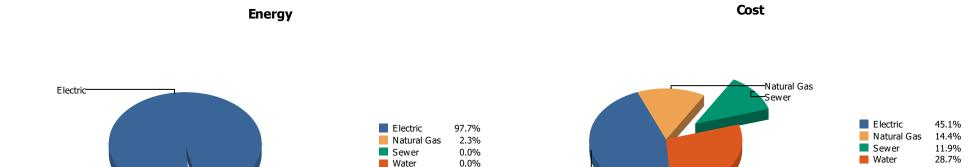
Commodity	Common Use	Energy Use	Energy Use / Area	Total Cost	Cost / Unit	Cost / Area
Place: [VILAS] VILAS	144 [BUILDING]					
Area: 66,992 SqFt						
Billing Period: Oct 2019						
ELECTRIC	54,602.00 kWh	186,302 KBtu	2.781 KBtu/SqFt	\$7,773.83	\$0.142 /kWh	\$0.116 /SqFt
NATURALGAS	358.00 CCF	36,874 KBtu	0.550 KBtu/SqFt	\$600.71	\$1.678 /CCF	\$0.009 /SqFt
SEWER	75.00 CCF			\$557.42	\$7.432 /CCF	\$0.008 /SqFt
WATER	188.00 CCF			\$993.24	\$5.283 /CCF	\$0.015 /SqFt
Totals:		223,176 KBtu	3.331 KBtu/SqFt	\$9,925.20		

12/11/2019 1:29:33PM Page 97 of 107

Total:

-Water

100.0%



0.0%

100.0%

Water

─Natural Gas


Total:

Commodity	Common Use	Energy Use	Energy Use / Area	Total Cost	Cost / Unit	Cost / Area
Place: [WAINWRIG] WAIN	WRIGHT 145 [BUIL	DING]				
Area: 38,227 SqFt						
Billing Period: Oct 2019						
ELECTRIC	8,880.00 kWh	30,299 KBtu	0.793 KBtu/SqFt	\$932.55	\$0.105 /kWh	\$0.024 /SqFt
NATURALGAS	7.00 CCF	721 KBtu	0.019 KBtu/SqFt	\$297.09	\$42.441 /CCF	\$0.008 /SqFt
SEWER	22.00 CCF			\$246.78	\$11.217 /CCF	\$0.006 /SqFt
WATER	140.00 CCF			\$593.52	\$4.239 /CCF	\$0.016 /SqFt
Totals:		31,020 KBtu	0.811 KBtu/SqFt	\$2,069.94		

Electric-

Page 98 of 107 12/11/2019 1:29:33PM

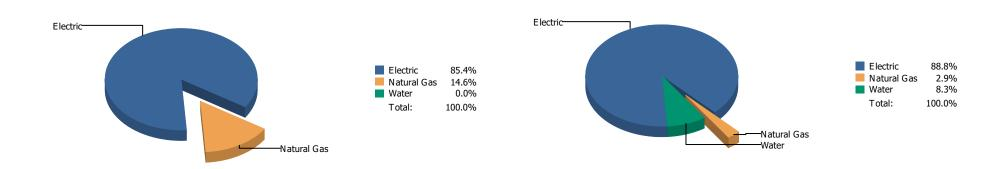




Commodity	Common Use	Energy Use	Energy Use / Area	Total Cost	Cost / Unit	Cost / Area
Place: [WESTSIDE]	WESTSIDE TRANPORTATION	951 [BUILDING]				
Area: 4,040 SqFt						
Billing Period: Oct 201	.9					
ELECTRIC	3,513.00 kWh	11,986 KBtu	2.967 KBtu/SqFt	\$413.84	\$0.118 /kWh	\$0.102 /SqFt
Totals:		11,986 KBtu	2.967 KBtu/SqFt	\$413.84		

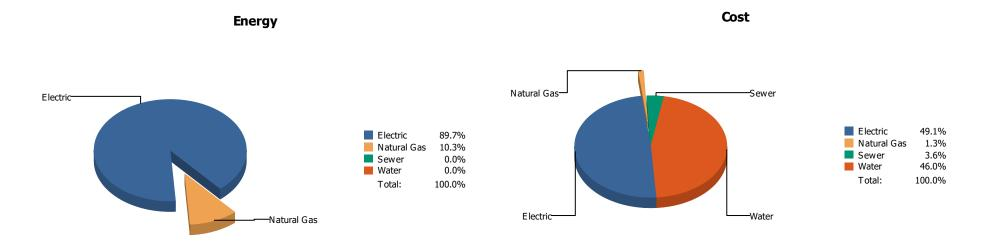
12/11/2019 1:29:33PM Page 99 of 107





Commodity	Common Use	Energy Use	Energy Use / Area	Total Cost	Cost / Unit	Cost / Area
Place: [W-HILLS] WESTERN	HILLS 146 [BUILDING	G]				
Area: 77,753 SqFt						
Billing Period: Oct 2019						
ELECTRIC	67,080.00 kWh	228,877 KBtu	2.944 KBtu/SqFt	\$9,605.87	\$0.143 /kWh	\$0.124 /SqFt
NATURALGAS	381.00 CCF	39,243 KBtu	0.505 KBtu/SqFt	\$316.68	\$0.831 /CCF	\$0.004 /SqFt
WATER	250.00 CCF			\$895.92	\$3.584 /CCF	\$0.011 /SqFt
Totals:		268,120 KBtu	3.448 KBtu/SqFt	\$10,818.47		

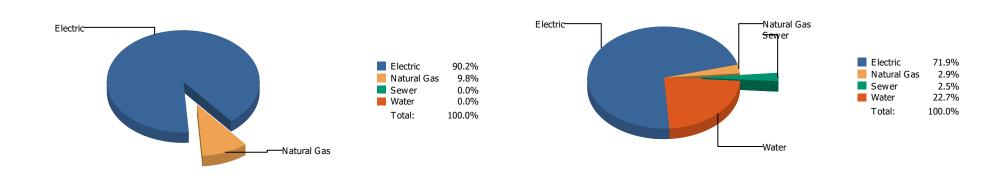
12/11/2019 1:29:33PM Page 100 of 107



Commodity	Common Use	Energy Use	Energy Use / Area	Total Cost	Cost / Unit	Cost / Area
Place: [WHITAKER] WHITA	KER 153 [BUILD]	ING]				
Area: 89,458 SqFt						
Billing Period: Oct 2019						
ELECTRIC	69,720.00 kWh	237,885 KBtu	2.659 KBtu/SqFt	\$10,344.61	\$0.148 /kWh	\$0.116 /SqFt
NATURALGAS	264.00 CCF	27,192 KBtu	0.304 KBtu/SqFt	\$264.56	\$1.002 /CCF	\$0.003 /SqFt
SEWER	211.00 CCF			\$758.06	\$3.593 /CCF	\$0.008 /SqFt
WATER	2,188.00 CCF			\$9,685.97	\$4.427 /CCF	\$0.108 /SqFt
Totals:		265,077 KBtu	2.963 KBtu/SqFt	\$21,053.20		

12/11/2019 1:29:33PM Page 101 of 107

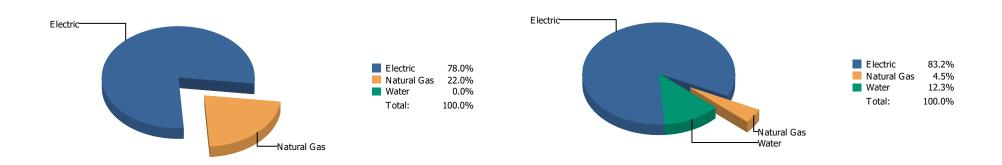




Commodity	Common Use	Energy Use	Energy Use / Area	Total Cost	Cost / Unit	Cost / Area
Place: [WHITE] ZACH WHIT	TE ELEMENTARY NEW-1997	[BUILDING]				
Area: 92,458 SqFt						
Billing Period: Oct 2019						
ELECTRIC	80,100.00 kWh	273,301 KBtu	2.956 KBtu/SqFt	\$10,446.56	\$0.130 /kWh	\$0.113 /SqFt
NATURALGAS	289.00 CCF	29,767 KBtu	0.322 KBtu/SqFt	\$424.43	\$1.469 /CCF	\$0.005 /SqFt
SEWER	82.00 CCF			\$370.38	\$4.517 /CCF	\$0.004 /SqFt
WATER	617.00 CCF			\$3,294.96	\$5.340 /CCF	\$0.035 /SqFt
Totals:		303,068 KBtu	3.278 KBtu/SqFt	\$14,536.33		

12/11/2019 1:29:33PM Page 102 of 107






Commodity	Common Use	Energy Use	Energy Use / Area	Total Cost	Cost / Unit	Cost / Area
Place: [WIGGS] WIGGS	052 [BUILDING]					
Area: 110,689 SqFt						
Billing Period: Oct 2019						
ELECTRIC	51,120.00 kWh	174,421 KBtu	1.576 KBtu/SqFt	\$6,702.55	\$0.131 /kWh	\$0.060 /SqFt
NATURALGAS	479.00 CCF	49,337 KBtu	0.446 KBtu/SqFt	\$360.32	\$0.752 /CCF	\$0.003 /SqFt
WATER	230.00 CCF			\$991.49	\$4.311 /CCF	\$0.009 /SqFt
Totals:		223,758 KBtu	2.022 KBtu/SqFt	\$8,054.36		

12/11/2019 1:29:33PM Page 103 of 107





Commodity	Common Use	Energy Use	Energy Use / Area	Total Cost	Cost / Unit	Cost / Area		
Place: [ZANEGREYWAREHOUSE] ZANE GREY WAREHOUSE [BUILDING]								
Area: 0 SqFt								
Billing Period: Oct 2019								
ELECTRIC	685.00 kWh	2,337 KBtu		\$276.99	\$0.404 /kWh			
NATURALGAS	0.00 CCF	0 KBtu		\$52.07	\$0.000 /CCF			
Totals:		2,337 KBtu		\$329.06				

12/11/2019 1:29:33PM Page 104 of 107

Natural Gas

Sewer

Water

Water

Total:

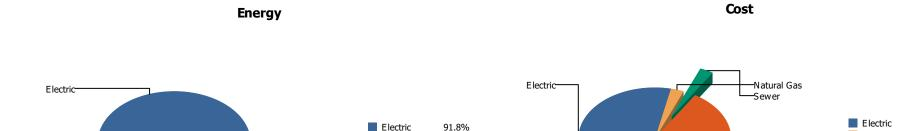
54.5%

2.8%

2.6%

40.1%

100.0%



8.2%

0.0%

0.0%

100.0%

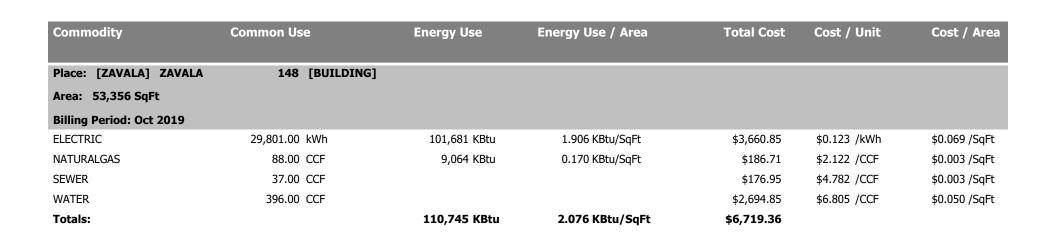
Natural Gas

Sewer

Water

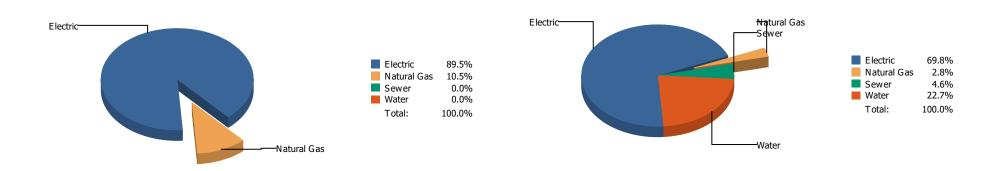
-Natural Gas

Total:



12/11/2019 1:29:33PM Page 105 of 107





Commodity	Common Use	Energy Use	Energy Use / Area	Total Cost	Cost / Unit	Cost / Area
Place Summary Report						
Area: 10,735,159 SqFt						
Billing Period: Oct 2019						
ELECTRIC	7,349,305.00 kWh	25,075,829 KBtu	2.336 KBtu/SqFt	\$934,570.90	\$0.127 /kWh	\$0.087 /SqFt
NATURALGAS	28,631.00 CCF	2,948,993 KBtu	0.275 KBtu/SqFt	\$38,154.62	\$1.333 /CCF	\$0.004 /SqFt
SEWER	16,894.00 CCF			\$62,152.99	\$3.679 /CCF	\$0.006 /SqFt
WATER	66,549.00 CCF			\$304,384.57	\$4.574 /CCF	\$0.028 /SqFt
Totals:		28,024,822 KBtu	2.610 KBtu/SqFt	\$1,339,263.08		

<sup>\*</sup> Please note per area calculations only include buildings with a floor area greater than 0.

12/11/2019 1:29:33PM Page 106 of 107

Requested by: eagarci2

Client version: Report version: 9

Filters: Meters in Building Name: Not one of ZACH WHITE MODULAR SCHOOL 147 START SCHOOL EARLY 1 DAY VALUE STADIUM RATE CHANGES SKY PARK IB1 S

KY PARK I 200¦SKY PARK¦ROOSEVELT 137¦REMCON COTTAGES¦PARKDALE COTTAGES 957¦NORTHEAST BOOK DEPOSITORY 814¦NEW

COMPUTERS SINCE JUNE 1990¦Lighting¦HERCULES COTTAGES 141A¦CANYON HILLS PORTABLES¦Butterfield Trail Warehouse¦BRANON COTTAGES 955

|BLUE FLAME BLDG.|BARCELONA COTTAGES|ALL REFUNDS AND REBATES; ; Bill is Void Equals 0; Account is Active Equals 1; Bill is from External Vendor Equals 1; ;

Billing Period Equals Oct 2019

Record count: 0

12/11/2019 1:29:33PM Page 107 of 107