**Energy CAP** 

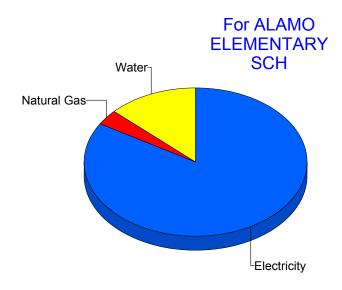
**Cost Avoidance Program** 


#### **Cost Summary Graph**

**Grouped by Energy Type** 

Energy Type	Use	Units	Total Cost	Avg Unit Cost	% of Total Cost
te: ALAMO ELEMENTAR	Y SCH - ALAMO ELEME	NTARY SCH			
Electricity	7,750	KWH	\$802.62	0.1036	83.51%
Natural Gas	3	CCF	\$33.26	11.0867	3.46%
Water	0	CCF	\$125.26	0.0000	13.03%

**Total Cost:** \$961.14





Filters: Cost Center Name Not One Of ADMINISTRATIVE RATE, BARCELONA COTTAGES, BLUE FLAME BUILDING, BRANON COTTAGES, Buildings imported from Faser 5 Dataset, EARLY SCHOOL START, NEW COMPUTERS, NORTHEAST BOOK DEPOS, PARKDALE COTTAGES, REFUNDS AND REBATES, REMCON COTTAGES; Site Name Not One Of ADMINISTRATIVE RATE, BARCELONA/CLARDY COT, BLUE FLAME BUILDING , BRANON COTTAGES , EARLY SCHOOL START , NEW COMPUTERS , NORTHEAST BOOK DEPOS, PARKDALE/ COOLEY COST STATING PRIOR PR

**Energy CAP** 

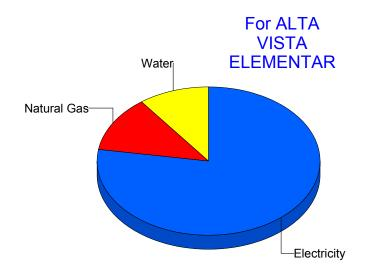
**Cost Avoidance Program** 


# **Cost Summary Graph**

**Grouped by Energy Type** 

Energy Type	Use	Units	Total Cost	Avg Unit Cost	% of Total Cost
Site: ALTA VISTA ELEMENT	AR - ALTA VISTA ELEI	MENTAR			
Electricity	32,250	KWH	\$4,426.66	0.1373	77.45%
Natural Gas	561	CCF	\$699.96	1.2477	12.25%
Water	211	CCF	\$588.60	2.7896	10.30%

**Total Cost:** \$5,715.22





Filters: Cost Center Name Not One Of ADMINISTRATIVE RATE, BARCELONA COTTAGES, BLUE FLAME BUILDING, BRANON COTTAGES, Buildings imported from Faser 5 Dataset, EARLY SCHOOL START, NEW COMPUTERS, NORTHEAST BOOK DEPOS, PARKDALE COTTAGES, REFUNDS AND REBATES, REMCON COTTAGES; Site Name Not One Of ADMINISTRATIVE RATE, BARCELONA/CLARDY COT, BLUE FLAME BUILDING , BRANON COTTAGES , EARLY SCHOOL START , NEW COMPUTERS , NORTHEAST BOOK DEPOS, PARKDALE/ COOLEY COST STATING PRINCE OF THE START OF THE STA

**Energy CAP** 

**Cost Avoidance Program** 

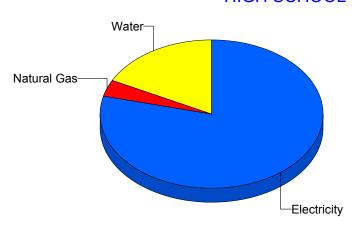
#### **Cost Summary Graph**

**Grouped by Energy Type** 

Energy Type	Use	Units	Total Cost	Avg Unit Cost	% of Total Cost
Site: ANDRESS HIGH SCHO	OOL - ANDRESS HIGH S	CHOOL			
Electricity	194,794	KWH	\$22,379.69	0.1149	78.76%
Natural Gas	853	CCF	\$1,067.17	1.2511	3.76%
Water	2,336	CCF	\$4,969.04	2.1272	17.49%

**Total Cost:** \$28,415.90

# For ANDRESS **HIGH SCHOOL**



Electricity	78.8%
Natural Gas	3.8%
Water	17.5%
Total:	100.0%

**Energy CAP** 

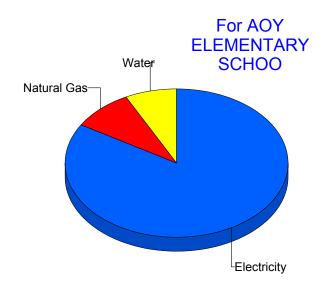
**Cost Avoidance Program** 


# **Cost Summary Graph**

**Grouped by Energy Type** 

Energy Type	Use	Units	Total Cost	Avg Unit Cost	% of Total Cost
ite: AOY ELEMENTARY S	CHOO - AOY ELEMENTA	ARY SCHOO			
Electricity	91,236	KWH	\$11,766.48	0.1290	83.65%
Natural Gas	1,020	CCF	\$1,229.68	1.2056	8.74%
Water	282	CCF	\$1.070.67	3,7967	7.61%

**Total Cost:** \$14,066.83





**Energy CAP** 

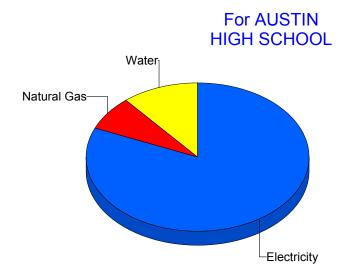
**Cost Avoidance Program** 


# **Cost Summary Graph**

**Grouped by Energy Type** 

Energy Type	Use	Units	Total Cost	Avg Unit Cost	% of Total Cost
Site: AUSTIN HIGH SCHOO	L - AUSTIN HIGH SCHO	OL			
Electricity	228,762	KWH	\$24,368.87	0.1065	81.28%
Natural Gas	1,878	CCF	\$2,242.01	1.1938	7.48%
Water	1,277	CCF	\$3,369.34	2.6385	11.24%

**Total Cost:** \$29,980.22





**Energy CAP** 

**Cost Avoidance Program** 

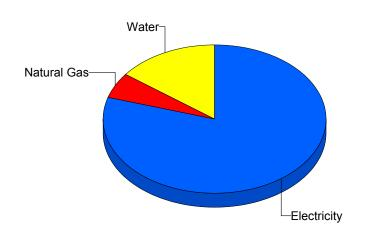
# **Cost Summary Graph**

**Grouped by Energy Type** 

Energy Type	Use	Units	Total Cost	Avg Unit Cost	% of Total Cost
Site: BARRON - BARRON					
Electricity	72,891	KWH	\$8,708.24	0.1195	79.62%
Natural Gas	493	CCF	\$623.87	1.2655	5.70%
Water	336	CCF	\$1,605.75	4.7790	14.68%

**Total Cost:** \$10,937.86

#### For BARRON



Electricity	79.6%
Natural Gas	5.7%
Water	14.7%
Total:	100.0%

**Energy CAP** 

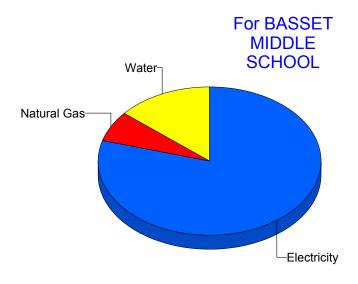
**Cost Avoidance Program** 


# **Cost Summary Graph**

**Grouped by Energy Type** 

Energy Type	Use	Units	Total Cost	Avg Unit Cost	% of Total Cost
Site: BASSET MIDDLE SCH	OOL - BASSET MIDDLE	SCHOOL			
Electricity	67,826	KWH	\$8,599.78	0.1268	79.38%
Natural Gas	551	CCF	\$719.06	1.3050	6.64%
Water	631	CCF	\$1,515.51	2.4018	13.99%

**Total Cost:** \$10,834.35





**Energy CAP** 

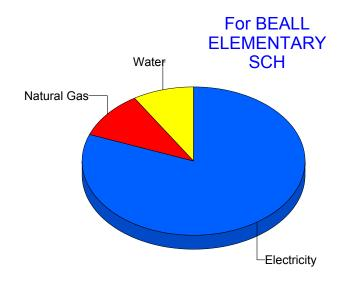
**Cost Avoidance Program** 


# **Cost Summary Graph**

**Grouped by Energy Type** 

Energy Type	Use	Units	Total Cost	Avg Unit Cost	% of Total Cost
te: BEALL ELEMENTARY	SCH - BEALL ELEMEN	TARY SCH			
Electricity	27,440	KWH	\$3,469.13	0.1264	80.73%
Natural Gas	366	CCF	\$446.22	1.2192	10.38%
Water	130	CCF	\$381.94	2.9380	8.89%

**Total Cost:** \$4,297.29





Filters: Cost Center Name Not One Of ADMINISTRATIVE RATE, BARCELONA COTTAGES, BLUE FLAME BUILDING, BRANON COTTAGES, Buildings imported from Faser 5 Dataset, EARLY SCHOOL START, NEW COMPUTERS, NORTHEAST BOOK DEPOS, PARKDALE COTTAGES, REFUNDS AND REBATES, REMCON COTTAGES; Site Name Not One Of ADMINISTRATIVE RATE, BARCELONA/CLARDY COT, BLUE FLAME BUILDING , BRANON COTTAGES , EARLY SCHOOL START , NEW COMPUTERS , NORTHEAST BOOK DEPOS, PARKDALE/ COOLEY COST STATING PRIOR PR

**Energy CAP** 

**Cost Avoidance Program** 

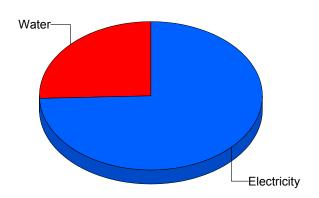
#### **Cost Summary Graph**

**Grouped by Energy Type** 

Energy Type	Use	Units	Total Cost	Avg Unit Cost	% of Total Cost
Site: BLISS ELEMENTARY	- BLISS ELEMENTARY				
Electricity	24.800	KWH	\$3,367.52	0.1358	74.31%
Electricity	,		7-,		

**Total Cost:** \$4,531.45

# For BLISS **ELEMENTARY**



Electricity 74.3% Water 25.7% Total: 100.0%

**Energy CAP** 

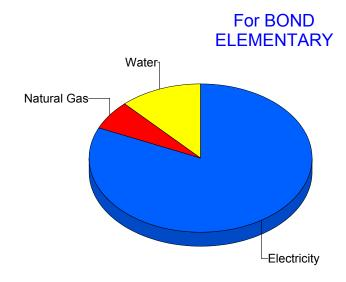
**Cost Avoidance Program** 


# **Cost Summary Graph**

**Grouped by Energy Type** 

Energy Type	Use	Units	Total Cost	Avg Unit Cost	% of Total Cost
Site: BOND - BOND ELEMENTARY					
Electricity	41,549	KWH	\$7,035.41	0.1693	81.63%
Natural Gas	431	CCF	\$552.28	1.2814	6.41%
Water	419	CCF	\$1,031.09	2.4608	11.96%

**Total Cost:** \$8,618.78





Filters: Cost Center Name Not One Of ADMINISTRATIVE RATE, BARCELONA COTTAGES, BLUE FLAME BUILDING, BRANON COTTAGES, Buildings imported from Faser 5 Dataset, EARLY SCHOOL START, NEW COMPUTERS, NORTHEAST BOOK DEPOS, PARKDALE COTTAGES, REFUNDS AND REBATES, REMCON COTTAGES; Site Name Not One Of ADMINISTRATIVE RATE, BARCELONA/CLARDY COT, BLUE FLAME BUILDING , BRANON COTTAGES , EARLY SCHOOL START , NEW COMPUTERS , NORTHEAST BOOK DEPOS, PARKDALE/ COOLEY COST STATING PRINCE OF THE START OF THE STA

**Energy CAP** 

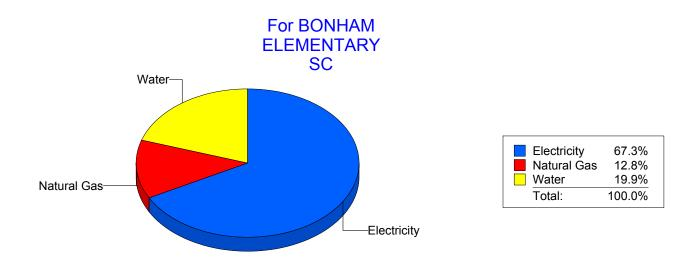
**Cost Avoidance Program** 

#### **Cost Summary Graph**

**Grouped by Energy Type** 

Energy Type	Use	Units	Total Cost	Avg Unit Cost	% of Total Cost
ite: BONHAM ELEMENTAI	RY SC - BONHAM ELEM	ENTARY SC			
Electricity	21,066	KWH	\$3,121.64	0.1482	67.29%
Natural Gas	466	CCF	\$592.22	1.2709	12.77%
Water	413	CCF	\$925.26	2.2403	19.94%

**Total Cost:** \$4,639.12



**Energy CAP** 

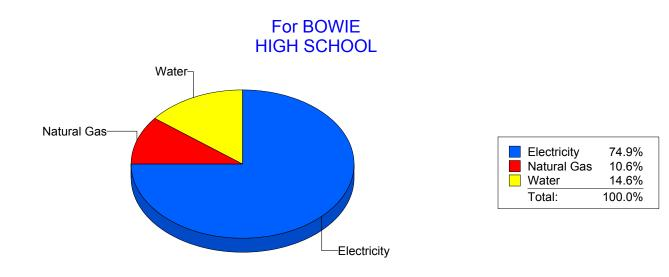
**Cost Avoidance Program** 

#### **Cost Summary Graph**

**Grouped by Energy Type** 

Energy Type	Use	Units	Total Cost	Avg Unit Cost	% of Total Cost
Site: BOWIE HIGH SCHOOL	BOWIE HIGH SCHOO	L			
Electricity	362,442	KWH	\$36,816.15	0.1016	74.86%
Natural Gas	4,500	CCF	\$5,201.45	1.1559	10.58%
Water	5,252	CCF	\$7,159.95	1.3633	14.56%

**Total Cost:** \$49,177.55



**Energy CAP** 

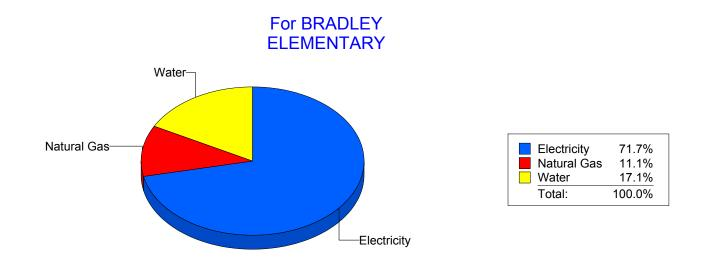
**Cost Avoidance Program** 

# **Cost Summary Graph**

**Grouped by Energy Type** 

Energy Type	Use	Units	Total Cost	Avg Unit Cost	% of Total Cost
Site: BRADLEY ELEMENTA	RY - BRADLEY ELEMEI	NTARY			
Electricity	29,400	KWH	\$3,892.96	0.1324	71.74%
Natural Gas	501	CCF	\$603.90	1.2054	11.13%
Water	162	CCF	\$929.62	5.7384	17.13%

**Total Cost:** \$5,426.48



**Energy CAP** 

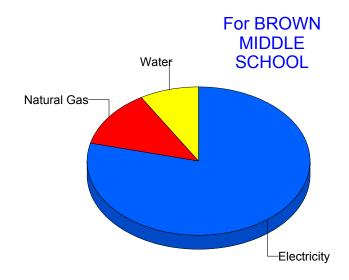
**Cost Avoidance Program** 


# **Cost Summary Graph**

**Grouped by Energy Type** 

Energy Type	Use	Units	Total Cost	Avg Unit Cost	% of Total Cost
ite: BROWN MIDDLE SCH	OOL - BROWN MIDDLE	SCHOOL			
Electricity	118,200	KWH	\$13,326.51	0.1127	78.79%
Natural Gas	1,849	CCF	\$2,151.04	1.1634	12.72%
Water	657	CCF	\$1,435.99	2.1857	8.49%

**Total Cost:** \$16,913.54





14

**Energy CAP** 

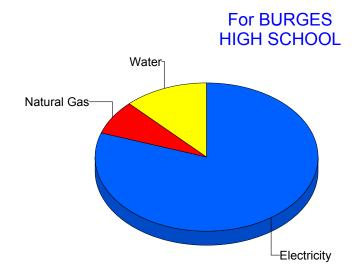
**Cost Avoidance Program** 


#### **Cost Summary Graph**

**Grouped by Energy Type** 

Energy Type	Use	Units	Total Cost	Avg Unit Cost	% of Total Cost
ite: BURGES HIGH SCHOO	OL - BURGES HIGH SCH	100L			
Electricity	115,819	KWH	\$14,296.55	0.1234	80.34%
Natural Gas	1,082	CCF	\$1,300.74	1.2022	7.31%
Water	1,382	CCF	\$2,197.38	1.5900	12.35%

**Total Cost:** \$17,794.67





**Energy CAP** 

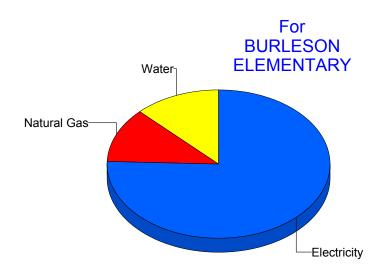
**Cost Avoidance Program** 

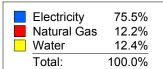
# **Cost Summary Graph**

**Grouped by Energy Type** 

Energy Type	Use	Units	Total Cost	Avg Unit Cost	% of Total Cost
Site: BURLESON ELEMENTA	RY - BURLESON ELE	MENTARY			
Electricity	27,376	KWH	\$3,542.93	0.1294	75.48%
Natural Gas	405	CCF	\$570.66	1.4090	12.16%
Water	314	CCF	\$580.56	1.8489	12.37%

**Total Cost:** \$4,694.15





**Energy CAP** 

**Cost Avoidance Program** 

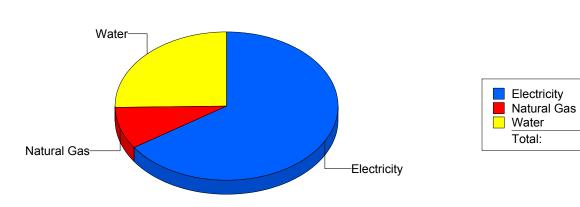
# **Cost Summary Graph**

**Grouped by Energy Type** 

Energy Type	Use	Units	Total Cost	Avg Unit Cost	% of Total Cost
Site: BURNET ELEMENTAR	RY - BURNET ELEMENTA	ARY			
Electricity	24,929	KWH	\$3,701.09	0.1485	65.63%
Natural Gas	400	CCF	\$513.32	1.2833	9.10%
Water	398	CCF	\$1,424.98	3.5804	25.27%

**Total Cost:** \$5,639.39

# For BURNET **ELEMENTARY**



Filters: Cost Center Name Not One Of ADMINISTRATIVE RATE, BARCELONA COTTAGES, BLUE FLAME BUILDING, BRANON COTTAGES, Buildings imported from Faser 5 Dataset, EARLY SCHOOL START, NEW COMPUTERS, NORTHEAST BOOK DEPOS, PARKDALE COTTAGES, REFUNDS AND REBATES, REMCON COTTAGES; Site Name Not One Of ADMINISTRATIVE RATE, BARCELONA/CLARDY COT, BLUE FLAME BUILDING, BRANON COTTAGES, , EARLY SCHOOL START, NEW COMPUTERS, NORTHEAST BOOK DEPOS, PARKDALE/ COOLEY COST SUFFICIENCY SAMP REBATES, REMCON/HILLSIDE COTT; Billing Periods In Range From 200805 To 200805

65.6%

25.3%

100.0%

9.1%

**Energy CAP** 


**Cost Avoidance Program** 

#### **Cost Summary Graph**

**Grouped by Energy Type** 

Energy Type	Use	Units	<b>Total Cost</b>	Avg Unit Cost	% of Total Cost
Site: BUTTERFIELDTRAIL	WAREHOUSE - BUTTER	IELD TRAIL	WAREHOUSE		
Electricity	4,900	KWH	\$752.27	0.1535	93.39%

**Total Cost:** \$805.55



Electricity 93.4% Natural Gas 6.6% Total: 100.0%

**Energy CAP** 

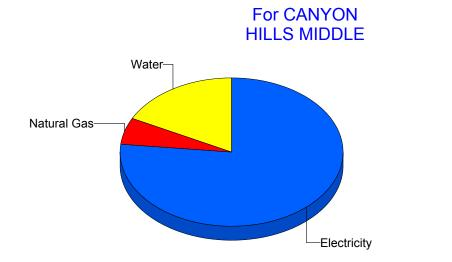
**Cost Avoidance Program** 


#### **Cost Summary Graph**

**Grouped by Energy Type** 

Energy Type	Use	Units	Total Cost	Avg Unit Cost	% of Total Cost
Site: CANYON HILLS MIDDL	E - CANYON HILLS MI	DDLE			
Electricity	71,050	KWH	\$9,660.43	0.1360	76.60%
Natural Gas	583	CCF	\$728.02	1.2487	5.77%
Water	883	CCF	\$2,223.29	2.5179	17.63%

**Total Cost:** \$12,611.74





Filters: Cost Center Name Not One Of ADMINISTRATIVE RATE, BARCELONA COTTAGES, BLUE FLAME BUILDING, BRANON COTTAGES, Buildings imported from Faser 5 Dataset, EARLY SCHOOL START, NEW COMPUTERS, NORTHEAST BOOK DEPOS, PARKDALE COTTAGES, REFUNDS AND REBATES, REMCON COTTAGES; Site Name Not One Of ADMINISTRATIVE RATE, BARCELONA/CLARDY COT, BLUE FLAME BUILDING, BRANON COTTAGES , EARLY SCHOOL START , NEW COMPUTERS , NORTHEAST BOOK DEPOS, PARKDALE/ COOLEY COST SUFFICIENT STAND REBATES, REMCON/HILLSIDE COTT; Billing Periods In Range From 200805 To 200805

19

**Energy CAP** 

**Cost Avoidance Program** 

# **Cost Summary Graph**

**Grouped by Energy Type** 

Energy Type	Use	Units	Total Cost	Avg Unit Cost	% of Total Cost
Site: CAREER AND TECHN	OLOG - CAREER AND T	ECHNOLOG	<b>;</b>		
Electricity	125,925	KWH	\$13,735.69	0.1091	73.96%
Natural Gas	3,014	CCF	\$3,488.02	1.1573	18.78%
Water	444	CCF	\$1,347.51	3.0349	7.26%

**Total Cost:** \$18,571.22



**Energy CAP** 

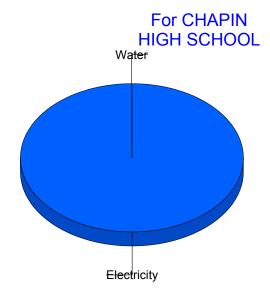
**Cost Avoidance Program** 

# **Cost Summary Graph**

**Grouped by Energy Type** 

Energy Type	Use	Units	Total Cost	Avg Unit Cost	% of Total Cost
Site: CHAPIN HIGH SCHO	OL - CHAPIN HIGH SCHO	OL			
Electricity	268,800	KWH	\$31,563.50	0.1174	99.93%
Licetificity					

**Total Cost:** \$31,585.33



Electricity 99.9% Water 0.1% 100.0% Total:

Filters: Cost Center Name Not One Of ADMINISTRATIVE RATE, BARCELONA COTTAGES, BLUE FLAME BUILDING, BRANON COTTAGES, Buildings imported from Faser 5 Dataset, EARLY SCHOOL START, NEW COMPUTERS, NORTHEAST BOOK DEPOS, PARKDALE COTTAGES, REFUNDS AND REBATES, REMCON COTTAGES; Site Name Not One Of ADMINISTRATIVE RATE, BARCELONA/CLARDY COT, BLUE FLAME BUILDING , BRANON COTTAGES , EARLY SCHOOL START , NEW COMPUTERS , NORTHEAST BOOK DEPOS, PARKDALE/ COOLEY COST STATING PRINCE OF THE START OF THE STA

**Energy CAP** 

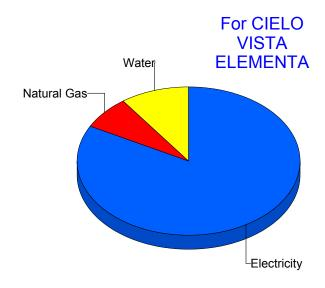
**Cost Avoidance Program** 

#### **Cost Summary Graph**

**Grouped by Energy Type** 

Energy Type	Use	Units	Total Cost	Avg Unit Cost	% of Total Cost
ite: CIELO VISTA ELEME	NTA - CIELO VISTA ELEI	MENTA			
Electricity	51,680	KWH	\$7,043.63	0.1363	82.77%
Natural Gas	490	CCF	\$621.18	1.2677	7.30%
Water	321	CCF	\$845.07	2.6326	9.93%

**Total Cost:** \$8,509.88



Electricity	82.8%
Natural Gas	7.3%
Water	9.9%
Total:	100.0%

Filters: Cost Center Name Not One Of ADMINISTRATIVE RATE, BARCELONA COTTAGES, BLUE FLAME BUILDING, BRANON COTTAGES, Buildings imported from Faser 5 Dataset, EARLY SCHOOL START, NEW COMPUTERS, NORTHEAST BOOK DEPOS, PARKDALE COTTAGES, REFUNDS AND REBATES, REMCON COTTAGES; Site Name Not One Of ADMINISTRATIVE RATE, BARCELONA/CLARDY COT, BLUE FLAME BUILDING, BRANON COTTAGES, REMCON/HILLSIDE COTT; Billing Periods In Range From 200805 To 200805

**Energy CAP** 

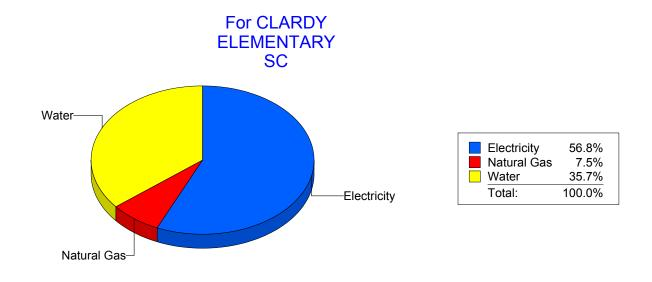
**Cost Avoidance Program** 

#### **Cost Summary Graph**

**Grouped by Energy Type** 

Energy Type	Use	Units	Total Cost	Avg Unit Cost	% of Total Cost
Site: CLARDY ELEMENTAR	RY SC - CLARDY ELEME	NTARY SC			
Electricity	29,397	KWH	\$4,077.59	0.1387	56.78%
Natural Gas	418	CCF	\$537.06	1.2848	7.48%
Water	639	CCF	\$2,566.43	4.0163	35.74%

**Total Cost:** \$7,181.08



**Energy CAP** 

**Cost Avoidance Program** 

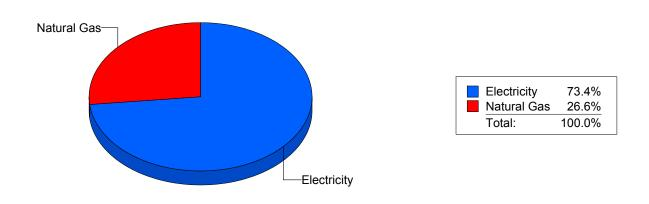
#### **Cost Summary Graph**

**Grouped by Energy Type** 

Energy Type	Use	Units	<b>Total Cost</b>	Avg Unit Cost	% of Total Cost
Site: CLENDININ - CLENDININ					
Electricity	73,250	KWH	\$9,191.38	0.1255	73.36%
Natural Gas	2.883	CCF	\$3,337.79	1.1577	26.64%

**Total Cost:** \$12,529.17

# For CLENDININ



Filters: Cost Center Name Not One Of ADMINISTRATIVE RATE, BARCELONA COTTAGES, BLUE FLAME BUILDING, BRANON COTTAGES, Buildings imported from Faser 5 Dataset, EARLY SCHOOL START, NEW COMPUTERS, NORTHEAST BOOK DEPOS, PARKDALE COTTAGES, REFUNDS AND REBATES, REMCON COTTAGES; Site Name Not One Of ADMINISTRATIVE RATE, BARCELONA/CLARDY COT, BLUE FLAME BUILDING, BRANON COTTAGES, REMCON/HILLSIDE COTT; Billing Periods In Range From 200805 To 200805

**Energy CAP** 

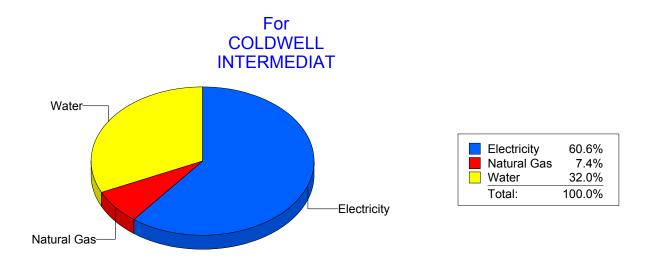
**Cost Avoidance Program** 

#### **Cost Summary Graph**

**Grouped by Energy Type** 

Energy Type	Use	Units	Total Cost	Avg Unit Cost	% of Total Cost
Site: COLDWELL INTERME	DIAT - COLDWELL INTE	RMEDIAT			
Electricity	25,793	KWH	\$3,443.62	0.1335	60.61%
Natural Gas	318	CCF	\$420.13	1.3212	7.39%
Water	437	CCF	\$1,818.13	4.1605	32.00%

**Total Cost:** \$5,681.88



**Energy CAP** 

**Cost Avoidance Program** 

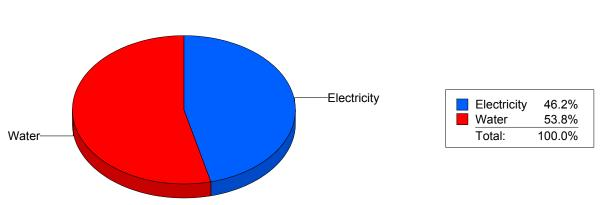
# **Cost Summary Graph**

**Grouped by Energy Type** 

Energy Type	Use	Units	Total Cost	Avg Unit Cost	% of Total Cost
Site: COLLINS ELEMENTA	RY - COLLINS ELEMENT	ΓARY			
Electricity	50,100	KWH	\$6,520.45	0.1301	46.24%
Water	1 904	CCF	\$7,580.06	4.2018	53.76%

**Total Cost:** \$14,100.51





**Energy CAP** 

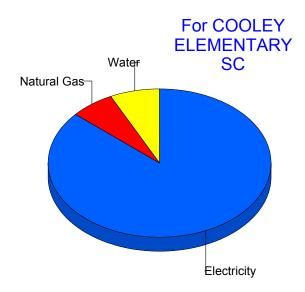
**Cost Avoidance Program** 


# **Cost Summary Graph**

**Grouped by Energy Type** 

Energy Type	Use	Units	Total Cost	Avg Unit Cost	% of Total Cost
Site: COOLEY ELEMENTAR	Y SC - COOLEY ELEME	NTARY SC			
Electricity	74,000	KWH	\$9,618.19	0.1300	86.39%
Natural Gas	602	CCF	\$719.82	1.1957	6.47%
Water	306	CCF	\$794.96	2.5979	7.14%

**Total Cost:** \$11,132.97





Filters: Cost Center Name Not One Of ADMINISTRATIVE RATE, BARCELONA COTTAGES, BLUE FLAME BUILDING, BRANON COTTAGES, Buildings imported from Faser 5 Dataset, EARLY SCHOOL START, NEW COMPUTERS, NORTHEAST BOOK DEPOS, PARKDALE COTTAGES, REFUNDS AND REBATES, REMCON COTTAGES; Site Name Not One Of ADMINISTRATIVE RATE, BARCELONA/CLARDY COT, BLUE FLAME BUILDING , BRANON COTTAGES , EARLY SCHOOL START , NEW COMPUTERS , NORTHEAST BOOK DEPOS, PARKDALE/ COOLEY COST STATING PRINCE OF THE START OF THE STA

**Energy CAP** 

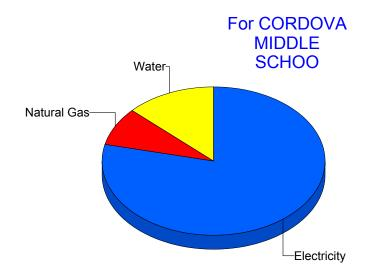
**Cost Avoidance Program** 


# **Cost Summary Graph**

**Grouped by Energy Type** 

Energy Type	Use	Units	Total Cost	Avg Unit Cost	% of Total Cost
Site: CORDOVA MIDDLE SO	CHOO - CORDOVA MIDE	LE SCHOO			
Electricity	78,000	KWH	\$9,382.12	0.1203	78.59%
Natural Gas	850	CCF	\$1,004.46	1.1817	8.41%
Water	627	CCF	\$1,551.06	2.4738	12.99%

**Total Cost:** \$11,937.64





**Energy CAP** 

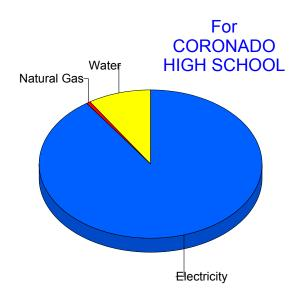
**Cost Avoidance Program** 

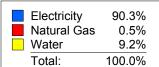
#### **Cost Summary Graph**

**Grouped by Energy Type** 

Energy Type	Use	Units	Total Cost	Avg Unit Cost	% of Total Cost
Site: CORONADO HIGH SC	HOOL - CORONADO HI	эн ѕснооі	-		
Electricity	246,227	KWH	\$30,533.27	0.1240	90.31%
Natural Gas	27	CCF	\$173.55	6.4278	0.51%
Water	2,431	CCF	\$3,103.45	1.2766	9.18%

**Total Cost:** \$33,810.27





**Energy CAP** 

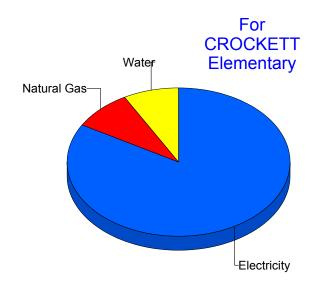
**Cost Avoidance Program** 


# **Cost Summary Graph**

**Grouped by Energy Type** 

Energy Type	Use	Units	Total Cost	Avg Unit Cost	% of Total Cost
Site: CROCKETT - CROCK	ETT Elementary				
Electricity	35,200	KWH	\$4,786.65	0.1360	83.24%
Natural Gas	419	CCF	\$508.14	1.2127	8.84%
Water	177	CCF	\$455.42	2.5730	7.92%

**Total Cost:** \$5,750.21





**Energy CAP** 

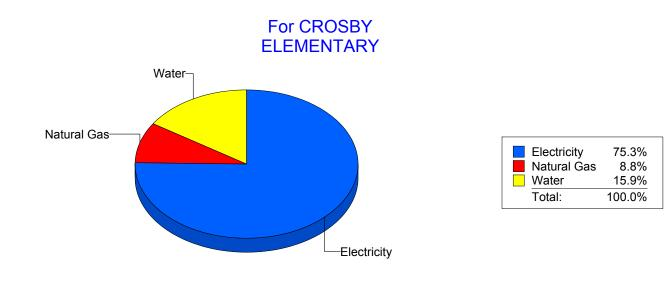
**Cost Avoidance Program** 

# **Cost Summary Graph**

**Grouped by Energy Type** 

Energy Type	Use	Units	Total Cost	Avg Unit Cost	% of Total Cost
ite: CROSBY ELEMENTAR	RY - CROSBY ELEMENT	ARY			
Electricity	38,892	KWH	\$5,127.69	0.1318	75.29%
Natural Gas	474	CCF	\$600.54	1.2670	8.82%
Water	341	CCF	\$1,082.43	3.1743	15.89%

**Total Cost:** \$6,810.66



**Energy CAP** 

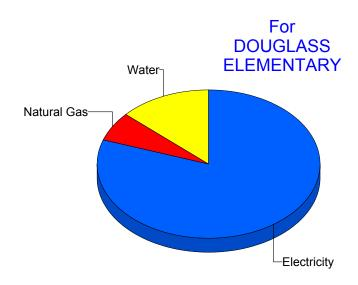
**Cost Avoidance Program** 


#### **Cost Summary Graph**

**Grouped by Energy Type** 

Energy Type	Use	Units	Total Cost	Avg Unit Cost	% of Total Cost
Site: DOUGLASS ELEMENT	ARY - DOUGLASS ELE	MENTARY			
Electricity	41,694	KWH	\$5,202.27	0.1248	80.19%
Natural Gas	323	CCF	\$424.37	1.3138	6.54%
Water	450	CCF	\$861.09	1.9135	13.27%

**Total Cost:** \$6,487.73





32

**Energy CAP** 

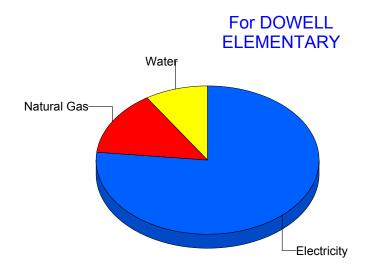
**Cost Avoidance Program** 


# **Cost Summary Graph**

**Grouped by Energy Type** 

Energy Type	Use	Units	Total Cost	Avg Unit Cost	% of Total Cost
Site: DOWELL ELEMENTAR	Y - DOWELL ELEMENT	ARY			
Electricity	27,120	KWH	\$3,290.49	0.1213	76.63%
Natural Gas	503	CCF	\$606.56	1.2059	14.13%
Water	796	CCF	\$396.69	0.4984	9.24%

**Total Cost:** \$4,293.74





**Energy CAP** 

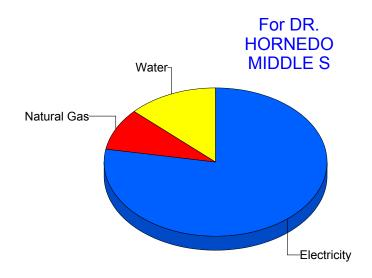
**Cost Avoidance Program** 


#### **Cost Summary Graph**

**Grouped by Energy Type** 

Energy Type	Use	Units	Total Cost	Avg Unit Cost	% of Total Cost
Site: DR. HORNEDO MIDDL	E S - DR. HORNEDO MI	DDLE S			
Electricity	151,000	KWH	\$17,612.78	0.1166	77.70%
Natural Gas	1,813	CCF	\$2,109.73	1.1637	9.31%
Water	2,637	CCF	\$2,945.11	1.1168	12.99%

**Total Cost:** \$22,667.62





**Energy CAP** 

**Cost Avoidance Program** 

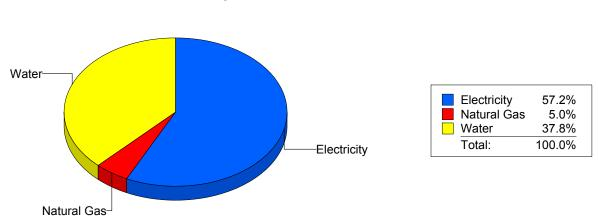
# **Cost Summary Graph**

**Grouped by Energy Type** 

Energy Type	Use	Units	Total Cost	Avg Unit Cost	% of Total Cost
Site: DR. L.A. NIXON ELEM	E - DR. L.A. NIXON ELEI	ME			
Electricity	51,880	KWH	\$6,429.51	0.1239	57.19%
Natural Gas	439	CCF	\$561.60	1.2793	5.00%
Water	1,109	CCF	\$4,250.30	3.8326	37.81%

**Total Cost:** \$11,241.41

# For DR. L.A. **NIXON ELEME**



**Energy CAP** 

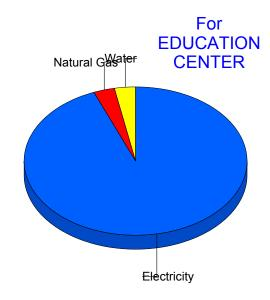
**Cost Avoidance Program** 


#### **Cost Summary Graph**

**Grouped by Energy Type** 

Energy Type	Use	Units	Total Cost	Avg Unit Cost	% of Total Cost
ite: EDUCATION CENTER	- EDUCATION CENTER				
Electricity	310,659	KWH	\$33,411.27	0.1075	93.89%
Natural Gas	955	CCF	\$1,124.97	1.1780	3.16%
Water	428	CCF	\$1,049.91	2.4531	2.95%

**Total Cost:** \$35,586.15





Filters: Cost Center Name Not One Of ADMINISTRATIVE RATE, BARCELONA COTTAGES, BLUE FLAME BUILDING, BRANON COTTAGES, Buildings imported from Faser 5 Dataset, EARLY SCHOOL START, NEW COMPUTERS, NORTHEAST BOOK DEPOS, PARKDALE COTTAGES, REFUNDS AND REBATES, REMCON COTTAGES; Site Name Not One Of ADMINISTRATIVE RATE, BARCELONA/CLARDY COT, BLUE FLAME BUILDING , BRANON COTTAGES , EARLY SCHOOL START , NEW COMPUTERS , NORTHEAST BOOK DEPOS, PARKDALE/ COOLEY COST STATING PRINCE OF THE START OF THE STA

**Energy CAP** 

**Cost Avoidance Program** 

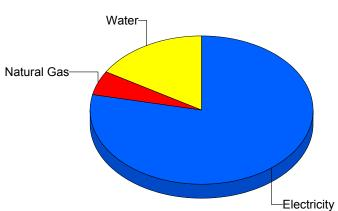
# **Cost Summary Graph**

**Grouped by Energy Type** 

Energy Type	Use	Units	Total Cost	Avg Unit Cost	% of Total Cost
Site: EL PASO HIGH SCHO	DL - EL PASO HIGH SCI	HOOL			
Electricity	173,413	KWH	\$22,492.28	0.1297	78.46%
Natural Gas	1,145	CCF	\$1,470.27	1.2841	5.13%
Water	386	CCF	\$4,705.91	12.1915	16.41%

**Total Cost:** \$28,668.46





Electricity	78.5%
Natural Gas	5.1%
Water	16.4%
Total:	100.0%

Filters: Cost Center Name Not One Of ADMINISTRATIVE RATE, BARCELONA COTTAGES, BLUE FLAME BUILDING, BRANON COTTAGES, Buildings imported from Faser 5 Dataset, EARLY SCHOOL START, NEW COMPUTERS, NORTHEAST BOOK DEPOS, PARKDALE COTTAGES, REFUNDS AND REBATES, REMCON COTTAGES; Site Name Not One Of ADMINISTRATIVE RATE, BARCELONA/CLARDY COT, BLUE FLAME BUILDING, BRANON COTTAGES, , EARLY SCHOOL START, NEW COMPUTERS, NORTHEAST BOOK DEPOS, PARKDALE/ COOLEY COST SUFFICIENCY SAMP REBATES, REMCON/HILLSIDE COTT; Billing Periods In Range From 200805 To 200805

**Energy CAP** 

**Cost Avoidance Program** 


# **Cost Summary Graph**

**Grouped by Energy Type** 

Energy Type	Use	Units	Total Cost	Avg Unit Cost	% of Total Cost
ite: EPISD STAFF DEVEL	OPM - EPISD STAFF DE	/ELOPM			
Electricity	20,960	KWH	\$2,573.66	0.1228	92.70%
Natural Gas	56	CCF	\$89.13	1.5916	3.21%
Water	34	CCF	\$113.44	3.3365	4.09%

**Total Cost:** \$2,776.23





Filters: Cost Center Name Not One Of ADMINISTRATIVE RATE, BARCELONA COTTAGES, BLUE FLAME BUILDING, BRANON COTTAGES, Buildings imported from Faser 5 Dataset, EARLY SCHOOL START, NEW COMPUTERS, NORTHEAST BOOK DEPOS, PARKDALE COTTAGES, REFUNDS AND REBATES, REMCON COTTAGES; Site Name Not One Of ADMINISTRATIVE RATE, BARCELONA/CLARDY COT, BLUE FLAME BUILDING, BRANON COTTAGES , EARLY SCHOOL START , NEW COMPUTERS , NORTHEAST BOOK DEPOS, PARKDALE/ COOLEY COST SUFFICIENCY CAPITY CAPITY

**Energy CAP** 

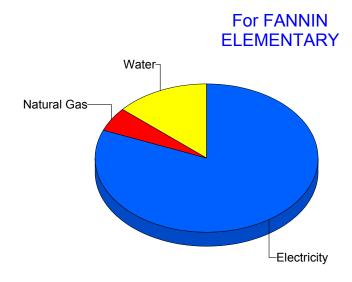
**Cost Avoidance Program** 


# **Cost Summary Graph**

**Grouped by Energy Type** 

Energy Type	Use	Units	Total Cost	Avg Unit Cost	% of Total Cost
te: FANNIN ELEMENTAR	Y - FANNIN ELEMENTAF	RY			
Electricity	50,425	KWH	\$6,663.11	0.1321	81.06%
Natural Gas	306	CCF	\$434.39	1.4196	5.28%
Water	628	CCF	\$1,122.67	1.7877	13.66%

**Total Cost:** \$8,220.17





Filters: Cost Center Name Not One Of ADMINISTRATIVE RATE, BARCELONA COTTAGES, BLUE FLAME BUILDING, BRANON COTTAGES, Buildings imported from Faser 5 Dataset, EARLY SCHOOL START, NEW COMPUTERS, NORTHEAST BOOK DEPOS, PARKDALE COTTAGES, REFUNDS AND REBATES, REMCON COTTAGES; Site Name Not One Of ADMINISTRATIVE RATE, BARCELONA/CLARDY COT, BLUE FLAME BUILDING , BRANON COTTAGES , EARLY SCHOOL START , NEW COMPUTERS , NORTHEAST BOOK DEPOS, PARKDALE/ COOLEY COST STATING PRINCE OF THE START OF THE STA

**Energy CAP** 

**Cost Avoidance Program** 

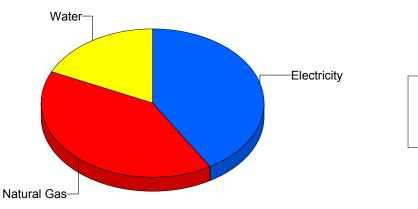
## **Cost Summary Graph**

**Grouped by Energy Type** 

Energy Type	Use	Units	Total Cost	Avg Unit Cost	% of Total Cost
Site: FINE ARTS/MULTIMED	IA - FINE ARTS/MULTIN	MEDIA			
Electricity	10,391	KWH	\$1,479.60	0.1424	41.26%
Natural Gas	1,245	CCF	\$1,457.82	1.1709	40.66%
Water	188	CCF	\$648.19	3.4478	18.08%

**Total Cost:** \$3,585.61





Electricity 41.3% Natural Gas 40.7% Water 18.1% Total: 100.0%

Filters: Cost Center Name Not One Of ADMINISTRATIVE RATE, BARCELONA COTTAGES, BLUE FLAME BUILDING, BRANON COTTAGES, Buildings imported from Faser 5 Dataset, EARLY SCHOOL START, NEW COMPUTERS, NORTHEAST BOOK DEPOS, PARKDALE COTTAGES, REFUNDS AND REBATES, REMCON COTTAGES; Site Name Not One Of ADMINISTRATIVE RATE, BARCELONA/CLARDY COT, BLUE FLAME BUILDING, BRANON COTTAGES , EARLY SCHOOL START , NEW COMPUTERS , NORTHEAST BOOK DEPOS, PARKDALE/ COOLEY COST SUFFICIENT STAND REBATES, REMCON/HILLSIDE COTT; Billing Periods In Range From 200805 To 200805

**Energy CAP** 

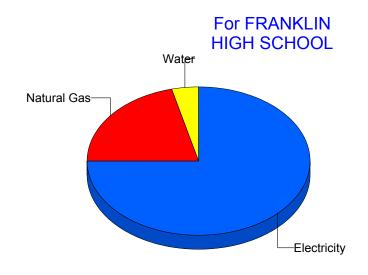
**Cost Avoidance Program** 

# **Cost Summary Graph**

**Grouped by Energy Type** 

Energy Type	Use	Units	Total Cost	Avg Unit Cost	% of Total Cost
ite: FRANKLIN HIGH SCH	OOL - FRANKLIN HIGH	SCHOOL			
Electricity	349,300	KWH	\$36,851.52	0.1055	74.90%
Natural Gas	9,085	CCF	\$10,424.17	1.1474	21.19%
Water	888	CCF	\$1,926.94	2.1700	3.92%

**Total Cost:** \$49,202.63



Electricity 74.9% Natural Gas 21.2% Water 3.9% Total: 100.0%

Filters: Cost Center Name Not One Of ADMINISTRATIVE RATE, BARCELONA COTTAGES, BLUE FLAME BUILDING, BRANON COTTAGES, Buildings imported from Faser 5 Dataset, EARLY SCHOOL START, NEW COMPUTERS, NORTHEAST BOOK DEPOS, PARKDALE COTTAGES, REFUNDS AND REBATES, REMCON COTTAGES; Site Name Not One Of ADMINISTRATIVE RATE, BARCELONA/CLARDY COT, BLUE FLAME BUILDING, BRANON COTTAGES, EARLY SCHOOL START, NEW COMPUTERS, NORTHEAST BOOK DEPOS, PARKDALE/ COOLEY COST STATING Periods In Range From 200805 To 200805

**Energy CAP** 

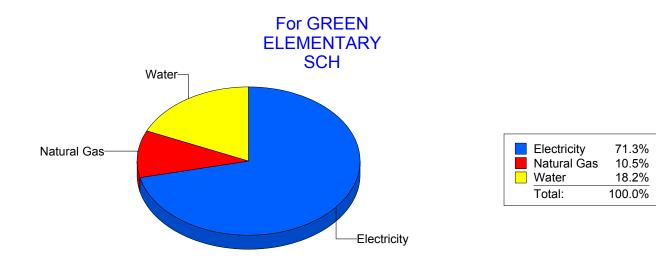
**Cost Avoidance Program** 

## **Cost Summary Graph**

**Grouped by Energy Type** 

Energy Type	Use	Units	Total Cost	Avg Unit Cost	% of Total Cost
ite: GREEN ELEMENTAR	SCH - GREEN ELEMEN	ITARY SCH			
Electricity	35,400	KWH	\$4,260.48	0.1204	71.27%
Natural Gas	497	CCF	\$629.34	1.2663	10.53%
Water	444	CCF	\$1,088.37	2.4513	18.21%

**Total Cost:** \$5,978.19



**Energy CAP** 

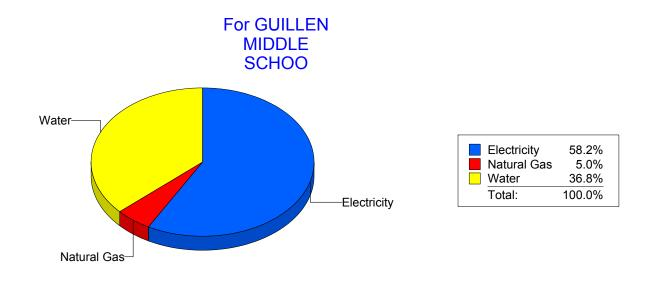
**Cost Avoidance Program** 

# **Cost Summary Graph**

**Grouped by Energy Type** 

Energy Type	Use	Units	Total Cost	Avg Unit Cost	% of Total Cost
Site: GUILLEN MIDDLE SCH	IOO - GUILLEN MIDDLE	ссноо			
Electricity	87,843	KWH	\$10,246.61	0.1166	58.17%
Natural Gas	721	CCF	\$886.40	1.2294	5.03%
Water	2,032	CCF	\$6,480.86	3.1894	36.79%

**Total Cost:** \$17,613.87



Filters: Cost Center Name Not One Of ADMINISTRATIVE RATE, BARCELONA COTTAGES, BLUE FLAME BUILDING, BRANON COTTAGES, Buildings imported from Faser 5 Dataset, EARLY SCHOOL START, NEW COMPUTERS, NORTHEAST BOOK DEPOS, PARKDALE COTTAGES, REFUNDS AND REBATES, REMCON COTTAGES; Site Name Not One Of ADMINISTRATIVE RATE, BARCELONA/CLARDY COT, BLUE FLAME BUILDING, BRANON COTTAGES, EARLY SCHOOL START, NEW COMPUTERS, NORTHEAST BOOK DEPOS, PARKDALE/ COOLEY COST STEFFINARY SAMP REBATES, REMCON/HILLSIDE COTT; Billing Periods In Range From 200805 To 200805

**Energy CAP** 

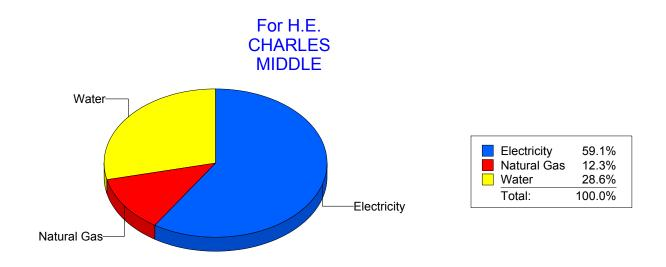
**Cost Avoidance Program** 

## **Cost Summary Graph**

**Grouped by Energy Type** 

Energy Type	Use	Units	Total Cost	Avg Unit Cost	% of Total Cost
ite: H.E. CHARLES MIDDL	E - H.E. CHARLES MIDE	LE			
Electricity	90,850	KWH	\$10,404.66	0.1145	59.11%
Natural Gas	1,856	CCF	\$2,159.08	1.1633	12.27%
Water	1,303	CCF	\$5,039.18	3.8674	28.63%

**Total Cost:** \$17,602.92



**Energy CAP** 

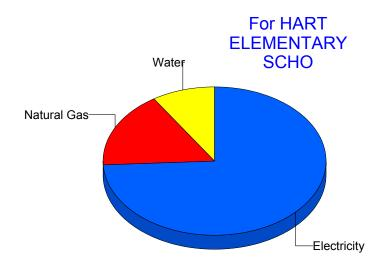
**Cost Avoidance Program** 


# **Cost Summary Graph**

**Grouped by Energy Type** 

Energy Type	Use	Units	Total Cost	Avg Unit Cost	% of Total Cost
ite: HART ELEMENTARY	SCHO - HART ELEMENT	ARY SCHO			
Electricity	28,872	KWH	\$3,931.31	0.1362	74.09%
Natural Gas	747	CCF	\$886.24	1.1864	16.70%
Water	243	CCF	\$488.24	2.0092	9.20%

**Total Cost:** \$5,305.79





Filters: Cost Center Name Not One Of ADMINISTRATIVE RATE, BARCELONA COTTAGES, BLUE FLAME BUILDING, BRANON COTTAGES, Buildings imported from Faser 5 Dataset, EARLY SCHOOL START, NEW COMPUTERS, NORTHEAST BOOK DEPOS, PARKDALE COTTAGES, REFUNDS AND REBATES, REMCON COTTAGES; Site Name Not One Of ADMINISTRATIVE RATE, BARCELONA/CLARDY COT, BLUE FLAME BUILDING, BRANON COTTAGES , EARLY SCHOOL START , NEW COMPUTERS , NORTHEAST BOOK DEPOS, PARKDALE/ COOLEY COST SUFFICIENT STAND REBATES, REMCON/HILLSIDE COTT; Billing Periods In Range From 200805 To 200805

45

**Energy CAP** 

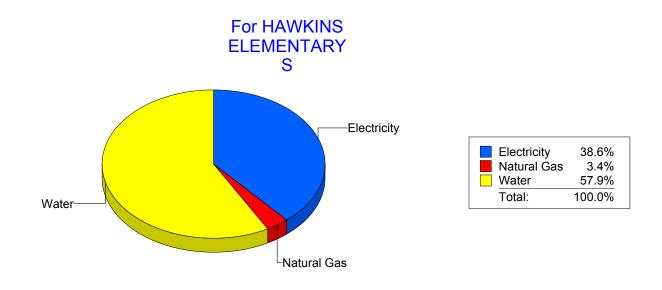
**Cost Avoidance Program** 

# **Cost Summary Graph**

**Grouped by Energy Type** 

Energy Type	Use	Units	Total Cost	Avg Unit Cost	% of Total Cost
te: HAWKINS ELEMENTA	ARY S - HAWKINS ELEM	ENTARY S			
Electricity	26,131	KWH	\$3,220.07	0.1232	38.62%
Natural Gas	229	CCF	\$286.19	1.2497	3.43%
Water	1.022	CCF	\$4.831.64	4,7276	57.95%

**Total Cost:** \$8,337.90



Filters: Cost Center Name Not One Of ADMINISTRATIVE RATE, BARCELONA COTTAGES, BLUE FLAME BUILDING, BRANON COTTAGES, Buildings imported from Faser 5 Dataset, EARLY SCHOOL START, NEW COMPUTERS, NORTHEAST BOOK DEPOS, PARKDALE COTTAGES, REFUNDS AND REBATES, REMCON COTTAGES; Site Name Not One Of ADMINISTRATIVE RATE, BARCELONA/CLARDY COT, BLUE FLAME BUILDING, BRANON COTTAGES , EARLY SCHOOL START , NEW COMPUTERS , NORTHEAST BOOK DEPOS, PARKDALE/ COOLEY COST SUFFICIENT STAND REBATES, REMCON/HILLSIDE COTT; Billing Periods In Range From 200805 To 200805

**Energy CAP** 

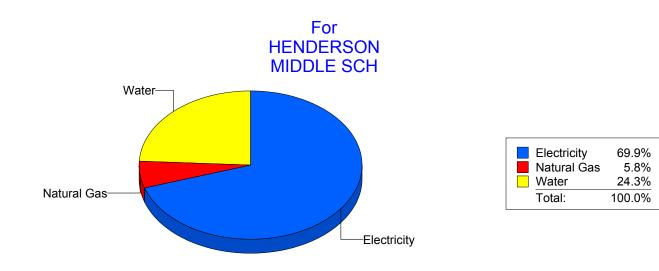
**Cost Avoidance Program** 

# **Cost Summary Graph**

**Grouped by Energy Type** 

Energy Type	Use	Units	Total Cost	Avg Unit Cost	% of Total Cost
Site: HENDERSON MIDDLE	SCH - HENDERSON MI	DDLE SCH			
Electricity	62,377	KWH	\$7,862.97	0.1261	69.94%
Natural Gas	541	CCF	\$649.82	1.2011	5.78%
Water	1,094	CCF	\$2,729.45	2.4949	24.28%

**Total Cost:** \$11,242.24



**Energy CAP** 

**Cost Avoidance Program** 

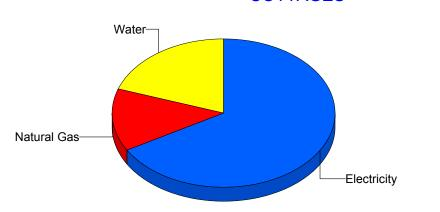
# **Cost Summary Graph**

**Grouped by Energy Type** 

Energy Type	Use	Units	Total Cost	Avg Unit Cost	% of Total Cost
Site: HERCULES COTTAGE	S - HERCULES COTTAG	GES			
Electricity	4,298	KWH	\$749.41	0.1744	66.72%
Natural Gas	1	CCF	\$151.55	151.5500	13.49%
Water	55	CCF	\$222.22	4.0404	19.78%

**Total Cost:** \$1,123.18

# For HERCULES **COTTAGES**



Electricity	66.7%
Natural Gas	13.5%
Water	19.8%
Total:	100.0%

Filters: Cost Center Name Not One Of ADMINISTRATIVE RATE, BARCELONA COTTAGES, BLUE FLAME BUILDING, BRANON COTTAGES, Buildings imported from Faser 5 Dataset, EARLY SCHOOL START, NEW COMPUTERS, NORTHEAST BOOK DEPOS, PARKDALE COTTAGES, REFUNDS AND REBATES, REMCON COTTAGES; Site Name Not One Of ADMINISTRATIVE RATE, BARCELONA/CLARDY COT, BLUE FLAME BUILDING, BRANON COTTAGES, , EARLY SCHOOL START, NEW COMPUTERS, NORTHEAST BOOK DEPOS, PARKDALE/ COOLEY COST SUFFICIENCY SAMP REBATES, REMCON/HILLSIDE COTT; Billing Periods In Range From 200805 To 200805

**Energy CAP** 


**Cost Avoidance Program** 


# **Cost Summary Graph**

**Grouped by Energy Type** 

Energy Type	Use	Units	Total Cost	Avg Unit Cost	% of Total Cost
Site: HILLSIDE ELEMENTAR	RY - HILLSIDE ELEMEN	TARY			
Electricity	40,825	KWH	\$6,114.64	0.1498	84.19%
Natural Gas	442	CCF	\$611.99	1.3846	8.43%
Water	239	CCF	\$536.32	2.2440	7.38%

**Total Cost:** \$7,262.95





Filters: Cost Center Name Not One Of ADMINISTRATIVE RATE, BARCELONA COTTAGES, BLUE FLAME BUILDING, BRANON COTTAGES, Buildings imported from Faser 5 Dataset, EARLY SCHOOL START, NEW COMPUTERS, NORTHEAST BOOK DEPOS, PARKDALE COTTAGES, REFUNDS AND REBATES, REMCON COTTAGES; Site Name Not One Of ADMINISTRATIVE RATE, BARCELONA/CLARDY COT, BLUE FLAME BUILDING , BRANON COTTAGES , EARLY SCHOOL START , NEW COMPUTERS , NORTHEAST BOOK DEPOS, PARKDALE/ COOLEY COST STATING PRINCE OF THE START OF THE STA

**Energy CAP** 

**Cost Avoidance Program** 

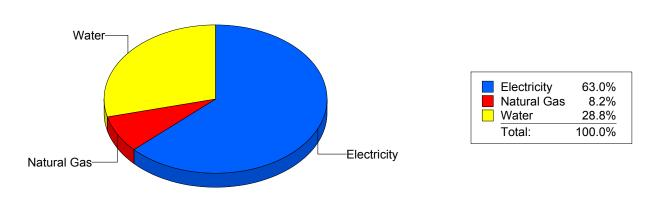
# **Cost Summary Graph**

**Grouped by Energy Type** 

Energy Type	Use	Units	Total Cost	Avg Unit Cost	% of Total Cost
Site: HOUSTON INTERMEDI	ATE - HOUSTON INTER	RMEDIATE			
Electricity	26,559	KWH	\$3,413.35	0.1285	63.02%
Natural Gas	316	CCF	\$442.99	1.4019	8.18%
Water	357	CCF	\$1,560.19	4.3703	28.80%

**Total Cost:** \$5,416.53

# For HOUSTON **INTERMEDIATE**



Filters: Cost Center Name Not One Of ADMINISTRATIVE RATE, BARCELONA COTTAGES, BLUE FLAME BUILDING, BRANON COTTAGES, Buildings imported from Faser 5 Dataset, EARLY SCHOOL START, NEW COMPUTERS, NORTHEAST BOOK DEPOS, PARKDALE COTTAGES, REFUNDS AND REBATES, REMCON COTTAGES; Site Name Not One Of ADMINISTRATIVE RATE, BARCELONA/CLARDY COT, BLUE FLAME BUILDING, BRANON COTTAGES , EARLY SCHOOL START , NEW COMPUTERS , NORTHEAST BOOK DEPOS, PARKDALE/ COOLEY COST SUFFICIENT STAND REBATES, REMCON/HILLSIDE COTT; Billing Periods In Range From 200805 To 200805

**Energy CAP** 

**Cost Avoidance Program** 

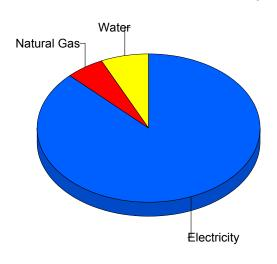
## **Cost Summary Graph**


**Grouped by Energy Type** 

Energy Type	Use	Units	Total Cost	Avg Unit Cost	% of Total Cost
Site: MOYE - HR Moye					
Electricity	68,040	KWH	\$8,863.69	0.1303	87.56%
Natural Gas	470	CCF	\$567.70	1.2079	5.61%
Water	177	CCF	\$691.91	3.9091	6.83%

**Total Cost:** \$10,123.30

# For HR Moye





Filters: Cost Center Name Not One Of ADMINISTRATIVE RATE, BARCELONA COTTAGES, BLUE FLAME BUILDING, BRANON COTTAGES, Buildings imported from Faser 5 Dataset, EARLY SCHOOL START, NEW COMPUTERS, NORTHEAST BOOK DEPOS, PARKDALE COTTAGES, REFUNDS AND REBATES, REMCON COTTAGES; Site Name Not One Of ADMINISTRATIVE RATE, BARCELONA/CLARDY COT, BLUE FLAME BUILDING, BRANON COTTAGES , EARLY SCHOOL START , NEW COMPUTERS , NORTHEAST BOOK DEPOS, PARKDALE/ COOLEY COST SUFFICIALLY STAPP REBATES , REMCON/HILLSIDE COTT; Billing Periods In Range From 200805 To 200805

**Energy CAP** 

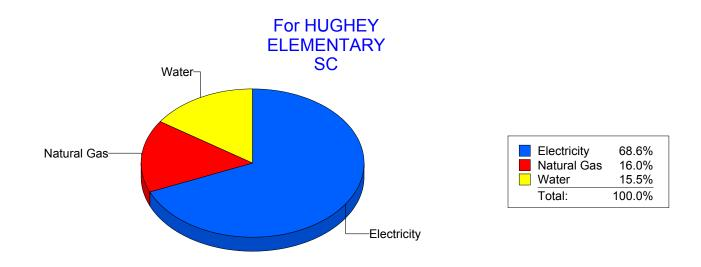
**Cost Avoidance Program** 

## **Cost Summary Graph**

**Grouped by Energy Type** 

Energy Type	Use	Units	Total Cost	Avg Unit Cost	% of Total Cost
te: HUGHEY ELEMENTAI	RY SC - HUGHEY ELEME	NTARY SC			
Electricity	30,240	KWH	\$4,415.18	0.1460	68.55%
Natural Gas	870	CCF	\$1,027.41	1.1809	15.95%
Water	332	CCF	\$997.96	3.0059	15.49%

**Total Cost:** \$6,440.55



**Energy CAP** 

**Cost Avoidance Program** 

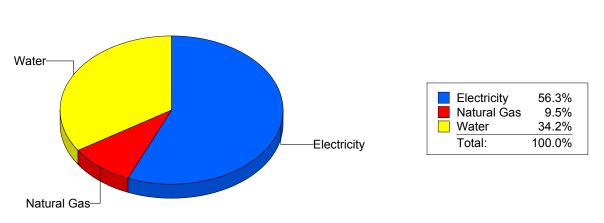
## **Cost Summary Graph**

**Grouped by Energy Type** 

Energy Type	Use	Units	Total Cost	Avg Unit Cost	% of Total Cost
Site: IRVIN HIGH SCHOOL -	IRVIN HIGH SCHOOL				
Electricity	127,964	KWH	\$15,438.47	0.1206	56.33%
Natural Gas	2,213	CCF	\$2,598.08	1.1740	9.48%
Water	3,354	CCF	\$9,370.70	2.7939	34.19%

**Total Cost:** \$27,407.25

# For IRVIN HIGH **SCHOOL**



Filters: Cost Center Name Not One Of ADMINISTRATIVE RATE, BARCELONA COTTAGES, BLUE FLAME BUILDING, BRANON COTTAGES, Buildings imported from Faser 5 Dataset, EARLY SCHOOL START, NEW COMPUTERS, NORTHEAST BOOK DEPOS, PARKDALE COTTAGES, REFUNDS AND REBATES, REMCON COTTAGES; Site Name Not One Of ADMINISTRATIVE RATE, BARCELONA/CLARDY COT, BLUE FLAME BUILDING, BRANON COTTAGES, EARLY SCHOOL START, NEW COMPUTERS, NORTHEAST BOOK DEPOS, PARKDALE/ COOLEY COST STEFFINARY SAMP REBATES, REMCON/HILLSIDE COTT; Billing Periods In Range From 200805 To 200805

**Energy CAP** 

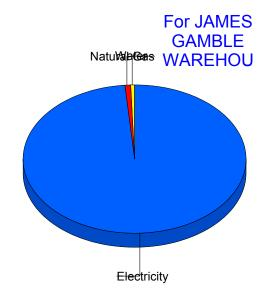
**Cost Avoidance Program** 


## **Cost Summary Graph**

**Grouped by Energy Type** 

Energy Type	Use	Units	Total Cost	Avg Unit Cost	% of Total Cost
Site: JAMES GAMBLE WAF	REHOU - JAMES GAMBL	E WAREHO	U		
Electricity	40,100	KWH	\$5,281.03	0.1317	98.49%
Natural Gas	14	CCF	\$44.48	3.1771	0.83%
Water	0	CCF	\$36.36	0.0000	0.68%

**Total Cost:** \$5,361.87





Filters: Cost Center Name Not One Of ADMINISTRATIVE RATE, BARCELONA COTTAGES, BLUE FLAME BUILDING, BRANON COTTAGES, Buildings imported from Faser 5 Dataset, EARLY SCHOOL START, NEW COMPUTERS, NORTHEAST BOOK DEPOS, PARKDALE COTTAGES, REFUNDS AND REBATES, REMCON COTTAGES; Site Name Not One Of ADMINISTRATIVE RATE, BARCELONA/CLARDY COT, BLUE FLAME BUILDING , BRANON COTTAGES , EARLY SCHOOL START , NEW COMPUTERS , NORTHEAST BOOK DEPOS, PARKDALE/ COOLEY COST STATING PRINCE OF THE START OF THE STA

**Energy CAP** 

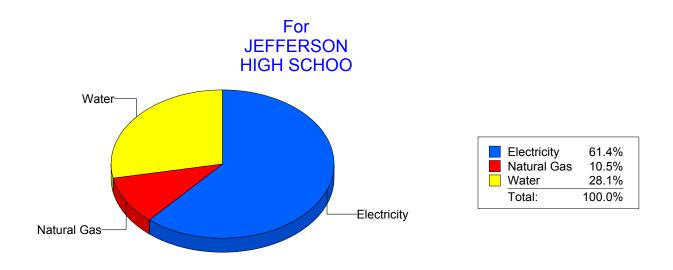
**Cost Avoidance Program** 

# **Cost Summary Graph**

**Grouped by Energy Type** 

Energy Type	Use	Units	Total Cost	Avg Unit Cost	% of Total Cost
Site: JEFFERSON HIGH SCH	100 - JEFFERSON HIG	н ѕсноо			
Electricity	121,170	KWH	\$15,734.72	0.1299	61.37%
Natural Gas	2,170	CCF	\$2,701.52	1.2449	10.54%
Water	1,779	CCF	\$7,202.38	4.0486	28.09%

**Total Cost:** \$25,638.62



**Energy CAP** 

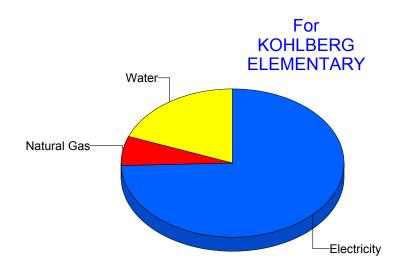
**Cost Avoidance Program** 


## **Cost Summary Graph**

**Grouped by Energy Type** 

Energy Type	Use	Units	Total Cost	Avg Unit Cost	% of Total Cost
ite: KOHLBERG ELEMENT	TARY - KOHLBERG ELE	MENTARY			
Electricity	50,060	KWH	\$6,532.75	0.1305	74.44%
Natural Gas	472	CCF	\$570.05	1.2077	6.50%
Water	640	CCF	\$1,673.26	2.6145	19.07%

**Total Cost:** \$8,776.06





**Energy CAP** 

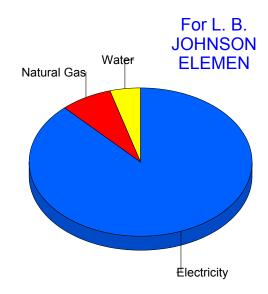
**Cost Avoidance Program** 


# **Cost Summary Graph**

**Grouped by Energy Type** 

Energy Type	Use	Units	Total Cost	Avg Unit Cost	% of Total Cost
Site: L. B. JOHNSON ELEM	EN - L. B. JOHNSON EL	EMEN			
Electricity	78,100	KWH	\$9,577.14	0.1226	88.19%
Natural Gas	641	CCF	\$794.40	1.2393	7.32%
Water	295	CCF	\$487.94	1.6540	4.49%

**Total Cost:** \$10,859.48





Filters: Cost Center Name Not One Of ADMINISTRATIVE RATE, BARCELONA COTTAGES, BLUE FLAME BUILDING, BRANON COTTAGES, Buildings imported from Faser 5 Dataset, EARLY SCHOOL START, NEW COMPUTERS, NORTHEAST BOOK DEPOS, PARKDALE COTTAGES, REFUNDS AND REBATES, REMCON COTTAGES; Site Name Not One Of ADMINISTRATIVE RATE, BARCELONA/CLARDY COT, BLUE FLAME BUILDING , BRANON COTTAGES , EARLY SCHOOL START , NEW COMPUTERS , NORTHEAST BOOK DEPOS, PARKDALE/ COOLEY COST STATING PRINCE OF THE START OF THE STA

**Energy CAP** 

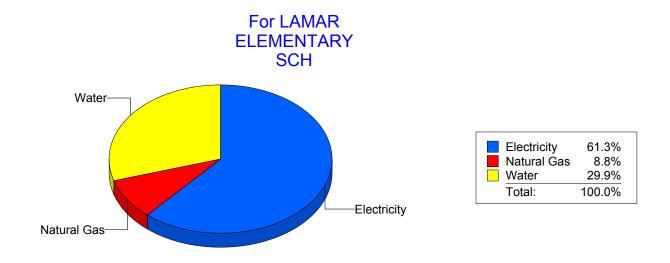
**Cost Avoidance Program** 

# **Cost Summary Graph**

**Grouped by Energy Type** 

Energy Type	Use	Units	Total Cost	Avg Unit Cost	% of Total Cost
ite: LAMAR ELEMENTAR	Y SCH - LAMAR ELEMEN	NTARY SCH			
Electricity	35,400	KWH	\$4,552.98	0.1286	61.34%
Natural Gas	492	CCF	\$653.61	1.3285	8.81%
Water	824	CCF	\$2,215.96	2.6893	29.85%

**Total Cost:** \$7,422.55



Filters: Cost Center Name Not One Of ADMINISTRATIVE RATE, BARCELONA COTTAGES, BLUE FLAME BUILDING, BRANON COTTAGES, Buildings imported from Faser 5 Dataset, EARLY SCHOOL START, NEW COMPUTERS, NORTHEAST BOOK DEPOS, PARKDALE COTTAGES, REFUNDS AND REBATES, REMCON COTTAGES; Site Name Not One Of ADMINISTRATIVE RATE, BARCELONA/CLARDY COT, BLUE FLAME BUILDING, BRANON COTTAGES , EARLY SCHOOL START , NEW COMPUTERS , NORTHEAST BOOK DEPOS, PARKDALE/ COOLEY COST SUFFICIENT STAND REBATES, REMCON/HILLSIDE COTT; Billing Periods In Range From 200805 To 200805

**Energy CAP** 

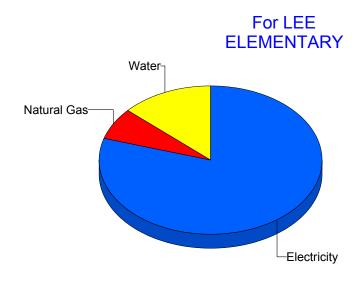
**Cost Avoidance Program** 


## **Cost Summary Graph**

**Grouped by Energy Type** 

Energy Type	Use	Units	Total Cost	Avg Unit Cost	% of Total Cost
Site: LEE ELEMENTARY - LEE	ELEMENTARY				
Electricity	46,532	KWH	\$6,353.36	0.1365	79.67%
Natural Gas	414	CCF	\$550.05	1.3286	6.90%
Water	341	CCF	\$1,071.67	3.1427	13.44%

**Total Cost:** \$7,975.08





Filters: Cost Center Name Not One Of ADMINISTRATIVE RATE, BARCELONA COTTAGES, BLUE FLAME BUILDING, BRANON COTTAGES, Buildings imported from Faser 5 Dataset, EARLY SCHOOL START, NEW COMPUTERS, NORTHEAST BOOK DEPOS, PARKDALE COTTAGES, REFUNDS AND REBATES, REMCON COTTAGES; Site Name Not One Of ADMINISTRATIVE RATE, BARCELONA/CLARDY COT, BLUE FLAME BUILDING, BRANON COTTAGES , EARLY SCHOOL START , NEW COMPUTERS , NORTHEAST BOOK DEPOS, PARKDALE/ COOLEY COST SUFFICIENT STAND REBATES, REMCON/HILLSIDE COTT; Billing Periods In Range From 200805 To 200805

**Energy CAP** 

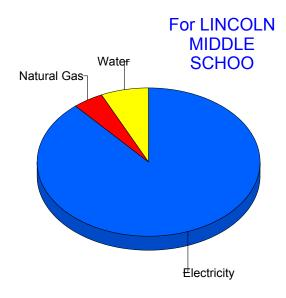
**Cost Avoidance Program** 


# **Cost Summary Graph**

**Grouped by Energy Type** 

Energy Type	Use	Units	Total Cost	Avg Unit Cost	% of Total Cost			
Site: LINCOLN MIDDLE SCHOO - LINCOLN MIDDLE SCHOO								
Electricity	127,500	KWH	\$15,134.92	0.1187	88.52%			
Natural Gas	642	CCF	\$765.72	1.1927	4.48%			
Water	739	CCF	\$1,196.74	1.6194	7.00%			

**Total Cost:** \$17,097.38





Filters: Cost Center Name Not One Of ADMINISTRATIVE RATE, BARCELONA COTTAGES, BLUE FLAME BUILDING, BRANON COTTAGES, Buildings imported from Faser 5 Dataset, EARLY SCHOOL START, NEW COMPUTERS, NORTHEAST BOOK DEPOS, PARKDALE COTTAGES, REFUNDS AND REBATES, REMCON COTTAGES; Site Name Not One Of ADMINISTRATIVE RATE, BARCELONA/CLARDY COT, BLUE FLAME BUILDING, BRANON COTTAGES, EARLY SCHOOL START, NEW COMPUTERS, NORTHEAST BOOK DEPOS, PARKDALE/ COOLEY COST STEFFINARY SAMP REBATES, REMCON/HILLSIDE COTT; Billing Periods In Range From 200805 To 200805

**Energy CAP** 

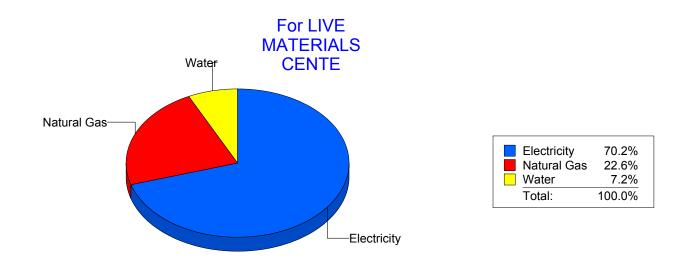
**Cost Avoidance Program** 

# **Cost Summary Graph**

**Grouped by Energy Type** 

Energy Type	Use	Units	Total Cost	Avg Unit Cost	% of Total Cost
te: LIVE MATERIALS CEN	NTE - LIVE MATERIALS (	CENTE			
Electricity	1,321	KWH	\$235.96	0.1786	70.21%
Natural Gas	14	CCF	\$75.82	5.4157	22.56%
Water	2	CCF	\$24.30	12.1500	7.23%

**Total Cost:** \$336.08



**Energy CAP** 

**Cost Avoidance Program** 

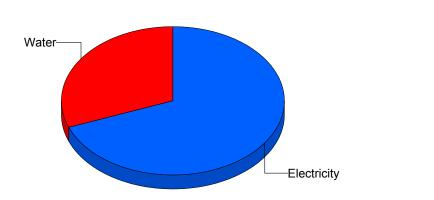
# **Cost Summary Graph**

**Grouped by Energy Type** 

Energy Type	Use	Units	Total Cost	Avg Unit Cost	% of Total Cost
Site: LOGAN ELEMENTAR	Y - LOGAN ELEMENTAR	Υ			
Electricity	27,900	KWH	\$3,751.33	0.1345	69.14%

**Total Cost:** \$5,425.56

# For LOGAN **ELEMENTARY**



Electricity 69.1% Water 30.9% Total: 100.0%

**Energy CAP** 

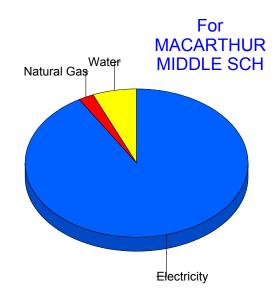
**Cost Avoidance Program** 


## **Cost Summary Graph**

**Grouped by Energy Type** 

Energy Type	Use	Units	Total Cost	Avg Unit Cost	% of Total Cost
Site: MACARTHUR MIDDLE	SCH - MACARTHUR MI	DDLE SCH			
Electricity	89,160	KWH	\$12,810.06	0.1437	91.36%
Natural Gas	254	CCF	\$315.39	1.2417	2.25%
Water	310	CCF	\$896.67	2.8925	6.39%

**Total Cost:** \$14,022.12





**Energy CAP** 

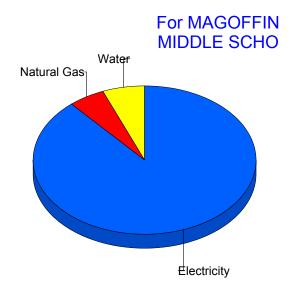
**Cost Avoidance Program** 


# **Cost Summary Graph**

**Grouped by Energy Type** 

Energy Type	Use	Units	Total Cost	Avg Unit Cost	% of Total Cost			
Site: MAGOFFIN MIDDLE SCHO - MAGOFFIN MIDDLE SCHO								
Electricity	162,265	KWH	\$18,265.10	0.1126	88.69%			
Natural Gas	882	CCF	\$1,067.20	1.2100	5.18%			
Water	321	CCF	\$1,261,32	3.9293	6.12%			

**Total Cost:** \$20,593.62





Filters: Cost Center Name Not One Of ADMINISTRATIVE RATE, BARCELONA COTTAGES, BLUE FLAME BUILDING, BRANON COTTAGES, Buildings imported from Faser 5 Dataset, EARLY SCHOOL START, NEW COMPUTERS, NORTHEAST BOOK DEPOS, PARKDALE COTTAGES, REFUNDS AND REBATES, REMCON COTTAGES; Site Name Not One Of ADMINISTRATIVE RATE, BARCELONA/CLARDY COT, BLUE FLAME BUILDING, BRANON COTTAGES, EARLY SCHOOL START, NEW COMPUTERS, NORTHEAST BOOK DEPOS, PARKDALE/ COOLEY COST SUFFICIENCY SAMP REBATES, REMCON/HILLSIDE COTT; Billing Periods In Range From 200805 To 200805

**Energy CAP** 


**Cost Avoidance Program** 


# **Cost Summary Graph**

**Grouped by Energy Type** 

Energy Type	Use	Units	Total Cost	Avg Unit Cost	% of Total Cost
Site: MAXINE SILVA MAGN	ET - MAXINE SILVA MA	GNET			
Electricity	72,600	KWH	\$9,061.10	0.1248	88.84%
Natural Gas	620	CCF	\$740.48	1.1943	7.26%
Water	173	CCF	\$397.87	2.2998	3.90%

**Total Cost:** \$10,199.45





Filters: Cost Center Name Not One Of ADMINISTRATIVE RATE, BARCELONA COTTAGES, BLUE FLAME BUILDING, BRANON COTTAGES, Buildings imported from Faser 5 Dataset, EARLY SCHOOL START, NEW COMPUTERS, NORTHEAST BOOK DEPOS, PARKDALE COTTAGES, REFUNDS AND REBATES, REMCON COTTAGES; Site Name Not One Of ADMINISTRATIVE RATE, BARCELONA/CLARDY COT, BLUE FLAME BUILDING, BRANON COTTAGES , EARLY SCHOOL START , NEW COMPUTERS , NORTHEAST BOOK DEPOS, PARKDALE/ COOLEY COST SUFFICIENT STAND REBATES, REMCON/HILLSIDE COTT; Billing Periods In Range From 200805 To 200805

**Energy CAP** 

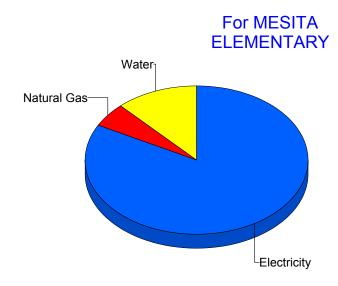
**Cost Avoidance Program** 


# **Cost Summary Graph**

**Grouped by Energy Type** 

Energy Type	Use	Units	Total Cost	Avg Unit Cost	% of Total Cost
Site: MESITA ELEMENTARY	' - MESITA ELEMENTAF	₹Y			
Electricity	88,200	KWH	\$11,098.91	0.1258	82.64%
Natural Gas	578	CCF	\$722.39	1.2498	5.38%
Water	364	CCF	\$1,608.36	4.4186	11.98%

**Total Cost:** \$13,429.66





Filters: Cost Center Name Not One Of ADMINISTRATIVE RATE, BARCELONA COTTAGES, BLUE FLAME BUILDING, BRANON COTTAGES, Buildings imported from Faser 5 Dataset, EARLY SCHOOL START, NEW COMPUTERS, NORTHEAST BOOK DEPOS, PARKDALE COTTAGES, REFUNDS AND REBATES, REMCON COTTAGES; Site Name Not One Of ADMINISTRATIVE RATE, BARCELONA/CLARDY COT, BLUE FLAME BUILDING , BRANON COTTAGES , EARLY SCHOOL START , NEW COMPUTERS , NORTHEAST BOOK DEPOS, PARKDALE/ COOLEY COST STATING PRIOR PR

**Energy CAP** 

**Cost Avoidance Program** 

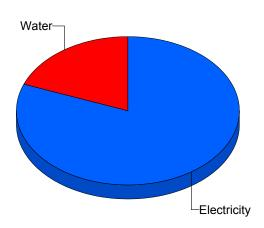
# **Cost Summary Graph**


**Grouped by Energy Type** 

Energy Type	Use	Units	Total Cost	Avg Unit Cost	% of Total Cost
Site: MILAM ELEMENTAR	/ - MILAM ELEMENTARY	,			
Electricity	21,600	KWH	\$3,190.93	0.1477	80.73%

**Total Cost:** \$3,952.37







Filters: Cost Center Name Not One Of ADMINISTRATIVE RATE, BARCELONA COTTAGES, BLUE FLAME BUILDING, BRANON COTTAGES, Buildings imported from Faser 5 Dataset, EARLY SCHOOL START, NEW COMPUTERS, NORTHEAST BOOK DEPOS, PARKDALE COTTAGES, REFUNDS AND REBATES, REMCON COTTAGES; Site Name Not One Of ADMINISTRATIVE RATE, BARCELONA/CLARDY COT, BLUE FLAME BUILDING, BRANON COTTAGES, , EARLY SCHOOL START, NEW COMPUTERS, NORTHEAST BOOK DEPOS, PARKDALE/ COOLEY COST SUFFICIENCY SAMP REBATES, REMCON/HILLSIDE COTT; Billing Periods In Range From 200805 To 200805

**Energy CAP** 

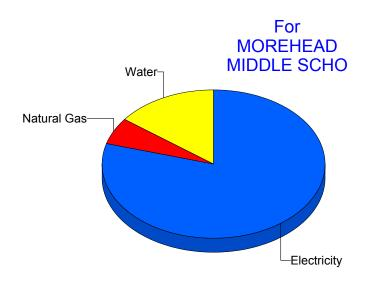
**Cost Avoidance Program** 


# **Cost Summary Graph**

**Grouped by Energy Type** 

Energy Type	Use	Units	Total Cost	Avg Unit Cost	% of Total Cost			
Site: MOREHEAD MIDDLE SCHO - MOREHEAD MIDDLE SCHO								
Electricity	112,331	KWH	\$13,619.70	0.1212	79.41%			
Natural Gas	835	CCF	\$987.24	1.1823	5.76%			
Water	958	CCF	\$2,543.47	2.6550	14.83%			

**Total Cost:** \$17,150.41





Filters: Cost Center Name Not One Of ADMINISTRATIVE RATE, BARCELONA COTTAGES, BLUE FLAME BUILDING, BRANON COTTAGES, Buildings imported from Faser 5 Dataset, EARLY SCHOOL START, NEW COMPUTERS, NORTHEAST BOOK DEPOS, PARKDALE COTTAGES, REFUNDS AND REBATES, REMCON COTTAGES; Site Name Not One Of ADMINISTRATIVE RATE, BARCELONA/CLARDY COT, BLUE FLAME BUILDING , BRANON COTTAGES , EARLY SCHOOL START , NEW COMPUTERS , NORTHEAST BOOK DEPOS, PARKDALE/ COOLEY COST STATING PRINCE OF THE START OF THE STA

**Energy CAP** 

**Cost Avoidance Program** 

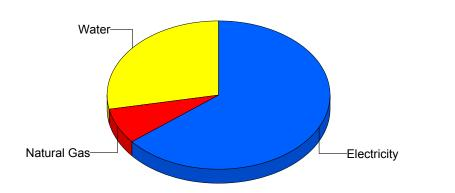
# **Cost Summary Graph**

**Grouped by Energy Type** 

Energy Type	Use	Units	Total Cost	Avg Unit Cost	% of Total Cost			
Site: NEWMAN ELEMENTARY - NEWMAN ELEMENTARY								
Electricity	31,500	KWH	\$4,016.39	0.1275	64.19%			
Natural Gas	373	CCF	\$484.50	1.2989	7.74%			
Water	874	CCF	\$1,755.91	2.0091	28.06%			

**Total Cost:** \$6,256.80

# For NEWMAN **ELEMENTARY**



Electricity	64.2%
Electricity	04.270
Natural Gas	7.7%
Water	28.1%
Total:	100.0%

Filters: Cost Center Name Not One Of ADMINISTRATIVE RATE, BARCELONA COTTAGES, BLUE FLAME BUILDING, BRANON COTTAGES, Buildings imported from Faser 5 Dataset, EARLY SCHOOL START, NEW COMPUTERS, NORTHEAST BOOK DEPOS, PARKDALE COTTAGES, REFUNDS AND REBATES, REMCON COTTAGES; Site Name Not One Of ADMINISTRATIVE RATE, BARCELONA/CLARDY COT, BLUE FLAME BUILDING, BRANON COTTAGES, REMCON/HILLSIDE COTT; Billing Periods In Range From 200805 To 200805

**Energy CAP** 

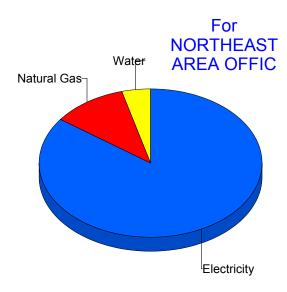
**Cost Avoidance Program** 


## **Cost Summary Graph**

**Grouped by Energy Type** 

Energy Type	Use	Units	Total Cost	Avg Unit Cost	% of Total Cost
Site: NORTHEAST AREA OI	FFIC - NORTHEAST ARI	A OFFIC			
Electricity	7,360	KWH	\$1,172.95	0.1594	84.93%
Natural Gas	56	CCF	\$149.32	2.6664	10.81%
Water	11	CCF	\$58.75	5.3409	4.25%

**Total Cost:** \$1,381.02





Filters: Cost Center Name Not One Of ADMINISTRATIVE RATE, BARCELONA COTTAGES, BLUE FLAME BUILDING, BRANON COTTAGES, Buildings imported from Faser 5 Dataset, EARLY SCHOOL START, NEW COMPUTERS, NORTHEAST BOOK DEPOS, PARKDALE COTTAGES, REFUNDS AND REBATES, REMCON COTTAGES; Site Name Not One Of ADMINISTRATIVE RATE, BARCELONA/CLARDY COT, BLUE FLAME BUILDING, BRANON COTTAGES, EARLY SCHOOL START, NEW COMPUTERS, NORTHEAST BOOK DEPOS, PARKDALE/ COOLEY COST STEFFINARY SAMP REBATES, REMCON/HILLSIDE COTT; Billing Periods In Range From 200805 To 200805

**Energy CAP** 

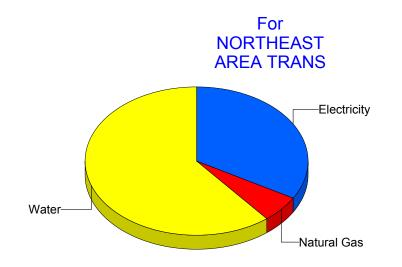
**Cost Avoidance Program** 

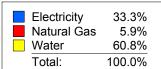
# **Cost Summary Graph**

**Grouped by Energy Type** 

Energy Type	Use	Units	Total Cost	Avg Unit Cost	% of Total Cost
Site: NORTHEAST AREA T	RANS - NORTHEAST AR	EA TRANS			
Electricity	5,383	KWH	\$618.27	0.1149	33.34%
Natural Gas	46	CCF	\$108.68	2.3626	5.86%
Water	265	CCF	\$1,127.63	4.2552	60.80%

**Total Cost:** \$1,854.58





Filters: Cost Center Name Not One Of ADMINISTRATIVE RATE, BARCELONA COTTAGES, BLUE FLAME BUILDING, BRANON COTTAGES, Buildings imported from Faser 5 Dataset, EARLY SCHOOL START, NEW COMPUTERS, NORTHEAST BOOK DEPOS, PARKDALE COTTAGES, REFUNDS AND REBATES, REMCON COTTAGES; Site Name Not One Of ADMINISTRATIVE RATE, BARCELONA/CLARDY COT, BLUE FLAME BUILDING , BRANON COTTAGES , EARLY SCHOOL START , NEW COMPUTERS , NORTHEAST BOOK DEPOS, PARKDALE/ COOLEY COST STATING PRINCE OF THE START OF THE STA

**Energy CAP** 

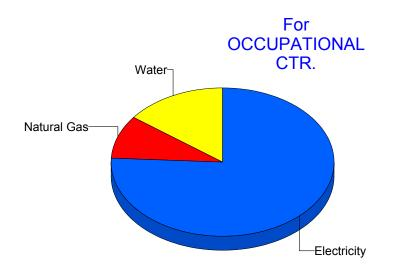
**Cost Avoidance Program** 


# **Cost Summary Graph**

**Grouped by Energy Type** 

Energy Type	Use	Units	Total Cost	Avg Unit Cost	% of Total Cost
Site: OCCUPATIONAL CTR	OCCUPATIONAL CTF	₹.			
Electricity	9,900	KWH	\$1,333.52	0.1347	75.80%
Natural Gas	128	CCF	\$168.20	1.3141	9.56%
Water	60	CCF	\$257.56	4.2927	14.64%

**Total Cost:** \$1,759.28





Filters: Cost Center Name Not One Of ADMINISTRATIVE RATE, BARCELONA COTTAGES, BLUE FLAME BUILDING, BRANON COTTAGES, Buildings imported from Faser 5 Dataset, EARLY SCHOOL START, NEW COMPUTERS, NORTHEAST BOOK DEPOS, PARKDALE COTTAGES, REFUNDS AND REBATES, REMCON COTTAGES; Site Name Not One Of ADMINISTRATIVE RATE, BARCELONA/CLARDY COT, BLUE FLAME BUILDING, BRANON COTTAGES, EARLY SCHOOL START, NEW COMPUTERS, NORTHEAST BOOK DEPOS, PARKDALE/ COOLEY COST STATING Periods In Range From 200805 To 200805

**Energy CAP** 

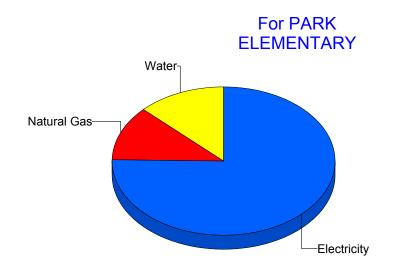
**Cost Avoidance Program** 

# **Cost Summary Graph**

**Grouped by Energy Type** 

Energy Type	Use	Units	Total Cost	Avg Unit Cost	% of Total Cost
ite: PARK ELEMENTARY	- PARK ELEMENTARY				
Electricity	33,349	KWH	\$4,745.05	0.1423	75.28%
Natural Gas	588	CCF	\$756.19	1.2860	12.00%
Water	287	CCF	\$801.88	2.7940	12.72%

**Total Cost:** \$6,303.12



Electricity 75.3% Natural Gas 12.0% Water 12.7% Total: 100.0%

**Energy CAP** 

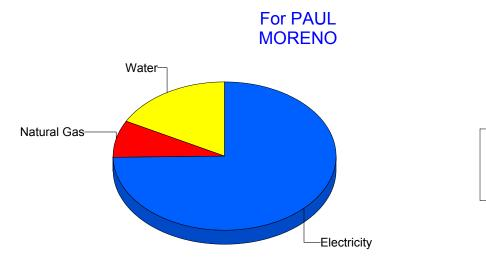
**Cost Avoidance Program** 

### **Cost Summary Graph**

**Grouped by Energy Type** 

Energy Type	Use	Units	Total Cost	Avg Unit Cost	% of Total Cost
Site: PAUL MORENO - PAUL	MORENO				
Electricity	71,700	KWH	\$8,089.48	0.1128	74.75%
Natural Gas	729	CCF	\$865.59	1.1874	8.00%
Water	442	CCF	\$1,867.44	4.2250	17.26%

**Total Cost:** \$10,822.51



Electricity 74.7% Natural Gas 8.0% Water 17.3% Total: 100.0%

Filters: Cost Center Name Not One Of ADMINISTRATIVE RATE, BARCELONA COTTAGES, BLUE FLAME BUILDING, BRANON COTTAGES, Buildings imported from Faser 5 Dataset, EARLY SCHOOL START, NEW COMPUTERS, NORTHEAST BOOK DEPOS, PARKDALE COTTAGES, REFUNDS AND REBATES, REMCON COTTAGES; Site Name Not One Of ADMINISTRATIVE RATE, BARCELONA/CLARDY COT, BLUE FLAME BUILDING, BRANON COTTAGES, REMCON/HILLSIDE COTT; Billing Periods In Range From 200805 To 200805

**Energy CAP** 

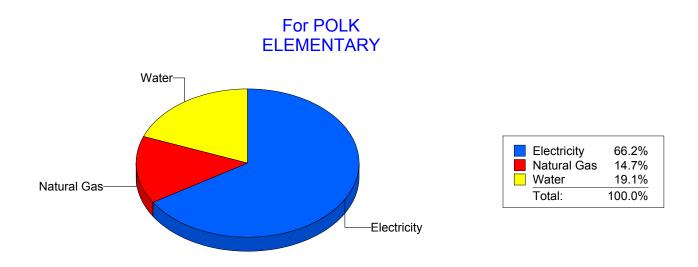
**Cost Avoidance Program** 

# **Cost Summary Graph**

**Grouped by Energy Type** 

Energy Type	Use	Units	Total Cost	Avg Unit Cost	% of Total Cost
Site: POLK ELEMENTARY -	POLK ELEMENTARY				
Electricity	33,800	KWH	\$5,014.16	0.1483	66.20%
Natural Gas	919	CCF	\$1,113.76	1.2119	14.71%
Water	506	CCF	\$1,445.90	2.8575	19.09%

**Total Cost:** \$7,573.82



**Energy CAP** 

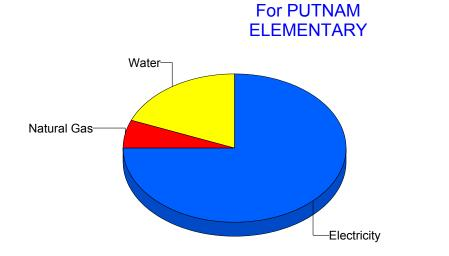
**Cost Avoidance Program** 


# **Cost Summary Graph**

**Grouped by Energy Type** 

Energy Type	Use	Units	Total Cost	Avg Unit Cost	% of Total Cost
ite: PUTNAM ELEMENTAF	RY - PUTNAM ELEMENT	ARY			
Electricity	36,960	KWH	\$5,048.21	0.1366	75.13%
Natural Gas	301	CCF	\$400.91	1.3319	5.97%
Water	375	CCF	\$1,270.39	3.3877	18.91%

**Total Cost:** \$6,719.51





Filters: Cost Center Name Not One Of ADMINISTRATIVE RATE, BARCELONA COTTAGES, BLUE FLAME BUILDING, BRANON COTTAGES, Buildings imported from Faser 5 Dataset, EARLY SCHOOL START, NEW COMPUTERS, NORTHEAST BOOK DEPOS, PARKDALE COTTAGES, REFUNDS AND REBATES, REMCON COTTAGES; Site Name Not One Of ADMINISTRATIVE RATE, BARCELONA/CLARDY COT, BLUE FLAME BUILDING , BRANON COTTAGES , EARLY SCHOOL START , NEW COMPUTERS , NORTHEAST BOOK DEPOS, PARKDALE/ COOLEY COST STATING PRINCE OF THE START OF THE STA

**Energy CAP** 

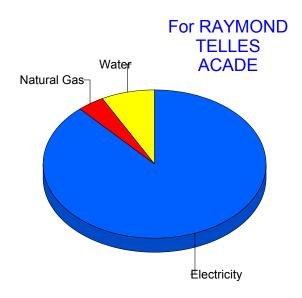
**Cost Avoidance Program** 

# **Cost Summary Graph**

**Grouped by Energy Type** 

Energy Type	Use	Units	Total Cost	Avg Unit Cost	% of Total Cost
te: RAYMOND TELLES A	CADE - RAYMOND TELL	ES ACADE			
Electricity	50,400	KWH	\$5,683.03	0.1128	88.19%
Natural Gas	202	CCF	\$254.65	1.2606	3.95%
Water	159	CCF	\$506.09	3.1830	7.85%

**Total Cost:** \$6,443.77



Electricity 88.2% Natural Gas 4.0% Water 7.9% 100.0% Total:

Filters: Cost Center Name Not One Of ADMINISTRATIVE RATE, BARCELONA COTTAGES, BLUE FLAME BUILDING, BRANON COTTAGES, Buildings imported from Faser 5 Dataset, EARLY SCHOOL START, NEW COMPUTERS, NORTHEAST BOOK DEPOS, PARKDALE COTTAGES, REFUNDS AND REBATES, REMCON COTTAGES; Site Name Not One Of ADMINISTRATIVE RATE, BARCELONA/CLARDY COT, BLUE FLAME BUILDING, BRANON COTTAGES , EARLY SCHOOL START , NEW COMPUTERS , NORTHEAST BOOK DEPOS, PARKDALE/ COOLEY COST SUFFICIENT STAND REBATES, REMCON/HILLSIDE COTT; Billing Periods In Range From 200805 To 200805

**Energy CAP** 

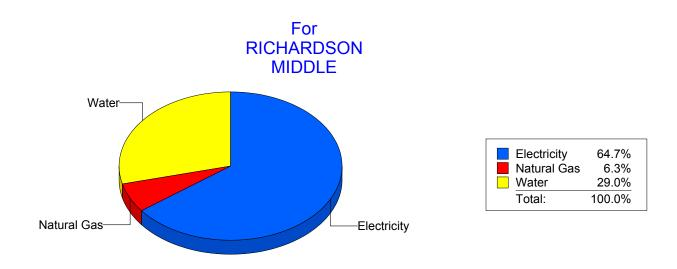
**Cost Avoidance Program** 

# **Cost Summary Graph**

**Grouped by Energy Type** 

Energy Type	Use	Units	Total Cost	Avg Unit Cost	% of Total Cost
Site: RICHARDSON MIDDLE	- RICHARDSON MIDDL	E			
Electricity	93,600	KWH	\$11,046.17	0.1180	64.69%
Natural Gas	919	CCF	\$1,083.66	1.1792	6.35%
Water	1,078	CCF	\$4,946.16	4.5883	28.97%

**Total Cost:** \$17,075.99



**Energy CAP** 

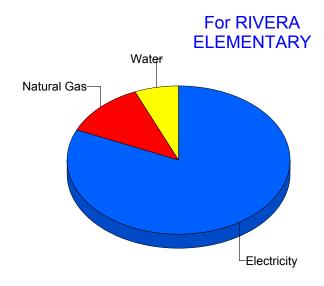
**Cost Avoidance Program** 


# **Cost Summary Graph**

**Grouped by Energy Type** 

Energy Type	Use	Units	Total Cost	Avg Unit Cost	% of Total Cost
Site: RIVERA ELEMENTARY	' - RIVERA ELEMENTAF	RY			
Electricity	68,700	KWH	\$8,474.47	0.1234	81.67%
Natural Gas	1,034	CCF	\$1,243.30	1.2024	11.98%
Water	368	CCF	\$658.79	1.7902	6.35%

**Total Cost:** \$10,376.56





Filters: Cost Center Name Not One Of ADMINISTRATIVE RATE, BARCELONA COTTAGES, BLUE FLAME BUILDING, BRANON COTTAGES, Buildings imported from Faser 5 Dataset, EARLY SCHOOL START, NEW COMPUTERS, NORTHEAST BOOK DEPOS, PARKDALE COTTAGES, REFUNDS AND REBATES, REMCON COTTAGES; Site Name Not One Of ADMINISTRATIVE RATE, BARCELONA/CLARDY COT, BLUE FLAME BUILDING, BRANON COTTAGES , EARLY SCHOOL START , NEW COMPUTERS , NORTHEAST BOOK DEPOS, PARKDALE/ COOLEY COST SUFFICIENCY CAPITY CAPITY

79

**Energy CAP** 

**Cost Avoidance Program** 

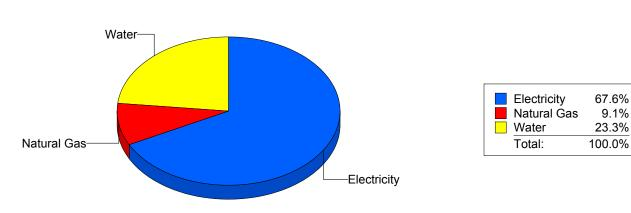
# **Cost Summary Graph**

**Grouped by Energy Type** 

Energy Type	Use	Units	Total Cost	Avg Unit Cost	% of Total Cost
ite: ROBERTS ELEMENTA	RY - ROBERTS ELEME	NTARY			
Electricity	47,264	KWH	\$5,921.53	0.1253	67.63%
Natural Gas	646	CCF	\$797.51	1.2345	9.11%
Water	641	CCF	\$2,036.30	3.1768	23.26%

**Total Cost:** \$8,755.34

# For ROBERTS **ELEMENTARY**



Filters: Cost Center Name Not One Of ADMINISTRATIVE RATE, BARCELONA COTTAGES, BLUE FLAME BUILDING, BRANON COTTAGES, Buildings imported from Faser 5 Dataset, EARLY SCHOOL START, NEW COMPUTERS, NORTHEAST BOOK DEPOS, PARKDALE COTTAGES, REFUNDS AND REBATES, REMCON COTTAGES; Site Name Not One Of ADMINISTRATIVE RATE, BARCELONA/CLARDY COT, BLUE FLAME BUILDING , BRANON COTTAGES , EARLY SCHOOL START , NEW COMPUTERS , NORTHEAST BOOK DEPOS, PARKDALE/ COOLEY COST STATING PRINCE OF THE START OF THE STA

9.1%

**Energy CAP** 

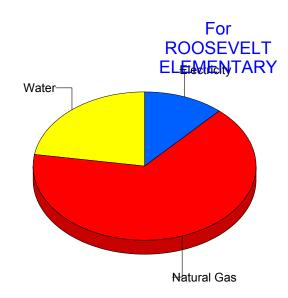
**Cost Avoidance Program** 

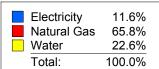
# **Cost Summary Graph**

**Grouped by Energy Type** 

Energy Type	Use	Units	Total Cost	Avg Unit Cost	% of Total Cost
Site: ROOSEVELT ELEMEN	TARY - ROOSEVELT EI	EMENTARY	,		
Electricity	9	KWH	\$5.51	0.6122	11.63%
Natural Gas	1	CCF	\$31.15	31.1500	65.77%
Water	0	CCF	\$10.70	0.0000	22.59%

**Total Cost:** \$47.36





Filters: Cost Center Name Not One Of ADMINISTRATIVE RATE, BARCELONA COTTAGES, BLUE FLAME BUILDING, BRANON COTTAGES, Buildings imported from Faser 5 Dataset, EARLY SCHOOL START, NEW COMPUTERS, NORTHEAST BOOK DEPOS, PARKDALE COTTAGES, REFUNDS AND REBATES, REMCON COTTAGES; Site Name Not One Of ADMINISTRATIVE RATE, BARCELONA/CLARDY COT, BLUE FLAME BUILDING, BRANON COTTAGES , EARLY SCHOOL START , NEW COMPUTERS , NORTHEAST BOOK DEPOS, PARKDALE/ COOLEY COST SUFFICIENCY CAPITY CAPITY

**Energy CAP** 

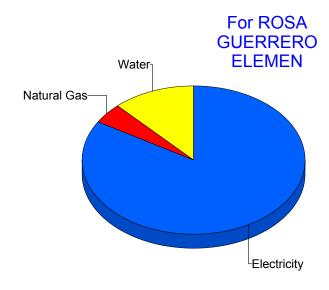
**Cost Avoidance Program** 


# **Cost Summary Graph**

**Grouped by Energy Type** 

Energy Type	Use	Units	Total Cost	Avg Unit Cost	% of Total Cost
ite: ROSA GUERRERO EL	EMEN - ROSA GUERRE	RO ELEMEI	N		
Electricity	53,700	KWH	\$6,965.65	0.1297	83.60%
Natural Gas	267	CCF	\$360.68	1.3509	4.33%
Water	555	CCF	\$1,006.09	1.8128	12.07%

**Total Cost:** \$8,332.42





**Energy CAP** 

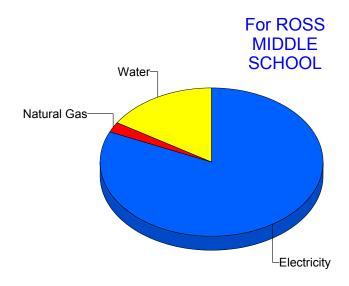
**Cost Avoidance Program** 


### **Cost Summary Graph**

**Grouped by Energy Type** 

Energy Type	Use	Units	Total Cost	Avg Unit Cost	% of Total Cost
Site: ROSS MIDDLE SCHOO	L - ROSS MIDDLE SCH	OOL			
Electricity	48,225	KWH	\$6,722.78	0.1394	81.57%
Natural Gas	153	CCF	\$197.41	1.2903	2.40%
Water	825	CCF	\$1,321.47	1.6018	16.03%

**Total Cost:** \$8,241.66





Filters: Cost Center Name Not One Of ADMINISTRATIVE RATE, BARCELONA COTTAGES, BLUE FLAME BUILDING, BRANON COTTAGES, Buildings imported from Faser 5 Dataset, EARLY SCHOOL START, NEW COMPUTERS, NORTHEAST BOOK DEPOS, PARKDALE COTTAGES, REFUNDS AND REBATES, REMCON COTTAGES; Site Name Not One Of ADMINISTRATIVE RATE, BARCELONA/CLARDY COT, BLUE FLAME BUILDING, BRANON COTTAGES , EARLY SCHOOL START , NEW COMPUTERS , NORTHEAST BOOK DEPOS, PARKDALE/ COOLEY COST SUFFICIENT STAND REBATES, REMCON/HILLSIDE COTT; Billing Periods In Range From 200805 To 200805

**Energy CAP** 

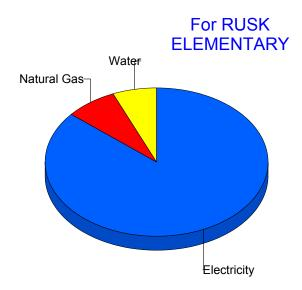
**Cost Avoidance Program** 


### **Cost Summary Graph**

**Grouped by Energy Type** 

Energy Type	Use	Units	Total Cost	Avg Unit Cost	% of Total Cost
ite: RUSK ELEMENTARY	- RUSK ELEMENTARY				
Electricity	33,091	KWH	\$4,398.79	0.1329	86.11%
Natural Gas	292	CCF	\$386.68	1.3242	7.57%
Water	168	CCF	\$322.78	1.9213	6.32%

**Total Cost:** \$5,108.25





Filters: Cost Center Name Not One Of ADMINISTRATIVE RATE, BARCELONA COTTAGES, BLUE FLAME BUILDING, BRANON COTTAGES, Buildings imported from Faser 5 Dataset, EARLY SCHOOL START, NEW COMPUTERS, NORTHEAST BOOK DEPOS, PARKDALE COTTAGES, REFUNDS AND REBATES, REMCON COTTAGES; Site Name Not One Of ADMINISTRATIVE RATE, BARCELONA/CLARDY COT, BLUE FLAME BUILDING, BRANON COTTAGES, EARLY SCHOOL START, NEW COMPUTERS, NORTHEAST BOOK DEPOS, PARKDALE/ COOLEY COST SUFFICIENCY SAMP REBATES, REMCON/HILLSIDE COTT; Billing Periods In Range From 200805 To 200805

**Energy CAP** 

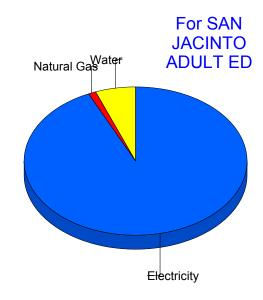
**Cost Avoidance Program** 


# **Cost Summary Graph**

**Grouped by Energy Type** 

Energy Type	Use	Units	Total Cost	Avg Unit Cost	% of Total Cost
ite: SAN JACINTO ADULT	ED - SAN JACINTO AD	ULT ED			
Electricity	15,100	KWH	\$2,310.71	0.1530	92.95%
Natural Gas	0	CCF	\$30.10	0.0000	1.21%
Water	57	CCF	\$145.28	2.5488	5.84%

**Total Cost:** \$2,486.09





Filters: Cost Center Name Not One Of ADMINISTRATIVE RATE, BARCELONA COTTAGES, BLUE FLAME BUILDING, BRANON COTTAGES, Buildings imported from Faser 5 Dataset, EARLY SCHOOL START, NEW COMPUTERS, NORTHEAST BOOK DEPOS, PARKDALE COTTAGES, REFUNDS AND REBATES, REMCON COTTAGES; Site Name Not One Of ADMINISTRATIVE RATE, BARCELONA/CLARDY COT, BLUE FLAME BUILDING, BRANON COTTAGES, EARLY SCHOOL START, NEW COMPUTERS, NORTHEAST BOOK DEPOS, PARKDALE/ COOLEY COST SUFFICIENCY SAMP REBATES, REMCON/HILLSIDE COTT; Billing Periods In Range From 200805 To 200805

**Energy CAP** 

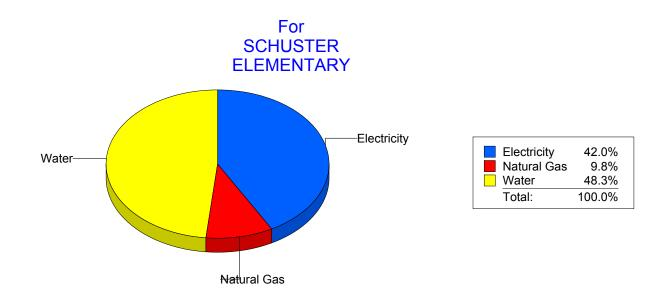
**Cost Avoidance Program** 

### **Cost Summary Graph**

**Grouped by Energy Type** 

Energy Type	Use	Units	Total Cost	Avg Unit Cost	% of Total Cost
Site: SCHUSTER ELEMENTA	ARY - SCHUSTER ELEM	MENTARY			
Electricity	16,800	KWH	\$2,151.66	0.1281	41.95%
Natural Gas	413	CCF	\$501.12	1.2134	9.77%
Water	687	CCF	\$2,476.01	3.6041	48.28%

**Total Cost:** \$5,128.79



**Energy CAP** 

**Cost Avoidance Program** 

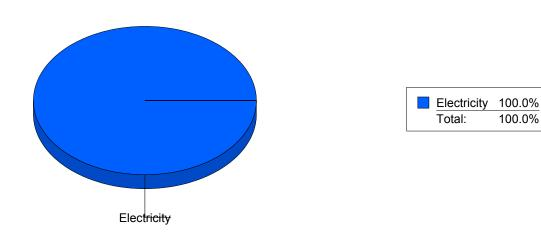
## **Cost Summary Graph**

**Grouped by Energy Type** 

Energy Type	Use	Units	Total Cost	Avg Unit Cost	% of Total Cost
Site: SKYPARK - Skypark Electricity	2,360	KWH	\$441.00	0.1869	100.00%

**Total Cost:** \$441.00

# For Skypark



Filters: Cost Center Name Not One Of ADMINISTRATIVE RATE, BARCELONA COTTAGES, BLUE FLAME BUILDING, BRANON COTTAGES, Buildings imported from Faser 5 Dataset, EARLY SCHOOL START, NEW COMPUTERS, NORTHEAST BOOK DEPOS, PARKDALE COTTAGES, REFUNDS AND REBATES, REMCON COTTAGES; Site Name Not One Of ADMINISTRATIVE RATE, BARCELONA/CLARDY COT, BLUE FLAME BUILDING, BRANON COTTAGES, , EARLY SCHOOL START, NEW COMPUTERS, NORTHEAST BOOK DEPOS, PARKDALE/ COOLEY COST SUFFICIENCY SAMP REBATES, REMCON/HILLSIDE COTT; Billing Periods In Range From 200805 To 200805

**Energy CAP** 

**Cost Avoidance Program** 

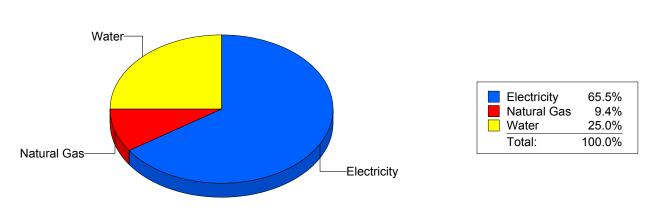
### **Cost Summary Graph**

**Grouped by Energy Type** 

Energy Type	Use	Units	Total Cost	Avg Unit Cost	% of Total Cost
Site: STANTON ELEMENTA	RY - STANTON ELEMEI	NTARY			
Electricity	31,525	KWH	\$4,384.35	0.1391	65.54%
Natural Gas	499	CCF	\$631.94	1.2664	9.45%
Water	547	CCF	\$1,673.23	3.0589	25.01%

**Total Cost:** \$6,689.52

# For STANTON **ELEMENTARY**



Filters: Cost Center Name Not One Of ADMINISTRATIVE RATE, BARCELONA COTTAGES, BLUE FLAME BUILDING, BRANON COTTAGES, Buildings imported from Faser 5 Dataset, EARLY SCHOOL START, NEW COMPUTERS, NORTHEAST BOOK DEPOS, PARKDALE COTTAGES, REFUNDS AND REBATES, REMCON COTTAGES; Site Name Not One Of ADMINISTRATIVE RATE, BARCELONA/CLARDY COT, BLUE FLAME BUILDING, BRANON COTTAGES , EARLY SCHOOL START , NEW COMPUTERS , NORTHEAST BOOK DEPOS, PARKDALE/ COOLEY COST SUFFICIENT STAND REBATES, REMCON/HILLSIDE COTT; Billing Periods In Range From 200805 To 200805

**Energy CAP** 

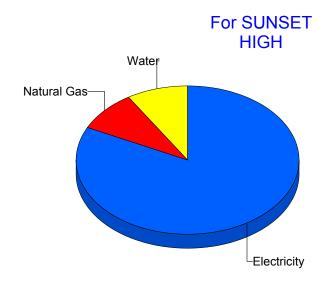
**Cost Avoidance Program** 


# **Cost Summary Graph**

**Grouped by Energy Type** 

Energy Type	Use	Units	Total Cost	Avg Unit Cost	% of Total Cost
ite: SUNSET HIGH - SUNSET HIGH					
Electricity	25,280	KWH	\$3,479.58	0.1376	82.10%
Natural Gas	311	CCF	\$381.97	1.2282	9.01%
Water	96	CCF	\$376.64	3.9233	8.89%

**Total Cost:** \$4,238.19





Filters: Cost Center Name Not One Of ADMINISTRATIVE RATE, BARCELONA COTTAGES, BLUE FLAME BUILDING, BRANON COTTAGES, Buildings imported from Faser 5 Dataset, EARLY SCHOOL START, NEW COMPUTERS, NORTHEAST BOOK DEPOS, PARKDALE COTTAGES, REFUNDS AND REBATES, REMCON COTTAGES; Site Name Not One Of ADMINISTRATIVE RATE, BARCELONA/CLARDY COT, BLUE FLAME BUILDING , BRANON COTTAGES , EARLY SCHOOL START , NEW COMPUTERS , NORTHEAST BOOK DEPOS, PARKDALE/ COOLEY COST STATING PRINCE OF THE START OF THE STA

**Energy CAP** 

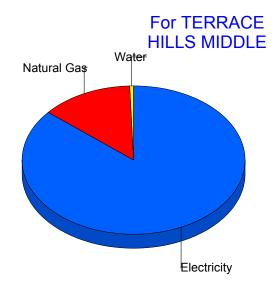
**Cost Avoidance Program** 


# **Cost Summary Graph**

**Grouped by Energy Type** 

Energy Type	Use	Units	Total Cost	Avg Unit Cost	% of Total Cost
Site: TERRACE HILLS MIDD	LE - TERRACE HILLS N	<b>IIDDLE</b>			
Electricity	41,850	KWH	\$5,170.68	0.1236	85.97%
Natural Gas	659	CCF	\$807.18	1.2249	13.42%
Water	0	CCF	\$36.36	0.0000	0.60%

**Total Cost:** \$6,014.22





**Energy CAP** 

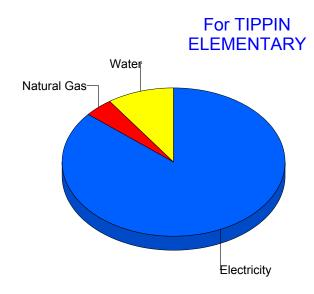
**Cost Avoidance Program** 


# **Cost Summary Graph**

**Grouped by Energy Type** 

Energy Type	Use	Units	Total Cost	Avg Unit Cost	% of Total Cost
Site: TIPPIN - TIPPIN ELEMENTARY					
Electricity	87,840	KWH	\$12,738.26	0.1450	86.12%
Natural Gas	527	CCF	\$633.73	1.2025	4.28%
Water	293	CCF	\$1,418.45	4.8411	9.59%

**Total Cost:** \$14,790.44





Filters: Cost Center Name Not One Of ADMINISTRATIVE RATE, BARCELONA COTTAGES, BLUE FLAME BUILDING, BRANON COTTAGES, Buildings imported from Faser 5 Dataset, EARLY SCHOOL START, NEW COMPUTERS, NORTHEAST BOOK DEPOS, PARKDALE COTTAGES, REFUNDS AND REBATES, REMCON COTTAGES; Site Name Not One Of ADMINISTRATIVE RATE, BARCELONA/CLARDY COT, BLUE FLAME BUILDING, BRANON COTTAGES, EARLY SCHOOL START, NEW COMPUTERS, NORTHEAST BOOK DEPOS, PARKDALE/ COOLEY COST SUFFICIENCY SAMP REBATES, REMCON/HILLSIDE COTT; Billing Periods In Range From 200805 To 200805

**Energy CAP** 

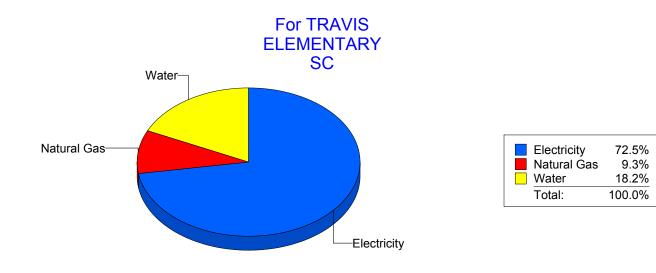
**Cost Avoidance Program** 

# **Cost Summary Graph**

**Grouped by Energy Type** 

Energy Type	Use	Units	Total Cost	Avg Unit Cost	% of Total Cost
Site: TRAVIS ELEMENTARY	SC - TRAVIS ELEMEN	TARY SC			
Electricity	30,467	KWH	\$3,980.09	0.1306	72.52%
Natural Gas	397	CCF	\$510.49	1.2859	9.30%
Water	400	CCF	\$997.85	2.4946	18.18%

**Total Cost:** \$5,488.43



**Energy CAP** 

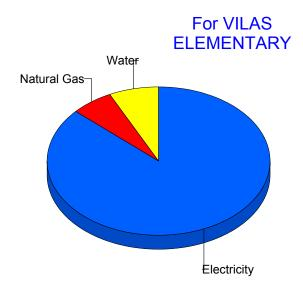
**Cost Avoidance Program** 


# **Cost Summary Graph**

**Grouped by Energy Type** 

Energy Type	Use	Units	Total Cost	Avg Unit Cost	% of Total Cost
Site: VILAS ELEMENTARY -	VILAS ELEMENTARY				
Electricity	47,649	KWH	\$6,890.50	0.1446	86.65%
Natural Gas	337	CCF	\$491.62	1.4588	6.18%
Water	176	CCF	\$570.06	3.2390	7.17%

**Total Cost:** \$7,952.18





Filters: Cost Center Name Not One Of ADMINISTRATIVE RATE, BARCELONA COTTAGES, BLUE FLAME BUILDING, BRANON COTTAGES, Buildings imported from Faser 5 Dataset, EARLY SCHOOL START, NEW COMPUTERS, NORTHEAST BOOK DEPOS, PARKDALE COTTAGES, REFUNDS AND REBATES, REMCON COTTAGES; Site Name Not One Of ADMINISTRATIVE RATE, BARCELONA/CLARDY COT, BLUE FLAME BUILDING, BRANON COTTAGES, EARLY SCHOOL START, NEW COMPUTERS, NORTHEAST BOOK DEPOS, PARKDALE/ COOLEY COST SUFFICIENCY SAMP REBATES, REMCON/HILLSIDE COTT; Billing Periods In Range From 200805 To 200805

**Energy CAP** 

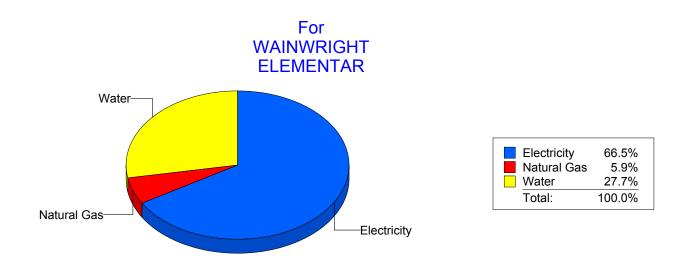
**Cost Avoidance Program** 

# **Cost Summary Graph**

**Grouped by Energy Type** 

Energy Type	Use	Units	Total Cost	Avg Unit Cost	% of Total Cost
Site: WAINWRIGHT ELEME	NTAR - WAINWRIGHT E	LEMENTAR			
Electricity	8,318	KWH	\$1,311.92	0.1577	66.48%
Natural Gas	24	CCF	\$115.60	4.8167	5.86%
Water	276	CCF	\$545.91	1.9779	27.66%

**Total Cost:** \$1,973.43



**Energy CAP** 

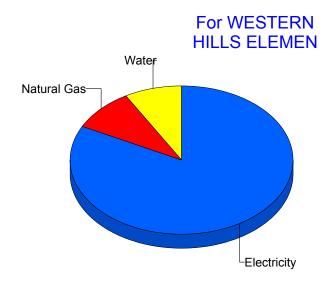
**Cost Avoidance Program** 


# **Cost Summary Graph**

**Grouped by Energy Type** 

Energy Type	Use	Units	Total Cost	Avg Unit Cost	% of Total Cost
ite: WESTERN HILLS ELE	MEN - WESTERN HILLS	ELEMEN			
Electricity	59,160	KWH	\$7,879.70	0.1332	82.57%
Natural Gas	705	CCF	\$877.72	1.2450	9.20%
Water	215	CCF	\$785.48	3.6534	8.23%

**Total Cost:** \$9,542.90





Filters: Cost Center Name Not One Of ADMINISTRATIVE RATE, BARCELONA COTTAGES, BLUE FLAME BUILDING, BRANON COTTAGES, Buildings imported from Faser 5 Dataset, EARLY SCHOOL START, NEW COMPUTERS, NORTHEAST BOOK DEPOS, PARKDALE COTTAGES, REFUNDS AND REBATES, REMCON COTTAGES; Site Name Not One Of ADMINISTRATIVE RATE, BARCELONA/CLARDY COT, BLUE FLAME BUILDING, BRANON COTTAGES , EARLY SCHOOL START , NEW COMPUTERS , NORTHEAST BOOK DEPOS, PARKDALE/ COOLEY COST SUFFICIENT STAND REBATES, REMCON/HILLSIDE COTT; Billing Periods In Range From 200805 To 200805

**Energy CAP** 

**Cost Avoidance Program** 

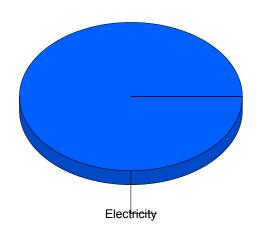
### **Cost Summary Graph**

**Grouped by Energy Type** 

Energy Type	Use	Units	Total Cost	Avg Unit Cost	% of Total Cost
Site: WESTSIDE TRANSPO	RTAT - WESTSIDE TRAI	NSPORTAT			
Electricity	1,144	KWH	\$208.44	0.1822	100.00%

**Total Cost:** \$208.44

# For WESTSIDE **TRANSPORTAT**



Electricity 100.0% Total: 100.0%

Filters: Cost Center Name Not One Of ADMINISTRATIVE RATE, BARCELONA COTTAGES, BLUE FLAME BUILDING, BRANON COTTAGES, Buildings imported from Faser 5 Dataset, EARLY SCHOOL START, NEW COMPUTERS, NORTHEAST BOOK DEPOS, PARKDALE COTTAGES, REFUNDS AND REBATES, REMCON COTTAGES; Site Name Not One Of ADMINISTRATIVE RATE, BARCELONA/CLARDY COT, BLUE FLAME BUILDING, BRANON COTTAGES, , EARLY SCHOOL START, NEW COMPUTERS, NORTHEAST BOOK DEPOS, PARKDALE/ COOLEY COST SUFFICIENCY SAMP REBATES, REMCON/HILLSIDE COTT; Billing Periods In Range From 200805 To 200805

**Energy CAP** 

**Cost Avoidance Program** 

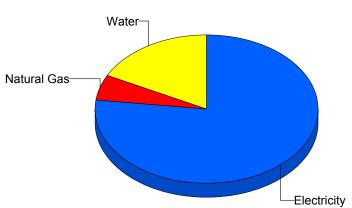
# **Cost Summary Graph**


**Grouped by Energy Type** 

Energy Type	Use	Units	Total Cost	Avg Unit Cost	% of Total Cost
Site: WHITAKER ELEMENTA	ARY - WHITAKER ELEN	IENTARY			
Electricity	121,200	KWH	\$13,737.77	0.1133	76.93%
Natural Gas	850	CCF	\$1,004.46	1.1817	5.63%
Water	1,543	CCF	\$3,114.81	2.0187	17.44%

**Total Cost:** \$17,857.04







Filters: Cost Center Name Not One Of ADMINISTRATIVE RATE, BARCELONA COTTAGES, BLUE FLAME BUILDING, BRANON COTTAGES, Buildings imported from Faser 5 Dataset, EARLY SCHOOL START, NEW COMPUTERS, NORTHEAST BOOK DEPOS, PARKDALE COTTAGES, REFUNDS AND REBATES, REMCON COTTAGES; Site Name Not One Of ADMINISTRATIVE RATE, BARCELONA/CLARDY COT, BLUE FLAME BUILDING, BRANON COTTAGES, EARLY SCHOOL START, NEW COMPUTERS, NORTHEAST BOOK DEPOS, PARKDALE/ COOLEY COST SUFFICIENCY SAMP REBATES, REMCON/HILLSIDE COTT; Billing Periods In Range From 200805 To 200805

**Energy CAP** 

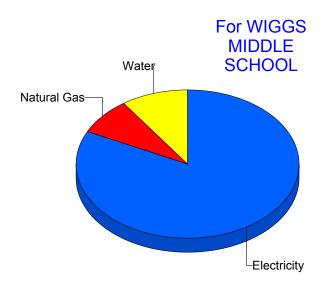
**Cost Avoidance Program** 


### **Cost Summary Graph**

**Grouped by Energy Type** 

Energy Type	Use	Units	Total Cost	Avg Unit Cost	% of Total Cost
ite: WIGGS MIDDLE SCHO	OOL - WIGGS MIDDLE S	CHOOL			
Electricity	62,780	KWH	\$7,742.85	0.1233	82.20%
Natural Gas	630	CCF	\$751.96	1.1936	7.98%
Water	395	CCF	\$924.23	2.3398	9.81%

**Total Cost:** \$9,419.04





**Energy CAP** 

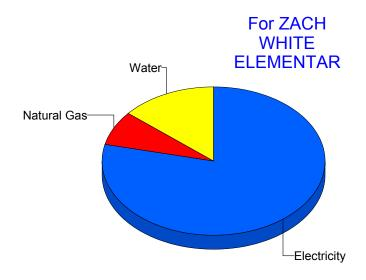
**Cost Avoidance Program** 


# **Cost Summary Graph**

**Grouped by Energy Type** 

Energy Type	Use	Units	Total Cost	Avg Unit Cost	% of Total Cost
Site: ZACH WHITE ELEMEN	TAR - ZACH WHITE ELI	EMENTAR			
Electricity	63,900	KWH	\$7,906.45	0.1237	78.60%
Natural Gas	607	CCF	\$755.96	1.2454	7.52%
Water	549	CCF	\$1,396.11	2.5430	13.88%

**Total Cost:** \$10,058.52





**Energy CAP** 

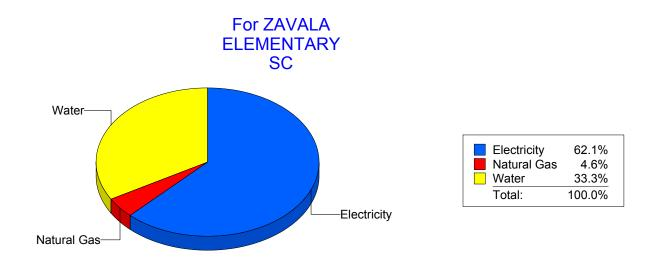
**Cost Avoidance Program** 

# **Cost Summary Graph**

**Grouped by Energy Type** 

Energy Type	Use	Units	Total Cost	Avg Unit Cost	% of Total Cost
ite: ZAVALA ELEMENTAR	Y SC - ZAVALA ELEME	NTARY SC			
Electricity	35,756	KWH	\$4,088.30	0.1143	62.10%
Natural Gas	242	CCF	\$301.36	1.2453	4.58%
Water	498	CCF	\$2,194.12	4.4059	33.33%

**Total Cost:** \$6,583.78



**Energy CAP** 

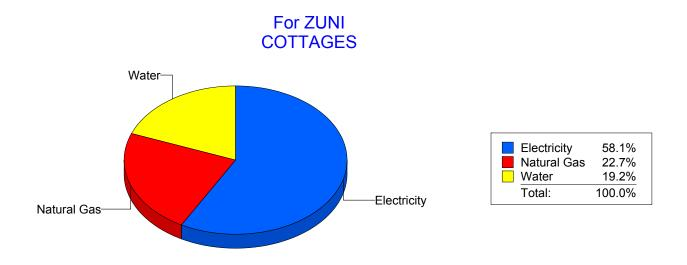
**Cost Avoidance Program** 

# **Cost Summary Graph**

**Grouped by Energy Type** 

Energy Type	Use	Units	Total Cost	Avg Unit Cost	% of Total Cost
te: ZUNI COTTAGES - ZU	NI COTTAGES				
Electricity	812	KWH	\$154.43	0.1902	58.15%
Natural Gas	0	CCF	\$60.20	0.0000	22.67%
Water	15	CCF	\$50.95	3.3967	19.18%

**Total Cost:** \$265.58



**Energy CAP** 

**Cost Avoidance Program** 

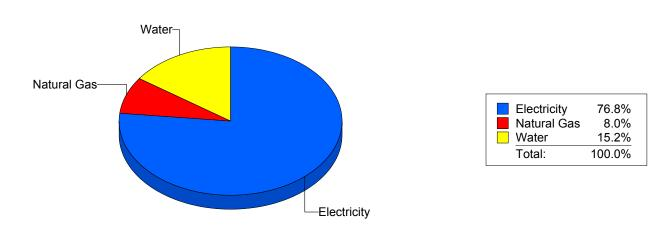
# **Cost Summary Graph**

**Grouped by Energy Type** 

Energy Type	Use	Units	Total Cost	Avg Unit Cost	% of Total Cost
All Sites					
Electricity	6,829,106	KWH	\$833,018.68	0.1220	76.80%
Natural Gas	71,115	CCF	\$86,584.58	1.2175	7.98%
Water	61,083	CCF	\$165,073.10	2.7024	15.22%

**Total Cost:** \$1,084,676.36

#### For All Sites



Filters: Cost Center Name Not One Of ADMINISTRATIVE RATE, BARCELONA COTTAGES, BLUE FLAME BUILDING, BRANON COTTAGES, Buildings imported from Faser 5 Dataset, EARLY SCHOOL START, NEW COMPUTERS, NORTHEAST BOOK DEPOS, PARKDALE COTTAGES, REFUNDS AND REBATES, REMCON COTTAGES; Site Name Not One Of ADMINISTRATIVE RATE, BARCELONA/CLARDY COT, BLUE FLAME BUILDING, BRANON COTTAGES, EARLY SCHOOL START, NEW COMPUTERS, NORTHEAST BOOK DEPOS, PARKDALE/ COOLEY COST STATING PRINCE OF THE PRINCE OF THE