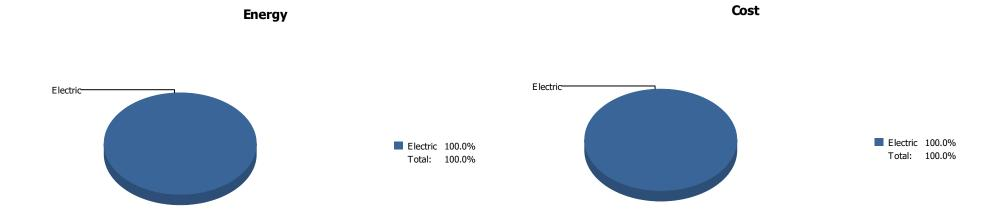
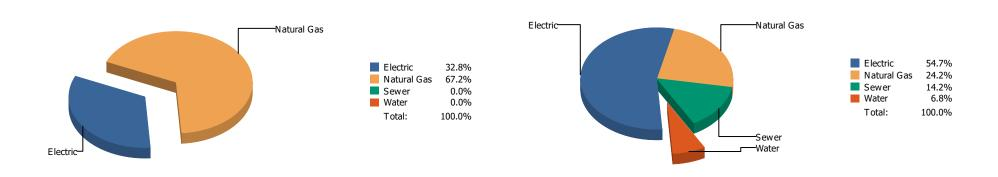
El Paso ISD - TX



Commodity	Common Use	Energy Use	Energy Use / Area	Total Cost	Cost / Unit	Cost / Area
Place: [ALAMO] ALAMO	101 [BUILDING]					
Area: 58,978 SqFt						
Billing Period: Nov 2020						
ELECTRIC	2,300.00 kWh	7,848 KBtu	0.133 KBtu/SqFt	\$241.65	\$0.105 /kWh	\$0.004 /SqFt
Totals:		7,848 KBtu	0.133 KBtu/SqFt	\$241.65		

1/11/2021 5:27:45PM Page 1 of 107

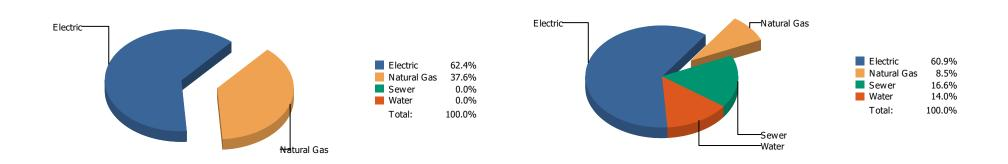




Commodity	Common Use	Energy Use	Energy Use / Area	Total Cost	Cost / Unit	Cost / Area
Place: [ALTA] ALTA VISTA	102 [BUILDING]					
Area: 68,463 SqFt						
Billing Period: Nov 2020						
ELECTRIC	6,150.00 kWh	20,984 KBtu	0.306 KBtu/SqFt	\$406.88	\$0.066 /kWh	\$0.006 /SqFt
NATURALGAS	418.00 CCF	43,054 KBtu	0.629 KBtu/SqFt	\$179.70	\$0.430 /CCF	\$0.003 /SqFt
SEWER				\$105.77		\$0.002 /SqFt
WATER				\$50.91		\$0.001 /SqFt
Totals:		64,038 KBtu	0.935 KBtu/SqFt	\$743.26		

1/11/2021 5:27:45PM Page 2 of 107

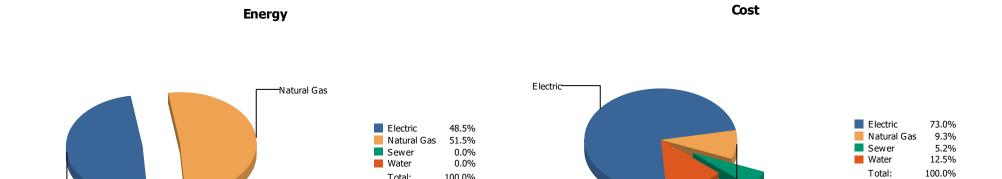




Commodity	Common Use	Energy Use	Energy Use / Area	Total Cost	Cost / Unit	Cost / Area
Place: [ANDRESS] ANDRESS	001 [BUILDING]					
Area: 266,968 SqFt						
Billing Period: Nov 2020						
ELECTRIC	87,439.00 kWh	298,342 KBtu	1.118 KBtu/SqFt	\$10,190.86	\$0.117 /kWh	\$0.038 /SqFt
NATURALGAS	1,743.00 CCF	179,529 KBtu	0.672 KBtu/SqFt	\$1,429.00	\$0.820 /CCF	\$0.005 /SqFt
SEWER	1,181.00 CCF			\$2,784.76	\$2.358 /CCF	\$0.010 /SqFt
WATER	896.00 CCF			\$2,341.33	\$2.613 /CCF	\$0.009 /SqFt
Totals:		477,871 KBtu	1.790 KBtu/SqFt	\$16,745.95		

1/11/2021 5:27:45PM Page 3 of 107

Natural Gas L_{Sewer} -Water



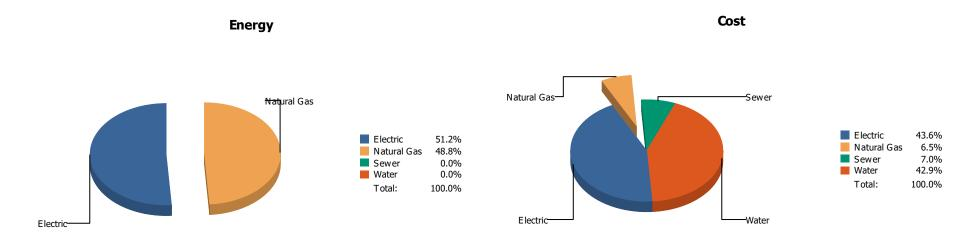
100.0%

Total:

Electric

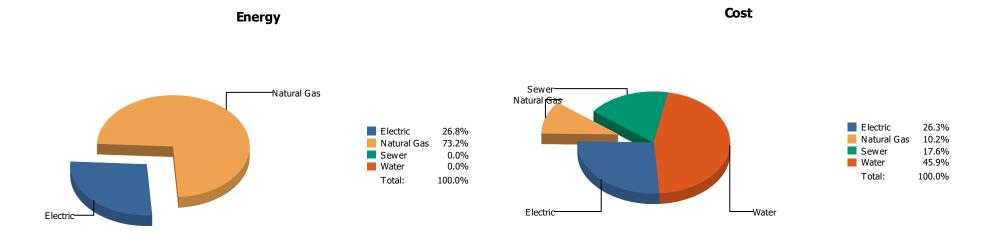
Commodity	Common Use	Energy Use	Energy Use / Area	Total Cost	Cost / Unit	Cost / Area
Place: [AOY] AOY	103 [BUILDING]					
Area: 105,486 SqFt						
Billing Period: Nov 2020						
ELECTRIC	41,358.00 kWh	141,113 KBtu	1.338 KBtu/SqFt	\$7,629.83	\$0.184 /kWh	\$0.072 /SqFt
NATURALGAS	1,456.00 CCF	149,968 KBtu	1.422 KBtu/SqFt	\$973.14	\$0.668 /CCF	\$0.009 /SqFt
SEWER	44.00 CCF			\$541.37	\$12.304 /CCF	\$0.005 /SqFt
WATER	130.00 CCF			\$1,302.03	\$10.016 /CCF	\$0.012 /SqFt
Totals:		291,081 KBtu	2.759 KBtu/SqFt	\$10,446.37		

1/11/2021 5:27:45PM Page 4 of 107



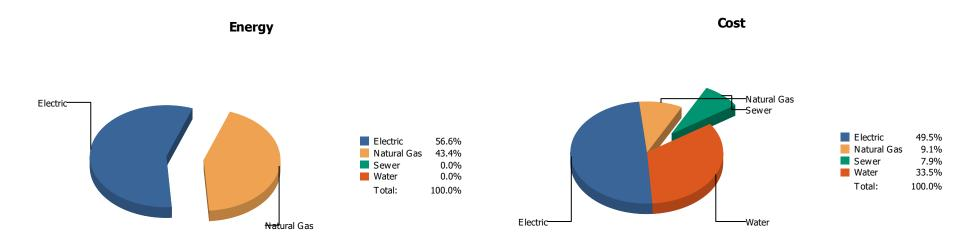
Commodity	Common Use	Energy Use	Energy Use / Area	Total Cost	Cost / Unit	Cost / Area
Place: [ARMENDARIZ_1]	ARMENDARIZ MIDDLE SCHOOL	[BUILDING]				
Area: 133,779 SqFt						
Billing Period: Nov 2020						
ELECTRIC	36,000.00 kWh	122,832 KBtu	0.918 KBtu/SqFt	\$4,494.14	\$0.125 /kWh	\$0.034 /SqFt
NATURALGAS	1,135.00 CCF	116,905 KBtu	0.874 KBtu/SqFt	\$669.86	\$0.590 /CCF	\$0.005 /SqFt
SEWER	170.00 CCF			\$727.31	\$4.278 /CCF	\$0.005 /SqFt
WATER	751.00 CCF			\$4,426.80	\$5.895 /CCF	\$0.033 /SqFt
Totals:		239,737 KBtu	1.792 KBtu/SqFt	\$10,318.11		

1/11/2021 5:27:45PM Page 5 of 107



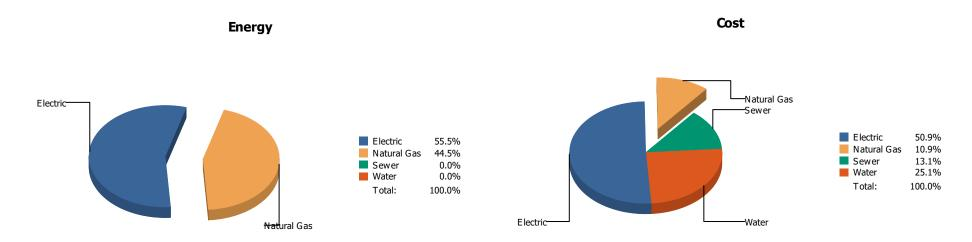
Commodity	Common Use	Energy Use	Energy Use / Area	Total Cost	Cost / Unit	Cost / Area
Place: [AUSTIN] AUSTIN	002 [BUILDING]					
Area: 269,216 SqFt						
Billing Period: Nov 2020						
ELECTRIC	21,074.00 kWh	71,904 KBtu	0.267 KBtu/SqFt	\$3,465.07	\$0.164 /kWh	\$0.013 /SqFt
NATURALGAS	1,904.00 CCF	196,112 KBtu	0.728 KBtu/SqFt	\$1,345.39	\$0.707 /CCF	\$0.005 /SqFt
SEWER	641.00 CCF			\$2,316.32	\$3.614 /CCF	\$0.009 /SqFt
WATER	991.00 CCF			\$6,035.92	\$6.091 /CCF	\$0.022 /SqFt
Totals:		268,016 KBtu	0.996 KBtu/SqFt	\$13,162.70		

1/11/2021 5:27:45PM Page 6 of 107



Commodity	Common Use	Energy Use	Energy Use / Area	Total Cost	Cost / Unit	Cost / Area
Place: [BARRON ELEMENTAR	RY] Barron Elementary 165	[BUILDING]				
Area: 87,818 SqFt						
Billing Period: Nov 2020						
ELECTRIC	37,229.00 kWh	127,025 KBtu	1.446 KBtu/SqFt	\$4,273.11	\$0.115 /kWh	\$0.049 /SqFt
NATURALGAS	946.00 CCF	97,438 KBtu	1.110 KBtu/SqFt	\$787.06	\$0.832 /CCF	\$0.009 /SqFt
SEWER	131.00 CCF			\$682.57	\$5.210 /CCF	\$0.008 /SqFt
WATER	295.00 CCF			\$2,889.22	\$9.794 /CCF	\$0.033 /SqFt
Totals:		224,463 KBtu	2.556 KBtu/SqFt	\$8,631.96		

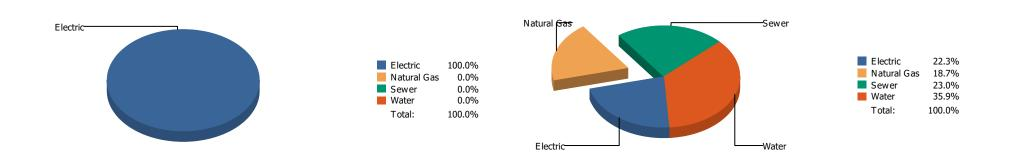
1/11/2021 5:27:45PM Page 7 of 107



Commodity	Common Use	Energy Use	Energy Use / Area	Total Cost	Cost / Unit	Cost / Area
Place: [BASSETT] BASSETT	049 [BUILDING]					
Area: 174,250 SqFt						
Billing Period: Nov 2020						
ELECTRIC	24,400.00 kWh	83,253 KBtu	0.478 KBtu/SqFt	\$2,903.99	\$0.119 /kWh	\$0.017 /SqFt
NATURALGAS	648.00 CCF	66,744 KBtu	0.383 KBtu/SqFt	\$621.59	\$0.959 /CCF	\$0.004 /SqFt
SEWER	237.00 CCF			\$745.72	\$3.146 /CCF	\$0.004 /SqFt
WATER	405.00 CCF			\$1,430.88	\$3.533 /CCF	\$0.008 /SqFt
Totals:		149,997 KBtu	0.861 KBtu/SqFt	\$5,702.18		

1/11/2021 5:27:45PM Page 8 of 107






Commodity	Common Use	Energy Use	Energy Use / Area	Total Cost	Cost / Unit	Cost / Area
Place: [BEALL] BEALL	104 [BUILDING]					
Area: 74,454 SqFt						
Billing Period: Nov 2020						
ELECTRIC	1,968.00 kWh	6,715 KBtu	0.090 KBtu/SqFt	\$226.92	\$0.115 /kWh	\$0.003 /SqFt
NATURALGAS				\$190.23		\$0.003 /SqFt
SEWER				\$233.80		\$0.003 /SqFt
WATER	55.00 CCF			\$364.98	\$6.636 /CCF	\$0.005 /SqFt
Totals:		6,715 KBtu	0.090 KBtu/SqFt	\$1,015.93		

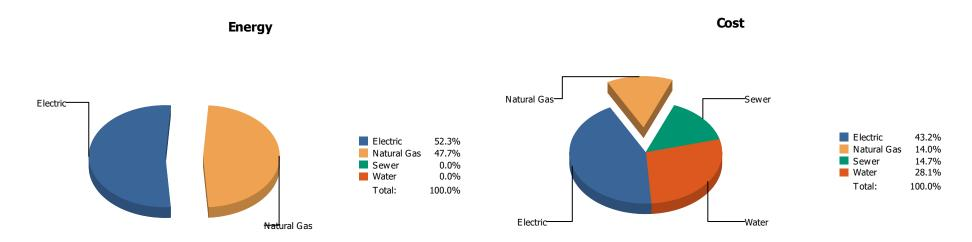
1/11/2021 5:27:45PM Page 9 of 107





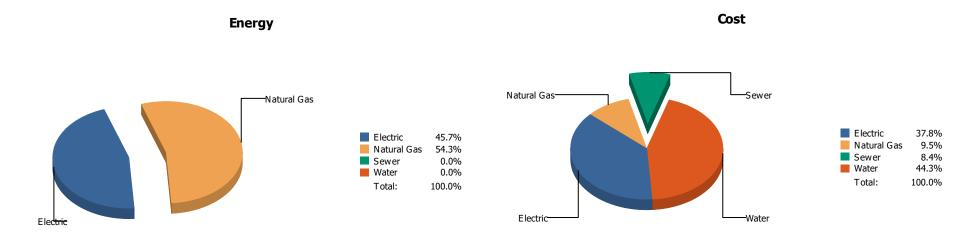
Commodity	Common Use	Energy Use	Energy Use / Area	Total Cost	Cost / Unit	Cost / Area
Place: [BLISS] BLISS	105 [BUILDING]					
Area: 78,820 SqFt						
Billing Period: Nov 2020						
ELECTRIC	11,297.00 kWh	38,545 KBtu	0.489 KBtu/SqFt	\$1,151.45	\$0.102 /kWh	\$0.014 /SqFt
SEWER	2,876.00 CCF			\$6,445.96	\$2.241 /CCF	\$0.082 /SqFt
WATER	210.00 CCF			\$729.23	\$3.473 /CCF	\$0.009 /SqFt
Totals:		38,545 KBtu	0.489 KBtu/SqFt	\$8,326.64		

1/11/2021 5:27:45PM Page 10 of 107



Commodity	Common Use	Energy Use	Energy Use / Area	Total Cost	Cost / Unit	Cost / Area
Place: [BOND_2] BOND	160 [BUILDING]					
Area: 89,988 SqFt						
Billing Period: Nov 2020						
ELECTRIC	10,551.00 kWh	36,000 KBtu	0.400 KBtu/SqFt	\$1,458.14	\$0.138 /kWh	\$0.016 /SqFt
NATURALGAS	319.00 CCF	32,857 KBtu	0.365 KBtu/SqFt	\$472.14	\$1.480 /CCF	\$0.005 /SqFt
SEWER	73.00 CCF			\$497.25	\$6.812 /CCF	\$0.005 /SqFt
WATER	240.00 CCF			\$947.81	\$3.949 /CCF	\$0.010 /SqFt
Totals:		68,857 KBtu	0.765 KBtu/SqFt	\$3,375.34		

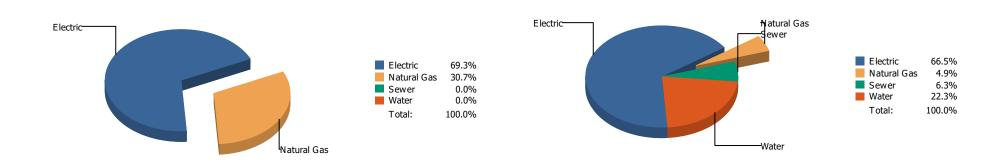
1/11/2021 5:27:45PM Page 11 of 107



Commodity	Common Use	Energy Use	Energy Use / Area	Total Cost	Cost / Unit	Cost / Area
Place: [BONHAM] BONHAM	106 [BUILDING]					
Area: 53,522 SqFt						
Billing Period: Nov 2020						
ELECTRIC	11,078.00 kWh	37,798 KBtu	0.706 KBtu/SqFt	\$1,446.45	\$0.131 /kWh	\$0.027 /SqFt
NATURALGAS	436.00 CCF	44,908 KBtu	0.839 KBtu/SqFt	\$362.94	\$0.832 /CCF	\$0.007 /SqFt
SEWER	238.00 CCF			\$321.08	\$1.349 /CCF	\$0.006 /SqFt
WATER	434.00 CCF			\$1,693.31	\$3.902 /CCF	\$0.032 /SqFt
Totals:		82,706 KBtu	1.545 KBtu/SqFt	\$3,823.78		

1/11/2021 5:27:45PM Page 12 of 107

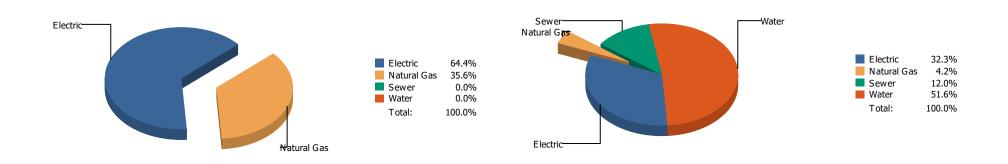




Commodity	Common Use	Energy Use	Energy Use / Area	Total Cost	Cost / Unit	Cost / Area
Place: [BOWIE] BOWIE	003 [BUILDING]					
Area: 282,931 SqFt						
Billing Period: Nov 2020						
ELECTRIC	146,844.00 kWh	501,032 KBtu	1.771 KBtu/SqFt	\$17,547.75	\$0.119 /kWh	\$0.062 /SqFt
NATURALGAS	2,156.00 CCF	222,068 KBtu	0.785 KBtu/SqFt	\$1,283.56	\$0.595 /CCF	\$0.005 /SqFt
SEWER	450.00 CCF			\$1,671.68	\$3.715 /CCF	\$0.006 /SqFt
WATER	2,508.00 CCF			\$5,874.74	\$2.342 /CCF	\$0.021 /SqFt
Totals:		723,100 KBtu	2.556 KBtu/SqFt	\$26,377.73		

1/11/2021 5:27:45PM Page 13 of 107

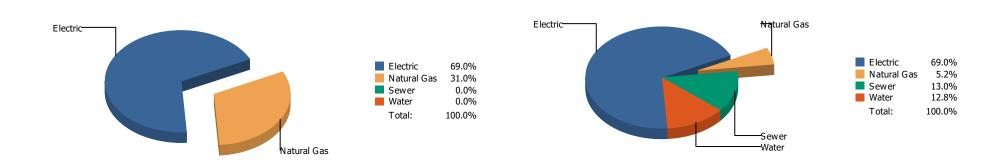




Commodity	Common Use	Energy Use	Energy Use / Area	Total Cost	Cost / Unit	Cost / Area
Place: [BRADLEY] BRADLEY	158 [BUILDING]					
Area: 59,142 SqFt						
Billing Period: Nov 2020						
ELECTRIC	31,440.00 kWh	107,273 KBtu	1.814 KBtu/SqFt	\$3,308.94	\$0.105 /kWh	\$0.056 /SqFt
NATURALGAS	575.00 CCF	59,225 KBtu	1.001 KBtu/SqFt	\$425.08	\$0.739 /CCF	\$0.007 /SqFt
SEWER	234.00 CCF			\$1,225.66	\$5.238 /CCF	\$0.021 /SqFt
WATER	853.00 CCF			\$5,279.47	\$6.189 /CCF	\$0.089 /SqFt
Totals:		166,498 KBtu	2.815 KBtu/SqFt	\$10,239.15		

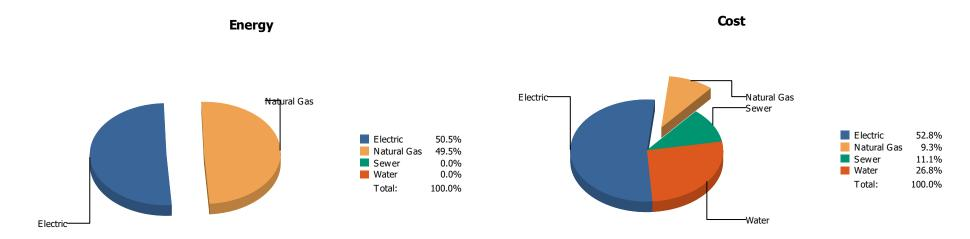
1/11/2021 5:27:45PM Page 14 of 107





Commodity	Common Use	Energy Use	Energy Use / Area	Total Cost	Cost / Unit	Cost / Area
Place: [BROWN] BROWN M	IDDLE SCHOOL 056 [BUILDING	6]				
Area: 173,263 SqFt						
Billing Period: Nov 2020						
ELECTRIC	59,000.00 kWh	201,308 KBtu	1.162 KBtu/SqFt	\$7,333.99	\$0.124 /kWh	\$0.042 /SqFt
NATURALGAS	877.00 CCF	90,331 KBtu	0.521 KBtu/SqFt	\$557.08	\$0.635 /CCF	\$0.003 /SqFt
SEWER	473.00 CCF			\$1,381.79	\$2.921 /CCF	\$0.008 /SqFt
WATER	399.00 CCF			\$1,362.00	\$3.414 /CCF	\$0.008 /SqFt
Totals:		291,639 KBtu	1.683 KBtu/SqFt	\$10,634.86		

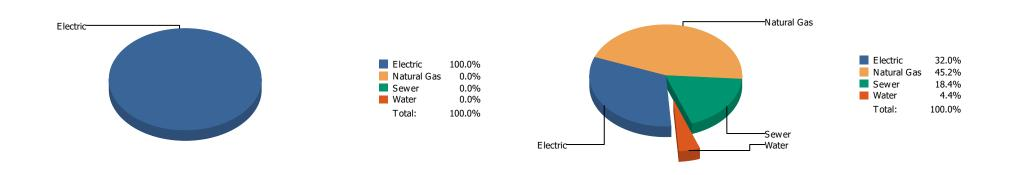
1/11/2021 5:27:45PM Page 15 of 107



Commodity	Common Use	Energy Use	Energy Use / Area	Total Cost	Cost / Unit	Cost / Area
Place: [BURGES] BURGES	004 [BUILDING]					
Area: 241,219 SqFt						
Billing Period: Nov 2020						
ELECTRIC	44,311.00 kWh	151,189 KBtu	0.627 KBtu/SqFt	\$5,572.15	\$0.126 /kWh	\$0.023 /SqFt
NATURALGAS	1,440.00 CCF	148,320 KBtu	0.615 KBtu/SqFt	\$985.70	\$0.685 /CCF	\$0.004 /SqFt
SEWER	267.00 CCF			\$1,170.63	\$4.384 /CCF	\$0.005 /SqFt
WATER	323.00 CCF			\$2,828.35	\$8.757 /CCF	\$0.012 /SqFt
Totals:		299,509 KBtu	1.242 KBtu/SqFt	\$10,556.83		

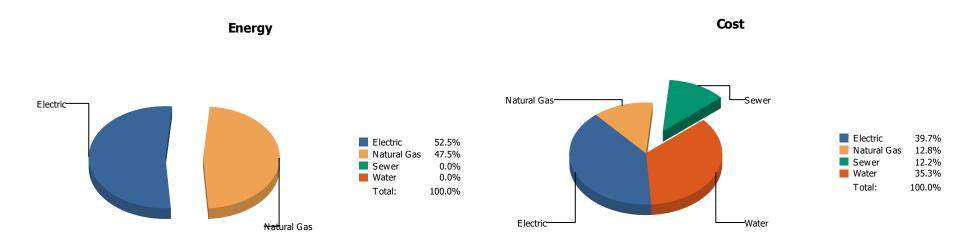
1/11/2021 5:27:45PM Page 16 of 107





Commodity	Common Use	Energy Use	Energy Use / Area	Total Cost	Cost / Unit	Cost / Area
Place: [BURLESON] BURLES	SON 107 [BUILDING	G]				
Area: 73,772 SqFt						
Billing Period: Nov 2020						
ELECTRIC	3,295.00 kWh	11,243 KBtu	0.152 KBtu/SqFt	\$368.75	\$0.112 /kWh	\$0.005 /SqFt
NATURALGAS				\$520.47		\$0.007 /SqFt
SEWER				\$211.54		\$0.003 /SqFt
WATER				\$50.34		\$0.001 /SqFt
Totals:		11,243 KBtu	0.152 KBtu/SqFt	\$1,151.10		

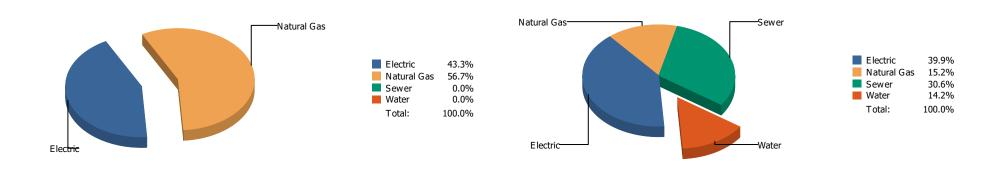
1/11/2021 5:27:45PM Page 17 of 107



Commodity	Common Use	Energy Use	Energy Use / Area	Total Cost	Cost / Unit	Cost / Area
Place: [BURNET] BURNET	108 [BUILDING]					
Area: 50,520 SqFt						
Billing Period: Nov 2020						
ELECTRIC	10,422.00 kWh	35,560 KBtu	0.704 KBtu/SqFt	\$1,452.36	\$0.139 /kWh	\$0.029 /SqFt
NATURALGAS	312.00 CCF	32,136 KBtu	0.636 KBtu/SqFt	\$469.17	\$1.504 /CCF	\$0.009 /SqFt
SEWER	109.00 CCF			\$446.98	\$4.101 /CCF	\$0.009 /SqFt
WATER	283.00 CCF			\$1,291.19	\$4.563 /CCF	\$0.026 /SqFt
Totals:		67,696 KBtu	1.340 KBtu/SqFt	\$3,659.70		

1/11/2021 5:27:45PM Page 18 of 107

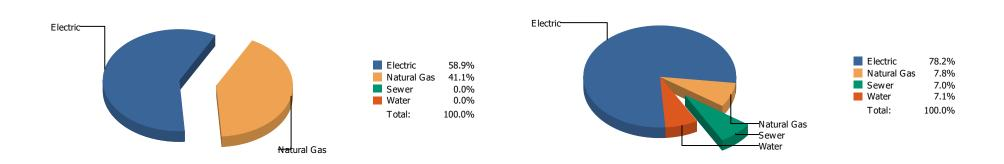




Commodity	Common Use	Energy Use	Energy Use / Area	Total Cost	Cost / Unit	Cost / Area
Place: [CANYON-HILLS]	CANYON HILLS	043 [BUILDING]				
Area: 133,149 SqFt						
Billing Period: Nov 2020						
ELECTRIC	16,240.00 kWh	55,411 KBtu	0.416 KBtu/SqFt	\$1,696.12	\$0.104 /kWh	\$0.013 /SqFt
NATURALGAS	704.00 CCF	72,512 KBtu	0.545 KBtu/SqFt	\$644.98	\$0.916 /CCF	\$0.005 /SqFt
SEWER	269.00 CCF			\$1,301.26	\$4.837 /CCF	\$0.010 /SqFt
WATER	50.00 CCF			\$605.27	\$12.105 /CCF	\$0.004 /SqFt
Totals:		127,923 KBtu	0.961 KBtu/SqFt	\$4,247.63		

1/11/2021 5:27:45PM Page 19 of 107

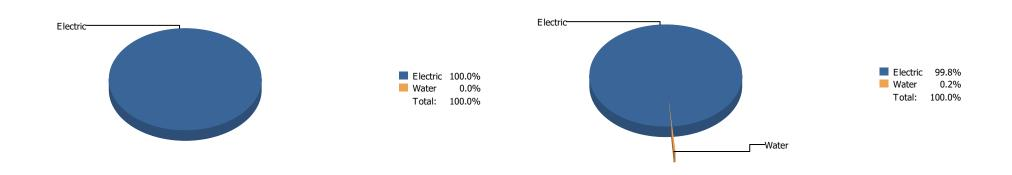




Commodity	Common Use	Energy Use	Energy Use / Area	Total Cost	Cost / Unit	Cost / Area
Place: [CAREER] CAREER A	ND TECHNOLOGY [BUILDING]					
Area: 146,485 SqFt						
Billing Period: Nov 2020						
ELECTRIC	47,524.00 kWh	162,152 KBtu	1.107 KBtu/SqFt	\$6,563.46	\$0.138 /kWh	\$0.045 /SqFt
NATURALGAS	1,097.00 CCF	112,991 KBtu	0.771 KBtu/SqFt	\$653.11	\$0.595 /CCF	\$0.004 /SqFt
SEWER	125.00 CCF			\$587.86	\$4.703 /CCF	\$0.004 /SqFt
WATER	103.00 CCF			\$592.39	\$5.751 /CCF	\$0.004 /SqFt
Totals:		275,143 KBtu	1.878 KBtu/SqFt	\$8,396.82		

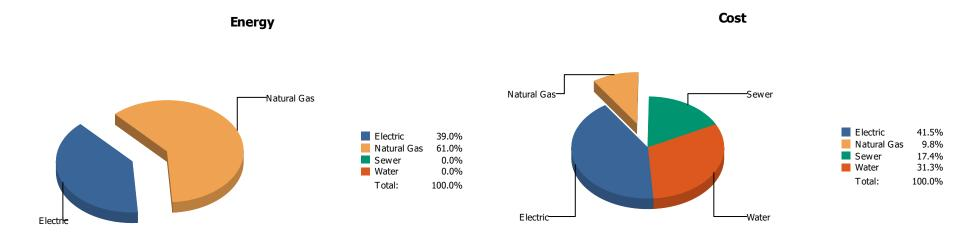
1/11/2021 5:27:45PM Page 20 of 107





Commodity	Common Use	Energy Use	Energy Use / Area	Total Cost	Cost / Unit	Cost / Area
Place: [CHAPIN] CHAPIN	012 [BUILDING]					
Area: 273,727 SqFt						
Billing Period: Nov 2020						
ELECTRIC	152,941.00 kWh	521,835 KBtu	1.906 KBtu/SqFt	\$17,918.90	\$0.117 /kWh	\$0.065 /SqFt
WATER				\$35.70		\$0.000 /SqFt
Totals:		521,835 KBtu	1.906 KBtu/SqFt	\$17,954.60		

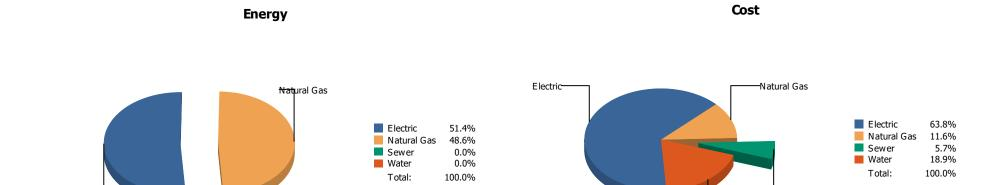
1/11/2021 5:27:45PM Page 21 of 107



Commodity	Common Use	Energy Use	Energy Use / Area	Total Cost	Cost / Unit	Cost / Area
Place: [CHARLES] H.E. CHA	RLES 045 [BUILDIN	G]				
Area: 107,867 SqFt						
Billing Period: Nov 2020						
ELECTRIC	28,387.00 kWh	96,856 KBtu	0.898 KBtu/SqFt	\$4,149.72	\$0.146 /kWh	\$0.038 /SqFt
NATURALGAS	1,468.00 CCF	151,204 KBtu	1.402 KBtu/SqFt	\$978.40	\$0.666 /CCF	\$0.009 /SqFt
SEWER	638.00 CCF			\$1,738.19	\$2.724 /CCF	\$0.016 /SqFt
WATER	1,104.00 CCF			\$3,124.16	\$2.830 /CCF	\$0.029 /SqFt
Totals:		248,060 KBtu	2.300 KBtu/SqFt	\$9,990.47		

1/11/2021 5:27:45PM Page 22 of 107

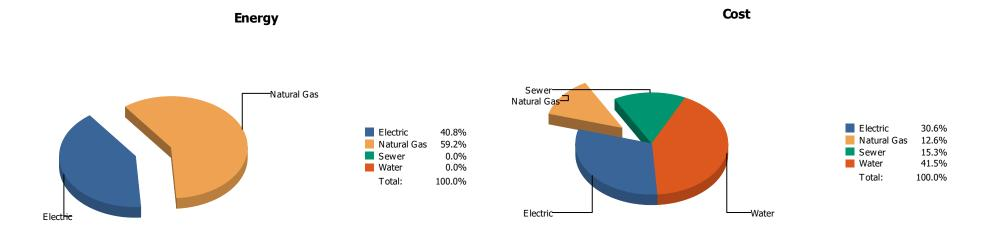
Sewer -Water



Electric-

Commodity	Common Use	Energy Use	Energy Use / Area	Total Cost	Cost / Unit	Cost / Area
Place: [CIELO-VISTA] CIEL	O VISTA 151 [BUILDI	NG]				
Area: 66,034 SqFt						
Billing Period: Nov 2020						
ELECTRIC	29,600.00 kWh	100,995 KBtu	1.529 KBtu/SqFt	\$4,196.32	\$0.142 /kWh	\$0.064 /SqFt
NATURALGAS	928.00 CCF	95,584 KBtu	1.447 KBtu/SqFt	\$764.37	\$0.824 /CCF	\$0.012 /SqFt
SEWER	64.00 CCF			\$372.04	\$5.813 /CCF	\$0.006 /SqFt
WATER	270.00 CCF			\$1,240.24	\$4.593 /CCF	\$0.019 /SqFt
Totals:		196,579 KBtu	2.977 KBtu/SqFt	\$6,572.97		

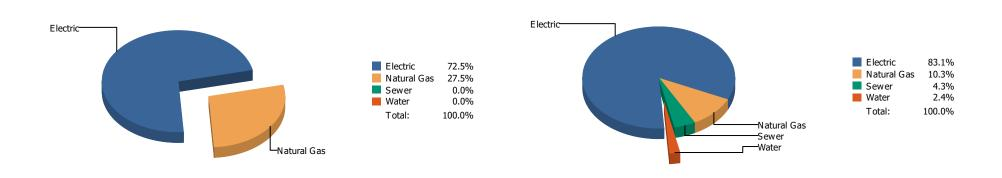
1/11/2021 5:27:45PM Page 23 of 107



Commodity	Common Use	Energy Use	Energy Use / Area	Total Cost	Cost / Unit	Cost / Area
Place: [CLARDY] CLARDY	109 [BUILDING]					
Area: 70,700 SqFt						
Billing Period: Nov 2020						
ELECTRIC	11,544.00 kWh	39,388 KBtu	0.557 KBtu/SqFt	\$1,410.42	\$0.122 /kWh	\$0.020 /SqFt
NATURALGAS	554.00 CCF	57,062 KBtu	0.807 KBtu/SqFt	\$578.85	\$1.045 /CCF	\$0.008 /SqFt
SEWER	169.00 CCF			\$704.61	\$4.169 /CCF	\$0.010 /SqFt
WATER	456.00 CCF			\$1,913.90	\$4.197 /CCF	\$0.027 /SqFt
Totals:		96,450 KBtu	1.364 KBtu/SqFt	\$4,607.78		

1/11/2021 5:27:45PM Page 24 of 107

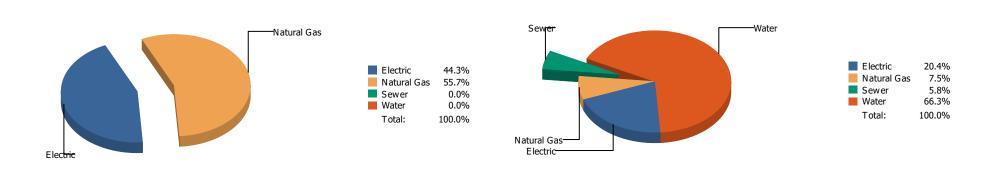




Commodity	Common Use	Energy Use	Energy Use / Area	Total Cost	Cost / Unit	Cost / Area
Place: [CLENDENIN] CLE	NDENIN 149 [BUIL	DING]				
Area: 62,721 SqFt						
Billing Period: Nov 2020						
ELECTRIC	18,108.00 kWh	61,784 KBtu	0.985 KBtu/SqFt	\$2,147.55	\$0.119 /kWh	\$0.034 /SqFt
NATURALGAS	227.00 CCF	23,381 KBtu	0.373 KBtu/SqFt	\$267.07	\$1.177 /CCF	\$0.004 /SqFt
SEWER	2.00 CCF			\$110.09	\$55.045 /CCF	\$0.002 /SqFt
WATER				\$60.87		\$0.001 /SqFt
Totals:		85,165 KBtu	1.358 KBtu/SqFt	\$2,585.58		

1/11/2021 5:27:45PM Page 25 of 107

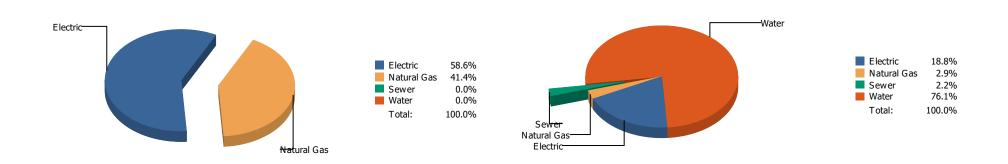




Commodity	Common Use	Energy Use	Energy Use / Area	Total Cost	Cost / Unit	Cost / Area
Place: [COLDWELL] COLDW	ELL 110 [BUILDIN	IG]				
Area: 67,310 SqFt						
Billing Period: Nov 2020						
ELECTRIC	13,393.00 kWh	45,697 KBtu	0.679 KBtu/SqFt	\$1,589.81	\$0.119 /kWh	\$0.024 /SqFt
NATURALGAS	558.00 CCF	57,474 KBtu	0.854 KBtu/SqFt	\$580.82	\$1.041 /CCF	\$0.009 /SqFt
SEWER	74.00 CCF			\$455.44	\$6.155 /CCF	\$0.007 /SqFt
WATER	693.00 CCF			\$5,163.55	\$7.451 /CCF	\$0.077 /SqFt
Totals:		103,171 KBtu	1.533 KBtu/SqFt	\$7,789.62		

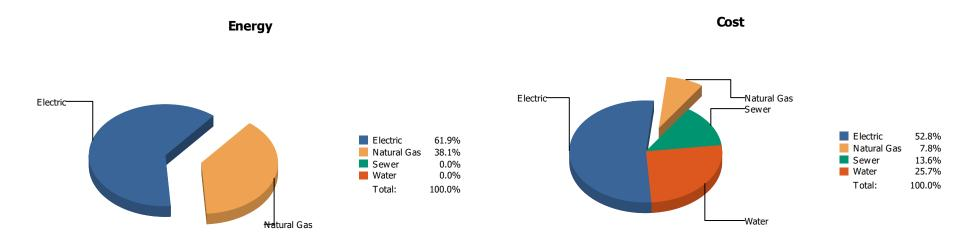
1/11/2021 5:27:45PM Page 26 of 107





Commodity	Common Use	Energy Use	Energy Use / Area	Total Cost	Cost / Unit	Cost / Area
Place: [COLLINS] COLLINS	142 [BUILDING]					
Area: 81,245 SqFt						
Billing Period: Nov 2020						
ELECTRIC	33,114.00 kWh	112,985 KBtu	1.391 KBtu/SqFt	\$4,320.83	\$0.130 /kWh	\$0.053 /SqFt
NATURALGAS	774.00 CCF	79,722 KBtu	0.981 KBtu/SqFt	\$675.00	\$0.872 /CCF	\$0.008 /SqFt
SEWER	126.00 CCF			\$505.96	\$4.016 /CCF	\$0.006 /SqFt
WATER	2,283.00 CCF			\$17,505.40	\$7.668 /CCF	\$0.215 /SqFt
Totals:		192,707 KBtu	2.372 KBtu/SqFt	\$23,007.19		

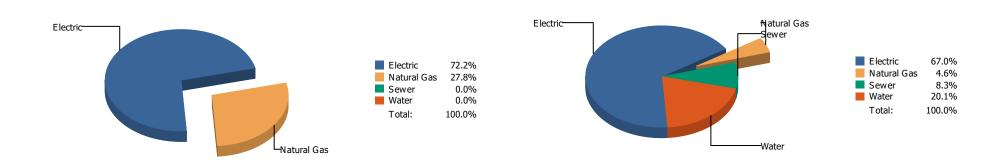
1/11/2021 5:27:45PM Page 27 of 107



Commodity	Common Use	Energy Use	Energy Use / Area	Total Cost	Cost / Unit	Cost / Area
Place: [COOLEY] COOLEY	111 [BUILDING]					
Area: 95,590 SqFt						
Billing Period: Nov 2020						
ELECTRIC	32,600.00 kWh	111,231 KBtu	1.164 KBtu/SqFt	\$4,295.94	\$0.132 /kWh	\$0.045 /SqFt
NATURALGAS	665.00 CCF	68,495 KBtu	0.717 KBtu/SqFt	\$637.90	\$0.959 /CCF	\$0.007 /SqFt
SEWER	204.00 CCF			\$1,103.89	\$5.411 /CCF	\$0.011 /SqFt
WATER	360.00 CCF			\$2,092.03	\$5.811 /CCF	\$0.022 /SqFt
Totals:		179,726 KBtu	1.880 KBtu/SqFt	\$8,129.76		

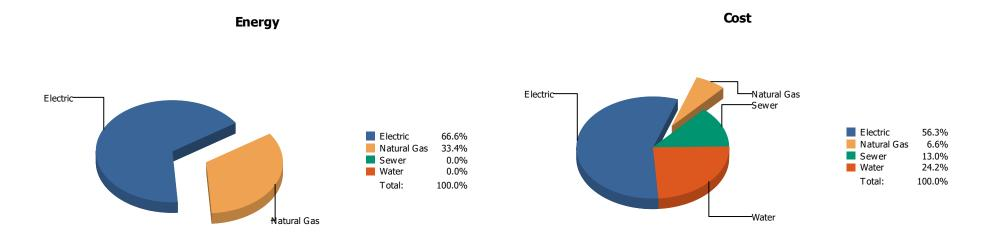
1/11/2021 5:27:45PM Page 28 of 107





Commodity	Common Use	Energy Use	Energy Use / Area	Total Cost	Cost / Unit	Cost / Area
Place: [CORONADO] CORO	NADO 005 [BUILD:	ING]				
Area: 406,757 SqFt						
Billing Period: Nov 2020						
ELECTRIC	115,366.00 kWh	393,629 KBtu	0.968 KBtu/SqFt	\$14,156.58	\$0.123 /kWh	\$0.034 /SqFt
NATURALGAS	1,474.00 CCF	151,822 KBtu	0.373 KBtu/SqFt	\$982.27	\$0.666 /CCF	\$0.002 /SqFt
SEWER	571.00 CCF			\$1,750.75	\$3.066 /CCF	\$0.004 /SqFt
WATER	1,753.00 CCF			\$4,239.47	\$2.418 /CCF	\$0.010 /SqFt
Totals:		545,451 KBtu	1.341 KBtu/SqFt	\$21,129.07		

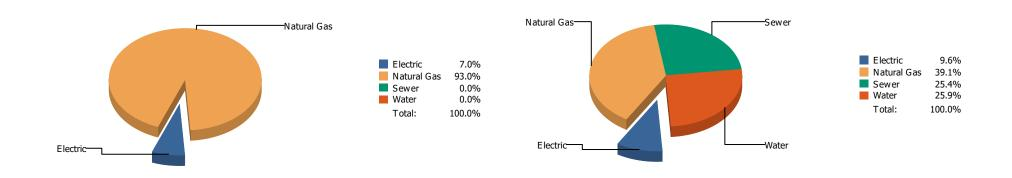
1/11/2021 5:27:45PM Page 29 of 107



Commodity	Common Use	Energy Use	Energy Use / Area	Total Cost	Cost / Unit	Cost / Area
Place: [CROCKETT_1] CRO	CKETT 112 [BUILDIN	NG]				
Area: 92,585 SqFt						
Billing Period: Nov 2020						
ELECTRIC	20,390.00 kWh	69,571 KBtu	0.751 KBtu/SqFt	\$2,722.95	\$0.134 /kWh	\$0.029 /SqFt
NATURALGAS	339.00 CCF	34,917 KBtu	0.377 KBtu/SqFt	\$318.44	\$0.939 /CCF	\$0.003 /SqFt
SEWER	144.00 CCF			\$628.35	\$4.364 /CCF	\$0.007 /SqFt
WATER	187.00 CCF			\$1,169.54	\$6.254 /CCF	\$0.012 /SqFt
Totals:		104,488 KBtu	1.129 KBtu/SqFt	\$4,839.28		

1/11/2021 5:27:45PM Page 30 of 107






Commodity	Common Use	Energy Use	Energy Use / Area	Total Cost	Cost / Unit	Cost / Area
Place: [CROSBY] CROSBY	113 [BUILDING]					
Area: 83,100 SqFt						
Billing Period: Nov 2020						
ELECTRIC	1,080.00 kWh	3,685 KBtu	0.044 KBtu/SqFt	\$133.70	\$0.124 /kWh	\$0.002 /SqFt
NATURALGAS	475.00 CCF	48,925 KBtu	0.589 KBtu/SqFt	\$543.79	\$1.145 /CCF	\$0.007 /SqFt
SEWER	66.00 CCF			\$354.10	\$5.365 /CCF	\$0.004 /SqFt
WATER	53.00 CCF			\$360.45	\$6.801 /CCF	\$0.004 /SqFt
Totals:		52,610 KBtu	0.633 KBtu/SqFt	\$1,392.04		

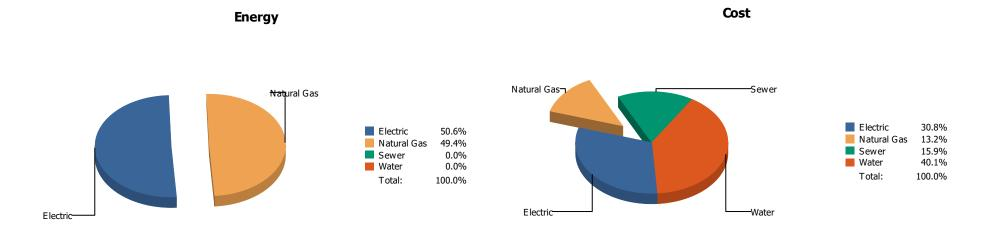
1/11/2021 5:27:45PM Page 31 of 107





Commodity	Common Use	Energy Use	Energy Use / Area	Total Cost	Cost / Unit	Cost / Area			
Place: [DELTA_OPERATIONS_CENTER_] Delta Operations Center [BUILDING]									
Area: 0 SqFt									
Billing Period: Nov 2020									
NATURALGAS	1,092.00 CCF	112,476 KBtu		\$521.58	\$0.478 /CCF				
Totals:		112,476 KBtu		\$521.58					

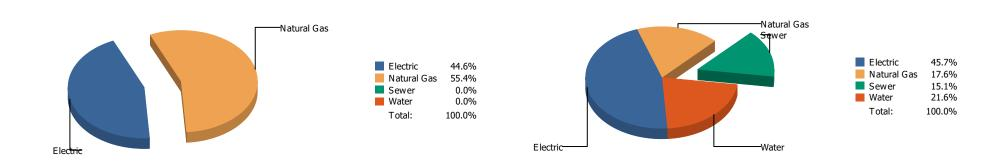
1/11/2021 5:27:45PM Page 32 of 107



Commodity	Common Use	Energy Use	Energy Use / Area	Total Cost	Cost / Unit	Cost / Area
Place: [DOUGLASS] DOUGL	ASS 114 [BUILDIN	IG]				
Area: 86,903 SqFt						
Billing Period: Nov 2020						
ELECTRIC	10,251.00 kWh	34,976 KBtu	0.402 KBtu/SqFt	\$1,117.32	\$0.109 /kWh	\$0.013 /SqFt
NATURALGAS	331.00 CCF	34,093 KBtu	0.392 KBtu/SqFt	\$477.71	\$1.443 /CCF	\$0.005 /SqFt
SEWER	132.00 CCF			\$576.80	\$4.370 /CCF	\$0.006 /SqFt
WATER	316.00 CCF			\$1,451.28	\$4.593 /CCF	\$0.017 /SqFt
Totals:		69,069 KBtu	0.795 KBtu/SqFt	\$3,623.11		

1/11/2021 5:27:45PM Page 33 of 107

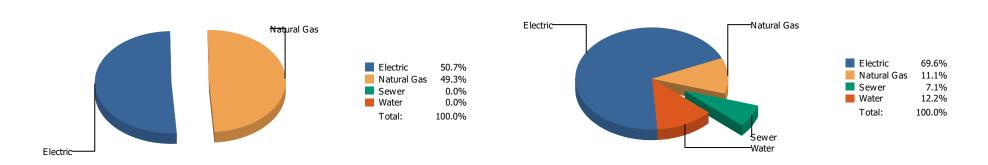




Commodity	Common Use	Energy Use	Energy Use / Area	Total Cost	Cost / Unit	Cost / Area
Place: [DOWELL] DOWELL	115 [BUILDING]					
Area: 55,801 SqFt						
Billing Period: Nov 2020						
ELECTRIC	7,523.00 kWh	25,668 KBtu	0.460 KBtu/SqFt	\$792.53	\$0.105 /kWh	\$0.014 /SqFt
NATURALGAS	310.00 CCF	31,930 KBtu	0.572 KBtu/SqFt	\$304.97	\$0.984 /CCF	\$0.005 /SqFt
SEWER	82.00 CCF			\$261.19	\$3.185 /CCF	\$0.005 /SqFt
WATER	115.00 CCF			\$374.33	\$3.255 /CCF	\$0.007 /SqFt
Totals:		57,598 KBtu	1.032 KBtu/SqFt	\$1,733.02		

1/11/2021 5:27:45PM Page 34 of 107

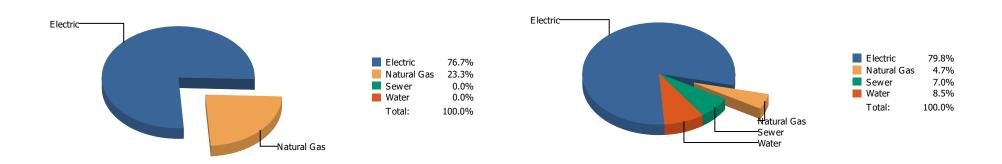




Commodity	Common Use	Energy Use	Energy Use / Area	Total Cost	Cost / Unit	Cost / Area			
Place: [DRHORNEDOMIDDLESCHOOL_1] DR. HORNEDO MIDDLE SCHOOL 058 [BUILDING]									
Area: 184,871 SqFt									
Billing Period: Nov 2020									
ELECTRIC	58,800.00 kWh	200,626 KBtu	1.085 KBtu/SqFt	\$6,247.59	\$0.106 /kWh	\$0.034 /SqFt			
NATURALGAS	1,893.00 CCF	194,979 KBtu	1.055 KBtu/SqFt	\$1,001.21	\$0.529 /CCF	\$0.005 /SqFt			
SEWER	128.00 CCF			\$636.59	\$4.973 /CCF	\$0.003 /SqFt			
WATER	161.00 CCF			\$1,095.07	\$6.802 /CCF	\$0.006 /SqFt			
Totals:		395,605 KBtu	2.140 KBtu/SqFt	\$8,980.46					

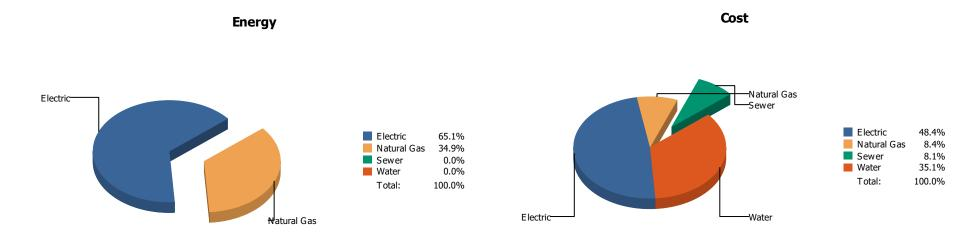
1/11/2021 5:27:45PM Page 35 of 107





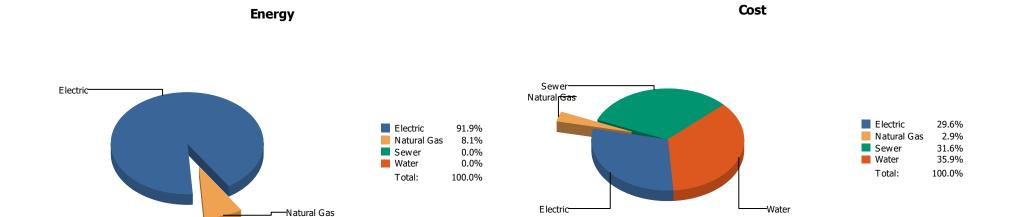
Commodity	Common Use	Energy Use	Energy Use / Area	Total Cost	Cost / Unit	Cost / Area
Place: [ED-CENTER] ED CEI	NTER 919 [BUIL	DING]				
Area: 220,243 SqFt						
Billing Period: Nov 2020						
ELECTRIC	174,959.00 kWh	596,960 KBtu	2.710 KBtu/SqFt	\$18,924.90	\$0.108 /kWh	\$0.085 /SqFt
NATURALGAS	1,762.00 CCF	181,486 KBtu	0.824 KBtu/SqFt	\$1,104.70	\$0.627 /CCF	\$0.005 /SqFt
SEWER	357.00 CCF			\$1,660.63	\$4.652 /CCF	\$0.007 /SqFt
WATER	387.00 CCF			\$2,018.45	\$5.216 /CCF	\$0.009 /SqFt
Totals:		778,446 KBtu	3.534 KBtu/SqFt	\$23,708.68		

1/11/2021 5:27:45PM Page 36 of 107



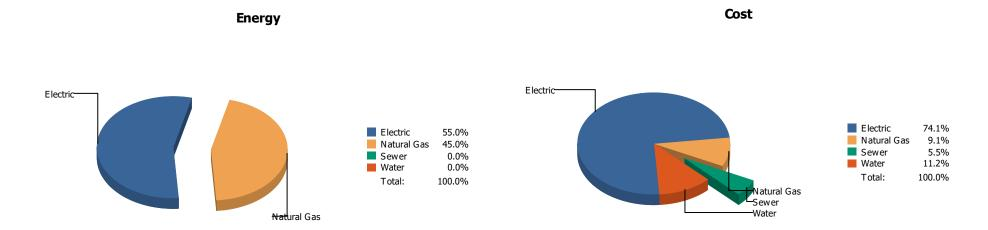
Commodity	Common Use	Energy Use	Energy Use / Area	Total Cost	Cost / Unit	Cost / Area
Place: [EL-PASO-HIGH]	EL PASO HIGH	006 [BUILDING]				
Area: 236,062 SqFt						
Billing Period: Nov 2020						
ELECTRIC	79,066.00 kWh	269,773 KBtu	1.143 KBtu/SqFt	\$9,248.27	\$0.117 /kWh	\$0.039 /SqFt
NATURALGAS	1,402.00 CCF	144,406 KBtu	0.612 KBtu/SqFt	\$1,614.53	\$1.152 /CCF	\$0.007 /SqFt
SEWER	395.00 CCF			\$1,552.88	\$3.931 /CCF	\$0.006 /SqFt
WATER	1,063.00 CCF			\$6,700.09	\$6.303 /CCF	\$0.028 /SqFt
Totals:		414,179 KBtu	1.755 KBtu/SqFt	\$19,115.77		

1/11/2021 5:27:45PM Page 37 of 107



Commodity	Common Use	Energy Use	Energy Use / Area	Total Cost	Cost / Unit	Cost / Area
Place: [FANNIN] FANNIN	116 [BUILDING]					
Area: 73,291 SqFt						
Billing Period: Nov 2020						
ELECTRIC	6,517.00 kWh	22,236 KBtu	0.303 KBtu/SqFt	\$510.00	\$0.078 /kWh	\$0.007 /SqFt
NATURALGAS	19.00 CCF	1,957 KBtu	0.027 KBtu/SqFt	\$50.44	\$2.655 /CCF	\$0.001 /SqFt
SEWER	95.00 CCF			\$544.77	\$5.734 /CCF	\$0.007 /SqFt
WATER	131.00 CCF			\$619.00	\$4.725 /CCF	\$0.008 /SqFt
Totals:		24,193 KBtu	0.330 KBtu/SqFt	\$1,724.21		

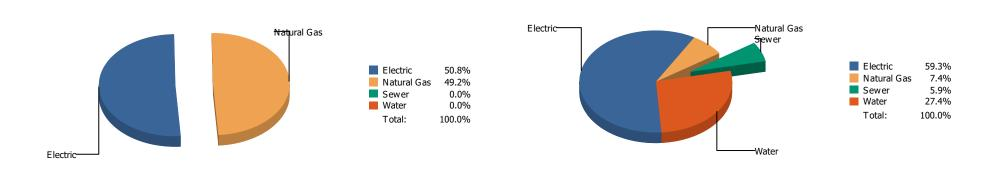
1/11/2021 5:27:45PM Page 38 of 107



Commodity	Common Use	Energy Use	Energy Use / Area	Total Cost	Cost / Unit	Cost / Area
Place: [FRANKLIN]	FRANKLIN HIGH SCHOOL	010 [BUILDING]				
Area: 329,377 SqFt						
Billing Period: Nov 20	20					
ELECTRIC	103,217.00 kWh	352,176 KBtu	1.069 KBtu/SqFt	\$12,667.35	\$0.123 /kWh	\$0.038 /SqFt
NATURALGAS	2,803.00 CCF	288,709 KBtu	0.877 KBtu/SqFt	\$1,564.50	\$0.558 /CCF	\$0.005 /SqFt
SEWER	272.00 CCF			\$947.63	\$3.484 /CCF	\$0.003 /SqFt
WATER	531.00 CCF			\$1,924.14	\$3.624 /CCF	\$0.006 /SqFt
Totals:		640,885 KBtu	1.946 KBtu/SqFt	\$17,103.62		

1/11/2021 5:27:45PM Page 39 of 107

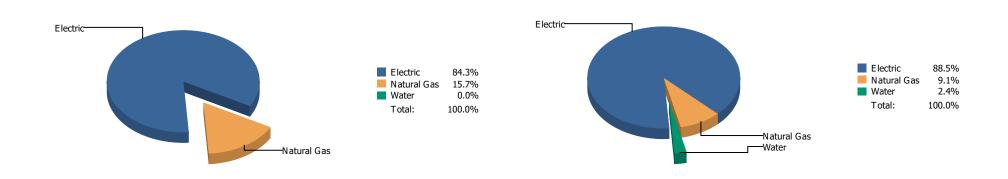




Commodity	Common Use	Energy Use	Energy Use / Area	Total Cost	Cost / Unit	Cost / Area
Place: [FRANKLIN9THGRADI	ECENTER_2] FRANKLIN 9TH G	RADE CENTER 053 [B	UILDING]			
Area: 193,158 SqFt						
Billing Period: Nov 2020						
ELECTRIC	64,800.00 kWh	221,098 KBtu	1.145 KBtu/SqFt	\$8,659.52	\$0.134 /kWh	\$0.045 /SqFt
NATURALGAS	2,078.00 CCF	214,034 KBtu	1.108 KBtu/SqFt	\$1,082.07	\$0.521 /CCF	\$0.006 /SqFt
SEWER	234.00 CCF			\$865.55	\$3.699 /CCF	\$0.004 /SqFt
WATER	1,782.00 CCF			\$3,993.93	\$2.241 /CCF	\$0.021 /SqFt
Totals:		435,132 KBtu	2.253 KBtu/SqFt	\$14,601.07		

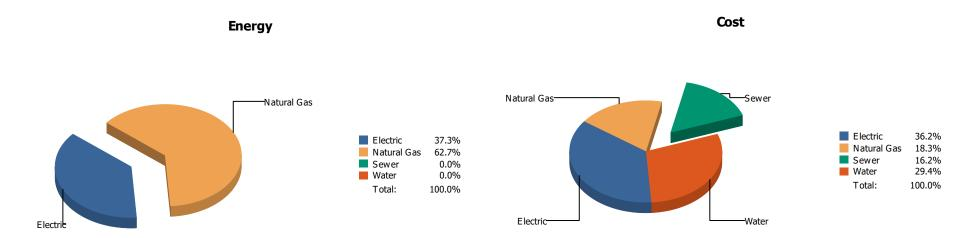
1/11/2021 5:27:45PM Page 40 of 107





Commodity	Common Use	Energy Use	Energy Use / Area	Total Cost	Cost / Unit	Cost / Area
Place: [GAMBLE] JAMES GA	MBLE WAREHOUSE [BUILDING]					
Area: 53,241 SqFt						
Billing Period: Nov 2020						
ELECTRIC	22,300.00 kWh	76,088 KBtu	1.429 KBtu/SqFt	\$2,192.99	\$0.098 /kWh	\$0.041 /SqFt
NATURALGAS	138.00 CCF	14,214 KBtu	0.267 KBtu/SqFt	\$226.18	\$1.639 /CCF	\$0.004 /SqFt
WATER				\$59.49		\$0.001 /SqFt
Totals:		90,302 KBtu	1.696 KBtu/SqFt	\$2,478.66		

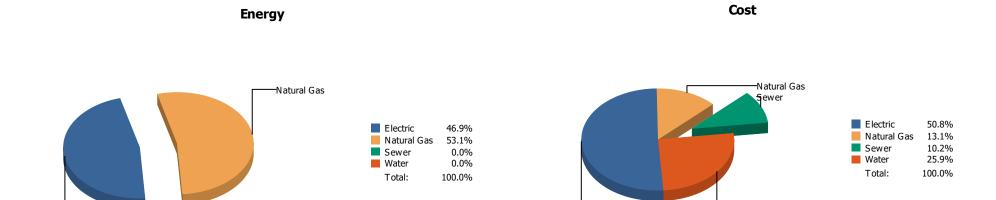
1/11/2021 5:27:45PM Page 41 of 107



Commodity	Common Use	Energy Use	Energy Use / Area	Total Cost	Cost / Unit	Cost / Area
Place: [GREEN] GREEN ELI	EMENTARY SCHOOL	162 [BUILDING]				
Area: 88,156 SqFt						
Billing Period: Nov 2020						
ELECTRIC	17,700.00 kWh	60,392 KBtu	0.685 KBtu/SqFt	\$1,523.66	\$0.086 /kWh	\$0.017 /SqFt
NATURALGAS	987.00 CCF	101,661 KBtu	1.153 KBtu/SqFt	\$768.57	\$0.779 /CCF	\$0.009 /SqFt
SEWER	100.00 CCF			\$681.88	\$6.819 /CCF	\$0.008 /SqFt
WATER	295.00 CCF			\$1,235.56	\$4.188 /CCF	\$0.014 /SqFt
Totals:		162,053 KBtu	1.838 KBtu/SqFt	\$4,209.67		

1/11/2021 5:27:45PM Page 42 of 107

-Water



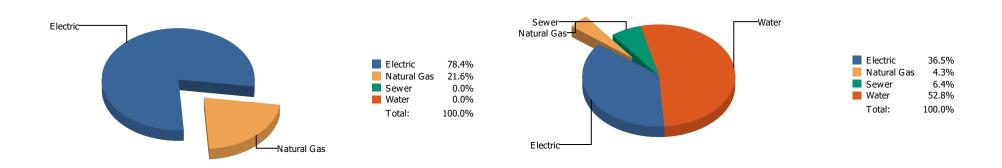
Electric

Electric-

Commodity	Common Use	Energy Use	Energy Use / Area	Total Cost	Cost / Unit	Cost / Area
Place: [GUERRERO]	ROSA GUERRERO ELEMENTARY	163 [BUILDING]				
Area: 88,641 SqFt						
Billing Period: Nov 202	20					
ELECTRIC	21,720.00 kWh	74,109 KBtu	0.836 KBtu/SqFt	\$2,688.04	\$0.124 /kWh	\$0.030 /SqFt
NATURALGAS	814.00 CCF	83,842 KBtu	0.946 KBtu/SqFt	\$692.65	\$0.851 /CCF	\$0.008 /SqFt
SEWER	93.00 CCF			\$540.45	\$5.811 /CCF	\$0.006 /SqFt
WATER	552.00 CCF			\$1,370.54	\$2.483 /CCF	\$0.015 /SqFt
Totals:		157,951 KBtu	1.782 KBtu/SqFt	\$5,291.68		

1/11/2021 5:27:45PM Page 43 of 107

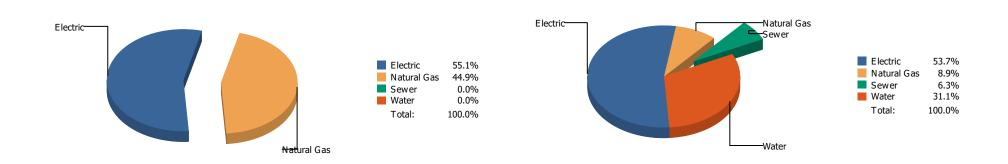




Commodity	Common Use	Energy Use	Energy Use / Area	Total Cost	Cost / Unit	Cost / Area
Place: [GUILLEN] GUILLEN	044 [BUILDING]					
Area: 223,773 SqFt						
Billing Period: Nov 2020						
ELECTRIC	41,052.00 kWh	140,069 KBtu	0.626 KBtu/SqFt	\$4,245.94	\$0.103 /kWh	\$0.019 /SqFt
NATURALGAS	374.00 CCF	38,522 KBtu	0.172 KBtu/SqFt	\$497.46	\$1.330 /CCF	\$0.002 /SqFt
SEWER	187.00 CCF			\$743.49	\$3.976 /CCF	\$0.003 /SqFt
WATER	1,044.00 CCF			\$6,132.18	\$5.874 /CCF	\$0.027 /SqFt
Totals:		178,591 KBtu	0.798 KBtu/SqFt	\$11,619.07		

1/11/2021 5:27:45PM Page 44 of 107

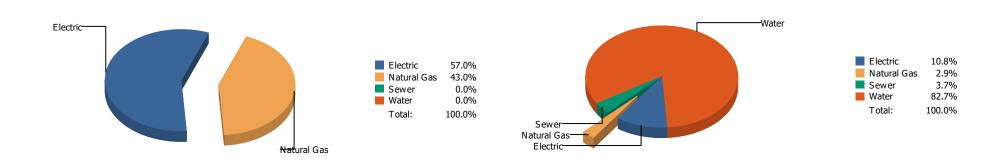




Commodity	Common Use	Energy Use	Energy Use / Area	Total Cost	Cost / Unit	Cost / Area
Place: [HART] HART	118 [BUILDING]					
Area: 63,357 SqFt						
Billing Period: Nov 2020						
ELECTRIC	32,880.00 kWh	112,187 KBtu	1.771 KBtu/SqFt	\$3,398.69	\$0.103 /kWh	\$0.054 /SqFt
NATURALGAS	888.00 CCF	91,464 KBtu	1.444 KBtu/SqFt	\$561.90	\$0.633 /CCF	\$0.009 /SqFt
SEWER	77.00 CCF			\$400.12	\$5.196 /CCF	\$0.006 /SqFt
WATER	305.00 CCF			\$1,965.31	\$6.444 /CCF	\$0.031 /SqFt
Totals:		203,651 KBtu	3.214 KBtu/SqFt	\$6,326.02		

1/11/2021 5:27:45PM Page 45 of 107

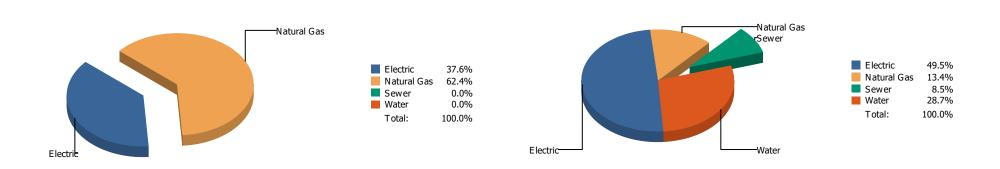




Commodity	Common Use	Energy Use	Energy Use / Area	Total Cost	Cost / Unit	Cost / Area
Place: [HAWKINS] HAWKIN	S 119 [BUILDING]					
Area: 57,207 SqFt						
Billing Period: Nov 2020						
ELECTRIC	12,829.00 kWh	43,773 KBtu	0.765 KBtu/SqFt	\$1,155.76	\$0.090 /kWh	\$0.020 /SqFt
NATURALGAS	320.00 CCF	32,960 KBtu	0.576 KBtu/SqFt	\$309.74	\$0.968 /CCF	\$0.005 /SqFt
SEWER	84.00 CCF			\$392.98	\$4.678 /CCF	\$0.007 /SqFt
WATER	1,170.00 CCF			\$8,865.47	\$7.577 /CCF	\$0.155 /SqFt
Totals:		76,733 KBtu	1.341 KBtu/SqFt	\$10,723.95		

1/11/2021 5:27:45PM Page 46 of 107

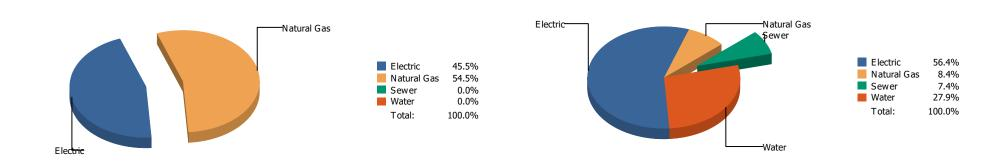




Commodity	Common Use	Energy Use	Energy Use / Area	Total Cost	Cost / Unit	Cost / Area
Place: [HENDERSO] HENDE	RSON 041 [BUILD]	ING]				
Area: 145,254 SqFt						
Billing Period: Nov 2020						
ELECTRIC	22,892.00 kWh	78,108 KBtu	0.538 KBtu/SqFt	\$2,711.29	\$0.118 /kWh	\$0.019 /SqFt
NATURALGAS	1,261.00 CCF	129,883 KBtu	0.894 KBtu/SqFt	\$735.48	\$0.583 /CCF	\$0.005 /SqFt
SEWER	166.00 CCF			\$464.33	\$2.797 /CCF	\$0.003 /SqFt
WATER	431.00 CCF			\$1,571.26	\$3.646 /CCF	\$0.011 /SqFt
Totals:		207,991 KBtu	1.432 KBtu/SqFt	\$5,482.36		

1/11/2021 5:27:45PM Page 47 of 107






Commodity	Common Use	Energy Use	Energy Use / Area	Total Cost	Cost / Unit	Cost / Area
Place: [HERRERA_1] HER	RERA ELEMENTARY	174 [BUILDING]				
Area: 86,275 SqFt						
Billing Period: Nov 2020						
ELECTRIC	31,200.00 kWh	106,454 KBtu	1.234 KBtu/SqFt	\$4,806.35	\$0.154 /kWh	\$0.056 /SqFt
NATURALGAS	1,238.00 CCF	127,514 KBtu	1.478 KBtu/SqFt	\$714.88	\$0.577 /CCF	\$0.008 /SqFt
SEWER	124.00 CCF			\$627.95	\$5.064 /CCF	\$0.007 /SqFt
WATER	364.00 CCF			\$2,379.62	\$6.537 /CCF	\$0.027 /SqFt
Totals:		233,968 KBtu	2.712 KBtu/SqFt	\$8,528.80		

1/11/2021 5:27:45PM Page 48 of 107

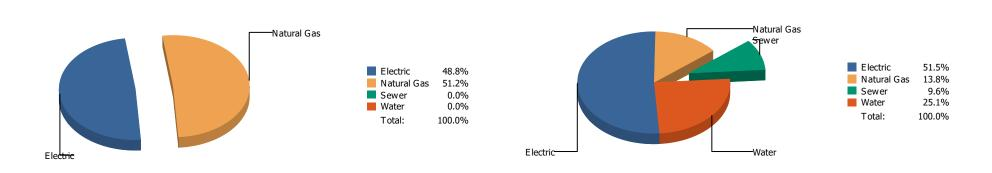




Commodity	Common Use	Energy Use	Energy Use / Area	Total Cost	Cost / Unit	Cost / Area
Place: [HIGHLAND] HIGH	LAND/ANNEX 120 [B	UILDING]				
Area: 33,705 SqFt						
Billing Period: Nov 2020						
ELECTRIC	27,680.00 kWh	94,444 KBtu	2.802 KBtu/SqFt	\$1,526.05	\$0.055 /kWh	\$0.045 /SqFt
Totals:		94,444 KBtu	2.802 KBtu/SqFt	\$1,526.05		

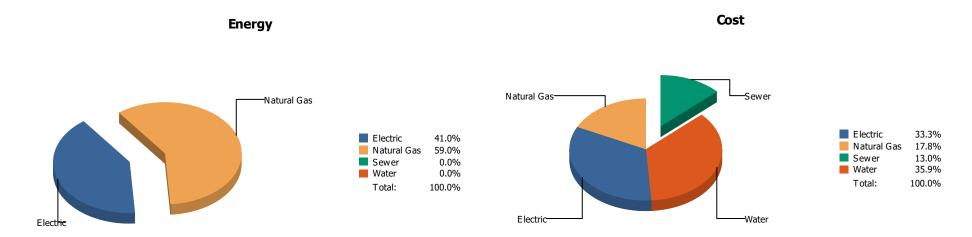
1/11/2021 5:27:45PM Page 49 of 107





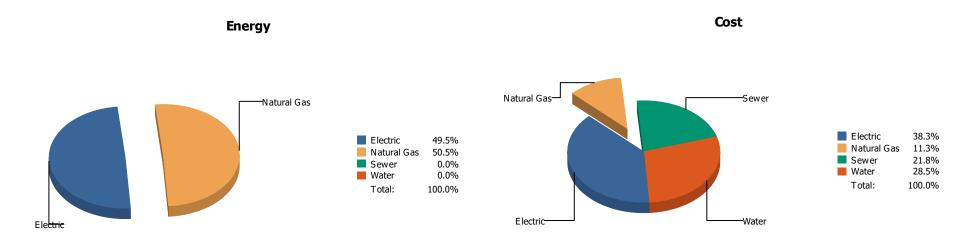
Commodity	Common Use	Energy Use	Energy Use / Area	Total Cost	Cost / Unit	Cost / Area
Place: [HILLSIDE] HILLSIDE	E 121 [BUILDING]					
Area: 80,656 SqFt						
Billing Period: Nov 2020						
ELECTRIC	20,561.00 kWh	70,154 KBtu	0.870 KBtu/SqFt	\$3,039.75	\$0.148 /kWh	\$0.038 /SqFt
NATURALGAS	715.00 CCF	73,645 KBtu	0.913 KBtu/SqFt	\$813.12	\$1.137 /CCF	\$0.010 /SqFt
SEWER	106.00 CCF			\$568.53	\$5.363 /CCF	\$0.007 /SqFt
WATER	328.00 CCF			\$1,483.01	\$4.521 /CCF	\$0.018 /SqFt
Totals:		143,799 KBtu	1.783 KBtu/SqFt	\$5,904.41		

1/11/2021 5:27:45PM Page 50 of 107



Commodity	Common Use	Energy Use	Energy Use / Area	Total Cost	Cost / Unit	Cost / Area
Place: [HOUSTON] HOUSTO	N 122 [BUILDIN	G]				
Area: 84,178 SqFt						
Billing Period: Nov 2020						
ELECTRIC	10,560.00 kWh	36,031 KBtu	0.428 KBtu/SqFt	\$1,042.80	\$0.099 /kWh	\$0.012 /SqFt
NATURALGAS	504.00 CCF	51,912 KBtu	0.617 KBtu/SqFt	\$557.08	\$1.105 /CCF	\$0.007 /SqFt
SEWER	32.00 CCF			\$408.69	\$12.772 /CCF	\$0.005 /SqFt
WATER	232.00 CCF			\$1,123.62	\$4.843 /CCF	\$0.013 /SqFt
Totals:		87,943 KBtu	1.045 KBtu/SqFt	\$3,132.19		

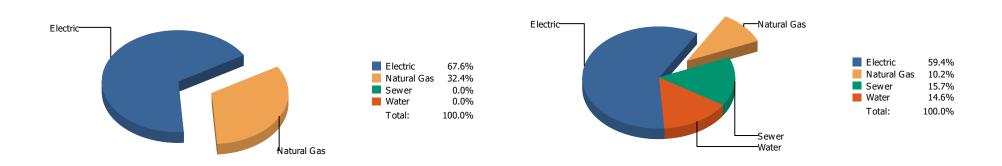
1/11/2021 5:27:45PM Page 51 of 107



Commodity	Common Use	Energy Use	Energy Use / Area	Total Cost	Cost / Unit	Cost / Area
Place: [HUGHEY] HUGHEY	123 [BUILDING]					
Area: 74,815 SqFt						
Billing Period: Nov 2020						
ELECTRIC	13,614.00 kWh	46,451 KBtu	0.621 KBtu/SqFt	\$1,819.52	\$0.134 /kWh	\$0.024 /SqFt
NATURALGAS	461.00 CCF	47,483 KBtu	0.635 KBtu/SqFt	\$536.79	\$1.164 /CCF	\$0.007 /SqFt
SEWER	273.00 CCF			\$1,035.02	\$3.791 /CCF	\$0.014 /SqFt
WATER	360.00 CCF			\$1,353.33	\$3.759 /CCF	\$0.018 /SqFt
Totals:		93,934 KBtu	1.256 KBtu/SqFt	\$4,744.66		

1/11/2021 5:27:45PM Page 52 of 107

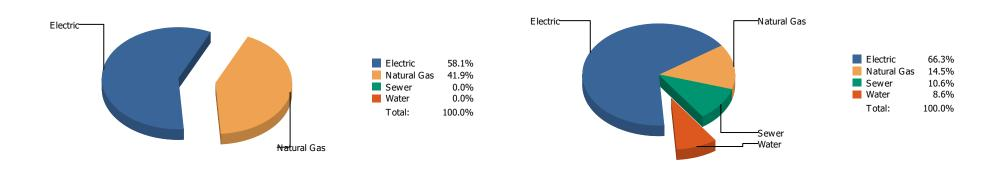




Commodity	Common Use	Energy Use	Energy Use / Area	Total Cost	Cost / Unit	Cost / Area
Place: [IRVIN] IRVIN	008 [BUILDING]					
Area: 303,804 SqFt						
Billing Period: Nov 2020						
ELECTRIC	46,280.00 kWh	157,907 KBtu	0.520 KBtu/SqFt	\$5,271.68	\$0.114 /kWh	\$0.017 /SqFt
NATURALGAS	735.00 CCF	75,705 KBtu	0.249 KBtu/SqFt	\$906.08	\$1.233 /CCF	\$0.003 /SqFt
SEWER	537.00 CCF			\$1,393.72	\$2.595 /CCF	\$0.005 /SqFt
WATER	452.00 CCF			\$1,297.93	\$2.872 /CCF	\$0.004 /SqFt
Totals:		233,612 KBtu	0.769 KBtu/SqFt	\$8,869.41		

1/11/2021 5:27:45PM Page 53 of 107

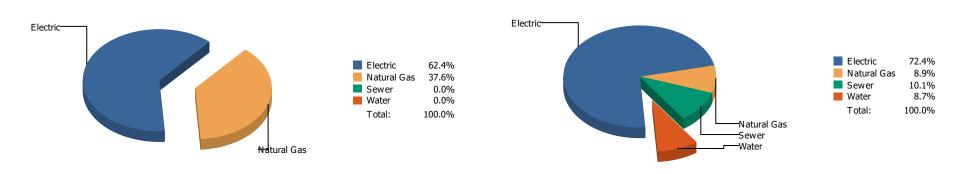




Commodity	Common Use	Energy Use	Energy Use / Area	Total Cost	Cost / Unit	Cost / Area
Place: [JEFFERSN] JEFFERS	ON 009 [BUILDING	i]				
Area: 257,708 SqFt						
Billing Period: Nov 2020						
ELECTRIC	84,336.00 kWh	287,754 KBtu	1.117 KBtu/SqFt	\$7,906.73	\$0.094 /kWh	\$0.030 /SqFt
NATURALGAS	2,015.00 CCF	207,545 KBtu	0.805 KBtu/SqFt	\$1,726.94	\$0.857 /CCF	\$0.006 /SqFt
SEWER	313.00 CCF			\$1,261.60	\$4.031 /CCF	\$0.005 /SqFt
WATER	183.00 CCF			\$1,022.45	\$5.587 /CCF	\$0.004 /SqFt
Totals:		495,299 KBtu	1.922 KBtu/SqFt	\$11,917.72		

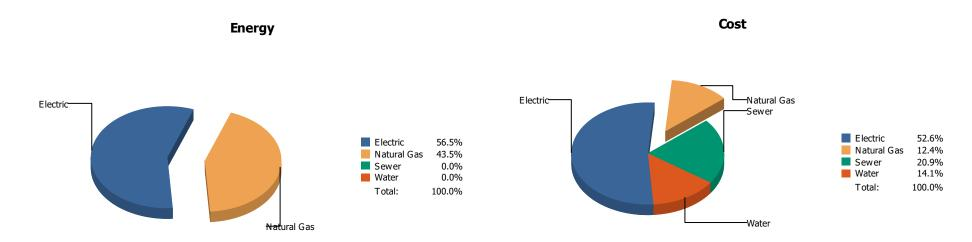
1/11/2021 5:27:45PM Page 54 of 107





Commodity	Common Use	Energy Use	Energy Use / Area	Total Cost	Cost / Unit	Cost / Area
Place: [JOHNSON] L.B. JOH	INSON 155 [BUILDIN	IG]				
Area: 87,993 SqFt						
Billing Period: Nov 2020						
ELECTRIC	23,800.00 kWh	81,206 KBtu	0.923 KBtu/SqFt	\$3,092.40	\$0.130 /kWh	\$0.035 /SqFt
NATURALGAS	475.00 CCF	48,925 KBtu	0.556 KBtu/SqFt	\$380.82	\$0.802 /CCF	\$0.004 /SqFt
SEWER	91.00 CCF			\$430.36	\$4.729 /CCF	\$0.005 /SqFt
WATER	57.00 CCF			\$369.68	\$6.486 /CCF	\$0.004 /SqFt
Totals:		130,131 KBtu	1.479 KBtu/SqFt	\$4,273.26		

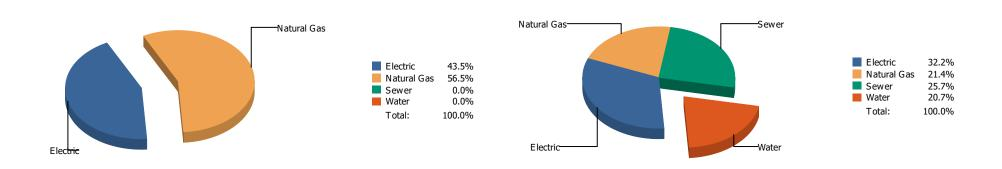
1/11/2021 5:27:45PM Page 55 of 107



Commodity	Common Use	Energy Use	Energy Use / Area	Total Cost	Cost / Unit	Cost / Area
Place: [KOHLBERG] K	OHLBERG ELEMENTARY [BUILDIN	IG]				
Area: 99,884 SqFt						
Billing Period: Nov 2020						
ELECTRIC	21,080.00 kWh	71,925 KBtu	0.720 KBtu/SqFt	\$2,435.23	\$0.116 /kWh	\$0.024 /SqFt
NATURALGAS	537.00 CCF	55,311 KBtu	0.554 KBtu/SqFt	\$572.22	\$1.066 /CCF	\$0.006 /SqFt
SEWER	300.00 CCF			\$965.86	\$3.220 /CCF	\$0.010 /SqFt
WATER	154.00 CCF			\$654.25	\$4.248 /CCF	\$0.006 /SqFt
Totals:		127,236 KBtu	1.274 KBtu/SqFt	\$4,627.56		

1/11/2021 5:27:45PM Page 56 of 107

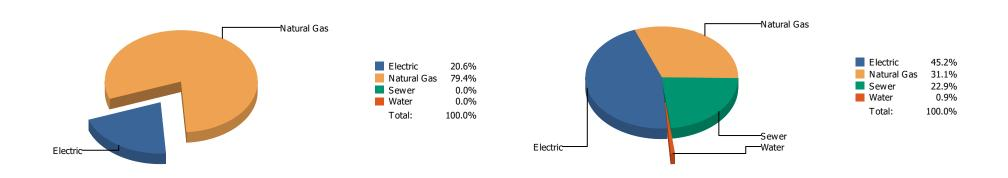




Commodity	Common Use	Energy Use	Energy Use / Area	Total Cost	Cost / Unit	Cost / Area
Place: [LAMAR] LAMAR	125 [BUILDING]					
Area: 76,252 SqFt						
Billing Period: Nov 2020						
ELECTRIC	13,800.00 kWh	47,086 KBtu	0.618 KBtu/SqFt	\$1,143.70	\$0.083 /kWh	\$0.015 /SqFt
NATURALGAS	593.00 CCF	61,079 KBtu	0.801 KBtu/SqFt	\$758.87	\$1.280 /CCF	\$0.010 /SqFt
SEWER	157.00 CCF			\$912.49	\$5.812 /CCF	\$0.012 /SqFt
WATER	102.00 CCF			\$736.33	\$7.219 /CCF	\$0.010 /SqFt
Totals:		108,165 KBtu	1.419 KBtu/SqFt	\$3,551.39		

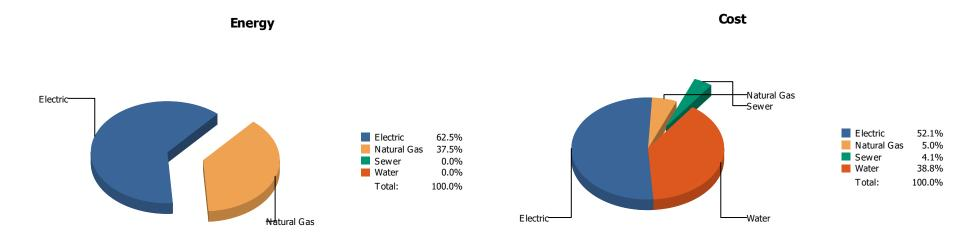
1/11/2021 5:27:45PM Page 57 of 107





Commodity	Common Use	Energy Use	Energy Use / Area	Total Cost	Cost / Unit	Cost / Area
Place: [LEE] LEE	150 [BUILDING]					
Area: 78,368 SqFt						
Billing Period: Nov 2020						
ELECTRIC	10,550.00 kWh	35,997 KBtu	0.459 KBtu/SqFt	\$1,108.79	\$0.105 /kWh	\$0.014 /SqFt
NATURALGAS	1,346.00 CCF	138,638 KBtu	1.769 KBtu/SqFt	\$762.10	\$0.566 /CCF	\$0.010 /SqFt
SEWER	54.00 CCF			\$560.81	\$10.385 /CCF	\$0.007 /SqFt
WATER				\$20.92		\$0.000 /SqFt
Totals:		174,635 KBtu	2.228 KBtu/SqFt	\$2,452.62		


1/11/2021 5:27:45PM Page 58 of 107



Commodity	Common Use	Energy Use	Energy Use / Area	Total Cost	Cost / Unit	Cost / Area
Place: [LINCOLN] LINCOLN	051 [BUILDING]					
Area: 163,678 SqFt						
Billing Period: Nov 2020						
ELECTRIC	48,001.00 kWh	163,779 KBtu	1.001 KBtu/SqFt	\$6,117.89	\$0.127 /kWh	\$0.037 /SqFt
NATURALGAS	953.00 CCF	98,159 KBtu	0.600 KBtu/SqFt	\$590.31	\$0.619 /CCF	\$0.004 /SqFt
SEWER	115.00 CCF			\$482.20	\$4.193 /CCF	\$0.003 /SqFt
WATER	735.00 CCF			\$4,557.24	\$6.200 /CCF	\$0.028 /SqFt
Totals:		261,938 KBtu	1.600 KBtu/SqFt	\$11,747.64		

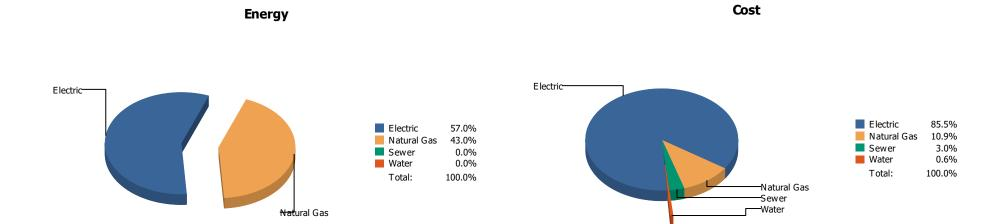
1/11/2021 5:27:45PM Page 59 of 107





Commodity	Common Use	Energy Use	Energy Use / Area	Total Cost	Cost / Unit	Cost / Area
Place: [LIVE-MAT] LIVE M	ATERIAL CENTER 929 [BUILDING]				
Area: 2,483 SqFt						
Billing Period: Nov 2020						
ELECTRIC	257.00 kWh	877 KBtu	0.353 KBtu/SqFt	\$66.64	\$0.259 /kWh	\$0.027 /SqFt
NATURALGAS	17.00 CCF	1,751 KBtu	0.705 KBtu/SqFt	\$333.70	\$19.629 /CCF	\$0.134 /SqFt
SEWER	14.00 CCF			\$64.58	\$4.613 /CCF	\$0.026 /SqFt
WATER	1.00 CCF			\$17.99	\$17.990 /CCF	\$0.007 /SqFt
Totals:		2,628 KBtu	1.058 KBtu/SqFt	\$482.91		

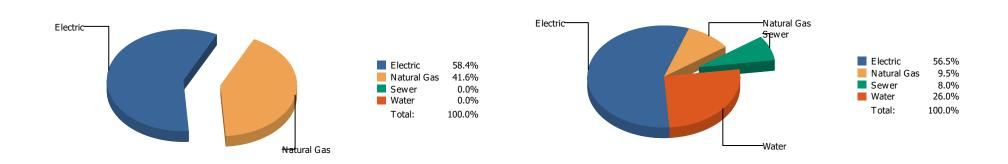
1/11/2021 5:27:45PM Page 60 of 107



Commodity	Common Use	Energy Use	Energy Use / Area	Total Cost	Cost / Unit	Cost / Area
Place: [LOGAN] LOGAN	128 [BUILDING]					
Area: 72,248 SqFt						
Billing Period: Nov 2020						
ELECTRIC	28,400.00 kWh	96,901 KBtu	1.341 KBtu/SqFt	\$3,797.04	\$0.134 /kWh	\$0.053 /SqFt
NATURALGAS	711.00 CCF	73,233 KBtu	1.014 KBtu/SqFt	\$484.52	\$0.681 /CCF	\$0.007 /SqFt
SEWER	12.00 CCF			\$131.69	\$10.974 /CCF	\$0.002 /SqFt
WATER	1.00 CCF			\$27.52	\$27.520 /CCF	\$0.000 /SqFt
Totals:		170,134 KBtu	2.355 KBtu/SqFt	\$4,440.77		

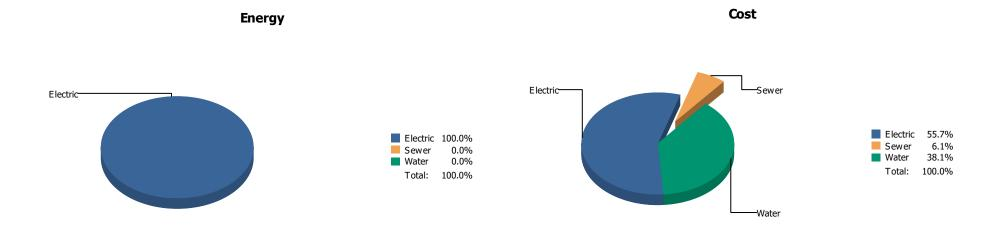
1/11/2021 5:27:45PM Page 61 of 107





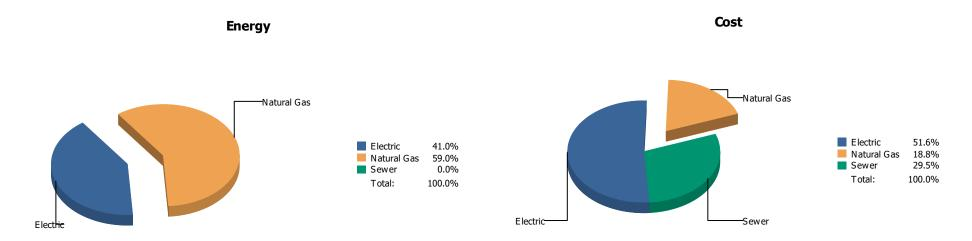
Commodity	Common Use	Energy Use	Energy Use / Area	Total Cost	Cost / Unit	Cost / Area
Place: [LUNDY_2] LUNDY	177 [BUIL	.DING]				
Area: 112,731 SqFt						
Billing Period: Nov 2020						
ELECTRIC	42,000.00 kWh	143,304 KBtu	1.271 KBtu/SqFt	\$4,625.58	\$0.110 /kWh	\$0.041 /SqFt
NATURALGAS	992.00 CCF	102,176 KBtu	0.906 KBtu/SqFt	\$774.91	\$0.781 /CCF	\$0.007 /SqFt
SEWER	136.00 CCF			\$653.87	\$4.808 /CCF	\$0.006 /SqFt
WATER	302.00 CCF			\$2,130.56	\$7.055 /CCF	\$0.019 /SqFt
Totals:		245,480 KBtu	2.178 KBtu/SqFt	\$8,184.92		

1/11/2021 5:27:45PM Page 62 of 107



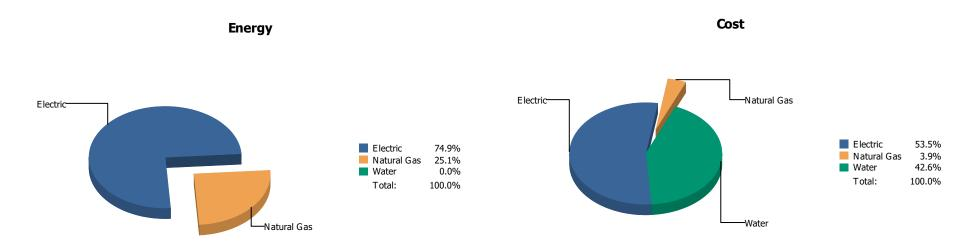
Commodity	Common Use	Energy Use	Energy Use / Area	Total Cost	Cost / Unit	Cost / Area
Place: [MAC] MACARTHUR	129 [BUILDING]					
Area: 143,341 SqFt						
Billing Period: Nov 2020						
ELECTRIC	47,200.00 kWh	161,046 KBtu	1.124 KBtu/SqFt	\$5,397.83	\$0.114 /kWh	\$0.038 /SqFt
SEWER	167.00 CCF			\$594.52	\$3.560 /CCF	\$0.004 /SqFt
WATER	729.00 CCF			\$3,693.25	\$5.066 /CCF	\$0.026 /SqFt
Totals:		161,046 KBtu	1.124 KBtu/SqFt	\$9,685.60		

1/11/2021 5:27:45PM Page 63 of 107



Commodity	Common Use	Energy Use	Energy Use / Area	Total Cost	Cost / Unit	Cost / Area
Place: [MAGOFFIN] MAGOF	FIN 047 [BUILDIN	G]				
Area: 76,378 SqFt						
Billing Period: Nov 2020						
ELECTRIC	4,390.00 kWh	14,979 KBtu	0.196 KBtu/SqFt	\$708.52	\$0.161 /kWh	\$0.009 /SqFt
NATURALGAS	209.00 CCF	21,527 KBtu	0.282 KBtu/SqFt	\$258.69	\$1.238 /CCF	\$0.003 /SqFt
SEWER	21.00 CCF			\$405.47	\$19.308 /CCF	\$0.005 /SqFt
Totals:		36,506 KBtu	0.478 KBtu/SqFt	\$1,372.68		

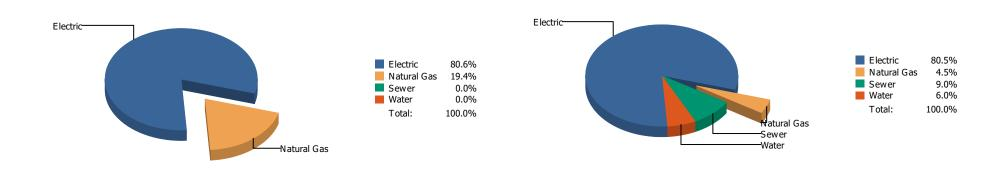
1/11/2021 5:27:45PM Page 64 of 107



Commodity	Common Use	Energy Use	Energy Use / Area	Total Cost	Cost / Unit	Cost / Area
Place: [MAGOFFINNEWN	/IDDLESCHOOL] MAGOFFIN N	W MIDDLE SCHOOL [BUIL	_DING]			
Area: 116,136 SqFt						
Billing Period: Nov 2020						
ELECTRIC	50,200.00 kWh	171,282 KBtu	1.475 KBtu/SqFt	\$5,767.32	\$0.115 /kWh	\$0.050 /SqFt
NATURALGAS	556.00 CCF	57,268 KBtu	0.493 KBtu/SqFt	\$416.77	\$0.750 /CCF	\$0.004 /SqFt
WATER	752.00 CCF			\$4,596.72	\$6.113 /CCF	\$0.040 /SqFt
Totals:		228,550 KBtu	1.968 KBtu/SqFt	\$10,780.81		

1/11/2021 5:27:45PM Page 65 of 107

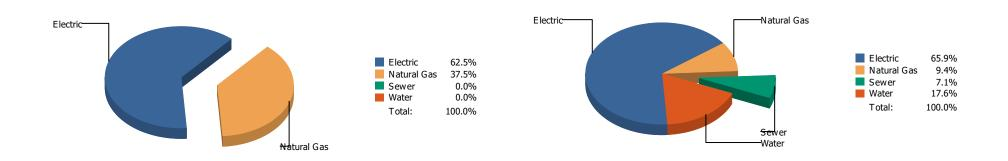




Commodity	Common Use	Energy Use	Energy Use / Area	Total Cost	Cost / Unit	Cost / Area
Place: [MAXINE] MAXINE S	ILVA HEALTH MAGNET 011	[BUILDING]				
Area: 80,909 SqFt						
Billing Period: Nov 2020						
ELECTRIC	37,800.00 kWh	128,974 KBtu	1.594 KBtu/SqFt	\$5,418.13	\$0.143 /kWh	\$0.067 /SqFt
NATURALGAS	301.00 CCF	31,003 KBtu	0.383 KBtu/SqFt	\$300.99	\$1.000 /CCF	\$0.004 /SqFt
SEWER	173.00 CCF			\$607.48	\$3.511 /CCF	\$0.008 /SqFt
WATER	57.00 CCF			\$405.38	\$7.112 /CCF	\$0.005 /SqFt
Totals:		159,977 KBtu	1.977 KBtu/SqFt	\$6,731.98		

1/11/2021 5:27:45PM Page 66 of 107

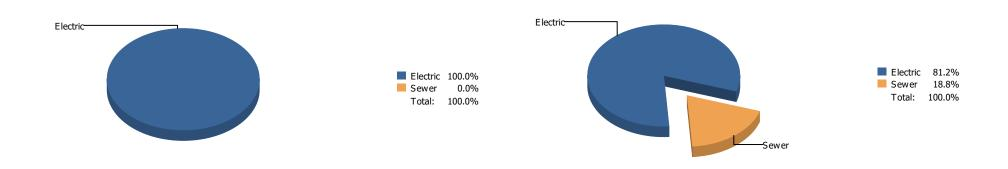




Commodity	Common Use	Energy Use	Energy Use / Area	Total Cost	Cost / Unit	Cost / Area
Place: [MESITA] MESITA	130 [BUILDING]					
Area: 100,583 SqFt						
Billing Period: Nov 2020						
ELECTRIC	48,600.00 kWh	165,823 KBtu	1.649 KBtu/SqFt	\$5,329.68	\$0.110 /kWh	\$0.053 /SqFt
NATURALGAS	967.00 CCF	99,601 KBtu	0.990 KBtu/SqFt	\$760.17	\$0.786 /CCF	\$0.007 /SqFt
SEWER	99.00 CCF			\$573.95	\$5.797 /CCF	\$0.006 /SqFt
WATER	148.00 CCF			\$1,421.32	\$9.604 /CCF	\$0.014 /SqFt
Totals:		265,424 KBtu	2.639 KBtu/SqFt	\$8,085.12		

1/11/2021 5:27:45PM Page 67 of 107

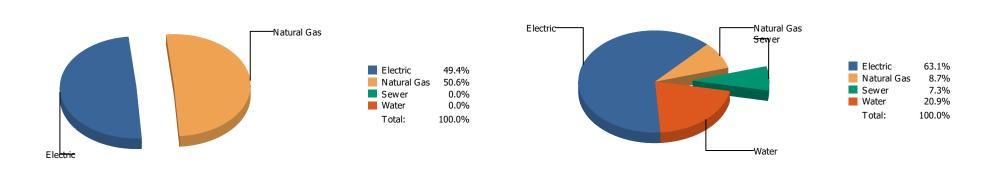




Commodity	Common Use	Energy Use	Energy Use / Area	Total Cost	Cost / Unit	Cost / Area
Place: [MILAM] MILAM	131 [BUILDING]					
Area: 63,641 SqFt						
Billing Period: Nov 2020						
ELECTRIC	8,280.00 kWh	28,251 KBtu	0.444 KBtu/SqFt	\$1,821.27	\$0.220 /kWh	\$0.029 /SqFt
SEWER	87.00 CCF			\$421.72	\$4.847 /CCF	\$0.007 /SqFt
Totals:		28,251 KBtu	0.444 KBtu/SqFt	\$2,242.99		

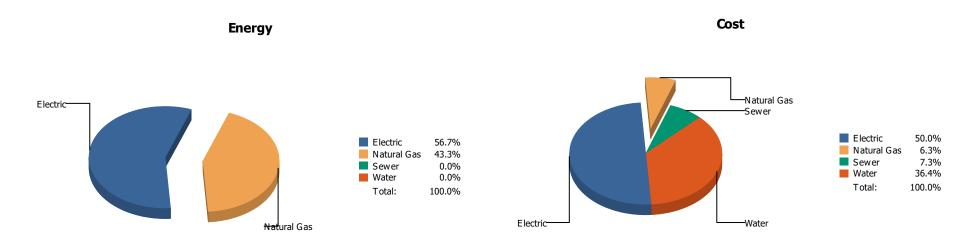
1/11/2021 5:27:45PM Page 68 of 107





Commodity	Common Use	Energy Use	Energy Use / Area	Total Cost	Cost / Unit	Cost / Area
Place: [MOREHEAD] MORE	HEAD 046 [BUILDI	NG]				
Area: 119,353 SqFt						
Billing Period: Nov 2020						
ELECTRIC	31,977.00 kWh	109,106 KBtu	0.914 KBtu/SqFt	\$4,681.53	\$0.146 /kWh	\$0.039 /SqFt
NATURALGAS	1,083.00 CCF	111,549 KBtu	0.935 KBtu/SqFt	\$647.15	\$0.598 /CCF	\$0.005 /SqFt
SEWER	83.00 CCF			\$539.39	\$6.499 /CCF	\$0.005 /SqFt
WATER	542.00 CCF			\$1,553.30	\$2.866 /CCF	\$0.013 /SqFt
Totals:		220,655 KBtu	1.849 KBtu/SqFt	\$7,421.37		

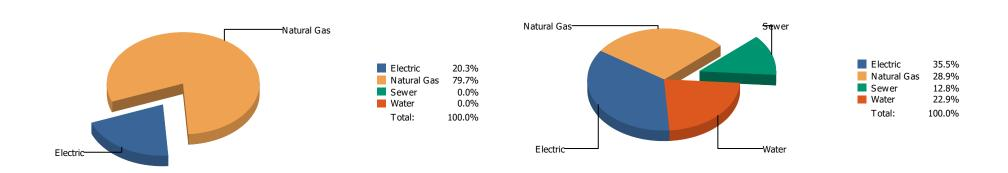
1/11/2021 5:27:45PM Page 69 of 107



Commodity	Common Use	Energy Use	Energy Use / Area	Total Cost	Cost / Unit	Cost / Area
Place: [MOYE_2] HR MOYE	[BUILDING]					
Area: 93,197 SqFt						
Billing Period: Nov 2020						
ELECTRIC	26,160.00 kWh	89,258 KBtu	0.958 KBtu/SqFt	\$3,689.16	\$0.141 /kWh	\$0.040 /SqFt
NATURALGAS	662.00 CCF	68,186 KBtu	0.732 KBtu/SqFt	\$463.09	\$0.700 /CCF	\$0.005 /SqFt
SEWER	83.00 CCF			\$539.39	\$6.499 /CCF	\$0.006 /SqFt
WATER	280.00 CCF			\$2,682.67	\$9.581 /CCF	\$0.029 /SqFt
Totals:		157,444 KBtu	1.689 KBtu/SqFt	\$7,374.31		

1/11/2021 5:27:45PM Page 70 of 107






Commodity	Common Use	Energy Use	Energy Use / Area	Total Cost	Cost / Unit	Cost / Area
Place: [MULTI-MEDIACENTE	R] MULTI-MEDIA CENTER [E	BUILDING]				
Area: 27,633 SqFt						
Billing Period: Nov 2020						
ELECTRIC	7,566.00 kWh	25,815 KBtu	0.934 KBtu/SqFt	\$743.19	\$0.098 /kWh	\$0.027 /SqFt
NATURALGAS	986.00 CCF	101,558 KBtu	3.675 KBtu/SqFt	\$604.71	\$0.613 /CCF	\$0.022 /SqFt
SEWER	75.00 CCF			\$267.77	\$3.570 /CCF	\$0.010 /SqFt
WATER	137.00 CCF			\$478.66	\$3.494 /CCF	\$0.017 /SqFt
Totals:		127,373 KBtu	4.609 KBtu/SqFt	\$2,094.33		

1/11/2021 5:27:45PM Page 71 of 107

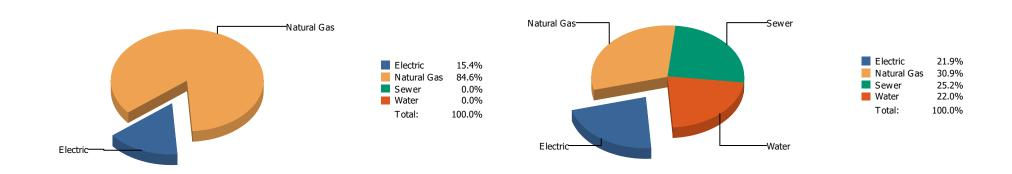




Commodity	Common Use	Energy Use	Energy Use / Area	Total Cost	Cost / Unit	Cost / Area
Place: [NE-AREA-OFFICES]	N.E. AREA OFFICES	882 [BUILDING]				
Area: 7,328 SqFt						
Billing Period: Nov 2020						
ELECTRIC	80.00 kWh	273 KBtu	0.037 KBtu/SqFt	\$28.66	\$0.358 /kWh	\$0.004 /SqFt
SEWER				\$90.28		\$0.012 /SqFt
WATER				\$31.28		\$0.004 /SqFt
Totals:		273 KBtu	0.037 KBtu/SqFt	\$150.22		

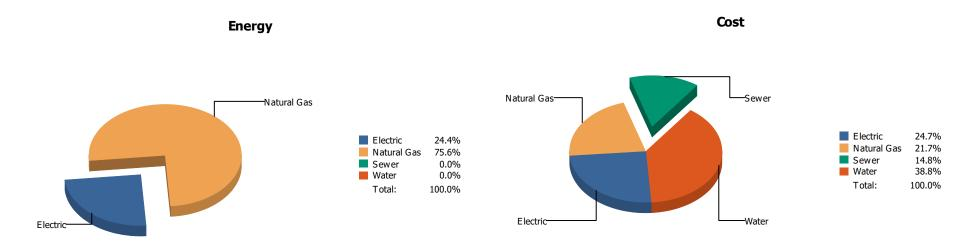
1/11/2021 5:27:45PM Page 72 of 107





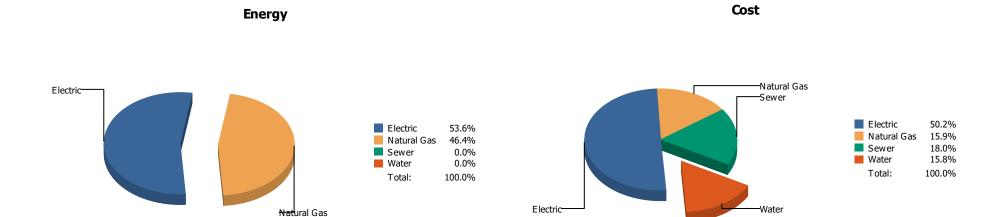
Commodity	Common Use	Energy Use	Energy Use / Area	Total Cost	Cost / Unit	Cost / Area
Place: [NETRANSPORTATION] N.E. TRANSPORTATION	826 [BUILDING]				
Area: 5,995 SqFt						
Billing Period: Nov 2020						
ELECTRIC	4,745.00 kWh	16,190 KBtu	2.701 KBtu/SqFt	\$390.13	\$0.082 /kWh	\$0.065 /SqFt
NATURALGAS	864.00 CCF	88,992 KBtu	14.844 KBtu/SqFt	\$551.39	\$0.638 /CCF	\$0.092 /SqFt
SEWER	41.00 CCF			\$448.67	\$10.943 /CCF	\$0.075 /SqFt
WATER	12.00 CCF			\$393.06	\$32.755 /CCF	\$0.066 /SqFt
Totals:		105,182 KBtu	17.545 KBtu/SqFt	\$1,783.25		

1/11/2021 5:27:45PM Page 73 of 107



Commodity	Common Use	Energy Use	Energy Use / Area	Total Cost	Cost / Unit	Cost / Area
Place: [NEWMAN] NEWMAN	N ELEMENTARY	133 [BUILDING]				
Area: 73,291 SqFt						
Billing Period: Nov 2020						
ELECTRIC	10,692.00 kWh	36,481 KBtu	0.498 KBtu/SqFt	\$1,117.25	\$0.104 /kWh	\$0.015 /SqFt
NATURALGAS	1,095.00 CCF	112,785 KBtu	1.539 KBtu/SqFt	\$978.89	\$0.894 /CCF	\$0.013 /SqFt
SEWER	222.00 CCF			\$669.35	\$3.015 /CCF	\$0.009 /SqFt
WATER	489.00 CCF			\$1,753.48	\$3.586 /CCF	\$0.024 /SqFt
Totals:		149,266 KBtu	2.037 KBtu/SqFt	\$4,518.97		

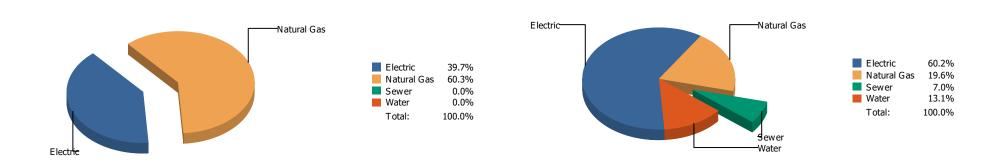
1/11/2021 5:27:45PM Page 74 of 107



Commodity	Common Use	Energy Use	Energy Use / Area	Total Cost	Cost / Unit	Cost / Area
Place: [NIXON] L.A. NIXON	161 [BUILDING]					
Area: 76,873 SqFt						
Billing Period: Nov 2020						
ELECTRIC	13,920.00 kWh	47,495 KBtu	0.618 KBtu/SqFt	\$1,602.88	\$0.115 /kWh	\$0.021 /SqFt
NATURALGAS	399.00 CCF	41,097 KBtu	0.535 KBtu/SqFt	\$508.92	\$1.275 /CCF	\$0.007 /SqFt
SEWER	70.00 CCF			\$574.83	\$8.212 /CCF	\$0.007 /SqFt
WATER	70.00 CCF			\$504.31	\$7.204 /CCF	\$0.007 /SqFt
Totals:		88,592 KBtu	1.152 KBtu/SqFt	\$3,190.94		

1/11/2021 5:27:45PM Page 75 of 107

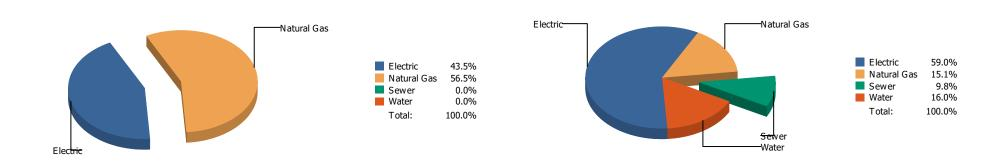




Commodity	Common Use	Energy Use	Energy Use / Area	Total Cost	Cost / Unit	Cost / Area
Place: [OCC-CTR] OCCUPAT	IONAL CTR. [BUILDING]					
Area: 11,845 SqFt						
Billing Period: Nov 2020						
ELECTRIC	4,500.00 kWh	15,354 KBtu	1.296 KBtu/SqFt	\$817.18	\$0.182 /kWh	\$0.069 /SqFt
NATURALGAS	226.00 CCF	23,278 KBtu	1.965 KBtu/SqFt	\$266.61	\$1.180 /CCF	\$0.023 /SqFt
SEWER	5.00 CCF			\$94.86	\$18.972 /CCF	\$0.008 /SqFt
WATER	16.00 CCF			\$178.40	\$11.150 /CCF	\$0.015 /SqFt
Totals:		38,632 KBtu	3.261 KBtu/SqFt	\$1,357.05		

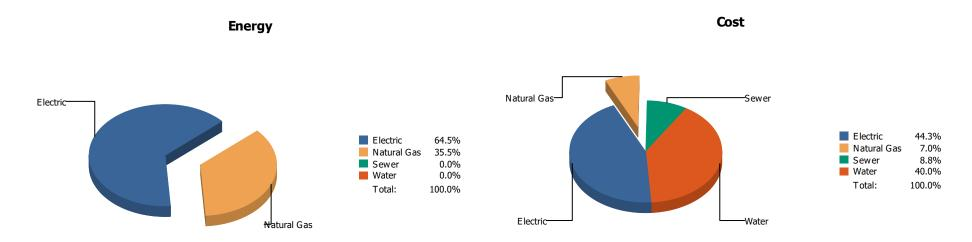
1/11/2021 5:27:45PM Page 76 of 107





Commodity	Common Use	Energy Use	Energy Use / Area	Total Cost	Cost / Unit	Cost / Area
Place: [PARK] PARK	134 [BUILDING]					
Area: 63,609 SqFt						
Billing Period: Nov 2020						
ELECTRIC	15,808.00 kWh	53,937 KBtu	0.848 KBtu/SqFt	\$2,474.70	\$0.157 /kWh	\$0.039 /SqFt
NATURALGAS	679.00 CCF	69,937 KBtu	1.099 KBtu/SqFt	\$634.77	\$0.935 /CCF	\$0.010 /SqFt
SEWER	54.00 CCF			\$412.24	\$7.634 /CCF	\$0.006 /SqFt
WATER	125.00 CCF			\$673.16	\$5.385 /CCF	\$0.010 /SqFt
Totals:		123,874 KBtu	1.947 KBtu/SqFt	\$4,194.87		

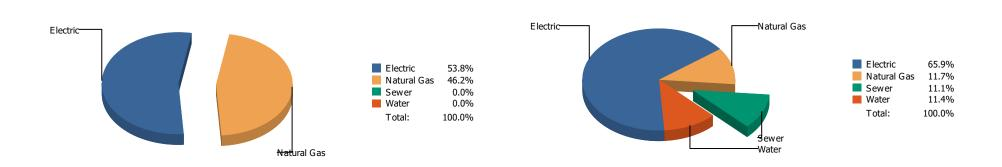
1/11/2021 5:27:45PM Page 77 of 107



Commodity	Common Use	Energy Use	Energy Use / Area	Total Cost	Cost / Unit	Cost / Area
Place: [PAUL-MORENO_1]	PAUL MORENO	167 [BUILDING]				
Area: 87,824 SqFt						
Billing Period: Nov 2020						
ELECTRIC	25,200.00 kWh	85,982 KBtu	0.979 KBtu/SqFt	\$3,400.72	\$0.135 /kWh	\$0.039 /SqFt
NATURALGAS	459.00 CCF	47,277 KBtu	0.538 KBtu/SqFt	\$536.46	\$1.169 /CCF	\$0.006 /SqFt
SEWER	164.00 CCF			\$672.10	\$4.098 /CCF	\$0.008 /SqFt
WATER	419.00 CCF			\$3,066.95	\$7.320 /CCF	\$0.035 /SqFt
Totals:		133,259 KBtu	1.517 KBtu/SqFt	\$7,676.23		

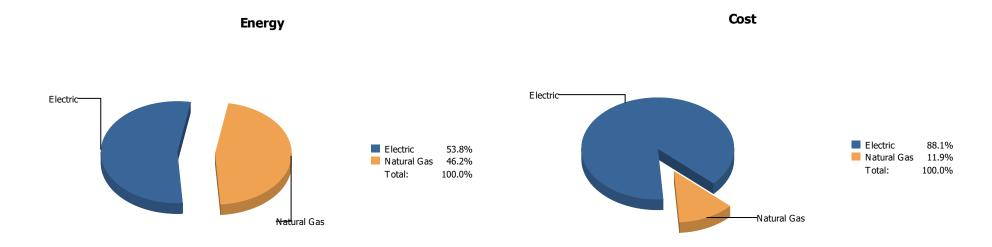
1/11/2021 5:27:45PM Page 78 of 107





Commodity	Common Use	Energy Use	Energy Use / Area	Total Cost	Cost / Unit	Cost / Area
Place: [POLK] POLK	159 [BUILDING]					
Area: 67,321 SqFt						
Billing Period: Nov 2020						
ELECTRIC	20,180.00 kWh	68,854 KBtu	1.023 KBtu/SqFt	\$3,320.08	\$0.165 /kWh	\$0.049 /SqFt
NATURALGAS	574.00 CCF	59,122 KBtu	0.878 KBtu/SqFt	\$587.93	\$1.024 /CCF	\$0.009 /SqFt
SEWER	150.00 CCF			\$557.80	\$3.719 /CCF	\$0.008 /SqFt
WATER	143.00 CCF			\$571.78	\$3.998 /CCF	\$0.008 /SqFt
Totals:		127,976 KBtu	1.901 KBtu/SqFt	\$5,037.59		

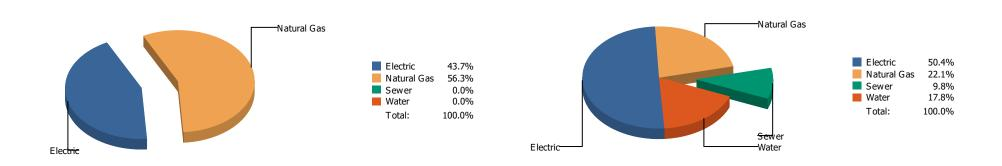
1/11/2021 5:27:45PM Page 79 of 107



Commodity	Common Use	Energy Use	Energy Use / Area	Total Cost	Cost / Unit	Cost / Area
Place: [POWELL_2] POWEL		175 [BUILDING]				
Area: 79,770 SqFt	_	-70 [201221.NO]				
Billing Period: Nov 2020						
ELECTRIC	24,360.00 kWh	83,116 KBtu	1.042 KBtu/SqFt	\$3,509.65	\$0.144 /kWh	\$0.044 /SqFt
NATURALGAS	692.00 CCF	71,276 KBtu	0.894 KBtu/SqFt	\$476.21	\$0.688 /CCF	\$0.006 /SqFt
Totals:		154,392 KBtu	1.935 KBtu/SqFt	\$3,985.86		

1/11/2021 5:27:45PM Page 80 of 107

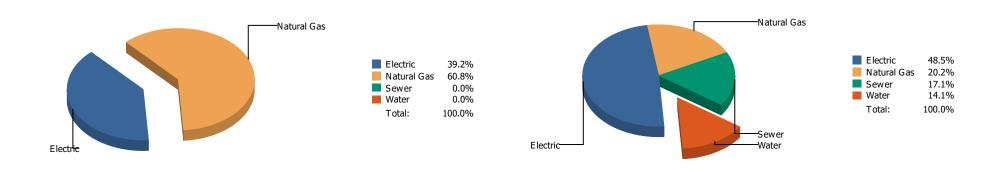




Commodity	Common Use	Energy Use	Energy Use / Area	Total Cost	Cost / Unit	Cost / Area
Place: [PROFESSIONAL-DEV]	EPISD PROF DEVELOPMENT CE	ENTER931 [BUILDING	G]			
Area: 18,400 SqFt						
Billing Period: Nov 2020						
ELECTRIC	5,840.00 kWh	19,926 KBtu	1.083 KBtu/SqFt	\$655.77	\$0.112 /kWh	\$0.036 /SqFt
NATURALGAS	249.00 CCF	25,647 KBtu	1.394 KBtu/SqFt	\$287.38	\$1.154 /CCF	\$0.016 /SqFt
SEWER	20.00 CCF			\$127.26	\$6.363 /CCF	\$0.007 /SqFt
WATER	50.00 CCF			\$231.70	\$4.634 /CCF	\$0.013 /SqFt
Totals:		45,573 KBtu	2.477 KBtu/SqFt	\$1,302.11		

1/11/2021 5:27:45PM Page 81 of 107

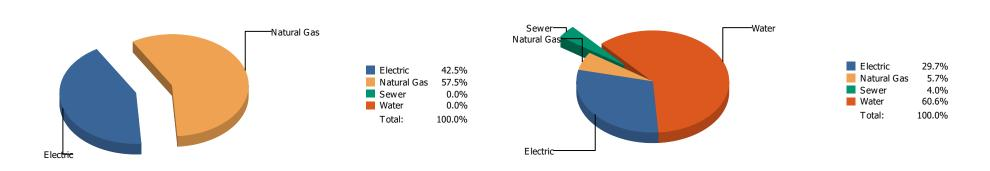




Commodity	Common Use	Energy Use	Energy Use / Area	Total Cost	Cost / Unit	Cost / Area
Place: [PUTNAM] PUTNAM	135 [BUILDING]					
Area: 61,978 SqFt						
Billing Period: Nov 2020						
ELECTRIC	11,203.00 kWh	38,225 KBtu	0.617 KBtu/SqFt	\$1,414.03	\$0.126 /kWh	\$0.023 /SqFt
NATURALGAS	575.00 CCF	59,225 KBtu	0.956 KBtu/SqFt	\$588.46	\$1.023 /CCF	\$0.009 /SqFt
SEWER	123.00 CCF			\$499.33	\$4.060 /CCF	\$0.008 /SqFt
WATER	98.00 CCF			\$411.28	\$4.197 /CCF	\$0.006 /SqFt
Totals:		97,450 KBtu	1.572 KBtu/SqFt	\$2,913.10		

1/11/2021 5:27:45PM Page 82 of 107

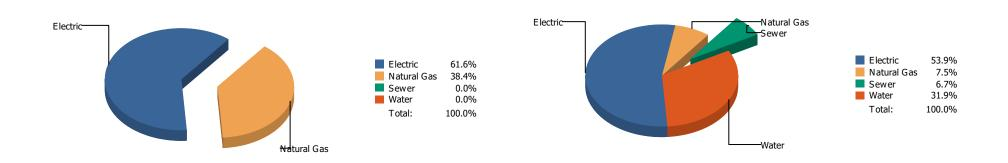




Commodity	Common Use	Energy Use	Energy Use / Area	Total Cost	Cost / Unit	Cost / Area
Place: [RICHARDS] RICHAR	RDSON [BUILDING]					
Area: 115,872 SqFt						
Billing Period: Nov 2020						
ELECTRIC	24,300.00 kWh	82,912 KBtu	0.716 KBtu/SqFt	\$3,391.18	\$0.140 /kWh	\$0.029 /SqFt
NATURALGAS	1,088.00 CCF	112,064 KBtu	0.967 KBtu/SqFt	\$649.34	\$0.597 /CCF	\$0.006 /SqFt
SEWER	102.00 CCF			\$454.12	\$4.452 /CCF	\$0.004 /SqFt
WATER	888.00 CCF			\$6,912.10	\$7.784 /CCF	\$0.060 /SqFt
Totals:		194,976 KBtu	1.683 KBtu/SqFt	\$11,406.74		

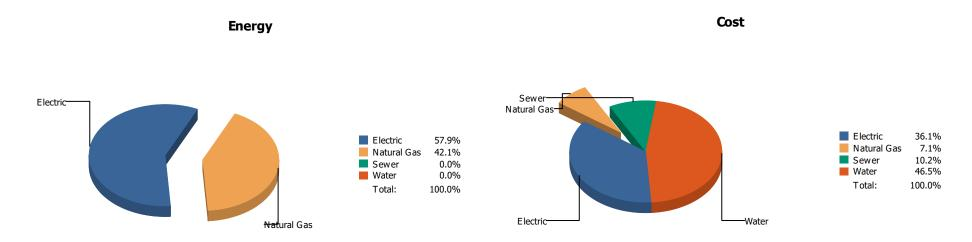
1/11/2021 5:27:45PM Page 83 of 107





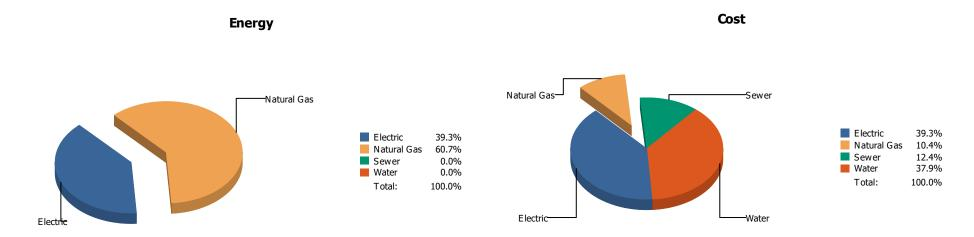
Commodity	Common Use	Energy Use	Energy Use / Area	Total Cost	Cost / Unit	Cost / Area
Place: [RIVERA] RIVERA	156 [BUILDING]					
Area: 77,562 SqFt						
Billing Period: Nov 2020						
ELECTRIC	29,938.00 kWh	102,148 KBtu	1.317 KBtu/SqFt	\$4,351.94	\$0.145 /kWh	\$0.056 /SqFt
NATURALGAS	617.00 CCF	63,551 KBtu	0.819 KBtu/SqFt	\$606.39	\$0.983 /CCF	\$0.008 /SqFt
SEWER	95.00 CCF			\$544.77	\$5.734 /CCF	\$0.007 /SqFt
WATER	410.00 CCF			\$2,572.26	\$6.274 /CCF	\$0.033 /SqFt
Totals:		165,699 KBtu	2.136 KBtu/SqFt	\$8,075.36		

1/11/2021 5:27:45PM Page 84 of 107



Commodity	Common Use	Energy Use	Energy Use / Area	Total Cost	Cost / Unit	Cost / Area
Place: [ROBERTS] ROBERTS	136 [BUILDING]					
Area: 81,457 SqFt						
Billing Period: Nov 2020						
ELECTRIC	20,740.00 kWh	70,765 KBtu	0.869 KBtu/SqFt	\$1,992.76	\$0.096 /kWh	\$0.024 /SqFt
NATURALGAS	499.00 CCF	51,397 KBtu	0.631 KBtu/SqFt	\$391.83	\$0.785 /CCF	\$0.005 /SqFt
SEWER	152.00 CCF			\$562.12	\$3.698 /CCF	\$0.007 /SqFt
WATER	523.00 CCF			\$2,565.77	\$4.906 /CCF	\$0.031 /SqFt
Totals:		122,162 KBtu	1.500 KBtu/SqFt	\$5,512.48		

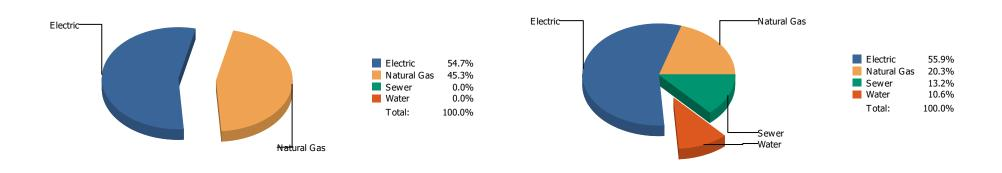
1/11/2021 5:27:45PM Page 85 of 107



Commodity	Common Use	Energy Use	Energy Use / Area	Total Cost	Cost / Unit	Cost / Area
Place: [ROSS] ROSS	042 [BUILDING]					
Area: 131,497 SqFt						
Billing Period: Nov 2020						
ELECTRIC	23,934.00 kWh	81,663 KBtu	0.621 KBtu/SqFt	\$2,682.79	\$0.112 /kWh	\$0.020 /SqFt
NATURALGAS	1,226.00 CCF	126,278 KBtu	0.960 KBtu/SqFt	\$708.11	\$0.578 /CCF	\$0.005 /SqFt
SEWER	282.00 CCF			\$842.92	\$2.989 /CCF	\$0.006 /SqFt
WATER	693.00 CCF			\$2,584.57	\$3.730 /CCF	\$0.020 /SqFt
Totals:		207,941 KBtu	1.581 KBtu/SqFt	\$6,818.39		

1/11/2021 5:27:45PM Page 86 of 107

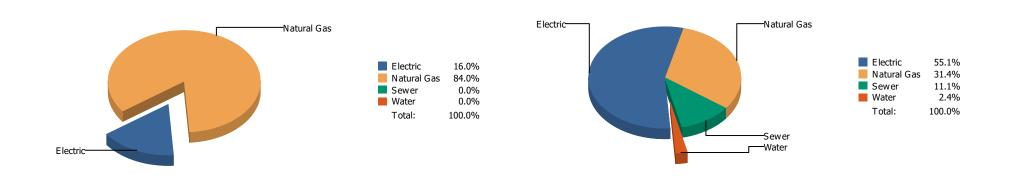




Commodity	Common Use	Energy Use	Energy Use / Area	Total Cost	Cost / Unit	Cost / Area
Place: [RUSK] RUSK	138 [BUILDING]					
Area: 67,240 SqFt						
Billing Period: Nov 2020						
ELECTRIC	13,116.00 kWh	44,752 KBtu	0.666 KBtu/SqFt	\$1,352.79	\$0.103 /kWh	\$0.020 /SqFt
NATURALGAS	360.00 CCF	37,080 KBtu	0.551 KBtu/SqFt	\$491.04	\$1.364 /CCF	\$0.007 /SqFt
SEWER	50.00 CCF			\$319.54	\$6.391 /CCF	\$0.005 /SqFt
WATER	48.00 CCF			\$255.92	\$5.332 /CCF	\$0.004 /SqFt
Totals:		81,832 KBtu	1.217 KBtu/SqFt	\$2,419.29		

1/11/2021 5:27:45PM Page 87 of 107






Commodity	Common Use	Energy Use	Energy Use / Area	Total Cost	Cost / Unit	Cost / Area
Place: [SAN-JAC] SAN JACI	NTO 139 [BUILDING]				
Area: 29,589 SqFt						
Billing Period: Nov 2020						
ELECTRIC	2,800.00 kWh	9,554 KBtu	0.323 KBtu/SqFt	\$677.42	\$0.242 /kWh	\$0.023 /SqFt
NATURALGAS	486.00 CCF	50,058 KBtu	1.692 KBtu/SqFt	\$385.66	\$0.794 /CCF	\$0.013 /SqFt
SEWER	14.00 CCF			\$136.01	\$9.715 /CCF	\$0.005 /SqFt
WATER	2.00 CCF			\$29.87	\$14.935 /CCF	\$0.001 /SqFt
Totals:		59,612 KBtu	2.015 KBtu/SqFt	\$1,228.96		

1/11/2021 5:27:45PM Page 88 of 107

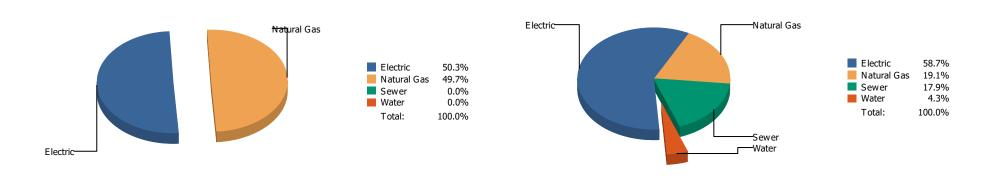




Commodity	Common Use	Energy Use	Energy Use / Area	Total Cost	Cost / Unit	Cost / Area
Place: [SCHUSTER] SCHUST	ER 140 [BUILDING]					
Area: 34,371 SqFt						
Billing Period: Nov 2020						
ELECTRIC	80.00 kWh	273 KBtu	0.008 KBtu/SqFt	\$201.67	\$2.521 /kWh	\$0.006 /SqFt
SEWER				\$105.77		\$0.003 /SqFt
WATER				\$25.17		\$0.001 /SqFt
Totals:		273 KBtu	0.008 KBtu/SqFt	\$332.61		

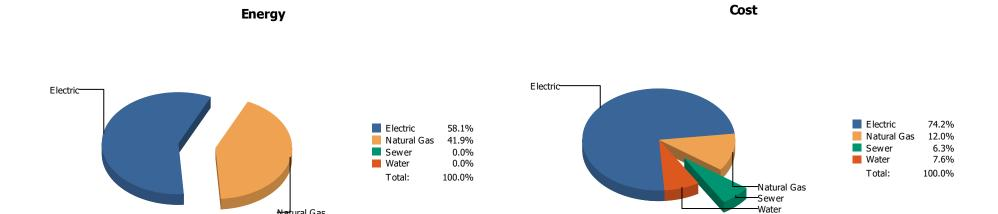
1/11/2021 5:27:45PM Page 89 of 107





Commodity	Common Use	Energy Use	Energy Use / Area	Total Cost	Cost / Unit	Cost / Area
Place: [STANTON] STANTON	141 [BUILDING]					
Area: 75,957 SqFt						
Billing Period: Nov 2020						
ELECTRIC	14,583.00 kWh	49,757 KBtu	0.655 KBtu/SqFt	\$1,672.96	\$0.115 /kWh	\$0.022 /SqFt
NATURALGAS	477.00 CCF	49,131 KBtu	0.647 KBtu/SqFt	\$544.53	\$1.142 /CCF	\$0.007 /SqFt
SEWER	149.00 CCF			\$511.67	\$3.434 /CCF	\$0.007 /SqFt
WATER	8.00 CCF			\$122.88	\$15.360 /CCF	\$0.002 /SqFt
Totals:		98,888 KBtu	1.302 KBtu/SqFt	\$2,852.04		

1/11/2021 5:27:45PM Page 90 of 107

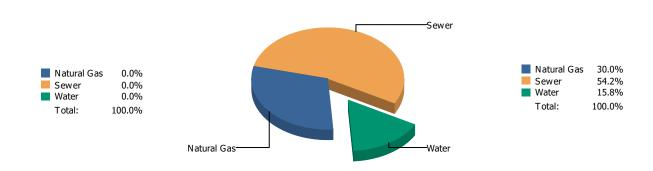


Natural Gas

Commodity	Common Use	Energy Use	Energy Use / Area	Total Cost	Cost / Unit	Cost / Area
Place: [SUNSET-HIGH_1]	SUNSET HIGH SCHOOL [BUI	ILDING]				
Area: 33,263 SqFt						
Billing Period: Nov 2020						
ELECTRIC	17,560.00 kWh	59,915 KBtu	1.801 KBtu/SqFt	\$2,196.37	\$0.125 /kWh	\$0.066 /SqFt
NATURALGAS	419.00 CCF	43,157 KBtu	1.297 KBtu/SqFt	\$355.03	\$0.847 /CCF	\$0.011 /SqFt
SEWER	37.00 CCF			\$185.69	\$5.019 /CCF	\$0.006 /SqFt
WATER	45.00 CCF			\$223.70	\$4.971 /CCF	\$0.007 /SqFt
Totals:		103,072 KBtu	3.099 KBtu/SqFt	\$2,960.79		

1/11/2021 5:27:45PM Page 91 of 107

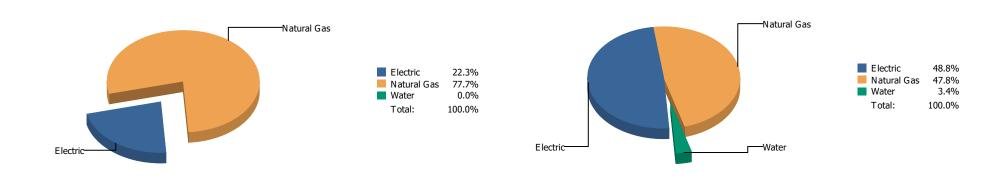




Commodity	Common Use	Energy Use	Energy Use / Area	Total Cost	Cost / Unit	Cost / Area
Place: [TELLES] R. TELLES	ACADEMY 027 [BUILDING	1				
Area: 38,000 SqFt		•				
Billing Period: Nov 2020						
NATURALGAS				\$162.96		\$0.004 /SqFt
SEWER	28.00 CCF			\$294.28	\$10.510 /CCF	\$0.008 /SqFt
WATER				\$85.95		\$0.002 /SqFt
Totals:				\$543.19		

1/11/2021 5:27:45PM Page 92 of 107

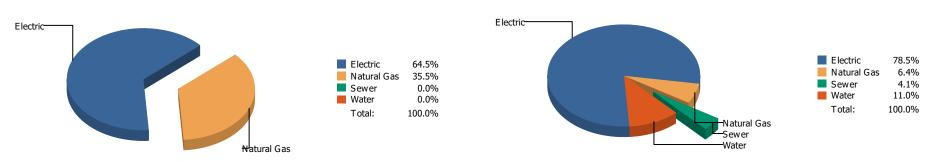




Commodity	Common Use	Energy Use	Energy Use / Area	Total Cost	Cost / Unit	Cost / Area
Place: [TERRACE] TERRACE	HILLS 048 [BUILDING	1				
Area: 138,021 SqFt						
Billing Period: Nov 2020						
ELECTRIC	9,450.00 kWh	32,243 KBtu	0.234 KBtu/SqFt	\$842.04	\$0.089 /kWh	\$0.006 /SqFt
NATURALGAS	1,092.00 CCF	112,476 KBtu	0.815 KBtu/SqFt	\$824.89	\$0.755 /CCF	\$0.006 /SqFt
WATER				\$59.49		\$0.000 /SqFt
Totals:		144,719 KBtu	1.049 KBtu/SqFt	\$1,726.42		

1/11/2021 5:27:45PM Page 93 of 107

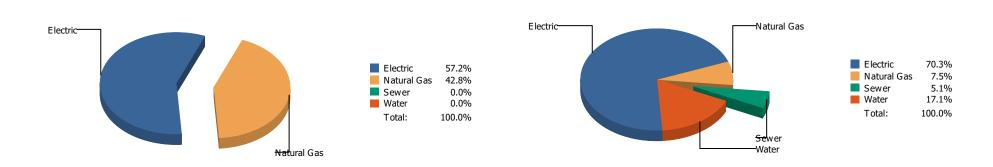




Commodity	Common Use	Energy Use	Energy Use / Area	Total Cost	Cost / Unit	Cost / Area
Place: [TIPPENELEMENTARY] TIPPIN ELEMENTARY	168 [BUILDING]				
Area: 88,360 SqFt						
Billing Period: Nov 2020						
ELECTRIC	60,120.00 kWh	205,129 KBtu	2.322 KBtu/SqFt	\$7,996.73	\$0.133 /kWh	\$0.091 /SqFt
NATURALGAS	1,095.00 CCF	112,785 KBtu	1.276 KBtu/SqFt	\$652.50	\$0.596 /CCF	\$0.007 /SqFt
SEWER	85.00 CCF			\$417.40	\$4.911 /CCF	\$0.005 /SqFt
WATER	163.00 CCF			\$1,116.32	\$6.849 /CCF	\$0.013 /SqFt
Totals:		317,914 KBtu	3.598 KBtu/SqFt	\$10,182.95		

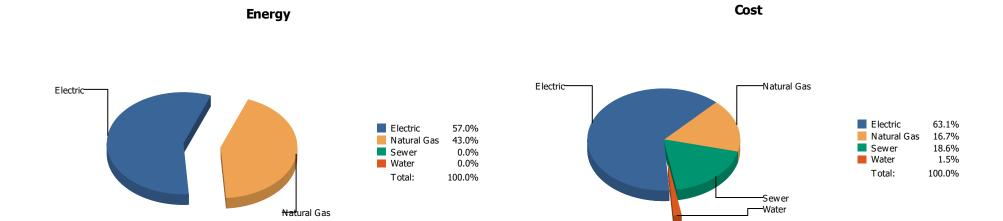
1/11/2021 5:27:45PM Page 94 of 107





Commodity	Common Use	Energy Use	Energy Use / Area	Total Cost	Cost / Unit	Cost / Area
Place: [TOMLEA_2] TOM LEA	A 178 [BUILDING]					
Area: 88,828 SqFt						
Billing Period: Nov 2020						
ELECTRIC	36,520.00 kWh	124,606 KBtu	1.403 KBtu/SqFt	\$5,335.72	\$0.146 /kWh	\$0.060 /SqFt
NATURALGAS	906.00 CCF	93,318 KBtu	1.051 KBtu/SqFt	\$569.78	\$0.629 /CCF	\$0.006 /SqFt
SEWER	72.00 CCF			\$389.32	\$5.407 /CCF	\$0.004 /SqFt
WATER	175.00 CCF			\$1,294.82	\$7.399 /CCF	\$0.015 /SqFt
Totals:		217,924 KBtu	2.453 KBtu/SqFt	\$7,589.64		

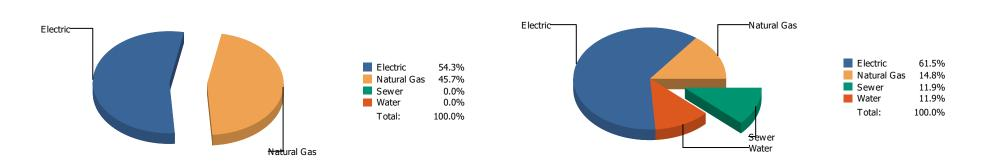
1/11/2021 5:27:45PM Page 95 of 107



Commodity	Common Use	Energy Use	Energy Use / Area	Total Cost	Cost / Unit	Cost / Area
Place: [TRAVIS] TRAVIS	143 [BUILDING]					
Area: 78,925 SqFt						
Billing Period: Nov 2020						
ELECTRIC	11,882.00 kWh	40,541 KBtu	0.514 KBtu/SqFt	\$1,129.04	\$0.095 /kWh	\$0.014 /SqFt
NATURALGAS	297.00 CCF	30,591 KBtu	0.388 KBtu/SqFt	\$299.17	\$1.007 /CCF	\$0.004 /SqFt
SEWER	66.00 CCF			\$332.39	\$5.036 /CCF	\$0.004 /SqFt
WATER	1.00 CCF			\$27.52	\$27.520 /CCF	\$0.000 /SqFt
Totals:		71,132 KBtu	0.901 KBtu/SqFt	\$1,788.12		

1/11/2021 5:27:45PM Page 96 of 107

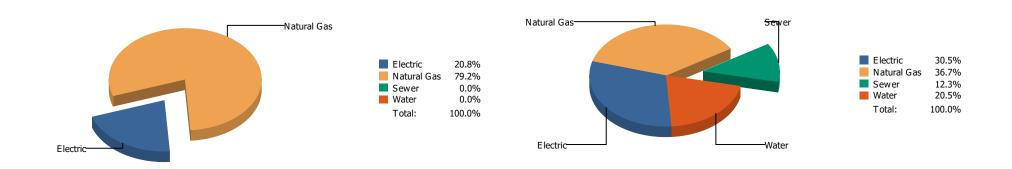




Commodity	Common Use	Energy Use	Energy Use / Area	Total Cost	Cost / Unit	Cost / Area
Place: [VILAS] VILAS	144 [BUILDING]					
Area: 66,992 SqFt						
Billing Period: Nov 2020						
ELECTRIC	17,814.00 kWh	60,781 KBtu	0.907 KBtu/SqFt	\$3,110.27	\$0.175 /kWh	\$0.046 /SqFt
NATURALGAS	497.00 CCF	51,191 KBtu	0.764 KBtu/SqFt	\$748.20	\$1.505 /CCF	\$0.011 /SqFt
SEWER	82.00 CCF			\$600.20	\$7.320 /CCF	\$0.009 /SqFt
WATER	96.00 CCF			\$602.27	\$6.274 /CCF	\$0.009 /SqFt
Totals:		111,972 KBtu	1.671 KBtu/SqFt	\$5,060.94		

1/11/2021 5:27:45PM Page 97 of 107






Commodity	Common Use	Energy Use	Energy Use / Area	Total Cost	Cost / Unit	Cost / Area
Place: [WAINWRIG] WAIN	WRIGHT 145 [BUI	LDING]				
Area: 38,227 SqFt						
Billing Period: Nov 2020						
ELECTRIC	6,300.00 kWh	21,496 KBtu	0.562 KBtu/SqFt	\$574.71	\$0.091 /kWh	\$0.015 /SqFt
NATURALGAS	797.00 CCF	82,091 KBtu	2.147 KBtu/SqFt	\$690.49	\$0.866 /CCF	\$0.018 /SqFt
SEWER	9.00 CCF			\$230.98	\$25.664 /CCF	\$0.006 /SqFt
WATER	64.00 CCF			\$386.30	\$6.036 /CCF	\$0.010 /SqFt
Totals:		103,587 KBtu	2.710 KBtu/SqFt	\$1,882.48		

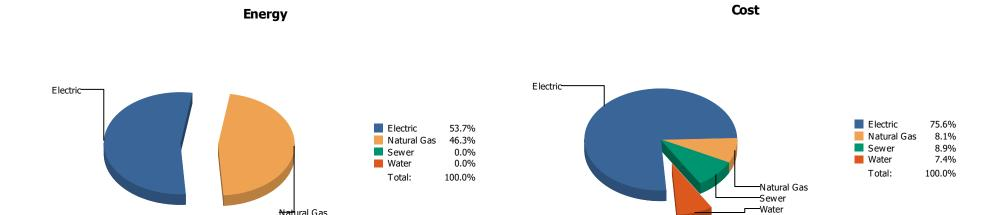
1/11/2021 5:27:45PM Page 98 of 107





Commodity	Common Use	Energy Use	Energy Use / Area	Total Cost	Cost / Unit	Cost / Area
Place: [WESTSIDE] WE	STSIDE TRANPORTATION	951 [BUILDING]				
Area: 4,040 SqFt						
Billing Period: Nov 2020						
ELECTRIC	2,341.00 kWh	7,987 KBtu	1.977 KBtu/SqFt	\$266.57	\$0.114 /kWh	\$0.066 /SqFt
Totals:		7,987 KBtu	1.977 KBtu/SqFt	\$266.57		

1/11/2021 5:27:45PM Page 99 of 107

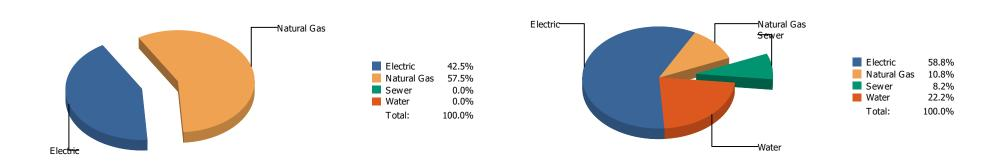


Natural Gas

Commodity	Common Use	Energy Use	Energy Use / Area	Total Cost	Cost / Unit	Cost / Area
Place: [W-HILLS] WESTERN	HILLS 146 [BUILDI	NG]				
Area: 77,753 SqFt						
Billing Period: Nov 2020						
ELECTRIC	24,840.00 kWh	84,754 KBtu	1.090 KBtu/SqFt	\$4,534.44	\$0.183 /kWh	\$0.058 /SqFt
NATURALGAS	709.00 CCF	73,027 KBtu	0.939 KBtu/SqFt	\$483.65	\$0.682 /CCF	\$0.006 /SqFt
SEWER	81.00 CCF			\$535.07	\$6.606 /CCF	\$0.007 /SqFt
WATER	16.00 CCF			\$444.12	\$27.758 /CCF	\$0.006 /SqFt
Totals:		157,781 KBtu	2.029 KBtu/SqFt	\$5,997.28		

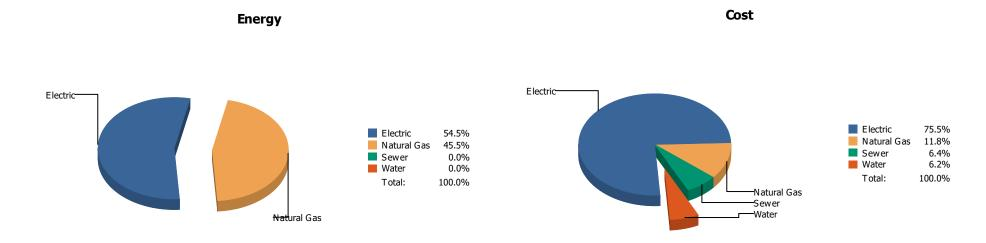
1/11/2021 5:27:45PM Page 100 of 107





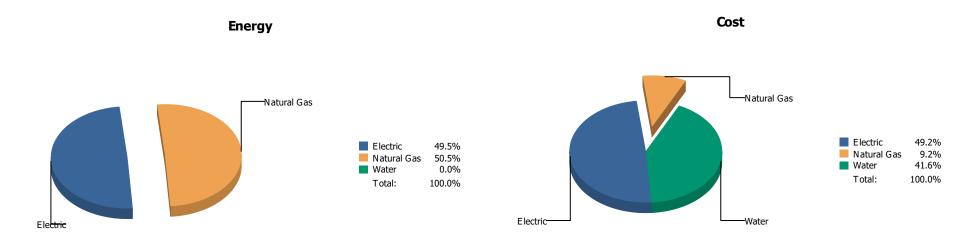
Commodity	Common Use	Energy Use	Energy Use / Area	Total Cost	Cost / Unit	Cost / Area
Place: [WHITAKER] WHITA	KER 153 [BUILD	ING]				
Area: 89,458 SqFt						
Billing Period: Nov 2020						
ELECTRIC	20,760.00 kWh	70,833 KBtu	0.792 KBtu/SqFt	\$3,170.13	\$0.153 /kWh	\$0.035 /SqFt
NATURALGAS	931.00 CCF	95,893 KBtu	1.072 KBtu/SqFt	\$580.69	\$0.624 /CCF	\$0.006 /SqFt
SEWER	48.00 CCF			\$443.25	\$9.234 /CCF	\$0.005 /SqFt
WATER	225.00 CCF			\$1,194.72	\$5.310 /CCF	\$0.013 /SqFt
Totals:		166,726 KBtu	1.864 KBtu/SqFt	\$5,388.79		

1/11/2021 5:27:45PM Page 101 of 107



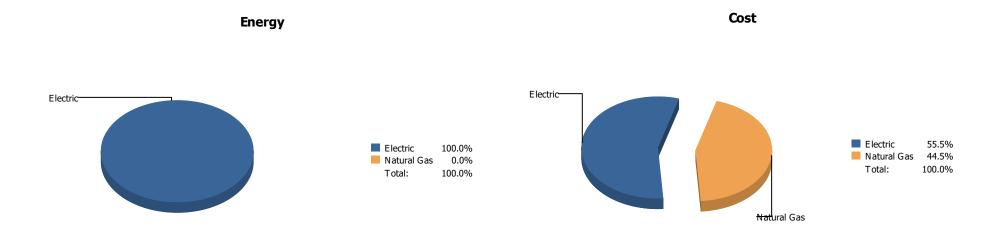
Commodity	Common Use	Energy Use	Energy Use / Area	Total Cost	Cost / Unit	Cost / Area
Place: [WHITE] ZACH WHIT	TE ELEMENTARY NEW-1997	[BUILDING]				
Area: 92,458 SqFt						
Billing Period: Nov 2020						
ELECTRIC	31,500.00 kWh	107,478 KBtu	1.162 KBtu/SqFt	\$4,575.64	\$0.145 /kWh	\$0.049 /SqFt
NATURALGAS	872.00 CCF	89,816 KBtu	0.971 KBtu/SqFt	\$717.69	\$0.823 /CCF	\$0.008 /SqFt
SEWER	82.00 CCF			\$388.66	\$4.740 /CCF	\$0.004 /SqFt
WATER	74.00 CCF			\$377.89	\$5.107 /CCF	\$0.004 /SqFt
Totals:		197,294 KBtu	2.134 KBtu/SqFt	\$6,059.88		

1/11/2021 5:27:45PM Page 102 of 107



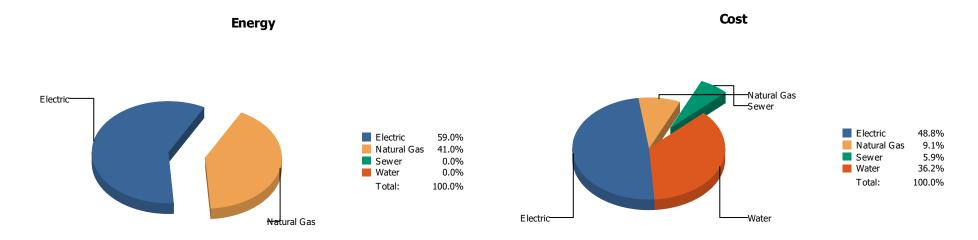
Commodity	Common Use	Energy Use	Energy Use / Area	Total Cost	Cost / Unit	Cost / Area
Place: [WIGGS] WIGGS	052 [BUILDING]					
Area: 110,689 SqFt						
Billing Period: Nov 2020						
ELECTRIC	18,280.00 kWh	62,371 KBtu	0.563 KBtu/SqFt	\$2,369.74	\$0.130 /kWh	\$0.021 /SqFt
NATURALGAS	618.00 CCF	63,654 KBtu	0.575 KBtu/SqFt	\$443.86	\$0.718 /CCF	\$0.004 /SqFt
WATER	269.00 CCF			\$2,005.79	\$7.456 /CCF	\$0.018 /SqFt
Totals:		126,025 KBtu	1.139 KBtu/SqFt	\$4,819.39		

1/11/2021 5:27:45PM Page 103 of 107



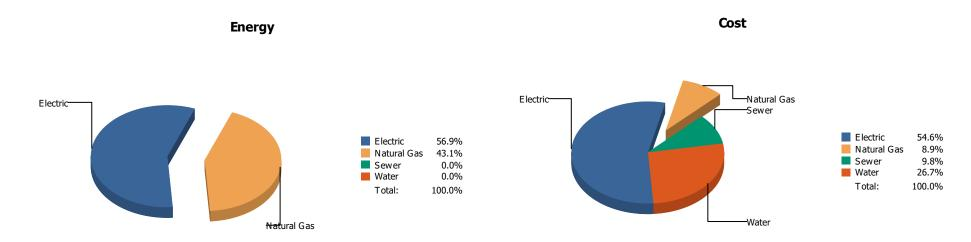
Commodity	Common Use	Energy Use	Energy Use / Area	Total Cost	Cost / Unit	Cost / Area			
Place: [ZANEGREYWAREHOUSE] ZANE GREY WAREHOUSE [BUILDING]									
Area: 0 SqFt									
Billing Period: Nov 2020									
ELECTRIC	637.00 kWh	2,173 KBtu		\$203.06	\$0.319 /kWh				
NATURALGAS				\$162.96					
Totals:		2,173 KBtu		\$366.02					

1/11/2021 5:27:45PM Page 104 of 107



Commodity	Common Use	Energy Use	Energy Use / Area	Total Cost	Cost / Unit	Cost / Area
Place: [ZAVALA] ZAVALA	148 [BUILDING]					
Area: 53,356 SqFt						
Billing Period: Nov 2020						
ELECTRIC	12,378.00 kWh	42,234 KBtu	0.792 KBtu/SqFt	\$1,577.36	\$0.127 /kWh	\$0.029 /SqFt
NATURALGAS	285.00 CCF	29,355 KBtu	0.550 KBtu/SqFt	\$293.67	\$1.030 /CCF	\$0.006 /SqFt
SEWER	40.00 CCF			\$192.17	\$4.804 /CCF	\$0.004 /SqFt
WATER	172.00 CCF			\$1,171.01	\$6.808 /CCF	\$0.022 /SqFt
Totals:		71,589 KBtu	1.342 KBtu/SqFt	\$3,234.21		

1/11/2021 5:27:45PM Page 105 of 107



Commodity	Common Use	Energy Use	Energy Use / Area	Total Cost	Cost / Unit	Cost / Area
Place Summary Report						
Area: 10,731,292 SqFt						
Billing Period: Nov 2020						
ELECTRIC	3,003,642.00 kWh	10,248,427 KBtu	0.955 KBtu/SqFt	\$369,151.74	\$0.123 /kWh	\$0.034 /SqFt
NATURALGAS	75,239.00 CCF	7,749,617 KBtu	0.712 KBtu/SqFt	\$59,954.17	\$0.797 /CCF	\$0.006 /SqFt
SEWER	17,353.00 CCF			\$66,472.13	\$3.831 /CCF	\$0.006 /SqFt
WATER	35,578.00 CCF			\$180,257.17	\$5.067 /CCF	\$0.017 /SqFt
Totals:		17,998,044 KBtu	1.666 KBtu/SqFt	\$675,835.21		

^{*} Please note per area calculations only include buildings with a floor area greater than 0.

1/11/2021 5:27:45PM Page 106 of 107

Requested by: eagarci2

Client version: Report version: 9

Filters: Meters in Building Name: Not one of ZACH WHITE MODULAR SCHOOL 147 START SCHOOL EARLY 1 DAY VALUE STADIUM RATE CHANGES SKY PARK IB1 S

KY PARK I 200¦SKY PARK¦ROOSEVELT 137¦REMCON COTTAGES¦PARKDALE COTTAGES 957¦NORTHEAST BOOK DEPOSITORY 814¦NEW

COMPUTERS SINCE JUNE 1990¦Lighting|HERCULES COTTAGES 141A|CANYON HILLS PORTABLES|Butterfield Trail Warehouse|BRANON COTTAGES 955

|BLUE FLAME BLDG.|BARCELONA COTTAGES|ALL REFUNDS AND REBATES; ; Bill is Void Equals 0; Account is Active Equals 1; Bill is from External Vendor Equals 1; ;

Billing Period Equals Nov 2020

Record count: 0

1/11/2021 5:27:45PM Page 107 of 107