


Commodity	Common Use	Energy Use	Energy Use / Area	Total Cost	Cost / Unit	Cost / Area
Place Summary Report						
Area: 10,552,862 SqFt						
Billing Period: Dec 2021						
ELECTRIC	4,307,741.00 kWh	14,698,012 KBtu	1.362 KBtu/SqFt	\$622,709.59	\$0.145 /kWh	\$0.058 /SqFt
NATURALGAS	160,566.00 CCF	16,538,298 KBtu	1.555 KBtu/SqFt	\$158,584.49	\$0.988 /CCF	\$0.015 /SqFt
SEWER	11,641.00 CCF			\$57,455.12	\$4.936 /CCF	\$0.005 /SqFt
WATER	25,105.00 CCF			\$118,505.80	\$4.720 /CCF	\$0.011 /SqFt
Totals:		31,236,310 KBtu	2.917 KBtu/SqFt	\$957,255.00		

^{*} Please note per area calculations only include buildings with a floor area greater than 0.

2/6/2022 3:09:30PM Page 106 of 107

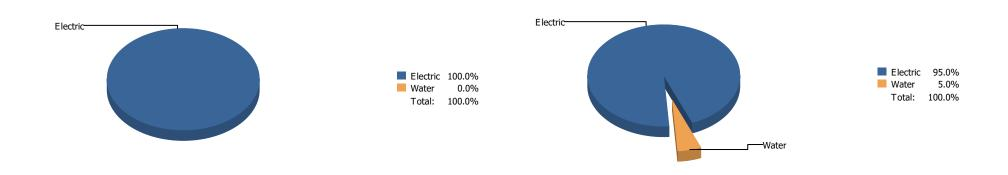




Commodity	Common Use	Energy Use	Energy Use / Area	Total Cost	Cost / Unit	Cost / Area
Place: [ALAMO] ALAMO	101 [BUILDING]					
Area: 58,978 SqFt						
Billing Period: Dec 2021						
ELECTRIC	4,000.00 kWh	13,648 KBtu	0.231 KBtu/SqFt	\$449.69	\$0.112 /kWh	\$0.008 /SqFt
Totals:		13,648 KBtu	0.231 KBtu/SqFt	\$449.69		

2/6/2022 3:09:30PM Page 1 of 107

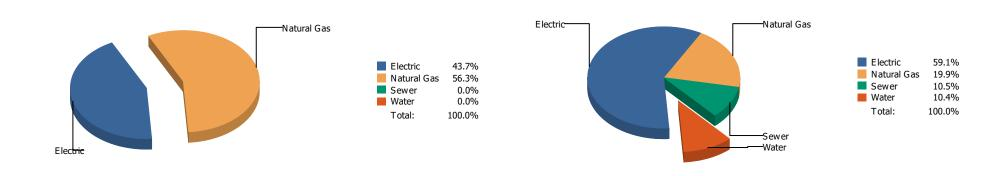




Commodity	Common Use	Energy Use	Energy Use / Area	Total Cost	Cost / Unit	Cost / Area
Place: [ALTA] ALTA VISTA	102 [BUILDING]					
Area: 68,463 SqFt						
Billing Period: Dec 2021						
ELECTRIC	4,800.00 kWh	16,378 KBtu	0.239 KBtu/SqFt	\$496.57	\$0.103 /kWh	\$0.007 /SqFt
WATER	0.00 CCF			\$26.25	\$0.000 /CCF	\$0.000 /SqFt
Totals:		16,378 KBtu	0.239 KBtu/SqFt	\$522.82		

2/6/2022 3:09:30PM Page 2 of 107

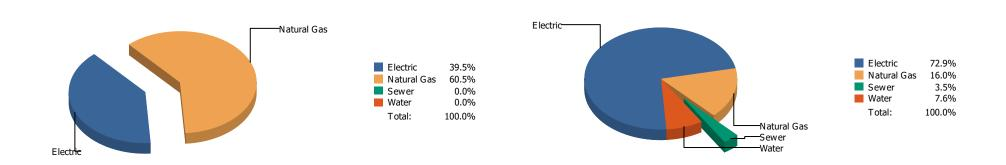




Commodity	Common Use	Energy Use	Energy Use / Area	Total Cost	Cost / Unit	Cost / Area
Place: [ANDRESS] ANDRESS	001 [BUILDING]					
Area: 266,968 SqFt						
Billing Period: Dec 2021						
ELECTRIC	131,769.00 kWh	449,596 KBtu	1.684 KBtu/SqFt	\$17,570.57	\$0.133 /kWh	\$0.065 /SqFt
NATURALGAS	5,626.00 CCF	579,478 KBtu	2.171 KBtu/SqFt	\$5,923.06	\$1.053 /CCF	\$0.022 /SqFt
SEWER	1,147.00 CCF			\$3,129.19	\$2.728 /CCF	\$0.012 /SqFt
WATER	1,036.00 CCF			\$3,099.01	\$2.991 /CCF	\$0.012 /SqFt
Totals:		1,029,074 KBtu	3.855 KBtu/SqFt	\$29,721.83		

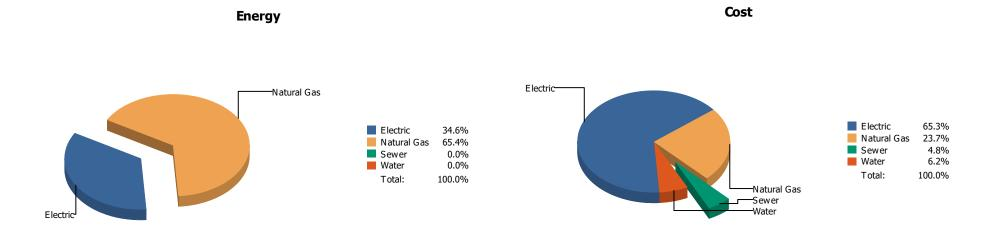
2/6/2022 3:09:30PM Page 3 of 107





Commodity	Common Use	Energy Use	Energy Use / Area	Total Cost	Cost / Unit	Cost / Area
Place: [AOY] AOY	103 [BUILDING]					
Area: 105,486 SqFt						
Billing Period: Dec 2021						
ELECTRIC	42,528.00 kWh	145,106 KBtu	1.376 KBtu/SqFt	\$9,306.44	\$0.219 /kWh	\$0.088 /SqFt
NATURALGAS	2,159.00 CCF	222,377 KBtu	2.108 KBtu/SqFt	\$2,042.29	\$0.946 /CCF	\$0.019 /SqFt
SEWER	34.00 CCF			\$442.11	\$13.003 /CCF	\$0.004 /SqFt
WATER	102.00 CCF			\$975.32	\$9.562 /CCF	\$0.009 /SqFt
Totals:		367,483 KBtu	3.484 KBtu/SqFt	\$12,766.16		

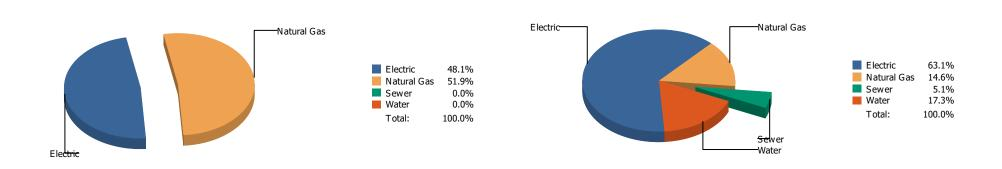
2/6/2022 3:09:30PM Page 4 of 107



Commodity	Common Use	Energy Use	Energy Use / Area	Total Cost	Cost / Unit	Cost / Area
Place: [ARMENDARIZ_1]	ARMENDARIZ MIDDLE SCHOOL	OL [BUILDING]				
Area: 133,779 SqFt						
Billing Period: Dec 2021						
ELECTRIC	66,500.00 kWh	226,898 KBtu	1.696 KBtu/SqFt	\$9,291.40	\$0.140 /kWh	\$0.069 /SqFt
NATURALGAS	4,169.00 CCF	429,407 KBtu	3.210 KBtu/SqFt	\$3,376.27	\$0.810 /CCF	\$0.025 /SqFt
SEWER	144.00 CCF			\$684.11	\$4.751 /CCF	\$0.005 /SqFt
WATER	155.00 CCF			\$887.87	\$5.728 /CCF	\$0.007 /SqFt
Totals:		656,305 KBtu	4.906 KBtu/SqFt	\$14,239.65		

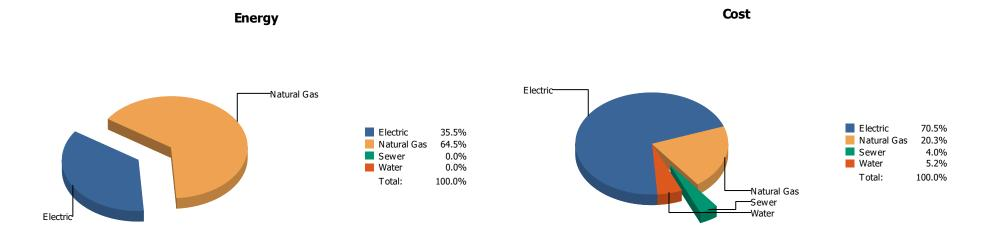
2/6/2022 3:09:30PM Page 5 of 107





Commodity	Common Use	Energy Use	Energy Use / Area	Total Cost	Cost / Unit	Cost / Area
Place: [AUSTIN] AUSTIN	002 [BUILDING]					
Area: 269,216 SqFt						
Billing Period: Dec 2021						
ELECTRIC	95,479.00 kWh	325,774 KBtu	1.210 KBtu/SqFt	\$13,884.96	\$0.145 /kWh	\$0.051 /SqFt
NATURALGAS	3,411.00 CCF	351,333 KBtu	1.305 KBtu/SqFt	\$3,210.77	\$0.941 /CCF	\$0.012 /SqFt
SEWER	76.00 CCF			\$1,117.60	\$14.705 /CCF	\$0.004 /SqFt
WATER	573.00 CCF			\$3,798.72	\$6.630 /CCF	\$0.014 /SqFt
Totals:		677,107 KBtu	2.515 KBtu/SqFt	\$22,012.05		

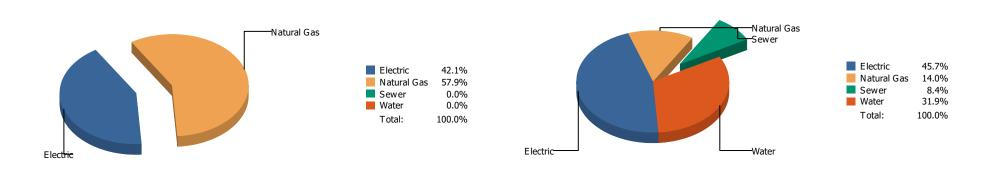
2/6/2022 3:09:30PM Page 6 of 107



Commodity	Common Use	Energy Use	Energy Use / Area	Total Cost	Cost / Unit	Cost / Area
Place: [BARRON ELEMENTAR	RY] Barron Elementary 165 [BU	JILDING]				
Area: 87,818 SqFt						
Billing Period: Dec 2021						
ELECTRIC	48,925.00 kWh	166,932 KBtu	1.901 KBtu/SqFt	\$8,502.81	\$0.174 /kWh	\$0.097 /SqFt
NATURALGAS	2,950.00 CCF	303,850 KBtu	3.460 KBtu/SqFt	\$2,453.57	\$0.832 /CCF	\$0.028 /SqFt
SEWER	33.00 CCF			\$480.20	\$14.552 /CCF	\$0.005 /SqFt
WATER	47.00 CCF			\$621.48	\$13.223 /CCF	\$0.007 /SqFt
Totals:		470,782 KBtu	5.361 KBtu/SqFt	\$12,058.06		

2/6/2022 3:09:30PM Page 7 of 107






Commodity	Common Use	Energy Use	Energy Use / Area	Total Cost	Cost / Unit	Cost / Area
Place: [BASSETT] BASSETT	049 [BUILDING]					
Area: 174,250 SqFt						
Billing Period: Dec 2021						
ELECTRIC	43,550.00 kWh	148,593 KBtu	0.853 KBtu/SqFt	\$6,257.54	\$0.144 /kWh	\$0.036 /SqFt
NATURALGAS	1,984.00 CCF	204,352 KBtu	1.173 KBtu/SqFt	\$1,909.81	\$0.963 /CCF	\$0.011 /SqFt
SEWER	415.00 CCF			\$1,151.48	\$2.775 /CCF	\$0.007 /SqFt
WATER	1,386.00 CCF			\$4,362.90	\$3.148 /CCF	\$0.025 /SqFt
Totals:		352,945 KBtu	2.026 KBtu/SqFt	\$13,681.73		

2/6/2022 3:09:30PM Page 8 of 107

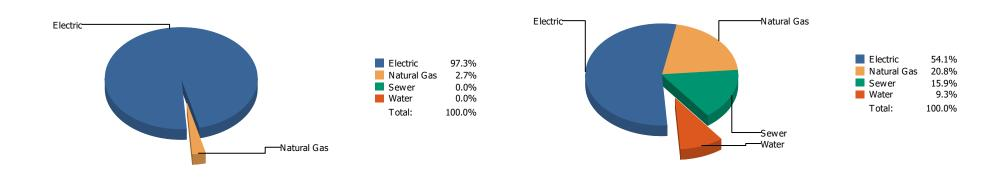




Commodity	Common Use	Energy Use	Energy Use / Area	Total Cost	Cost / Unit	Cost / Area
Place: [BEALL] BEALL	104 [BUILDING]					
Area: 74,454 SqFt						
Billing Period: Dec 2021						
ELECTRIC	1,188.00 kWh	4,053 KBtu	0.054 KBtu/SqFt	\$186.32	\$0.157 /kWh	\$0.002 /SqFt
Totals:		4,053 KBtu	0.054 KBtu/SqFt	\$186.32		

2/6/2022 3:09:30PM Page 9 of 107

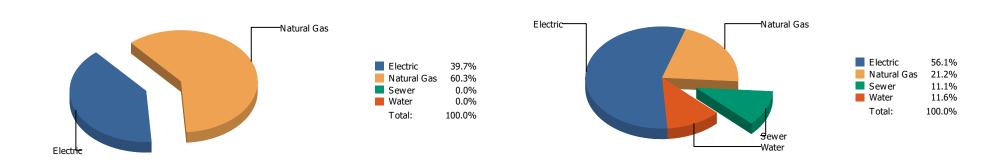




Commodity	Common Use	Energy Use	Energy Use / Area	Total Cost	Cost / Unit	Cost / Area
Place: [BLISS] BLISS	105 [BUILDING]					
Area: 78,820 SqFt						
Billing Period: Dec 2021						
ELECTRIC	20,928.00 kWh	71,406 KBtu	0.906 KBtu/SqFt	\$3,146.99	\$0.150 /kWh	\$0.040 /SqFt
NATURALGAS	19.00 CCF	1,957 KBtu	0.025 KBtu/SqFt	\$1,207.30	\$63.542 /CCF	\$0.015 /SqFt
SEWER	311.00 CCF			\$922.68	\$2.967 /CCF	\$0.012 /SqFt
WATER	125.00 CCF			\$540.45	\$4.324 /CCF	\$0.007 /SqFt
Totals:		73,363 KBtu	0.931 KBtu/SqFt	\$5,817.42		

2/6/2022 3:09:30PM Page 10 of 107

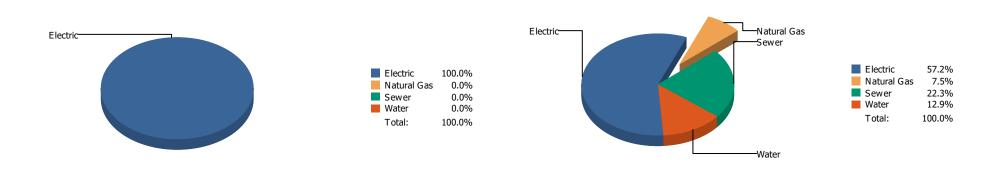




Commodity	Common Use	Energy Use	Energy Use / Area	Total Cost	Cost / Unit	Cost / Area
Place: [BOND_2] BOND	160 [BUILDING]					
Area: 89,988 SqFt						
Billing Period: Dec 2021						
ELECTRIC	26,416.00 kWh	90,131 KBtu	1.002 KBtu/SqFt	\$3,753.82	\$0.142 /kWh	\$0.042 /SqFt
NATURALGAS	1,328.00 CCF	136,784 KBtu	1.520 KBtu/SqFt	\$1,419.70	\$1.069 /CCF	\$0.016 /SqFt
SEWER	181.00 CCF			\$744.57	\$4.114 /CCF	\$0.008 /SqFt
WATER	158.00 CCF			\$776.37	\$4.914 /CCF	\$0.009 /SqFt
Totals:		226,915 KBtu	2.522 KBtu/SqFt	\$6,694.46		

2/6/2022 3:09:30PM Page 11 of 107

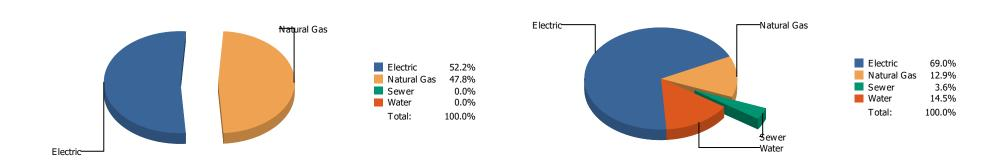




Commodity	Common Use	Energy Use	Energy Use / Area	Total Cost	Cost / Unit	Cost / Area
Place: [BONHAM] BONHAM	106 [BUILDING]					
Area: 53,522 SqFt						
Billing Period: Dec 2021						
ELECTRIC	10,079.00 kWh	34,390 KBtu	0.643 KBtu/SqFt	\$1,484.72	\$0.147 /kWh	\$0.028 /SqFt
NATURALGAS	0.00 CCF	0 KBtu	0.000 KBtu/SqFt	\$194.75	\$0.000 /CCF	\$0.004 /SqFt
SEWER	145.00 CCF			\$578.63	\$3.991 /CCF	\$0.011 /SqFt
WATER	63.00 CCF			\$335.62	\$5.327 /CCF	\$0.006 /SqFt
Totals:		34,390 KBtu	0.643 KBtu/SqFt	\$2,593.72		

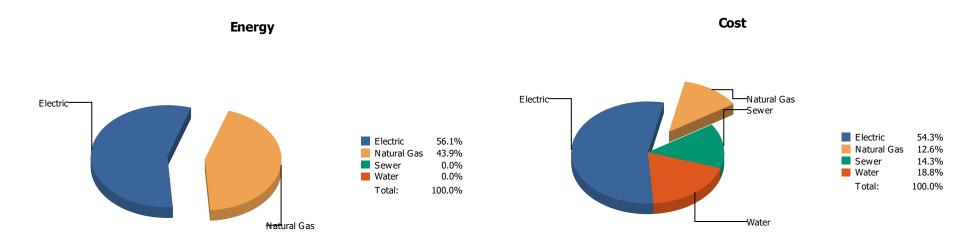
2/6/2022 3:09:30PM Page 12 of 107





Commodity	Common Use	Energy Use	Energy Use / Area	Total Cost	Cost / Unit	Cost / Area
Place: [BOWIE] BOWIE	003 [BUILDING]					
Area: 282,931 SqFt						
Billing Period: Dec 2021						
ELECTRIC	160,203.00 kWh	546,613 KBtu	1.932 KBtu/SqFt	\$21,919.76	\$0.137 /kWh	\$0.077 /SqFt
NATURALGAS	4,862.00 CCF	500,786 KBtu	1.770 KBtu/SqFt	\$4,102.15	\$0.844 /CCF	\$0.014 /SqFt
SEWER	192.00 CCF			\$1,136.08	\$5.917 /CCF	\$0.004 /SqFt
WATER	1,279.00 CCF			\$4,605.34	\$3.601 /CCF	\$0.016 /SqFt
Totals:		1,047,399 KBtu	3.702 KBtu/SqFt	\$31,763.33		

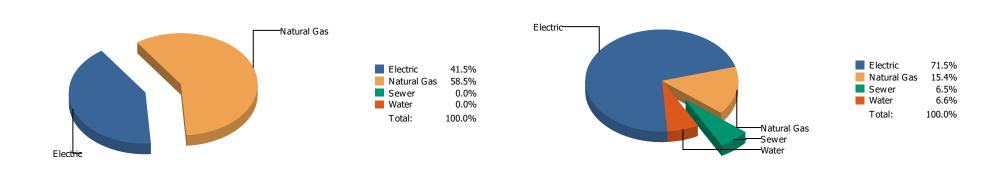
2/6/2022 3:09:30PM Page 13 of 107



Commodity	Common Use	Energy Use	Energy Use / Area	Total Cost	Cost / Unit	Cost / Area
Place: [BRADLEY] BRADLEY	158 [BUILDING]					
Area: 59,142 SqFt						
Billing Period: Dec 2021						
ELECTRIC	34,080.00 kWh	116,281 KBtu	1.966 KBtu/SqFt	\$3,782.07	\$0.111 /kWh	\$0.064 /SqFt
NATURALGAS	884.00 CCF	91,052 KBtu	1.540 KBtu/SqFt	\$877.85	\$0.993 /CCF	\$0.015 /SqFt
SEWER	122.00 CCF			\$996.42	\$8.167 /CCF	\$0.017 /SqFt
WATER	183.00 CCF			\$1,306.28	\$7.138 /CCF	\$0.022 /SqFt
Totals:		207,333 KBtu	3.506 KBtu/SqFt	\$6,962.62		

2/6/2022 3:09:30PM Page 14 of 107

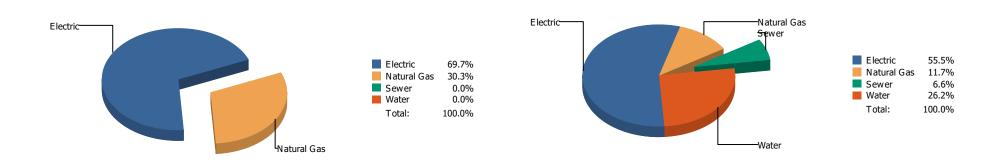




Commodity	Common Use	Energy Use	Energy Use / Area	Total Cost	Cost / Unit	Cost / Area
Place: [BROWN] BROWN M	IDDLE SCHOOL 056 [BUILDING	G]				
Area: 173,263 SqFt						
Billing Period: Dec 2021						
ELECTRIC	70,000.00 kWh	238,840 KBtu	1.378 KBtu/SqFt	\$12,539.24	\$0.179 /kWh	\$0.072 /SqFt
NATURALGAS	3,271.00 CCF	336,913 KBtu	1.945 KBtu/SqFt	\$2,698.20	\$0.825 /CCF	\$0.016 /SqFt
SEWER	349.00 CCF			\$1,135.11	\$3.252 /CCF	\$0.007 /SqFt
WATER	300.00 CCF			\$1,152.84	\$3.843 /CCF	\$0.007 /SqFt
Totals:		575,753 KBtu	3.323 KBtu/SqFt	\$17,525.39		

2/6/2022 3:09:30PM Page 15 of 107






Commodity	Common Use	Energy Use	Energy Use / Area	Total Cost	Cost / Unit	Cost / Area
Place: [BURGES] BURGES	004 [BUILDING]					
Area: 241,219 SqFt						
Billing Period: Dec 2021						
ELECTRIC	73,411.00 kWh	250,478 KBtu	1.038 KBtu/SqFt	\$7,491.45	\$0.102 /kWh	\$0.031 /SqFt
NATURALGAS	1,056.00 CCF	108,768 KBtu	0.451 KBtu/SqFt	\$1,585.75	\$1.502 /CCF	\$0.006 /SqFt
SEWER	40.00 CCF			\$895.39	\$22.385 /CCF	\$0.004 /SqFt
WATER	512.00 CCF			\$3,535.86	\$6.906 /CCF	\$0.015 /SqFt
Totals:		359,246 KBtu	1.489 KBtu/SqFt	\$13,508.45		

2/6/2022 3:09:30PM Page 16 of 107

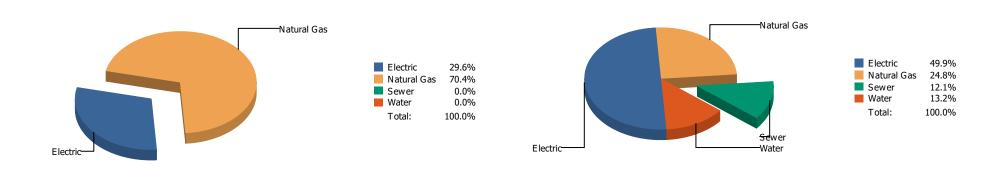




Commodity	Common Use	Energy Use	Energy Use / Area	Total Cost	Cost / Unit	Cost / Area
Place: [BURLESON] BURLES	ON 107 [BUILDING]				
Area: 73,772 SqFt						
Billing Period: Dec 2021						
ELECTRIC	1,228.00 kWh	4,190 KBtu	0.057 KBtu/SqFt	\$202.52	\$0.165 /kWh	\$0.003 /SqFt
Totals:		4,190 KBtu	0.057 KBtu/SqFt	\$202.52		

2/6/2022 3:09:30PM Page 17 of 107

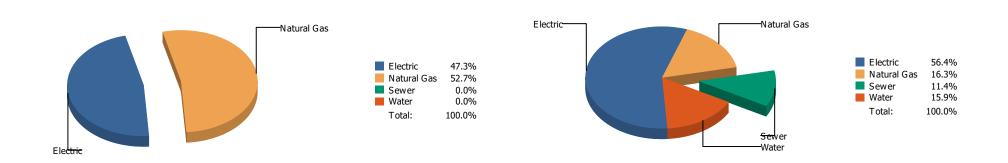




Commodity	Common Use	Energy Use	Energy Use / Area	Total Cost	Cost / Unit	Cost / Area
Place: [BURNET] BURNET	108 [BUILDING]					
Area: 50,520 SqFt						
Billing Period: Dec 2021						
ELECTRIC	13,677.00 kWh	46,666 KBtu	0.924 KBtu/SqFt	\$2,455.70	\$0.180 /kWh	\$0.048 /SqFt
NATURALGAS	1,077.00 CCF	110,931 KBtu	2.196 KBtu/SqFt	\$1,222.48	\$1.135 /CCF	\$0.024 /SqFt
SEWER	172.00 CCF			\$594.18	\$3.455 /CCF	\$0.012 /SqFt
WATER	170.00 CCF			\$648.62	\$3.815 /CCF	\$0.013 /SqFt
Totals:		157,597 KBtu	3.119 KBtu/SqFt	\$4,920.98		

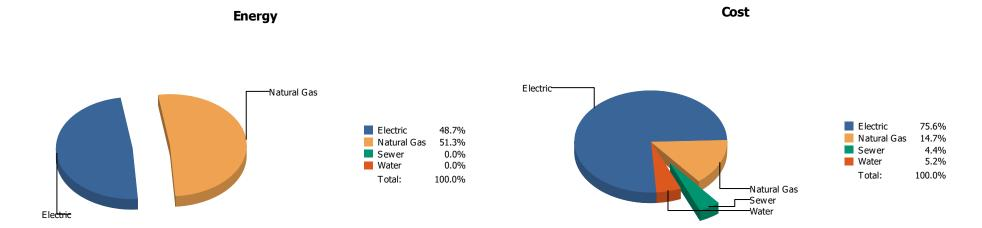
2/6/2022 3:09:30PM Page 18 of 107





Commodity	Common Use	Energy Use	Energy Use / Area	Total Cost	Cost / Unit	Cost / Area
Place: [CANYON-HILLS]	CANYON HILLS	043 [BUILDING]				
Area: 133,149 SqFt						
Billing Period: Dec 2021						
ELECTRIC	30,950.00 kWh	105,601 KBtu	0.793 KBtu/SqFt	\$4,402.45	\$0.142 /kWh	\$0.033 /SqFt
NATURALGAS	1,144.00 CCF	117,832 KBtu	0.885 KBtu/SqFt	\$1,276.36	\$1.116 /CCF	\$0.010 /SqFt
SEWER	70.00 CCF			\$888.62	\$12.695 /CCF	\$0.007 /SqFt
WATER	188.00 CCF			\$1,244.37	\$6.619 /CCF	\$0.009 /SqFt
Totals:		223,433 KBtu	1.678 KBtu/SqFt	\$7,811.80		

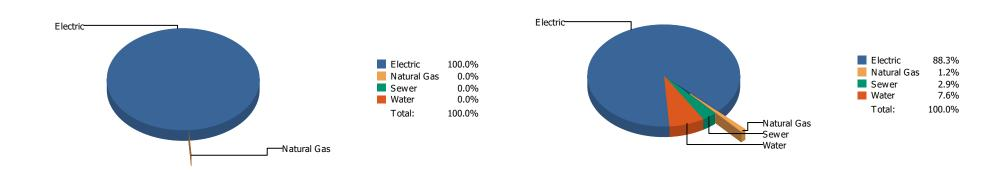
2/6/2022 3:09:30PM Page 19 of 107



Commodity	Common Use	Energy Use	Energy Use / Area	Total Cost	Cost / Unit	Cost / Area
Place: [CAREER] CAREER AI	ND TECHNOLOGY [BUILDING]					
Area: 146,485 SqFt						
Billing Period: Dec 2021						
ELECTRIC	55,622.00 kWh	189,782 KBtu	1.296 KBtu/SqFt	\$8,661.75	\$0.156 /kWh	\$0.059 /SqFt
NATURALGAS	1,944.00 CCF	200,232 KBtu	1.367 KBtu/SqFt	\$1,683.79	\$0.866 /CCF	\$0.011 /SqFt
SEWER	82.00 CCF			\$504.62	\$6.154 /CCF	\$0.003 /SqFt
WATER	101.00 CCF			\$599.75	\$5.938 /CCF	\$0.004 /SqFt
Totals:		390,014 KBtu	2.662 KBtu/SqFt	\$11,449.91		

2/6/2022 3:09:30PM Page 20 of 107

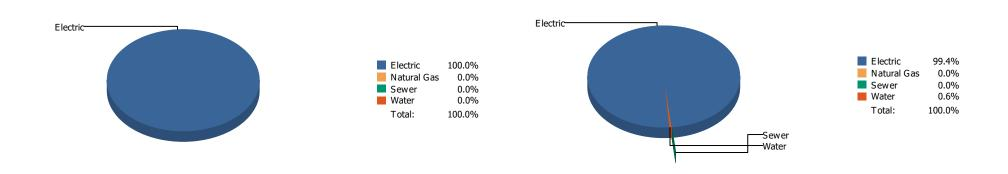




Commodity	Common Use	Energy Use	Energy Use / Area	Total Cost	Cost / Unit	Cost / Area
Place: [CENTRAL_OFFICE_S	TANTON] CENTRAL OFFICE ST	ANTON [BUILDING]				
Area: 79,813 SqFt						
Billing Period: Dec 2021						
ELECTRIC	102,339.00 kWh	349,181 KBtu	4.375 KBtu/SqFt	\$14,305.09	\$0.140 /kWh	\$0.179 /SqFt
NATURALGAS	1.00 CCF	103 KBtu	0.001 KBtu/SqFt	\$195.81	\$195.810 /CCF	\$0.002 /SqFt
SEWER	48.00 CCF			\$472.91	\$9.852 /CCF	\$0.006 /SqFt
WATER	89.00 CCF			\$1,230.85	\$13.830 /CCF	\$0.015 /SqFt
Totals:		349,284 KBtu	4.376 KBtu/SqFt	\$16,204.66		

2/6/2022 3:09:30PM Page 21 of 107

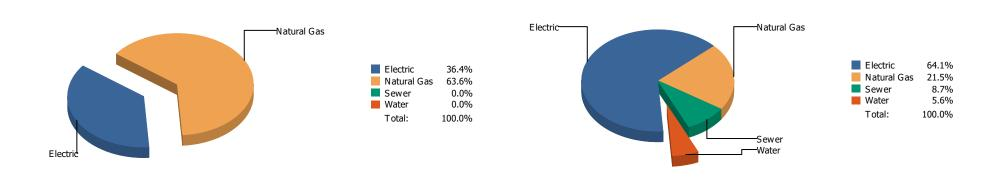




Commodity	Common Use	Energy Use	Energy Use / Area	Total Cost	Cost / Unit	Cost / Area
Place: [CHAPIN] CHAPIN	012 [BUILDING]					
Area: 273,727 SqFt						
Billing Period: Dec 2021						
ELECTRIC	201,289.00 kWh	686,798 KBtu	2.509 KBtu/SqFt	\$29,073.94	\$0.144 /kWh	\$0.106 /SqFt
NATURALGAS	0.00 CCF	0 KBtu	0.000 KBtu/SqFt	\$0.00	\$0.000 /CCF	\$0.000 /SqFt
SEWER	1.00 CCF			\$10.41	\$10.410 /CCF	\$0.000 /SqFt
WATER	17.00 CCF			\$166.64	\$9.802 /CCF	\$0.001 /SqFt
Totals:		686,798 KBtu	2.509 KBtu/SqFt	\$29,250.99		

2/6/2022 3:09:30PM Page 22 of 107

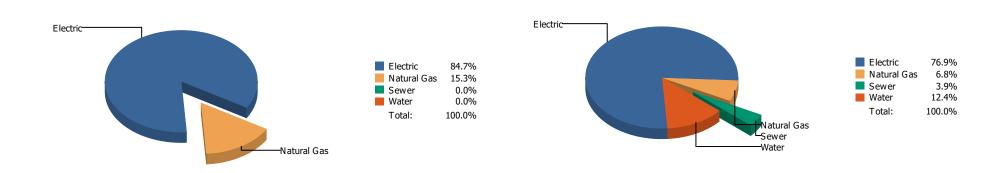




Commodity	Common Use	Energy Use	Energy Use / Area	Total Cost	Cost / Unit	Cost / Area
Place: [CHARLES] H.E. CHAI	RLES 045 [BUILDING	1				
Area: 107,867 SqFt						
Billing Period: Dec 2021						
ELECTRIC	46,308.00 kWh	158,003 KBtu	1.465 KBtu/SqFt	\$7,288.83	\$0.157 /kWh	\$0.067 /SqFt
NATURALGAS	2,684.00 CCF	276,452 KBtu	2.563 KBtu/SqFt	\$2,447.80	\$0.912 /CCF	\$0.023 /SqFt
SEWER	281.00 CCF			\$985.51	\$3.507 /CCF	\$0.009 /SqFt
WATER	97.00 CCF			\$641.37	\$6.612 /CCF	\$0.006 /SqFt
Totals:		434,455 KBtu	4.028 KBtu/SqFt	\$11,363.51		

2/6/2022 3:09:30PM Page 23 of 107

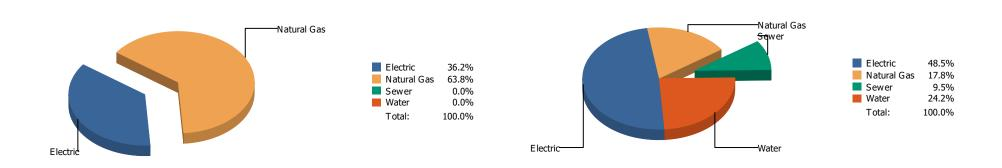




Commodity	Common Use	Energy Use	Energy Use / Area	Total Cost	Cost / Unit	Cost / Area
Places [CIFLO VICTA] CI	FLO VICTA 1F1 [PUI	DINGI				
Place: [CIELO-VISTA] CI	ELO VISTA 151 [BUI	LDING]				
Area: 66,034 SqFt						
Billing Period: Dec 2021						
ELECTRIC	41,940.00 kWh	143,099 KBtu	2.167 KBtu/SqFt	\$6,642.96	\$0.158 /kWh	\$0.101 /SqFt
NATURALGAS	250.00 CCF	25,750 KBtu	0.390 KBtu/SqFt	\$585.00	\$2.340 /CCF	\$0.009 /SqFt
SEWER	45.00 CCF			\$337.48	\$7.500 /CCF	\$0.005 /SqFt
WATER	241.00 CCF			\$1,068.57	\$4.434 /CCF	\$0.016 /SqFt
Totals:		168,849 KBtu	2.557 KBtu/SqFt	\$8,634.01		

2/6/2022 3:09:30PM Page 24 of 107



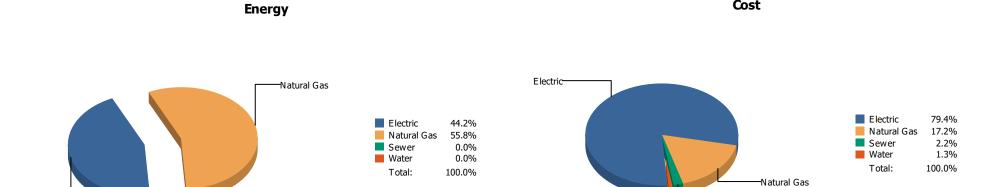


Commodity	Common Use	Energy Use	Energy Use / Area	Total Cost	Cost / Unit	Cost / Area
Place: [CLARDY] CLARDY	109 [BUILDING]					
Area: 70,700 SqFt						
Billing Period: Dec 2021						
ELECTRIC	20,340.00 kWh	69,400 KBtu	0.982 KBtu/SqFt	\$3,554.74	\$0.175 /kWh	\$0.050 /SqFt
NATURALGAS	1,186.00 CCF	122,158 KBtu	1.728 KBtu/SqFt	\$1,307.20	\$1.102 /CCF	\$0.018 /SqFt
SEWER	159.00 CCF			\$696.17	\$4.378 /CCF	\$0.010 /SqFt
WATER	403.00 CCF			\$1,775.40	\$4.405 /CCF	\$0.025 /SqFt
Totals:		191,558 KBtu	2.709 KBtu/SqFt	\$7,333.51		

2/6/2022 3:09:30PM Page 25 of 107

Cost

−Sewer −Water

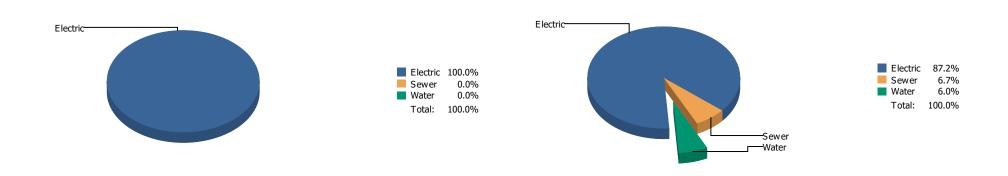


Electric

Commodity	Common Use	Energy Use	Energy Use / Area	Total Cost	Cost / Unit	Cost / Area
Place: [CLENDENIN] CLI	ENDENIN 149 [BUI	LDING]				
Area: 62,721 SqFt						
Billing Period: Dec 2021						
ELECTRIC	20,581.00 kWh	70,222 KBtu	1.120 KBtu/SqFt	\$3,983.13	\$0.194 /kWh	\$0.063 /SqFt
NATURALGAS	862.00 CCF	88,786 KBtu	1.416 KBtu/SqFt	\$861.11	\$0.999 /CCF	\$0.014 /SqFt
SEWER	0.00 CCF			\$107.89	\$0.000 /CCF	\$0.002 /SqFt
WATER	1.00 CCF			\$64.48	\$64.480 /CCF	\$0.001 /SqFt
Totals:		159,008 KBtu	2.535 KBtu/SqFt	\$5,016.61		

2/6/2022 3:09:30PM Page 26 of 107

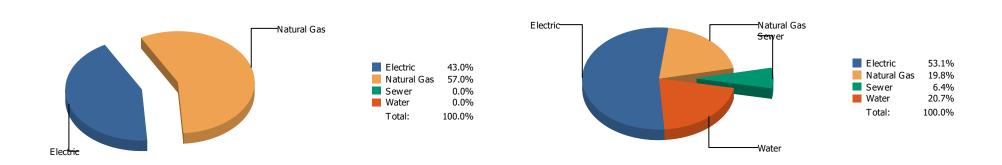




Commodity	Common Use	Energy Use	Energy Use / Area	Total Cost	Cost / Unit	Cost / Area
Place: [COACH_ARCHIE_DU	JRAN] COACH ARCHIE DURA	N [BUILDING]				
Area: 0 SqFt						
Billing Period: Dec 2021						
ELECTRIC	45,600.00 kWh	155,587 KBtu		\$7,604.89	\$0.167 /kWh	
SEWER	100.00 CCF			\$587.31	\$5.873 /CCF	
WATER	49.00 CCF			\$526.17	\$10.738 /CCF	
Totals:		155,587 KBtu		\$8,718.37		

2/6/2022 3:09:30PM Page 27 of 107

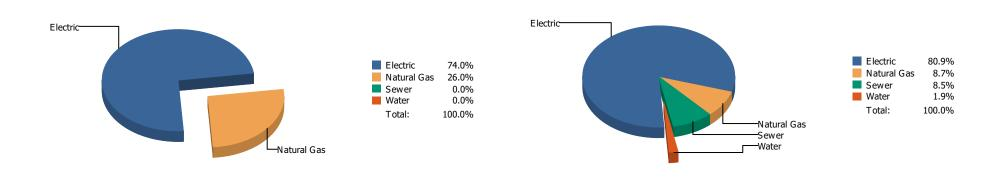




Commodity	Common Use	Energy Use	Energy Use / Area	Total Cost	Cost / Unit	Cost / Area
Place: [COLDWELL] COLDW	ELL 110 [BUILD	PING]				
Area: 67,310 SqFt						
Billing Period: Dec 2021						
ELECTRIC	20,642.00 kWh	70,431 KBtu	1.046 KBtu/SqFt	\$2,918.66	\$0.141 /kWh	\$0.043 /SqFt
NATURALGAS	906.00 CCF	93,318 KBtu	1.386 KBtu/SqFt	\$1,089.07	\$1.202 /CCF	\$0.016 /SqFt
SEWER	23.00 CCF			\$352.12	\$15.310 /CCF	\$0.005 /SqFt
WATER	241.00 CCF			\$1,141.25	\$4.735 /CCF	\$0.017 /SqFt
Totals:		163,749 KBtu	2.433 KBtu/SqFt	\$5,501.10		

2/6/2022 3:09:30PM Page 28 of 107

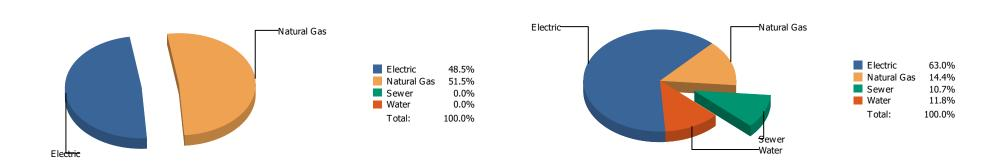




Commodity	Common Use	Energy Use	Energy Use / Area	Total Cost	Cost / Unit	Cost / Area
Place: [COLLINS] COLLINS	142 [BUILDING]					
Area: 81,245 SqFt						
Billing Period: Dec 2021						
ELECTRIC	29,011.00 kWh	98,986 KBtu	1.218 KBtu/SqFt	\$4,280.92	\$0.148 /kWh	\$0.053 /SqFt
NATURALGAS	338.00 CCF	34,814 KBtu	0.429 KBtu/SqFt	\$459.58	\$1.360 /CCF	\$0.006 /SqFt
SEWER	96.00 CCF			\$449.68	\$4.684 /CCF	\$0.006 /SqFt
WATER	0.00 CCF			\$102.52	\$0.000 /CCF	\$0.001 /SqFt
Totals:		133,800 KBtu	1.647 KBtu/SqFt	\$5,292.70		

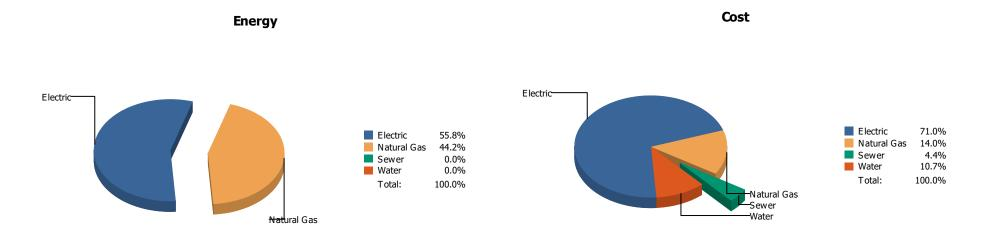
2/6/2022 3:09:30PM Page 29 of 107





Commodity	Common Use	Energy Use	Energy Use / Area	Total Cost	Cost / Unit	Cost / Area
Place: [COOLEY] COOLEY	111 [BUILDING]					
Area: 95,590 SqFt						
Billing Period: Dec 2021						
ELECTRIC	45,400.00 kWh	154,905 KBtu	1.621 KBtu/SqFt	\$7,092.46	\$0.156 /kWh	\$0.074 /SqFt
NATURALGAS	1,598.00 CCF	164,594 KBtu	1.722 KBtu/SqFt	\$1,621.67	\$1.015 /CCF	\$0.017 /SqFt
SEWER	252.00 CCF			\$1,208.89	\$4.797 /CCF	\$0.012 /SqFt
WATER	311.00 CCF			\$1,333.63	\$4.288 /CCF	\$0.014 /SqFt
Totals:		319,499 KBtu	3.342 KBtu/SqFt	\$11,256.65		

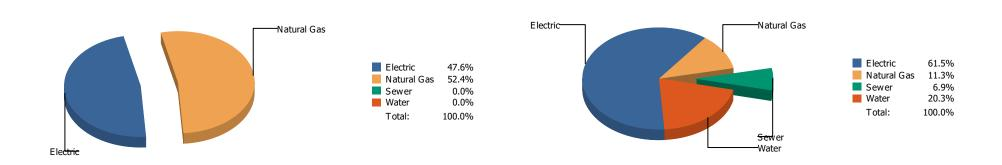
2/6/2022 3:09:30PM Page 30 of 107



Commodity	Common Use	Energy Use	Energy Use / Area	Total Cost	Cost / Unit	Cost / Area
Place: [CORONADO] C	CORONADO 005 [BU	ILDING]				
Area: 406,757 SqFt						
Billing Period: Dec 2021						
ELECTRIC	157,079.00 kWh	535,954 KBtu	1.318 KBtu/SqFt	\$24,160.58	\$0.154 /kWh	\$0.058 /SqFt
NATURALGAS	4,127.00 CCF	425,081 KBtu	1.045 KBtu/SqFt	\$4,770.55	\$1.156 /CCF	\$0.011 /SqFt
SEWER	437.00 CCF			\$1,489.13	\$3.408 /CCF	\$0.003 /SqFt
WATER	1,336.00 CCF			\$3,631.74	\$2.718 /CCF	\$0.008 /SqFt
Totals:		961,035 KBtu	2.363 KBtu/SqFt	\$34,052.00		

2/6/2022 3:09:30PM Page 31 of 107

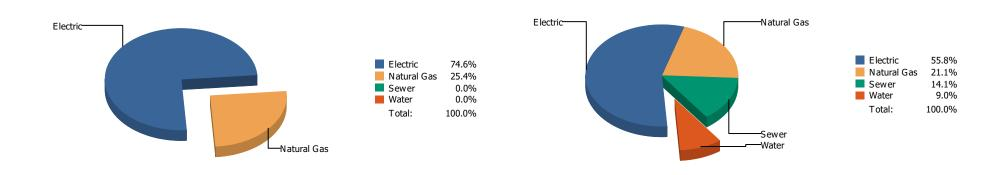




Commodity	Common Use	Energy Use	Energy Use / Area	Total Cost	Cost / Unit	Cost / Area
Place: [CROCKETT_1] CRO	CKETT 112 [BUILDI	NG]				
Area: 92,585 SqFt						
Billing Period: Dec 2021						
ELECTRIC	19,089.00 kWh	65,132 KBtu	0.703 KBtu/SqFt	\$4,013.89	\$0.210 /kWh	\$0.043 /SqFt
NATURALGAS	696.00 CCF	71,688 KBtu	0.774 KBtu/SqFt	\$734.84	\$1.056 /CCF	\$0.008 /SqFt
SEWER	60.00 CCF			\$451.27	\$7.521 /CCF	\$0.005 /SqFt
WATER	213.00 CCF			\$1,324.61	\$6.219 /CCF	\$0.014 /SqFt
Totals:		136,820 KBtu	1.478 KBtu/SqFt	\$6,524.61		

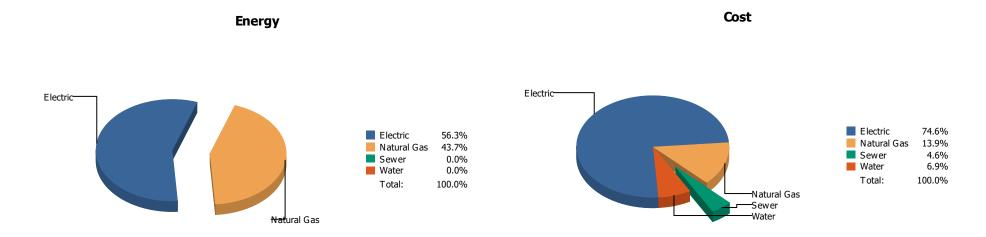
2/6/2022 3:09:30PM Page 32 of 107





Commodity	Common Use	Energy Use	Energy Use / Area	Total Cost	Cost / Unit	Cost / Area
Place: [CROSBY] CROSBY	113 [BUILDING]					
Area: 83,100 SqFt						
Billing Period: Dec 2021						
ELECTRIC	7,200.00 kWh	24,566 KBtu	0.296 KBtu/SqFt	\$1,198.45	\$0.166 /kWh	\$0.014 /SqFt
NATURALGAS	81.00 CCF	8,343 KBtu	0.100 KBtu/SqFt	\$452.83	\$5.590 /CCF	\$0.005 /SqFt
SEWER	40.00 CCF			\$303.78	\$7.595 /CCF	\$0.004 /SqFt
WATER	20.00 CCF			\$193.98	\$9.699 /CCF	\$0.002 /SqFt
Totals:		32,909 KBtu	0.396 KBtu/SqFt	\$2,149.04		

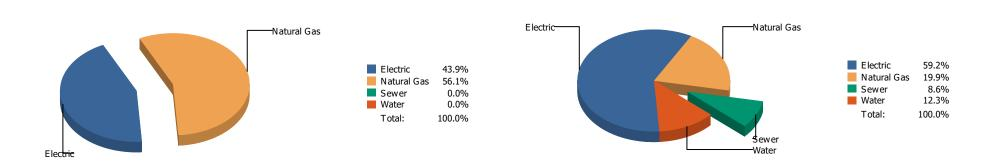
2/6/2022 3:09:30PM Page 33 of 107



Commodity	Common Use	Energy Use	Energy Use / Area	Total Cost	Cost / Unit	Cost / Area
Place: [DELTA_OPERATIONS	CENTER_] DELTA OPERATION	S CENTER [BUILDING]			
Area: 0 SqFt						
Billing Period: Dec 2021						
ELECTRIC	48,640.00 kWh	165,960 KBtu		\$5,048.29	\$0.104 /kWh	
NATURALGAS	1,251.00 CCF	128,853 KBtu		\$942.62	\$0.753 /CCF	
SEWER	32.00 CCF			\$308.88	\$9.653 /CCF	
WATER	69.00 CCF			\$466.73	\$6.764 /CCF	
Totals:		294,813 KBtu		\$6,766.52		

2/6/2022 3:09:30PM Page 34 of 107

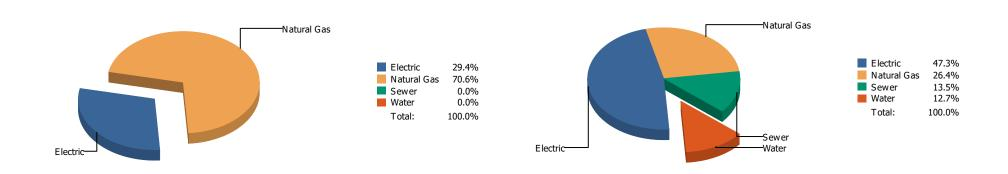




Commodity	Common Use	Energy Use	Energy Use / Area	Total Cost	Cost / Unit	Cost / Area
Place: [DONHASKINSPK8]	DON HASKINS PK-8 051 [BUI	LDING]				
Area: 163,678 SqFt						
Billing Period: Dec 2021						
ELECTRIC	94,040.00 kWh	320,864 KBtu	1.960 KBtu/SqFt	\$10,187.06	\$0.108 /kWh	\$0.062 /SqFt
NATURALGAS	3,979.00 CCF	409,837 KBtu	2.504 KBtu/SqFt	\$3,432.49	\$0.863 /CCF	\$0.021 /SqFt
SEWER	305.00 CCF			\$1,478.39	\$4.847 /CCF	\$0.009 /SqFt
WATER	419.00 CCF			\$2,108.20	\$5.032 /CCF	\$0.013 /SqFt
Totals:		730,701 KBtu	4.464 KBtu/SqFt	\$17,206.14		

2/6/2022 3:09:30PM Page 35 of 107






Commodity	Common Use	Energy Use	Energy Use / Area	Total Cost	Cost / Unit	Cost / Area
Place: [DOUGLASS] DOUGL	ASS 114 [BUILDIN	NG]				
Area: 86,903 SqFt						
Billing Period: Dec 2021						
ELECTRIC	18,554.00 kWh	63,306 KBtu	0.728 KBtu/SqFt	\$2,732.79	\$0.147 /kWh	\$0.031 /SqFt
NATURALGAS	1,479.00 CCF	152,337 KBtu	1.753 KBtu/SqFt	\$1,526.93	\$1.032 /CCF	\$0.017 /SqFt
SEWER	220.00 CCF			\$781.51	\$3.552 /CCF	\$0.009 /SqFt
WATER	203.00 CCF			\$733.91	\$3.615 /CCF	\$0.008 /SqFt
Totals:		215,643 KBtu	2.481 KBtu/SqFt	\$5,775.14		

2/6/2022 3:09:30PM Page 36 of 107

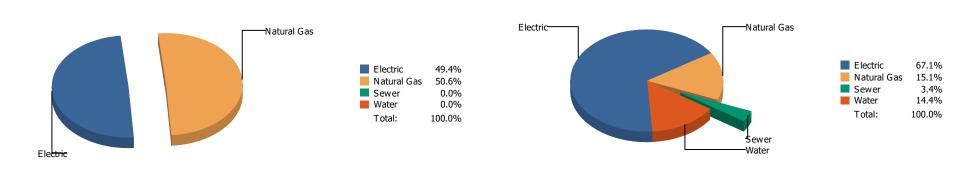




Commodity	Common Use	Energy Use	Energy Use / Area	Total Cost	Cost / Unit	Cost / Area
Place: [DOWELL] DOWELL	115 [BUILDING]					
Area: 55,801 SqFt						
Billing Period: Dec 2021						
ELECTRIC	3,000.00 kWh	10,236 KBtu	0.183 KBtu/SqFt	\$545.19	\$0.182 /kWh	\$0.010 /SqFt
NATURALGAS	600.00 CCF	61,800 KBtu	1.108 KBtu/SqFt	\$491.21	\$0.819 /CCF	\$0.009 /SqFt
SEWER	62.00 CCF			\$222.14	\$3.583 /CCF	\$0.004 /SqFt
WATER	81.00 CCF			\$435.40	\$5.375 /CCF	\$0.008 /SqFt
Totals:		72,036 KBtu	1.291 KBtu/SqFt	\$1,693.94		

2/6/2022 3:09:30PM Page 37 of 107

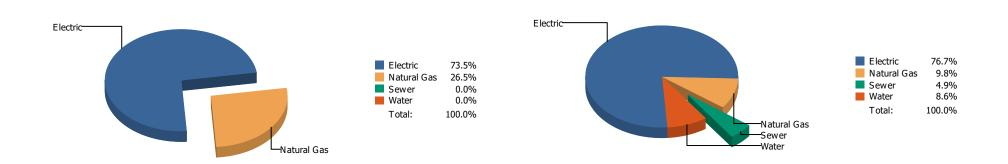




Commodity	Common Use	Energy Use	Energy Use / Area	Total Cost	Cost / Unit	Cost / Area			
Place: [DRHORNEDOMIDDL	ESCHOOL 1] DR. HORNEDO M	IDDLE SCHOOL 058 [RI	III DING1						
Area: 184,871 SqFt									
Billing Period: Dec 2021									
ELECTRIC	74,200.00 kWh	253,170 KBtu	1.369 KBtu/SqFt	\$9,473.85	\$0.128 /kWh	\$0.051 /SqFt			
NATURALGAS	2,521.00 CCF	259,663 KBtu	1.405 KBtu/SqFt	\$2,126.67	\$0.844 /CCF	\$0.012 /SqFt			
SEWER	53.00 CCF			\$483.91	\$9.130 /CCF	\$0.003 /SqFt			
WATER	358.00 CCF			\$2,040.74	\$5.700 /CCF	\$0.011 /SqFt			
Totals:		512,833 KBtu	2.774 KBtu/SqFt	\$14,125.17					

2/6/2022 3:09:30PM Page 38 of 107






Commodity	Common Use	Energy Use	Energy Use / Area	Total Cost	Cost / Unit	Cost / Area
Place: [EL-PASO-HIGH] I	EL PASO HIGH 006	[BUILDING]				
Area: 236,062 SqFt						
Billing Period: Dec 2021						
ELECTRIC	133,097.00 kWh	454,127 KBtu	1.924 KBtu/SqFt	\$21,818.00	\$0.164 /kWh	\$0.092 /SqFt
NATURALGAS	1,586.00 CCF	163,358 KBtu	0.692 KBtu/SqFt	\$2,788.81	\$1.758 /CCF	\$0.011 /SqFt
SEWER	253.00 CCF			\$1,399.11	\$5.530 /CCF	\$0.006 /SqFt
WATER	541.00 CCF			\$2,449.13	\$4.527 /CCF	\$0.010 /SqFt
Totals:		617,485 KBtu	2.616 KBtu/SqFt	\$28,455.05		

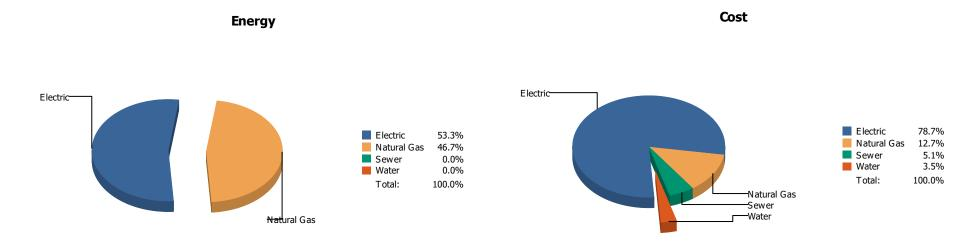
2/6/2022 3:09:30PM Page 39 of 107





Commodity	Common Use	Energy Use	Energy Use / Area	Total Cost	Cost / Unit	Cost / Area
Place: [FANNIN] FANNIN	116 [BUILDING]					
Area: 73,291 SqFt						
Billing Period: Dec 2021						
ELECTRIC	6,691.00 kWh	22,830 KBtu	0.311 KBtu/SqFt	\$726.48	\$0.109 /kWh	\$0.010 /SqFt
Totals:		22,830 KBtu	0.311 KBtu/SqFt	\$726.48		

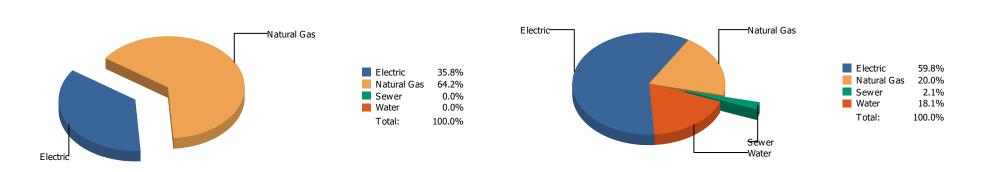
2/6/2022 3:09:30PM Page 40 of 107



Commodity	Common Use	Energy Use	Energy Use / Area	Total Cost	Cost / Unit	Cost / Area
Place: [FRANKLIN] FRAN	KLIN HIGH SCHOOL	010 [BUILDING]				
Area: 329,377 SqFt						
Billing Period: Dec 2021						
ELECTRIC	152,275.00 kWh	519,562 KBtu	1.577 KBtu/SqFt	\$23,304.97	\$0.153 /kWh	\$0.071 /SqFt
NATURALGAS	4,418.00 CCF	455,054 KBtu	1.382 KBtu/SqFt	\$3,770.57	\$0.853 /CCF	\$0.011 /SqFt
SEWER	517.00 CCF			\$1,504.71	\$2.910 /CCF	\$0.005 /SqFt
WATER	247.00 CCF			\$1,025.64	\$4.152 /CCF	\$0.003 /SqFt
Totals:		974,616 KBtu	2.959 KBtu/SqFt	\$29,605.89		

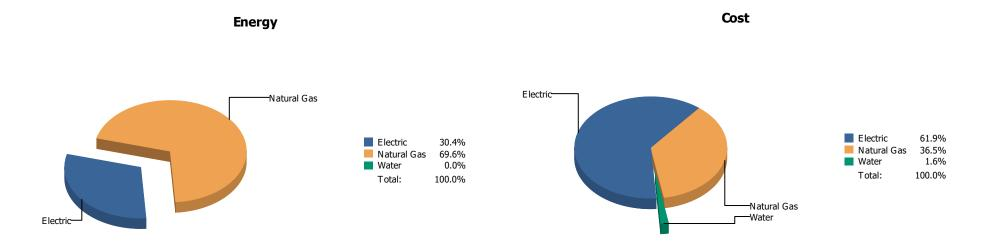
2/6/2022 3:09:30PM Page 41 of 107





Commodity	Common Use	Energy Use	Energy Use / Area	Total Cost	Cost / Unit	Cost / Area
Place: [FRANKLIN9THGRAD	ECENTER_2] FRANKLIN 9TH GR	ADE CENTER 053 [B	UILDING]			
Area: 193,158 SqFt						
Billing Period: Dec 2021						
ELECTRIC	80,088.00 kWh	273,260 KBtu	1.415 KBtu/SqFt	\$11,449.86	\$0.143 /kWh	\$0.059 /SqFt
NATURALGAS	4,752.00 CCF	489,456 KBtu	2.534 KBtu/SqFt	\$3,826.81	\$0.805 /CCF	\$0.020 /SqFt
SEWER	20.00 CCF			\$411.31	\$20.566 /CCF	\$0.002 /SqFt
WATER	1,427.00 CCF			\$3,464.64	\$2.428 /CCF	\$0.018 /SqFt
Totals:		762,716 KBtu	3.949 KBtu/SqFt	\$19,152.62		

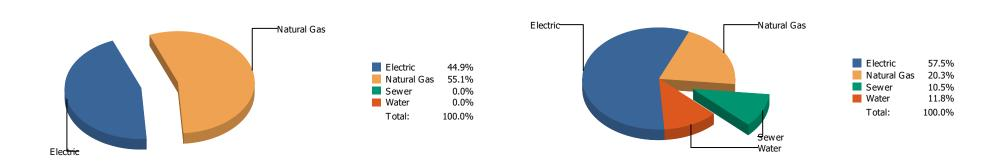
2/6/2022 3:09:30PM Page 42 of 107



Commodity	Common Use	Energy Use	Energy Use / Area	Total Cost	Cost / Unit	Cost / Area
Place: [GAMBLE] JAMES	GAMBLE WAREHOUSE [BUILD	ING]				
Area: 53,241 SqFt						
Billing Period: Dec 2021						
ELECTRIC	20,800.00 kWh	70,970 KBtu	1.333 KBtu/SqFt	\$2,382.19	\$0.115 /kWh	\$0.045 /SqFt
NATURALGAS	1,580.00 CCF	162,740 KBtu	3.057 KBtu/SqFt	\$1,406.79	\$0.890 /CCF	\$0.026 /SqFt
WATER	0.00 CCF			\$60.68	\$0.000 /CCF	\$0.001 /SqFt
Totals:		233,710 KBtu	4.390 KBtu/SqFt	\$3,849.66		

2/6/2022 3:09:30PM Page 43 of 107

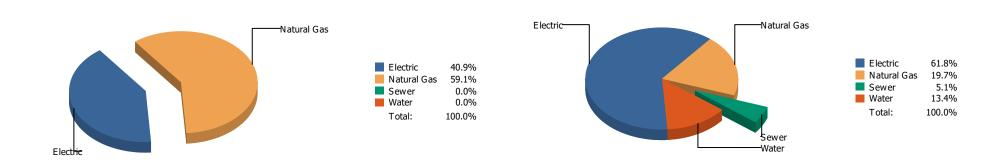




Commodity	Common Use	Energy Use	Energy Use / Area	Total Cost	Cost / Unit	Cost / Area
Place: [GREEN] GREEN ELE	MENTARY SCHOOL	162 [BUILDING]				
Area: 88,156 SqFt						
Billing Period: Dec 2021						
ELECTRIC	26,100.00 kWh	89,053 KBtu	1.010 KBtu/SqFt	\$3,439.05	\$0.132 /kWh	\$0.039 /SqFt
NATURALGAS	1,060.00 CCF	109,180 KBtu	1.238 KBtu/SqFt	\$1,211.60	\$1.143 /CCF	\$0.014 /SqFt
SEWER	70.00 CCF			\$629.20	\$8.989 /CCF	\$0.007 /SqFt
WATER	102.00 CCF			\$703.31	\$6.895 /CCF	\$0.008 /SqFt
Totals:		198,233 KBtu	2.249 KBtu/SqFt	\$5,983.16		

2/6/2022 3:09:30PM Page 44 of 107

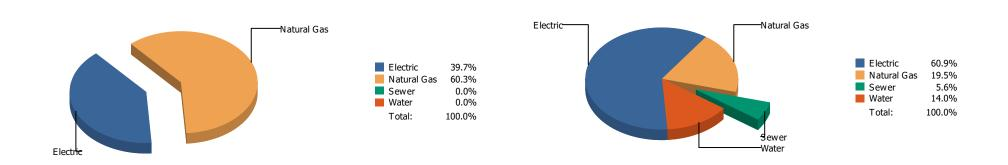




Commodity	Common Use	Energy Use	Energy Use / Area	Total Cost	Cost / Unit	Cost / Area
Place: [GUERRERO]	ROSA GUERRERO ELEMENTARY	163 [BUILDING]				
Area: 88,641 SqFt						
Billing Period: Dec 202	21					
ELECTRIC	30,880.00 kWh	105,363 KBtu	1.189 KBtu/SqFt	\$4,822.01	\$0.156 /kWh	\$0.054 /SqFt
NATURALGAS	1,478.00 CCF	152,234 KBtu	1.717 KBtu/SqFt	\$1,532.65	\$1.037 /CCF	\$0.017 /SqFt
SEWER	24.00 CCF			\$399.17	\$16.632 /CCF	\$0.004 /SqFt
WATER	362.00 CCF			\$1,045.22	\$2.887 /CCF	\$0.012 /SqFt
Totals:		257,597 KBtu	2.906 KBtu/SqFt	\$7,799.05		

2/6/2022 3:09:30PM Page 45 of 107

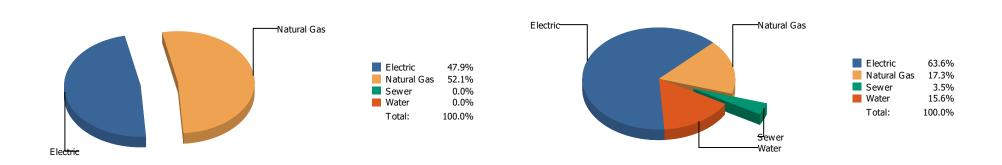




Commodity	Common Use	Energy Use	Energy Use / Area	Total Cost	Cost / Unit	Cost / Area
Place: [GUILLEN] GUILLEN	044 [BUILDING]					
Area: 223,773 SqFt						
Billing Period: Dec 2021						
ELECTRIC	54,838.00 kWh	187,107 KBtu	0.836 KBtu/SqFt	\$7,855.68	\$0.143 /kWh	\$0.035 /SqFt
NATURALGAS	2,763.00 CCF	284,589 KBtu	1.272 KBtu/SqFt	\$2,512.45	\$0.909 /CCF	\$0.011 /SqFt
SEWER	170.00 CCF			\$720.37	\$4.237 /CCF	\$0.003 /SqFt
WATER	486.00 CCF			\$1,806.85	\$3.718 /CCF	\$0.008 /SqFt
Totals:		471,696 KBtu	2.108 KBtu/SqFt	\$12,895.35		

2/6/2022 3:09:30PM Page 46 of 107

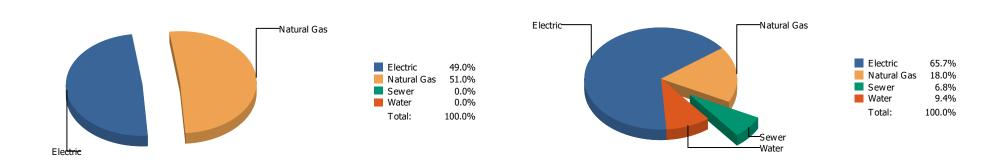




Commodity	Common Use	Energy Use	Energy Use / Area	Total Cost	Cost / Unit	Cost / Area
Place: [HART] HART	118 [BUILDING]					
Area: 63,357 SqFt						
Billing Period: Dec 2021						
ELECTRIC	47,760.00 kWh	162,957 KBtu	2.572 KBtu/SqFt	\$5,566.67	\$0.117 /kWh	\$0.088 /SqFt
NATURALGAS	1,724.00 CCF	177,572 KBtu	2.803 KBtu/SqFt	\$1,516.79	\$0.880 /CCF	\$0.024 /SqFt
SEWER	32.00 CCF			\$308.88	\$9.653 /CCF	\$0.005 /SqFt
WATER	218.00 CCF			\$1,364.52	\$6.259 /CCF	\$0.021 /SqFt
Totals:		340,529 KBtu	5.375 KBtu/SqFt	\$8,756.86		

2/6/2022 3:09:30PM Page 47 of 107

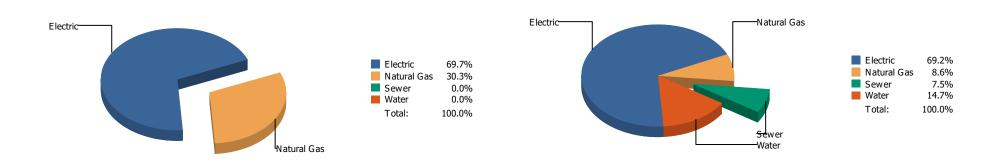




Commodity	Common Use	Energy Use	Energy Use / Area	Total Cost	Cost / Unit	Cost / Area
Place: [HAWKINS] HAWKIN	S 119 [BUILDING]					
Area: 57,207 SqFt						
Billing Period: Dec 2021						
ELECTRIC	31,100.00 kWh	106,113 KBtu	1.855 KBtu/SqFt	\$3,727.65	\$0.120 /kWh	\$0.065 /SqFt
NATURALGAS	1,073.00 CCF	110,519 KBtu	1.932 KBtu/SqFt	\$1,021.97	\$0.952 /CCF	\$0.018 /SqFt
SEWER	78.00 CCF			\$387.38	\$4.966 /CCF	\$0.007 /SqFt
WATER	112.00 CCF			\$535.09	\$4.778 /CCF	\$0.009 /SqFt
Totals:		216,632 KBtu	3.787 KBtu/SqFt	\$5,672.09		

2/6/2022 3:09:30PM Page 48 of 107

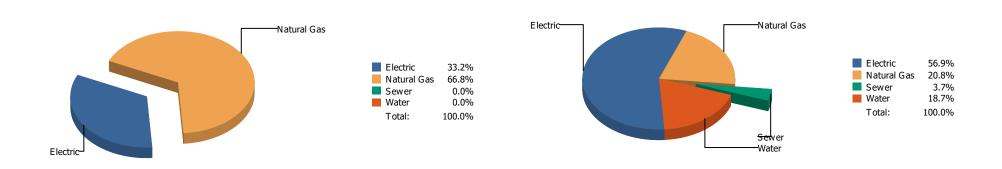




Commodity	Common Use	Energy Use	Energy Use / Area	Total Cost	Cost / Unit	Cost / Area
Place: [HENDERSO] HENDE	RSON 041 [BUILDI	NG]				
Area: 145,254 SqFt						
Billing Period: Dec 2021						
ELECTRIC	61,118.00 kWh	208,535 KBtu	1.436 KBtu/SqFt	\$7,459.77	\$0.122 /kWh	\$0.051 /SqFt
NATURALGAS	881.00 CCF	90,743 KBtu	0.625 KBtu/SqFt	\$926.33	\$1.051 /CCF	\$0.006 /SqFt
SEWER	153.00 CCF			\$811.80	\$5.306 /CCF	\$0.006 /SqFt
WATER	239.00 CCF			\$1,580.47	\$6.613 /CCF	\$0.011 /SqFt
Totals:		299,278 KBtu	2.060 KBtu/SqFt	\$10,778.37		

2/6/2022 3:09:30PM Page 49 of 107






Commodity	Common Use	Energy Use	Energy Use / Area	Total Cost	Cost / Unit	Cost / Area
Place: [HERRERA_1] HER	RRERA ELEMENTARY	174 [BUILDING]				
Area: 86,275 SqFt						
Billing Period: Dec 2021						
ELECTRIC	48,600.00 kWh	165,823 KBtu	1.922 KBtu/SqFt	\$7,318.44	\$0.151 /kWh	\$0.085 /SqFt
NATURALGAS	3,244.00 CCF	334,132 KBtu	3.873 KBtu/SqFt	\$2,677.64	\$0.825 /CCF	\$0.031 /SqFt
SEWER	48.00 CCF			\$472.91	\$9.852 /CCF	\$0.005 /SqFt
WATER	383.00 CCF			\$2,400.13	\$6.267 /CCF	\$0.028 /SqFt
Totals:		499,955 KBtu	5.795 KBtu/SqFt	\$12,869.12		

2/6/2022 3:09:30PM Page 50 of 107

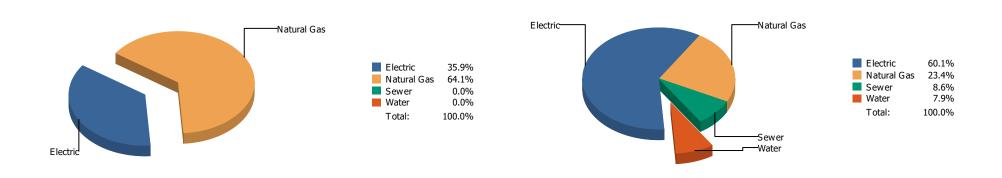




Commodity	Common Use	Energy Use	Energy Use / Area	Total Cost	Cost / Unit	Cost / Area
Discon Futchii ANDI LITCH	LAND (ANNEY 100 F	NUTL DING!				
Place: [HIGHLAND] HIGH	LAND/ANNEX 120 [BUILDING]				
Area: 33,705 SqFt						
Billing Period: Dec 2021						
ELECTRIC	30,520.00 kWh	104,134 KBtu	3.090 KBtu/SqFt	\$2,390.60	\$0.078 /kWh	\$0.071 /SqFt
Totals:		104,134 KBtu	3.090 KBtu/SqFt	\$2,390.60		

2/6/2022 3:09:30PM Page 51 of 107

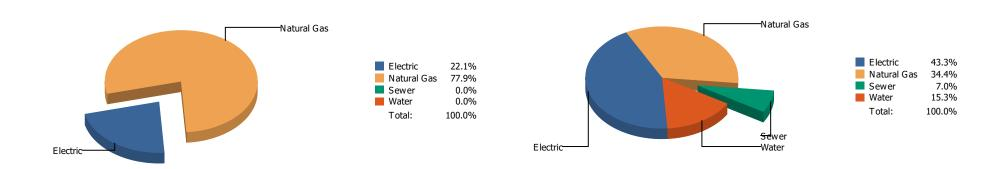




Commodity	Common Use	Energy Use	Energy Use / Area	Total Cost	Cost / Unit	Cost / Area
Place: [HILLSIDE] HILLSID	E 121 [BUILDING]					
Area: 80,656 SqFt						
Billing Period: Dec 2021						
ELECTRIC	30,634.00 kWh	104,523 KBtu	1.296 KBtu/SqFt	\$5,077.97	\$0.166 /kWh	\$0.063 /SqFt
NATURALGAS	1,812.00 CCF	186,636 KBtu	2.314 KBtu/SqFt	\$1,974.78	\$1.090 /CCF	\$0.024 /SqFt
SEWER	172.00 CCF			\$724.77	\$4.214 /CCF	\$0.009 /SqFt
WATER	168.00 CCF			\$669.32	\$3.984 /CCF	\$0.008 /SqFt
Totals:		291,159 KBtu	3.610 KBtu/SqFt	\$8,446.84		

2/6/2022 3:09:30PM Page 52 of 107

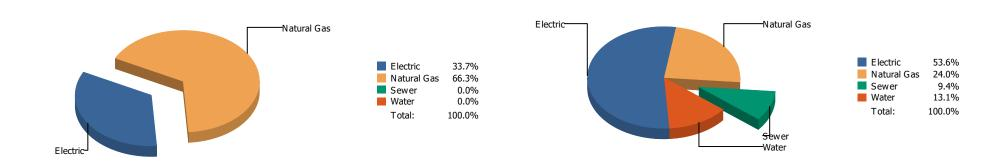




Commodity	Common Use	Energy Use	Energy Use / Area	Total Cost	Cost / Unit	Cost / Area
Place: [HOUSTON] HOUSTO	N 122 [BUILDING					
Area: 84,178 SqFt						
Billing Period: Dec 2021						
ELECTRIC	20,400.00 kWh	69,605 KBtu	0.827 KBtu/SqFt	\$2,797.01	\$0.137 /kWh	\$0.033 /SqFt
NATURALGAS	2,382.00 CCF	245,346 KBtu	2.915 KBtu/SqFt	\$2,222.63	\$0.933 /CCF	\$0.026 /SqFt
SEWER	47.00 CCF			\$449.77	\$9.570 /CCF	\$0.005 /SqFt
WATER	175.00 CCF			\$990.47	\$5.660 /CCF	\$0.012 /SqFt
Totals:		314,951 KBtu	3.741 KBtu/SqFt	\$6,459.88		

2/6/2022 3:09:30PM Page 53 of 107

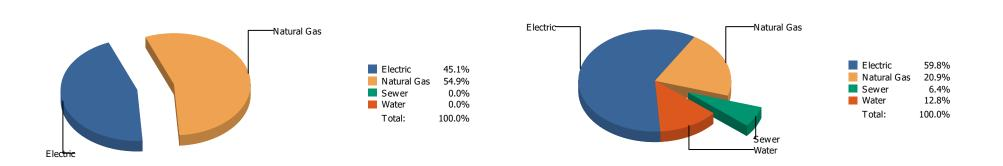




Commodity	Common Use	Energy Use	Energy Use / Area	Total Cost	Cost / Unit	Cost / Area
Place: [HUGHEY] HUGHEY	123 [BUILDING]					
Area: 74,815 SqFt						
Billing Period: Dec 2021						
ELECTRIC	24,617.00 kWh	83,993 KBtu	1.123 KBtu/SqFt	\$3,737.53	\$0.152 /kWh	\$0.050 /SqFt
NATURALGAS	1,602.00 CCF	165,006 KBtu	2.206 KBtu/SqFt	\$1,671.24	\$1.043 /CCF	\$0.022 /SqFt
SEWER	90.00 CCF			\$652.26	\$7.247 /CCF	\$0.009 /SqFt
WATER	155.00 CCF			\$912.51	\$5.887 /CCF	\$0.012 /SqFt
Totals:		248,999 KBtu	3.328 KBtu/SqFt	\$6,973.54		

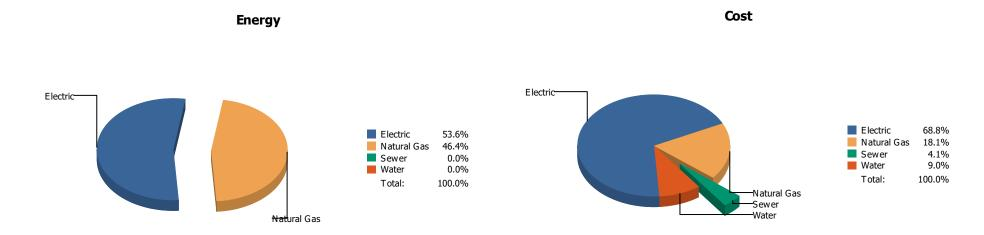
2/6/2022 3:09:30PM Page 54 of 107





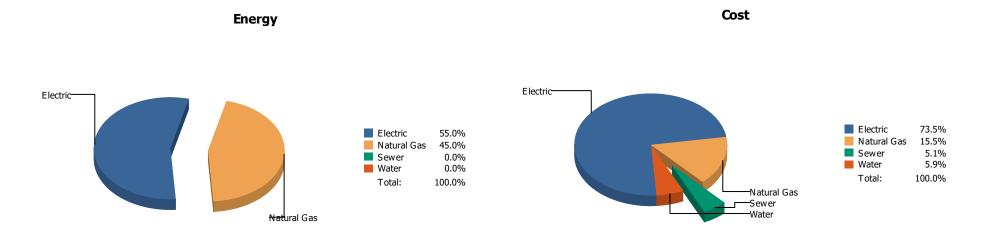
Commodity	Common Use	Energy Use	Energy Use / Area	Total Cost	Cost / Unit	Cost / Area
Place: [IRVIN] IRVIN	008 [BUILDING]					
Area: 303,804 SqFt						
Billing Period: Dec 2021						
ELECTRIC	126,014.00 kWh	429,960 KBtu	1.415 KBtu/SqFt	\$14,489.55	\$0.115 /kWh	\$0.047 /SqFt
NATURALGAS	5,082.00 CCF	523,446 KBtu	1.723 KBtu/SqFt	\$5,065.29	\$0.997 /CCF	\$0.016 /SqFt
SEWER	601.00 CCF			\$1,560.68	\$2.597 /CCF	\$0.005 /SqFt
WATER	879.00 CCF			\$3,099.26	\$3.526 /CCF	\$0.010 /SqFt
Totals:		953,406 KBtu	3.138 KBtu/SqFt	\$24,214.78		

2/6/2022 3:09:30PM Page 55 of 107



Commodity	Common Use	Energy Use	Energy Use / Area	Total Cost	Cost / Unit	Cost / Area
Place: [JEFFERSN] JEFFERS	ON 009 [BUILDIN	IG]				
Area: 257,708 SqFt						
Billing Period: Dec 2021						
ELECTRIC	103,313.00 kWh	352,504 KBtu	1.368 KBtu/SqFt	\$13,172.78	\$0.128 /kWh	\$0.051 /SqFt
NATURALGAS	2,966.00 CCF	305,498 KBtu	1.185 KBtu/SqFt	\$3,470.83	\$1.170 /CCF	\$0.013 /SqFt
SEWER	81.00 CCF			\$775.45	\$9.573 /CCF	\$0.003 /SqFt
WATER	280.00 CCF			\$1,714.71	\$6.124 /CCF	\$0.006 /SqFt
Totals:		658,002 KBtu	2.553 KBtu/SqFt	\$19,133.77		

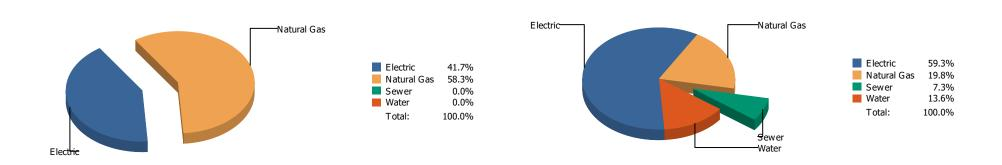
2/6/2022 3:09:30PM Page 56 of 107



Commodity	Common Use	Energy Use	Energy Use / Area	Total Cost	Cost / Unit	Cost / Area
Place: [JOHNSON] L.B. JOH	INSON 155 [BUILDIN	IG]				
Area: 87,993 SqFt						
Billing Period: Dec 2021						
ELECTRIC	40,850.00 kWh	139,380 KBtu	1.584 KBtu/SqFt	\$4,980.65	\$0.122 /kWh	\$0.057 /SqFt
NATURALGAS	1,109.00 CCF	114,227 KBtu	1.298 KBtu/SqFt	\$1,050.65	\$0.947 /CCF	\$0.012 /SqFt
SEWER	48.00 CCF			\$344.08	\$7.168 /CCF	\$0.004 /SqFt
WATER	66.00 CCF			\$398.85	\$6.043 /CCF	\$0.005 /SqFt
Totals:		253,607 KBtu	2.882 KBtu/SqFt	\$6,774.23		

2/6/2022 3:09:30PM Page 57 of 107

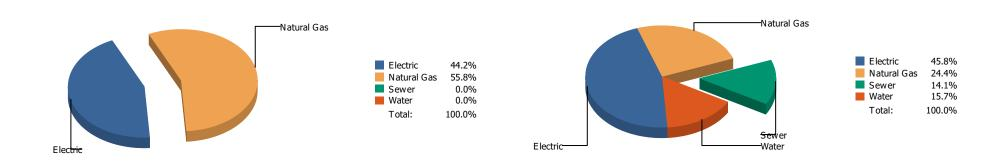




Commodity	Common Use	Energy Use	Energy Use / Area	Total Cost	Cost / Unit	Cost / Area
Place: [KOHLBERG] KOHLB	ERG ELEMENTARY [BUILDING]					
Area: 99,884 SqFt						
Billing Period: Dec 2021						
ELECTRIC	34,440.00 kWh	117,509 KBtu	1.176 KBtu/SqFt	\$4,855.52	\$0.141 /kWh	\$0.049 /SqFt
NATURALGAS	1,598.00 CCF	164,594 KBtu	1.648 KBtu/SqFt	\$1,618.02	\$1.013 /CCF	\$0.016 /SqFt
SEWER	126.00 CCF			\$601.42	\$4.773 /CCF	\$0.006 /SqFt
WATER	264.00 CCF			\$1,109.46	\$4.203 /CCF	\$0.011 /SqFt
Totals:		282,103 KBtu	2.824 KBtu/SqFt	\$8,184.42		

2/6/2022 3:09:30PM Page 58 of 107

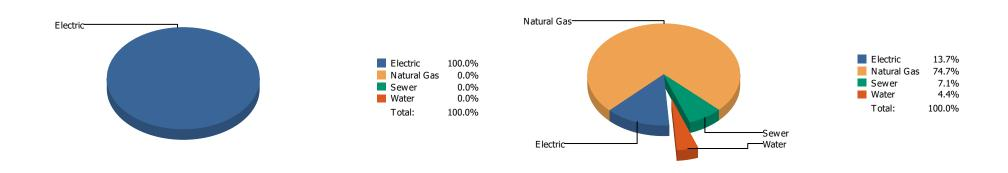




Commodity	Common Use	Energy Use	Energy Use / Area	Total Cost	Cost / Unit	Cost / Area
Place: [LAMAR] LAMAR	125 [BUILDING]					
Area: 76,252 SqFt						
Billing Period: Dec 2021						
ELECTRIC	18,000.00 kWh	61,416 KBtu	0.805 KBtu/SqFt	\$2,194.20	\$0.122 /kWh	\$0.029 /SqFt
NATURALGAS	754.00 CCF	77,662 KBtu	1.018 KBtu/SqFt	\$1,168.91	\$1.550 /CCF	\$0.015 /SqFt
SEWER	42.00 CCF			\$677.25	\$16.125 /CCF	\$0.009 /SqFt
WATER	102.00 CCF			\$751.37	\$7.366 /CCF	\$0.010 /SqFt
Totals:		139,078 KBtu	1.824 KBtu/SqFt	\$4,791.73		

2/6/2022 3:09:30PM Page 59 of 107

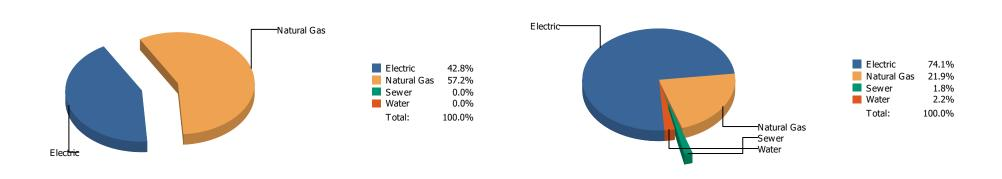




Commodity	Common Use	Energy Use	Energy Use / Area	Total Cost	Cost / Unit	Cost / Area
Disco. FLIVE MATILITYE M	ATERIAL CENTER 020 F	NUTL DING!				
Place: [LIVE-MAT] LIVE M	ATERIAL CENTER 929 [i	BUILDING]				
Area: 2,483 SqFt						
Billing Period: Dec 2021						
ELECTRIC	241.00 kWh	822 KBtu	0.331 KBtu/SqFt	\$71.68	\$0.297 /kWh	\$0.029 /SqFt
NATURALGAS	0.00 CCF	0 KBtu	0.000 KBtu/SqFt	\$389.50	\$0.000 /CCF	\$0.157 /SqFt
SEWER	1.00 CCF			\$37.22	\$37.220 /CCF	\$0.015 /SqFt
WATER	3.00 CCF			\$23.16	\$7.720 /CCF	\$0.009 /SqFt
Totals:		822 KBtu	0.331 KBtu/SqFt	\$521.56		

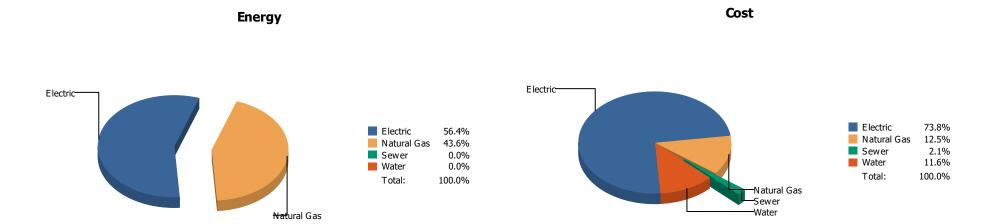
2/6/2022 3:09:30PM Page 60 of 107





Commodity	Common Use	Energy Use	Energy Use / Area	Total Cost	Cost / Unit	Cost / Area
Place: [LOGAN] LOGAN	128 [BUILDING]					
Area: 72,248 SqFt						
Billing Period: Dec 2021						
ELECTRIC	36,000.00 kWh	122,832 KBtu	1.700 KBtu/SqFt	\$4,783.05	\$0.133 /kWh	\$0.066 /SqFt
NATURALGAS	1,591.00 CCF	163,873 KBtu	2.268 KBtu/SqFt	\$1,415.14	\$0.889 /CCF	\$0.020 /SqFt
SEWER	4.00 CCF			\$116.69	\$29.173 /CCF	\$0.002 /SqFt
WATER	8.00 CCF			\$139.51	\$17.439 /CCF	\$0.002 /SqFt
Totals:		286,705 KBtu	3.968 KBtu/SqFt	\$6,454.39		

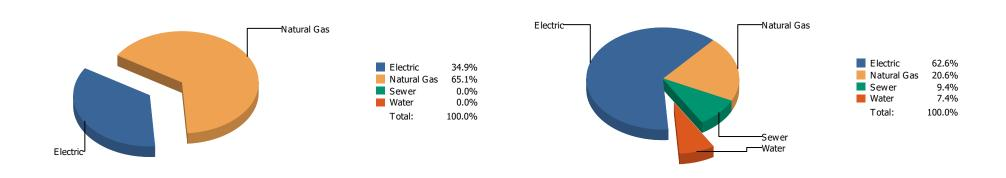
2/6/2022 3:09:30PM Page 61 of 107



Commodity	Common Use	Energy Use	Energy Use / Area	Total Cost	Cost / Unit	Cost / Area
Place: [LUNDY_2] LUNDY	177 [BUI	LDING]				
Area: 112,731 SqFt						
Billing Period: Dec 2021						
ELECTRIC	120,000.00 kWh	409,440 KBtu	3.632 KBtu/SqFt	\$16,178.16	\$0.135 /kWh	\$0.144 /SqFt
NATURALGAS	3,069.00 CCF	316,107 KBtu	2.804 KBtu/SqFt	\$2,746.13	\$0.895 /CCF	\$0.024 /SqFt
SEWER	41.00 CCF			\$457.51	\$11.159 /CCF	\$0.004 /SqFt
WATER	414.00 CCF			\$2,550.20	\$6.160 /CCF	\$0.023 /SqFt
Totals:		725,547 KBtu	6.436 KBtu/SqFt	\$21,932.00		

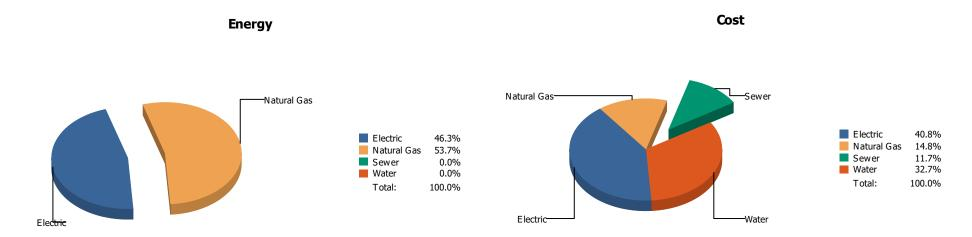
2/6/2022 3:09:30PM Page 62 of 107





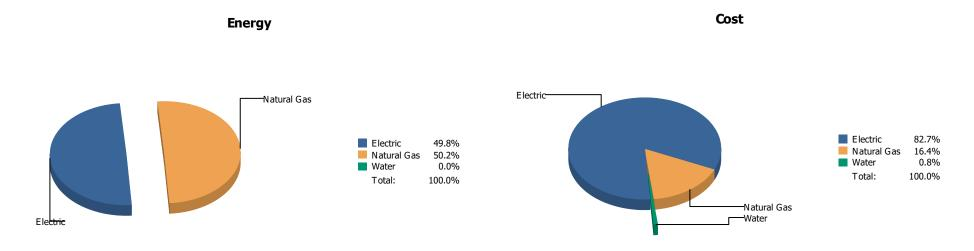
Commodity	Common Use	Energy Use	Energy Use / Area	Total Cost	Cost / Unit	Cost / Area
Place: [MAC] MACARTHUR	129 [BUILDING]					
Area: 143,341 SqFt						
Billing Period: Dec 2021						
ELECTRIC	73,600.00 kWh	251,123 KBtu	1.752 KBtu/SqFt	\$11,113.17	\$0.151 /kWh	\$0.078 /SqFt
NATURALGAS	4,550.00 CCF	468,650 KBtu	3.269 KBtu/SqFt	\$3,666.06	\$0.806 /CCF	\$0.026 /SqFt
SEWER	647.00 CCF			\$1,661.88	\$2.569 /CCF	\$0.012 /SqFt
WATER	258.00 CCF			\$1,322.12	\$5.124 /CCF	\$0.009 /SqFt
Totals:		719,773 KBtu	5.021 KBtu/SqFt	\$17,763.23		

2/6/2022 3:09:30PM Page 63 of 107



Commodity	Common Use	Energy Use	Energy Use / Area	Total Cost	Cost / Unit	Cost / Area
Place: [MAGOFFIN] MAGOF	FIN 047 [BUILDIN	IG]				
Area: 76,378 SqFt						
Billing Period: Dec 2021						
ELECTRIC	9,278.00 kWh	31,657 KBtu	0.414 KBtu/SqFt	\$1,305.43	\$0.141 /kWh	\$0.017 /SqFt
NATURALGAS	357.00 CCF	36,771 KBtu	0.481 KBtu/SqFt	\$474.24	\$1.328 /CCF	\$0.006 /SqFt
SEWER	3.00 CCF			\$373.91	\$124.637 /CCF	\$0.005 /SqFt
WATER	112.00 CCF			\$1,047.32	\$9.351 /CCF	\$0.014 /SqFt
Totals:		68,428 KBtu	0.896 KBtu/SqFt	\$3,200.90		

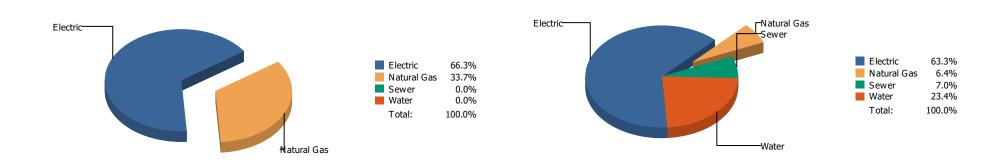
2/6/2022 3:09:30PM Page 64 of 107



Commodity	Common Use	Energy Use	Energy Use / Area	Total Cost	Cost / Unit	Cost / Area				
Place: [MAGOFFINNEWN	Place: [MAGOFFINNEWMIDDLESCHOOL] MAGOFFIN NEW MIDDLE SCHOOL [BUILDING]									
Area: 116,136 SqFt										
Billing Period: Dec 2021										
ELECTRIC	81,600.00 kWh	278,419 KBtu	2.397 KBtu/SqFt	\$11,466.27	\$0.141 /kWh	\$0.099 /SqFt				
NATURALGAS	2,726.00 CCF	280,778 KBtu	2.418 KBtu/SqFt	\$2,278.78	\$0.836 /CCF	\$0.020 /SqFt				
WATER	0.00 CCF			\$112.92	\$0.000 /CCF	\$0.001 /SqFt				
Totals:		559,197 KBtu	4.815 KBtu/SqFt	\$13,857.97						

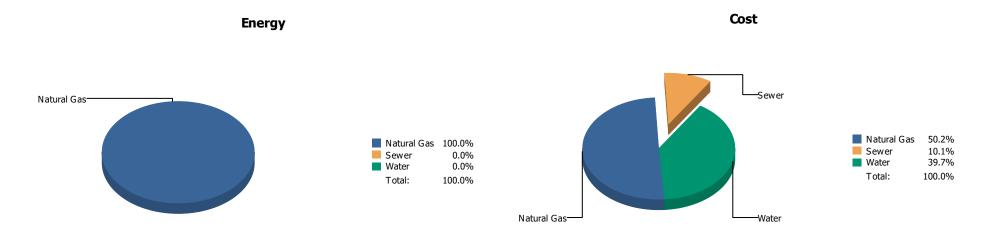
2/6/2022 3:09:30PM Page 65 of 107





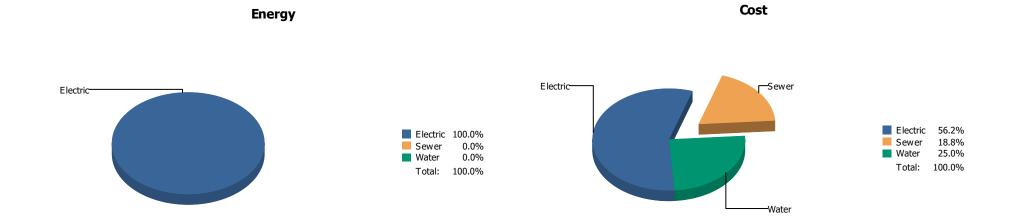
Commodity	Common Use	Energy Use	Energy Use / Area	Total Cost	Cost / Unit	Cost / Area
Place: [MAXINE] MAXINE S	SILVA HEALTH MAGNET 011	[BUILDING]				
Area: 80,909 SqFt						
Billing Period: Dec 2021						
ELECTRIC	48,300.00 kWh	164,800 KBtu	2.037 KBtu/SqFt	\$8,186.74	\$0.169 /kWh	\$0.101 /SqFt
NATURALGAS	812.00 CCF	83,636 KBtu	1.034 KBtu/SqFt	\$823.06	\$1.014 /CCF	\$0.010 /SqFt
SEWER	304.00 CCF			\$907.28	\$2.984 /CCF	\$0.011 /SqFt
WATER	776.00 CCF			\$3,024.27	\$3.897 /CCF	\$0.037 /SqFt
Totals:		248,436 KBtu	3.071 KBtu/SqFt	\$12,941.35		

2/6/2022 3:09:30PM Page 66 of 107



Commodity	Common Use	Energy Use	Energy Use / Area	Total Cost	Cost / Unit	Cost / Area
Place: [MESITA] MESITA	130 [BUILDING]					
Area: 100,583 SqFt						
Billing Period: Dec 2021						
NATURALGAS	2,215.00 CCF	228,145 KBtu	2.268 KBtu/SqFt	\$2,084.88	\$0.941 /CCF	\$0.021 /SqFt
SEWER	24.00 CCF			\$420.11	\$17.505 /CCF	\$0.004 /SqFt
WATER	235.00 CCF			\$1,648.54	\$7.015 /CCF	\$0.016 /SqFt
Totals:		228,145 KBtu	2.268 KBtu/SqFt	\$4,153.53		

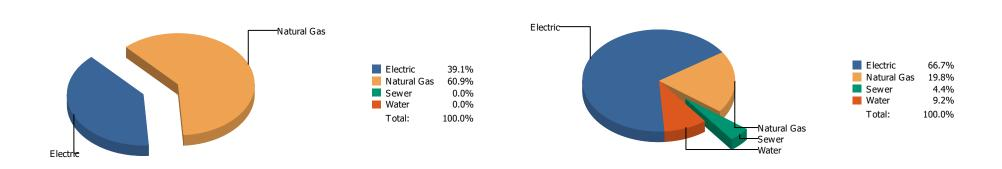
2/6/2022 3:09:30PM Page 67 of 107



Commodity	Common Use	Energy Use	Energy Use / Area	Total Cost	Cost / Unit	Cost / Area
Place: [MILAM] MILAM	131 [BUILDING]					
Area: 63,641 SqFt						
Billing Period: Dec 2021						
ELECTRIC	13,680.00 kWh	46,676 KBtu	0.733 KBtu/SqFt	\$2,133.73	\$0.156 /kWh	\$0.034 /SqFt
SEWER	46.00 CCF			\$711.98	\$15.478 /CCF	\$0.011 /SqFt
WATER	140.00 CCF			\$948.75	\$6.777 /CCF	\$0.015 /SqFt
Totals:		46,676 KBtu	0.733 KBtu/SqFt	\$3,794.46		

2/6/2022 3:09:30PM Page 68 of 107

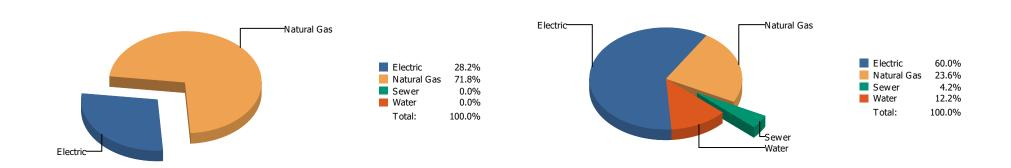




Commodity	Common Use	Energy Use	Energy Use / Area	Total Cost	Cost / Unit	Cost / Area
Place: [MOREHEAD] MORE	HEAD 046 [BUILDI	NG]				
Area: 119,353 SqFt						
Billing Period: Dec 2021						
ELECTRIC	56,646.00 kWh	193,276 KBtu	1.619 KBtu/SqFt	\$8,182.56	\$0.144 /kWh	\$0.068 /SqFt
NATURALGAS	2,921.00 CCF	300,863 KBtu	2.521 KBtu/SqFt	\$2,431.48	\$0.832 /CCF	\$0.020 /SqFt
SEWER	76.00 CCF			\$534.51	\$7.033 /CCF	\$0.004 /SqFt
WATER	333.00 CCF			\$1,127.67	\$3.386 /CCF	\$0.009 /SqFt
Totals:		494,139 KBtu	4.140 KBtu/SqFt	\$12,276.22		

2/6/2022 3:09:30PM Page 69 of 107

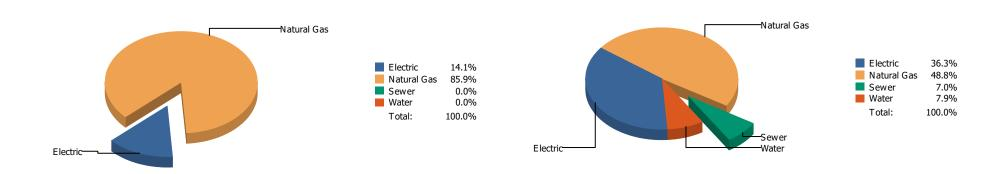




Commodity	Common Use	Energy Use	Energy Use / Area	Total Cost	Cost / Unit	Cost / Area		
Place: [MOYE_2] MOYE [BUILDING]								
Area: 93,197 SqFt								
Billing Period: Dec 2021								
ELECTRIC	33,120.00 kWh	113,005 KBtu	1.213 KBtu/SqFt	\$5,949.42	\$0.180 /kWh	\$0.064 /SqFt		
NATURALGAS	2,799.00 CCF	288,297 KBtu	3.093 KBtu/SqFt	\$2,334.31	\$0.834 /CCF	\$0.025 /SqFt		
SEWER	23.00 CCF			\$417.91	\$18.170 /CCF	\$0.004 /SqFt		
WATER	235.00 CCF			\$1,210.48	\$5.151 /CCF	\$0.013 /SqFt		
Totals:		401,302 KBtu	4.306 KBtu/SqFt	\$9,912.12				

2/6/2022 3:09:30PM Page 70 of 107






Commodity	Common Use	Energy Use	Energy Use / Area	Total Cost	Cost / Unit	Cost / Area
Place: [MULTI-MEDIACENTE	R] MULTI-MEDIA CENTER	[BUILDING]				
Area: 27,633 SqFt						
Billing Period: Dec 2021						
ELECTRIC	10,317.00 kWh	35,202 KBtu	1.274 KBtu/SqFt	\$1,327.48	\$0.129 /kWh	\$0.048 /SqFt
NATURALGAS	2,075.00 CCF	213,725 KBtu	7.734 KBtu/SqFt	\$1,786.78	\$0.861 /CCF	\$0.065 /SqFt
SEWER	68.00 CCF			\$257.49	\$3.787 /CCF	\$0.009 /SqFt
WATER	70.00 CCF			\$288.31	\$4.119 /CCF	\$0.010 /SqFt
Totals:		248,927 KBtu	9.008 KBtu/SqFt	\$3,660.06		

2/6/2022 3:09:30PM Page 71 of 107






Commodity	Common Use	Energy Use	Energy Use / Area	Total Cost	Cost / Unit	Cost / Area
Place: [NE-AREA-OFFICES]	N.E. AREA OFFICES	882 [BUILDING]				
Area: 7,328 SqFt						
Billing Period: Dec 2021						
ELECTRIC	80.00 kWh	273 KBtu	0.037 KBtu/SqFt	\$30.86	\$0.386 /kWh	\$0.004 /SqFt
Totals:		273 KBtu	0.037 KBtu/SqFt	\$30.86		

2/6/2022 3:09:30PM Page 72 of 107

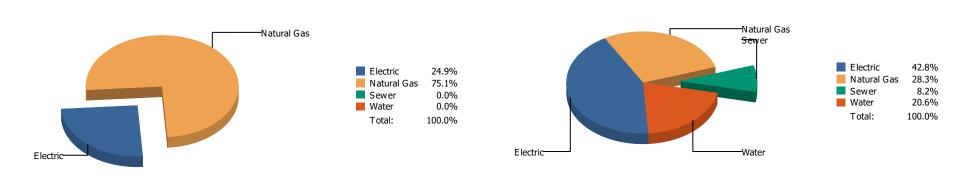




Commodity	Common Use	Energy Use	Energy Use / Area	Total Cost	Cost / Unit	Cost / Area
Place: [NETRANSPORTATION	I] N.E. TRANSPORTATION	826 [BUILDING]				
Area: 5,995 SqFt						
Billing Period: Dec 2021						
ELECTRIC	421.00 kWh	1,436 KBtu	0.240 KBtu/SqFt	\$74.71	\$0.177 /kWh	\$0.012 /SqFt
NATURALGAS	719.00 CCF	74,057 KBtu	12.353 KBtu/SqFt	\$752.34	\$1.046 /CCF	\$0.125 /SqFt
SEWER	38.00 CCF			\$450.91	\$11.866 /CCF	\$0.075 /SqFt
WATER	27.00 CCF			\$436.96	\$16.184 /CCF	\$0.073 /SqFt
Totals:		75,493 KBtu	12.593 KBtu/SqFt	\$1,714.92		

2/6/2022 3:09:30PM Page 73 of 107

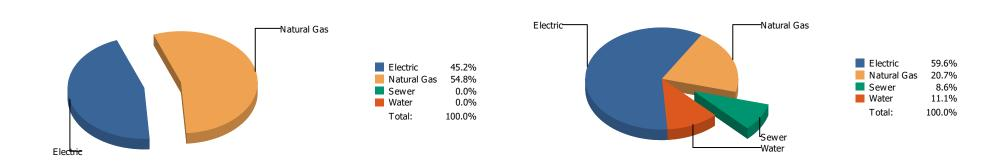




Commodity	Common Use	Energy Use	Energy Use / Area	Total Cost	Cost / Unit	Cost / Area
Place: [NEWMAN] NEWMAN	I ELEMENTARY	133 [BUILDING]				
Area: 73,291 SqFt						
Billing Period: Dec 2021						
ELECTRIC	19,753.00 kWh	67,397 KBtu	0.920 KBtu/SqFt	\$3,190.67	\$0.162 /kWh	\$0.043 /SqFt
NATURALGAS	1,977.00 CCF	203,631 KBtu	2.778 KBtu/SqFt	\$2,104.43	\$1.064 /CCF	\$0.029 /SqFt
SEWER	191.00 CCF			\$613.83	\$3.214 /CCF	\$0.008 /SqFt
WATER	417.00 CCF			\$1,537.69	\$3.688 /CCF	\$0.021 /SqFt
Totals:		271,028 KBtu	3.698 KBtu/SqFt	\$7,446.62		

2/6/2022 3:09:30PM Page 74 of 107

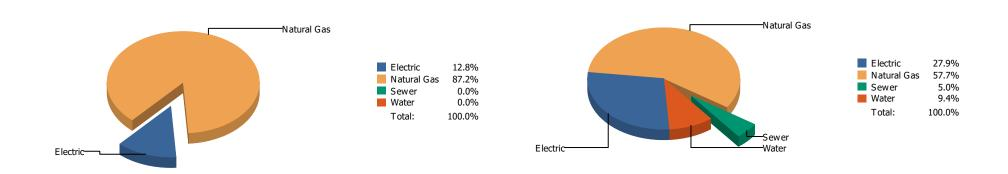




Commodity	Common Use	Energy Use	Energy Use / Area	Total Cost	Cost / Unit	Cost / Area
Place: [NIXON] L.A. NIXON	161 [BUILDING]					
Area: 76,873 SqFt						
Billing Period: Dec 2021						
ELECTRIC	26,240.00 kWh	89,531 KBtu	1.165 KBtu/SqFt	\$3,470.04	\$0.132 /kWh	\$0.045 /SqFt
NATURALGAS	1,054.00 CCF	108,562 KBtu	1.412 KBtu/SqFt	\$1,204.32	\$1.143 /CCF	\$0.016 /SqFt
SEWER	31.00 CCF			\$500.31	\$16.139 /CCF	\$0.006 /SqFt
WATER	84.00 CCF			\$642.85	\$7.653 /CCF	\$0.008 /SqFt
Totals:		198,093 KBtu	2.577 KBtu/SqFt	\$5,817.52		

2/6/2022 3:09:30PM Page 75 of 107

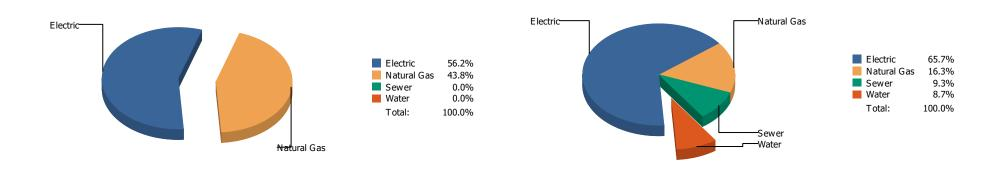




Commodity	Common Use	Energy Use	Energy Use / Area	Total Cost	Cost / Unit	Cost / Area
Place: [OCC-CTR] OCCUPAT	IONAL CTR. [BUILDING]					
Area: 11,845 SqFt						
Billing Period: Dec 2021						
ELECTRIC	4,700.00 kWh	16,036 KBtu	1.354 KBtu/SqFt	\$490.70	\$0.104 /kWh	\$0.041 /SqFt
NATURALGAS	1,060.00 CCF	109,180 KBtu	9.217 KBtu/SqFt	\$1,013.30	\$0.956 /CCF	\$0.086 /SqFt
SEWER	1.00 CCF			\$87.94	\$87.940 /CCF	\$0.007 /SqFt
WATER	15.00 CCF			\$164.51	\$10.967 /CCF	\$0.014 /SqFt
Totals:		125,216 KBtu	10.571 KBtu/SqFt	\$1,756.45		

2/6/2022 3:09:30PM Page 76 of 107

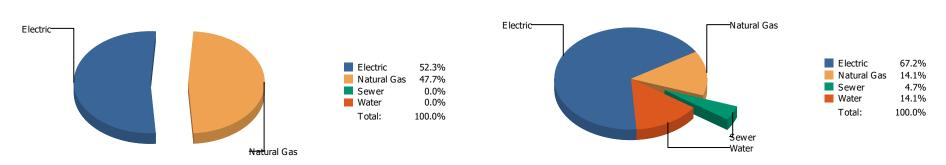




Commodity	Common Use	Energy Use	Energy Use / Area	Total Cost	Cost / Unit	Cost / Area
Place: [PARK] PARK	134 [BUILDING]					
Area: 63,609 SqFt						
Billing Period: Dec 2021						
ELECTRIC	29,396.00 kWh	100,299 KBtu	1.577 KBtu/SqFt	\$3,938.04	\$0.134 /kWh	\$0.062 /SqFt
NATURALGAS	758.00 CCF	78,074 KBtu	1.227 KBtu/SqFt	\$979.54	\$1.292 /CCF	\$0.015 /SqFt
SEWER	117.00 CCF			\$558.92	\$4.777 /CCF	\$0.009 /SqFt
WATER	122.00 CCF			\$519.27	\$4.256 /CCF	\$0.008 /SqFt
Totals:		178,373 KBtu	2.804 KBtu/SqFt	\$5,995.77		

2/6/2022 3:09:30PM Page 77 of 107

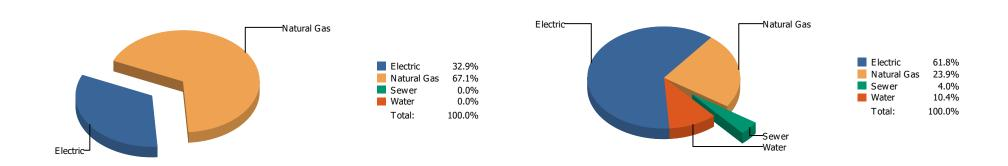




Commodity	Common Use	Energy Use	Energy Use / Area	Total Cost	Cost / Unit	Cost / Area
Place: [PAUL-MORENO 1]	PAUL MORENO	167 [BUILDING]				
Area: 87,824 SqFt						
Billing Period: Dec 2021						
ELECTRIC	36,400.00 kWh	124,197 KBtu	1.414 KBtu/SqFt	\$5,910.46	\$0.162 /kWh	\$0.067 /SqFt
NATURALGAS	1,099.00 CCF	113,197 KBtu	1.289 KBtu/SqFt	\$1,238.46	\$1.127 /CCF	\$0.014 /SqFt
SEWER	39.00 CCF			\$410.02	\$10.513 /CCF	\$0.005 /SqFt
WATER	267.00 CCF			\$1,238.31	\$4.638 /CCF	\$0.014 /SqFt
Totals:		237,394 KBtu	2.703 KBtu/SqFt	\$8,797.25		

2/6/2022 3:09:30PM Page 78 of 107

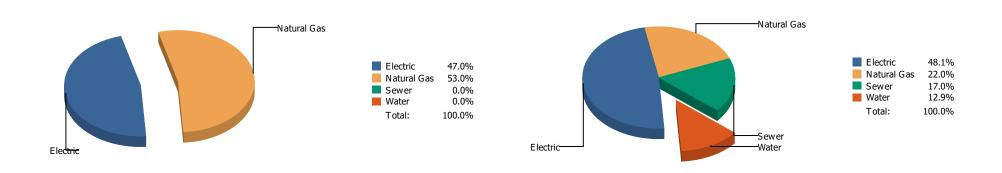




Commodity	Common Use	Energy Use	Energy Use / Area	Total Cost	Cost / Unit	Cost / Area
Place: [POLK] POLK	159 [BUILDING]					
Area: 67,321 SqFt						
Billing Period: Dec 2021						
ELECTRIC	30,780.00 kWh	105,021 KBtu	1.560 KBtu/SqFt	\$5,163.16	\$0.168 /kWh	\$0.077 /SqFt
NATURALGAS	2,082.00 CCF	214,446 KBtu	3.185 KBtu/SqFt	\$1,997.48	\$0.959 /CCF	\$0.030 /SqFt
SEWER	42.00 CCF			\$330.88	\$7.878 /CCF	\$0.005 /SqFt
WATER	192.00 CCF			\$869.04	\$4.526 /CCF	\$0.013 /SqFt
Totals:		319,467 KBtu	4.745 KBtu/SqFt	\$8,360.56		

2/6/2022 3:09:30PM Page 79 of 107

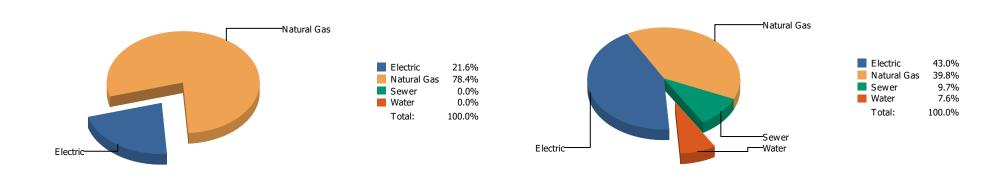




Commodity	Common Use	Energy Use	Energy Use / Area	Total Cost	Cost / Unit	Cost / Area
Place: [POWELL_2] POWEL		175 [BUILDING]				
Area: 79,770 SqFt						
Billing Period: Dec 2021						
ELECTRIC	36,120.00 kWh	123,241 KBtu	1.545 KBtu/SqFt	\$5,154.21	\$0.143 /kWh	\$0.065 /SqFt
NATURALGAS	1,347.00 CCF	138,741 KBtu	1.739 KBtu/SqFt	\$2,354.00	\$1.748 /CCF	\$0.029 /SqFt
SEWER	219.00 CCF			\$1,819.17	\$8.307 /CCF	\$0.023 /SqFt
WATER	243.00 CCF			\$1,378.63	\$5.673 /CCF	\$0.017 /SqFt
Totals:		261,982 KBtu	3.284 KBtu/SqFt	\$10,706.01		

2/6/2022 3:09:30PM Page 80 of 107

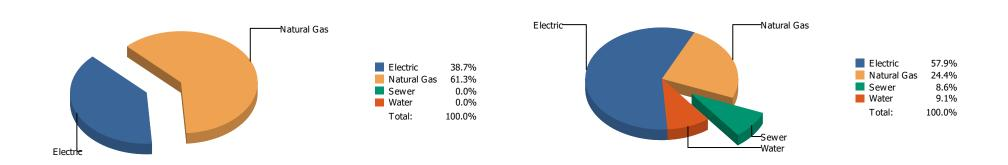




Commodity	Common Use	Energy Use	Energy Use / Area	Total Cost	Cost / Unit	Cost / Area
Place: [PROFESSIONAL-DEV]	EPISD PROF DEVELOPMENT CI	ENTER931 [BUILDING	5]			
Area: 18,400 SqFt						
Billing Period: Dec 2021						
ELECTRIC	6,520.00 kWh	22,246 KBtu	1.209 KBtu/SqFt	\$866.93	\$0.133 /kWh	\$0.047 /SqFt
NATURALGAS	785.00 CCF	80,855 KBtu	4.394 KBtu/SqFt	\$802.52	\$1.022 /CCF	\$0.044 /SqFt
SEWER	50.00 CCF			\$195.74	\$3.915 /CCF	\$0.011 /SqFt
WATER	15.00 CCF			\$152.90	\$10.193 /CCF	\$0.008 /SqFt
Totals:		103,101 KBtu	5.603 KBtu/SqFt	\$2,018.09		

2/6/2022 3:09:30PM Page 81 of 107

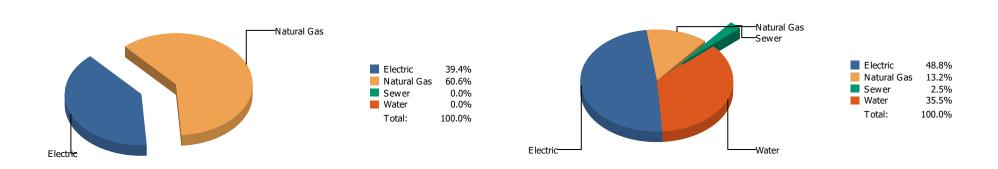




Commodity	Common Use	Energy Use	Energy Use / Area	Total Cost	Cost / Unit	Cost / Area
Place: [PUTNAM] PUTNAM	135 [BUILDING]					
Area: 61,978 SqFt						
Billing Period: Dec 2021						
ELECTRIC	19,426.00 kWh	66,282 KBtu	1.069 KBtu/SqFt	\$2,809.77	\$0.145 /kWh	\$0.045 /SqFt
NATURALGAS	1,019.00 CCF	104,957 KBtu	1.693 KBtu/SqFt	\$1,181.41	\$1.159 /CCF	\$0.019 /SqFt
SEWER	83.00 CCF			\$418.72	\$5.045 /CCF	\$0.007 /SqFt
WATER	107.00 CCF			\$441.39	\$4.125 /CCF	\$0.007 /SqFt
Totals:		171,239 KBtu	2.763 KBtu/SqFt	\$4,851.29		

2/6/2022 3:09:30PM Page 82 of 107

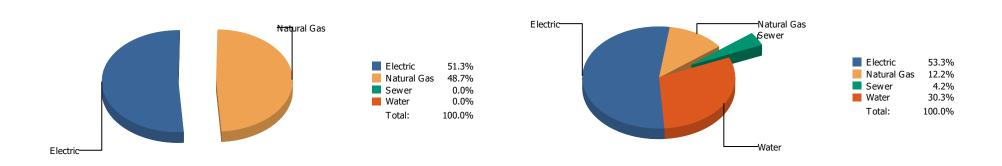




Commodity	Common Use	Energy Use	Energy Use / Area	Total Cost	Cost / Unit	Cost / Area
Place: [RICHARDS] RICHAR	RDSON [BUILDING]					
Area: 115,872 SqFt						
Billing Period: Dec 2021						
ELECTRIC	39,000.00 kWh	133,068 KBtu	1.148 KBtu/SqFt	\$6,351.65	\$0.163 /kWh	\$0.055 /SqFt
NATURALGAS	1,987.00 CCF	204,661 KBtu	1.766 KBtu/SqFt	\$1,719.71	\$0.865 /CCF	\$0.015 /SqFt
SEWER	41.00 CCF			\$328.68	\$8.017 /CCF	\$0.003 /SqFt
WATER	652.00 CCF			\$4,628.00	\$7.098 /CCF	\$0.040 /SqFt
Totals:		337,729 KBtu	2.915 KBtu/SqFt	\$13,028.04		

2/6/2022 3:09:30PM Page 83 of 107

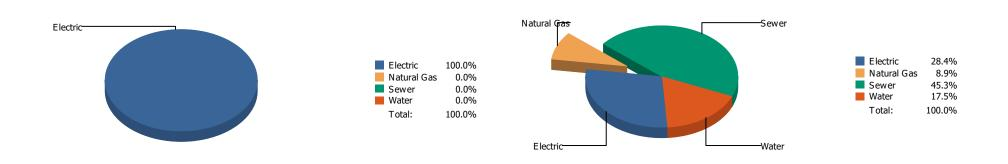




Commodity	Common Use	Energy Use	Energy Use / Area	Total Cost	Cost / Unit	Cost / Area
Place: [RIVERA] RIVERA	156 [BUILDING]					
Area: 77,562 SqFt						
Billing Period: Dec 2021						
ELECTRIC	37,215.00 kWh	126,978 KBtu	1.637 KBtu/SqFt	\$5,626.16	\$0.151 /kWh	\$0.072 /SqFt
NATURALGAS	1,171.00 CCF	120,613 KBtu	1.555 KBtu/SqFt	\$1,292.62	\$1.104 /CCF	\$0.017 /SqFt
SEWER	44.00 CCF			\$443.17	\$10.072 /CCF	\$0.006 /SqFt
WATER	448.00 CCF			\$3,193.82	\$7.129 /CCF	\$0.041 /SqFt
Totals:		247,591 KBtu	3.192 KBtu/SqFt	\$10,555.77		

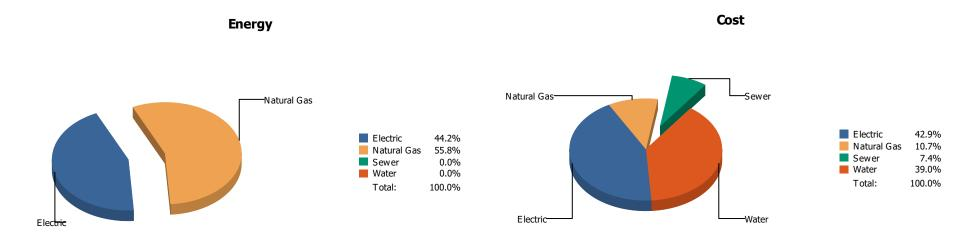
2/6/2022 3:09:30PM Page 84 of 107





Commodity	Common Use	Energy Use	Energy Use / Area	Total Cost	Cost / Unit	Cost / Area
Place: [ROBERTS] ROBERTS	136 [BUILDING]					
Area: 81,457 SqFt						
Billing Period: Dec 2021						
ELECTRIC	6,540.00 kWh	22,314 KBtu	0.274 KBtu/SqFt	\$622.07	\$0.095 /kWh	\$0.008 /SqFt
NATURALGAS	0.00 CCF	0 KBtu	0.000 KBtu/SqFt	\$194.75	\$0.000 /CCF	\$0.002 /SqFt
SEWER	343.00 CCF			\$993.08	\$2.895 /CCF	\$0.012 /SqFt
WATER	56.00 CCF			\$382.83	\$6.836 /CCF	\$0.005 /SqFt
Totals:		22,314 KBtu	0.274 KBtu/SqFt	\$2,192.73		

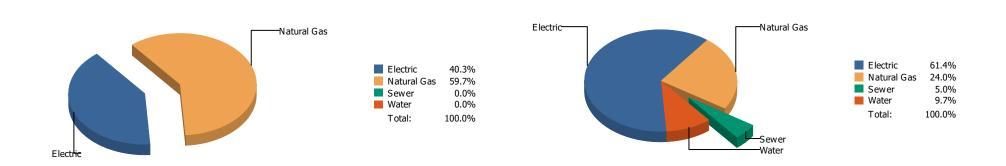
2/6/2022 3:09:30PM Page 85 of 107



Commodity	Common Use	Energy Use	Energy Use / Area	Total Cost	Cost / Unit	Cost / Area
Place: [ROSS] ROSS	042 [BUILDING]					
Area: 131,497 SqFt						
Billing Period: Dec 2021						
ELECTRIC	37,817.00 kWh	129,032 KBtu	0.981 KBtu/SqFt	\$5,652.54	\$0.149 /kWh	\$0.043 /SqFt
NATURALGAS	1,579.00 CCF	162,637 KBtu	1.237 KBtu/SqFt	\$1,406.42	\$0.891 /CCF	\$0.011 /SqFt
SEWER	336.00 CCF			\$977.68	\$2.910 /CCF	\$0.007 /SqFt
WATER	1,108.00 CCF			\$5,129.57	\$4.630 /CCF	\$0.039 /SqFt
Totals:		291,669 KBtu	2.218 KBtu/SqFt	\$13,166.21		

2/6/2022 3:09:30PM Page 86 of 107

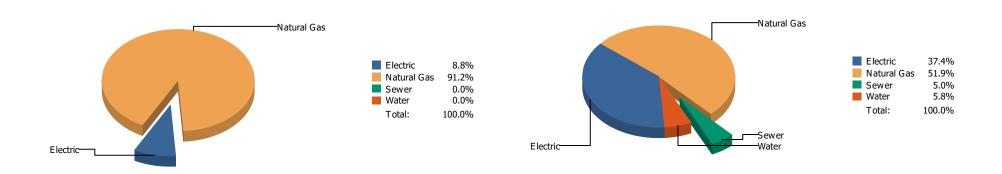




Commodity	Common Use	Energy Use	Energy Use / Area	Total Cost	Cost / Unit	Cost / Area
Place: [RUSK] RUSK	138 [BUILDING]					
Area: 67,240 SqFt						
Billing Period: Dec 2021						
ELECTRIC	21,538.00 kWh	73,488 KBtu	1.093 KBtu/SqFt	\$3,081.79	\$0.143 /kWh	\$0.046 /SqFt
NATURALGAS	1,056.00 CCF	108,768 KBtu	1.618 KBtu/SqFt	\$1,203.42	\$1.140 /CCF	\$0.018 /SqFt
SEWER	15.00 CCF			\$248.78	\$16.585 /CCF	\$0.004 /SqFt
WATER	89.00 CCF			\$485.34	\$5.453 /CCF	\$0.007 /SqFt
Totals:		182,256 KBtu	2.711 KBtu/SqFt	\$5,019.33		

2/6/2022 3:09:30PM Page 87 of 107






Commodity	Common Use	Energy Use	Energy Use / Area	Total Cost	Cost / Unit	Cost / Area
Place: [SAN-JAC] SAN JACI	NTO 139 [BUILDING	1				
Area: 29,589 SqFt						
Billing Period: Dec 2021						
ELECTRIC	4,500.00 kWh	15,354 KBtu	0.519 KBtu/SqFt	\$998.96	\$0.222 /kWh	\$0.034 /SqFt
NATURALGAS	1,554.00 CCF	160,062 KBtu	5.410 KBtu/SqFt	\$1,387.12	\$0.893 /CCF	\$0.047 /SqFt
SEWER	12.00 CCF			\$134.29	\$11.191 /CCF	\$0.005 /SqFt
WATER	14.00 CCF			\$153.91	\$10.994 /CCF	\$0.005 /SqFt
Totals:		175,416 KBtu	5.928 KBtu/SqFt	\$2,674.28		

2/6/2022 3:09:30PM Page 88 of 107

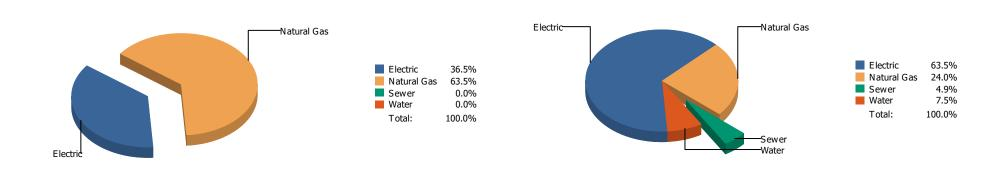




Commodity	Common Use	Energy Use	Energy Use / Area	Total Cost	Cost / Unit	Cost / Area
Place: [SCHUSTER] SCHUST	TER 140 [BUILDING]					
Area: 34,371 SqFt						
Billing Period: Dec 2021						
ELECTRIC	320.00 kWh	1,092 KBtu	0.032 KBtu/SqFt	\$240.31	\$0.751 /kWh	\$0.007 /SqFt
Totals:		1,092 KBtu	0.032 KBtu/SqFt	\$240.31		

2/6/2022 3:09:30PM Page 89 of 107

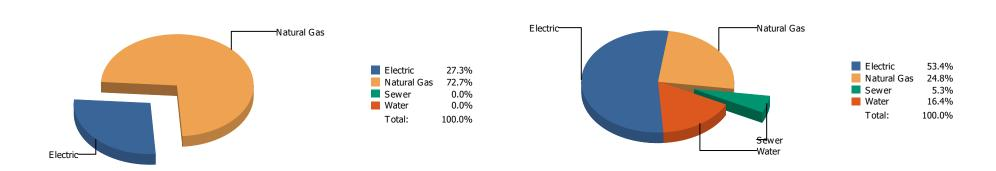




Commodity	Common Use	Energy Use	Energy Use / Area	Total Cost	Cost / Unit	Cost / Area
Place: [STANTON] STANTON	141 [BUILDING]					
Area: 75,957 SqFt						
Billing Period: Dec 2021						
ELECTRIC	19,505.00 kWh	66,551 KBtu	0.876 KBtu/SqFt	\$3,336.18	\$0.171 /kWh	\$0.044 /SqFt
NATURALGAS	1,126.00 CCF	115,978 KBtu	1.527 KBtu/SqFt	\$1,259.56	\$1.119 /CCF	\$0.016 /SqFt
SEWER	30.00 CCF			\$259.63	\$8.654 /CCF	\$0.003 /SqFt
WATER	81.00 CCF			\$395.20	\$4.879 /CCF	\$0.005 /SqFt
Totals:		182,529 KBtu	2.403 KBtu/SqFt	\$5,250.57		

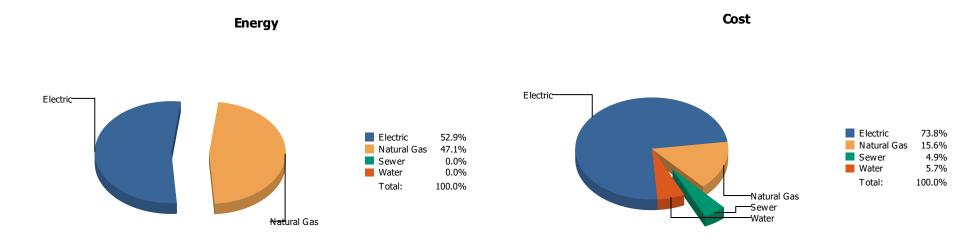
2/6/2022 3:09:30PM Page 90 of 107





Commodity	Common Use	Energy Use	Energy Use / Area	Total Cost	Cost / Unit	Cost / Area
Place: [SUNRISEMOUNT]	SUNRISE MOUNTAIN ELEMEN	TARY 150 [BUILDING]				
Area: 78,368 SqFt						
Billing Period: Dec 2021						
ELECTRIC	24,310.00 kWh	82,946 KBtu	1.058 KBtu/SqFt	\$3,957.52	\$0.163 /kWh	\$0.050 /SqFt
NATURALGAS	2,145.00 CCF	220,935 KBtu	2.819 KBtu/SqFt	\$1,836.89	\$0.856 /CCF	\$0.023 /SqFt
SEWER	32.00 CCF			\$394.62	\$12.332 /CCF	\$0.005 /SqFt
WATER	187.00 CCF			\$1,218.10	\$6.514 /CCF	\$0.016 /SqFt
Totals:		303,881 KBtu	3.878 KBtu/SqFt	\$7,407.13		

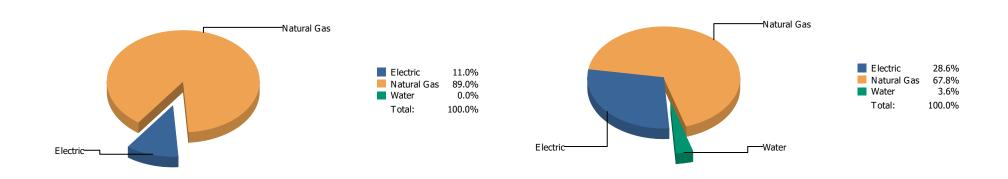
2/6/2022 3:09:30PM Page 91 of 107



Commodity	Common Use	Energy Use	Energy Use / Area	Total Cost	Cost / Unit	Cost / Area
Place: [SUNSET-HIGH_1]	TECHNOLOGY SERVICES [I	BUILDING]				
Area: 33,263 SqFt						
Billing Period: Dec 2021						
ELECTRIC	16,200.00 kWh	55,274 KBtu	1.662 KBtu/SqFt	\$2,689.30	\$0.166 /kWh	\$0.081 /SqFt
NATURALGAS	477.00 CCF	49,131 KBtu	1.477 KBtu/SqFt	\$568.08	\$1.191 /CCF	\$0.017 /SqFt
SEWER	32.00 CCF			\$178.29	\$5.572 /CCF	\$0.005 /SqFt
WATER	37.00 CCF			\$209.11	\$5.652 /CCF	\$0.006 /SqFt
Totals:		104,405 KBtu	3.139 KBtu/SqFt	\$3,644.78		

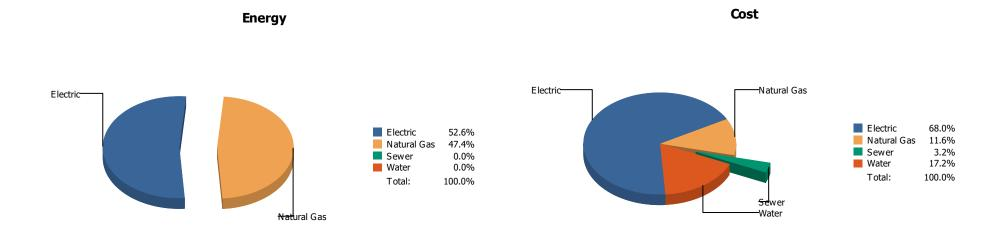
2/6/2022 3:09:30PM Page 92 of 107





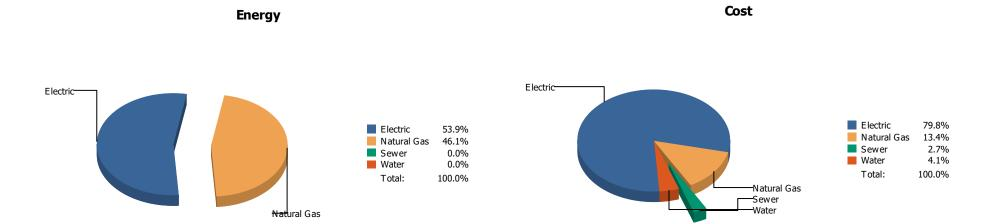
Commodity	Common Use	Energy Use	Energy Use / Area	Total Cost	Cost / Unit	Cost / Area
Place: [TERRACE] TERRACE	HILLS 048 [BUILDING	3]				
Area: 138,021 SqFt						
Billing Period: Dec 2021						
ELECTRIC	4,650.00 kWh	15,866 KBtu	0.115 KBtu/SqFt	\$487.77	\$0.105 /kWh	\$0.004 /SqFt
NATURALGAS	1,248.00 CCF	128,544 KBtu	0.931 KBtu/SqFt	\$1,156.60	\$0.927 /CCF	\$0.008 /SqFt
WATER	0.00 CCF			\$60.68	\$0.000 /CCF	\$0.000 /SqFt
Totals:		144,410 KBtu	1.046 KBtu/SqFt	\$1,705.05		

2/6/2022 3:09:30PM Page 93 of 107



Commodity	Common Use	Energy Use	Energy Use / Area	Total Cost	Cost / Unit	Cost / Area
Place: [TIPPENELEMENTARY] TIPPIN ELEMENTARY	168 [BUILDING]				
Area: 88,360 SqFt						
Billing Period: Dec 2021						
ELECTRIC	59,040.00 kWh	201,444 KBtu	2.280 KBtu/SqFt	\$9,066.24	\$0.154 /kWh	\$0.103 /SqFt
NATURALGAS	1,765.00 CCF	181,795 KBtu	2.057 KBtu/SqFt	\$1,550.55	\$0.878 /CCF	\$0.018 /SqFt
SEWER	85.00 CCF			\$425.48	\$5.006 /CCF	\$0.005 /SqFt
WATER	447.00 CCF			\$2,291.95	\$5.127 /CCF	\$0.026 /SqFt
Totals:		383,239 KBtu	4.337 KBtu/SqFt	\$13,334.22		

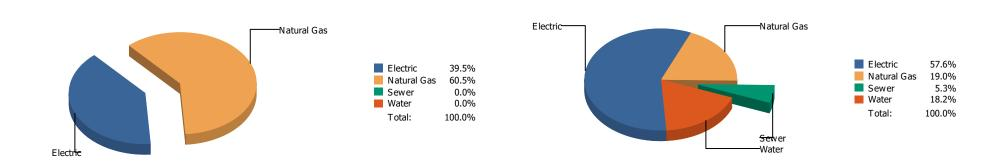
2/6/2022 3:09:30PM Page 94 of 107



Commodity	Common Use	Energy Use	Energy Use / Area	Total Cost	Cost / Unit	Cost / Area
Place: [TOMLEA_2] TOM LE	A 178 [BUILDING]					
Area: 88,828 SqFt						
Billing Period: Dec 2021						
ELECTRIC	69,280.00 kWh	236,383 KBtu	2.661 KBtu/SqFt	\$10,136.64	\$0.146 /kWh	\$0.114 /SqFt
NATURALGAS	1,964.00 CCF	202,292 KBtu	2.277 KBtu/SqFt	\$1,702.18	\$0.867 /CCF	\$0.019 /SqFt
SEWER	50.00 CCF			\$348.48	\$6.970 /CCF	\$0.004 /SqFt
WATER	90.00 CCF			\$518.53	\$5.761 /CCF	\$0.006 /SqFt
Totals:		438,675 KBtu	4.938 KBtu/SqFt	\$12,705.83		

2/6/2022 3:09:30PM Page 95 of 107

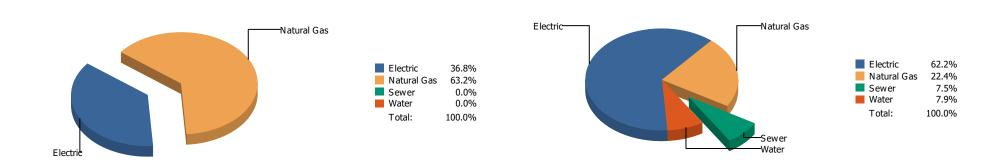




Commodity	Common Use	Energy Use	Energy Use / Area	Total Cost	Cost / Unit	Cost / Area
Place: [TRAVIS] TRAVIS	143 [BUILDING]					
Area: 78,925 SqFt						
Billing Period: Dec 2021						
ELECTRIC	18,484.00 kWh	63,067 KBtu	0.799 KBtu/SqFt	\$2,789.33	\$0.151 /kWh	\$0.035 /SqFt
NATURALGAS	939.00 CCF	96,717 KBtu	1.225 KBtu/SqFt	\$919.65	\$0.979 /CCF	\$0.012 /SqFt
SEWER	29.00 CCF			\$257.43	\$8.877 /CCF	\$0.003 /SqFt
WATER	244.00 CCF			\$880.25	\$3.608 /CCF	\$0.011 /SqFt
Totals:		159,784 KBtu	2.025 KBtu/SqFt	\$4,846.66		

2/6/2022 3:09:30PM Page 96 of 107

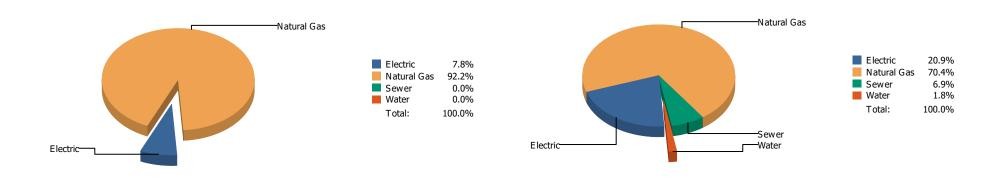




Commodity	Common Use	Energy Use	Energy Use / Area	Total Cost	Cost / Unit	Cost / Area
Place: [VILAS] VILAS	144 [BUILDING]					
	144 [BOILDING]					
Area: 66,992 SqFt						
Billing Period: Dec 2021						
ELECTRIC	29,884.00 kWh	101,964 KBtu	1.522 KBtu/SqFt	\$5,259.42	\$0.176 /kWh	\$0.078 /SqFt
NATURALGAS	1,701.00 CCF	175,203 KBtu	2.615 KBtu/SqFt	\$1,894.63	\$1.114 /CCF	\$0.028 /SqFt
SEWER	92.00 CCF			\$633.96	\$6.891 /CCF	\$0.009 /SqFt
WATER	116.00 CCF			\$665.00	\$5.733 /CCF	\$0.010 /SqFt
Totals:		277,167 KBtu	4.137 KBtu/SqFt	\$8,453.01		


2/6/2022 3:09:30PM Page 97 of 107






Commodity	Common Use	Energy Use	Energy Use / Area	Total Cost	Cost / Unit	Cost / Area
Place: [WAINWRIG] WAI	NWRIGHT 145 [BU	JILDING]				
Area: 38,227 SqFt						
Billing Period: Dec 2021						
ELECTRIC	7,289.00 kWh	24,870 KBtu	0.651 KBtu/SqFt	\$767.85	\$0.105 /kWh	\$0.020 /SqFt
NATURALGAS	2,870.00 CCF	295,610 KBtu	7.733 KBtu/SqFt	\$2,587.48	\$0.902 /CCF	\$0.068 /SqFt
SEWER	17.00 CCF			\$253.18	\$14.893 /CCF	\$0.007 /SqFt
WATER	6.00 CCF			\$65.74	\$10.957 /CCF	\$0.002 /SqFt
Totals:		320,480 KBtu	8.384 KBtu/SqFt	\$3,674.25		

2/6/2022 3:09:30PM Page 98 of 107

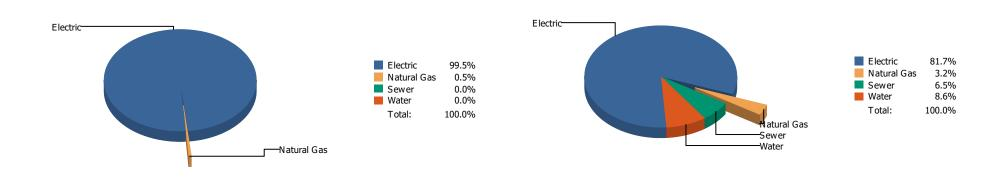




Commodity	Common Use	Energy Use	Energy Use / Area	Total Cost	Cost / Unit	Cost / Area
DI FWEGGER I						
Place: [WESTSIDE] W	ESTSIDE TRANPORTATION	951 [BUILDING]				
Area: 4,040 SqFt						
Billing Period: Dec 2021						
ELECTRIC	2,472.00 kWh	8,434 KBtu	2.088 KBtu/SqFt	\$346.96	\$0.140 /kWh	\$0.086 /SqFt
Totals:		8,434 KBtu	2.088 KBtu/SqFt	\$346.96		

2/6/2022 3:09:30PM Page 99 of 107

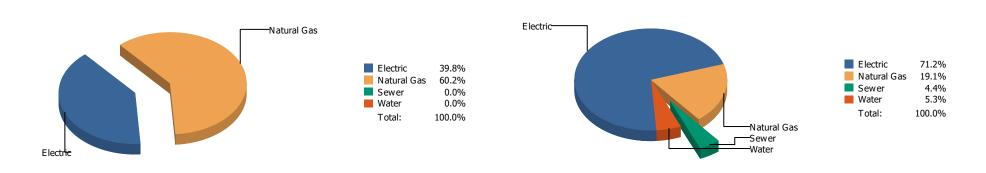




Commodity	Common Use	Energy Use	Energy Use / Area	Total Cost	Cost / Unit	Cost / Area
Place: [W-HILLS] WESTERN	HILLS 146 [BUILD	ING]				
Area: 77,753 SqFt						
Billing Period: Dec 2021						
ELECTRIC	32,640.00 kWh	111,368 KBtu	1.432 KBtu/SqFt	\$5,131.70	\$0.157 /kWh	\$0.066 /SqFt
NATURALGAS	5.00 CCF	515 KBtu	0.007 KBtu/SqFt	\$198.65	\$39.730 /CCF	\$0.003 /SqFt
SEWER	20.00 CCF			\$411.31	\$20.566 /CCF	\$0.005 /SqFt
WATER	60.00 CCF			\$538.21	\$8.970 /CCF	\$0.007 /SqFt
Totals:		111,883 KBtu	1.439 KBtu/SqFt	\$6,279.87		

2/6/2022 3:09:30PM Page 100 of 107

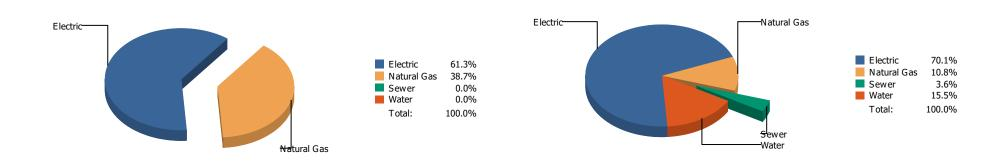




Commodity	Common Use	Energy Use	Energy Use / Area	Total Cost	Cost / Unit	Cost / Area
Place: [WHITAKER] WHITA	KER 153 [BUILD]	ING]				
Area: 89,458 SqFt						
Billing Period: Dec 2021						
ELECTRIC	38,880.00 kWh	132,659 KBtu	1.483 KBtu/SqFt	\$6,306.10	\$0.162 /kWh	\$0.070 /SqFt
NATURALGAS	1,952.00 CCF	201,056 KBtu	2.247 KBtu/SqFt	\$1,690.12	\$0.866 /CCF	\$0.019 /SqFt
SEWER	20.00 CCF			\$390.37	\$19.519 /CCF	\$0.004 /SqFt
WATER	34.00 CCF			\$471.80	\$13.876 /CCF	\$0.005 /SqFt
Totals:		333,715 KBtu	3.730 KBtu/SqFt	\$8,858.39		

2/6/2022 3:09:30PM Page 101 of 107

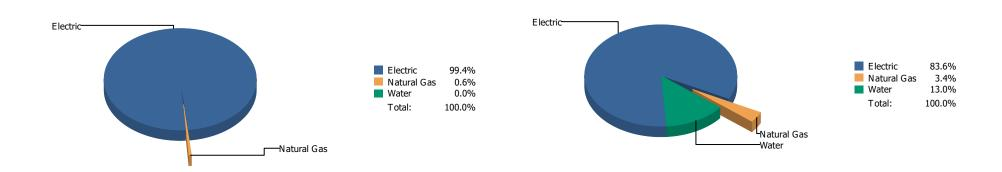




Commodity	Common Use	Energy Use	Energy Use / Area	Total Cost	Cost / Unit	Cost / Area
Place: [WHITE] ZACH WHI	TE ELEMENTARY NEW-1997	[BUILDING]				
Area: 92,458 SqFt						
Billing Period: Dec 2021						
ELECTRIC	41,100.00 kWh	140,233 KBtu	1.517 KBtu/SqFt	\$6,879.07	\$0.167 /kWh	\$0.074 /SqFt
NATURALGAS	859.00 CCF	88,477 KBtu	0.957 KBtu/SqFt	\$1,055.11	\$1.228 /CCF	\$0.011 /SqFt
SEWER	64.00 CCF			\$356.58	\$5.572 /CCF	\$0.004 /SqFt
WATER	409.00 CCF			\$1,519.30	\$3.715 /CCF	\$0.016 /SqFt
Totals:		228,710 KBtu	2.474 KBtu/SqFt	\$9,810.06		

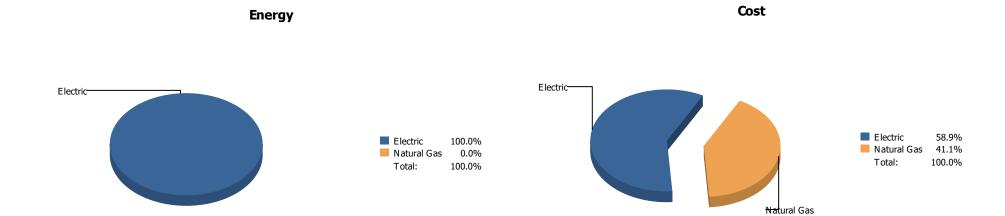
2/6/2022 3:09:30PM Page 102 of 107





Commodity	Common Use	Energy Use	Energy Use / Area	Total Cost	Cost / Unit	Cost / Area
Place: [WIGGS] WIGGS	052 [BUILDING]					
Area: 110,689 SqFt						
Billing Period: Dec 2021						
ELECTRIC	32,560.00 kWh	111,095 KBtu	1.004 KBtu/SqFt	\$4,937.98	\$0.152 /kWh	\$0.045 /SqFt
NATURALGAS	6.00 CCF	618 KBtu	0.006 KBtu/SqFt	\$199.42	\$33.237 /CCF	\$0.002 /SqFt
WATER	132.00 CCF			\$768.16	\$5.819 /CCF	\$0.007 /SqFt
Totals:		111,713 KBtu	1.009 KBtu/SqFt	\$5,905.56		

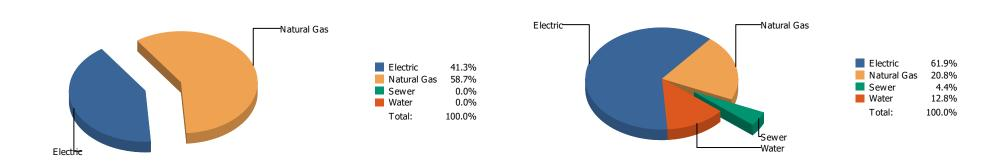
2/6/2022 3:09:30PM Page 103 of 107



Commodity	Common Use	Energy Use	Energy Use / Area	Total Cost	Cost / Unit	Cost / Area
Place: [ZANEGREYWAREH	IOUSE] ZANE GREY WAREHO	USE [BUILDING]				
Area: 0 SqFt						
Billing Period: Dec 2021						
ELECTRIC	1,334.00 kWh	4,552 KBtu		\$278.98	\$0.209 /kWh	
NATURALGAS	0.00 CCF	0 KBtu		\$194.75	\$0.000 /CCF	
Totals:		4,552 KBtu		\$473.73		

2/6/2022 3:09:30PM Page 104 of 107





Commodity	Common Use	Energy Use	Energy Use / Area	Total Cost	Cost / Unit	Cost / Area
Place: [ZAVALA] ZAVALA	148 [BUILDING]					
Area: 53,356 SqFt						
Billing Period: Dec 2021						
ELECTRIC	17,845.00 kWh	60,887 KBtu	1.141 KBtu/SqFt	\$2,508.76	\$0.141 /kWh	\$0.047 /SqFt
NATURALGAS	840.00 CCF	86,520 KBtu	1.622 KBtu/SqFt	\$844.38	\$1.005 /CCF	\$0.016 /SqFt
SEWER	32.00 CCF			\$178.29	\$5.572 /CCF	\$0.003 /SqFt
WATER	90.00 CCF			\$520.63	\$5.785 /CCF	\$0.010 /SqFt
Totals:		147,407 KBtu	2.763 KBtu/SqFt	\$4,052.06		

2/6/2022 3:09:30PM Page 105 of 107

Requested by: eagarci2

Client version: Report version: 9

Filters: Meters in Building Name: Not one of ZACH WHITE MODULAR SCHOOL 147|START SCHOOL EARLY 1 DAY VALUE|STADIUM RATE CHANGES|SKY PARK IB1|S

KY PARK I 200¦SKY PARK¦ROOSEVELT 137¦REMCON COTTAGES¦PARKDALE COTTAGES 957¦NORTHEAST BOOK DEPOSITORY 814¦NEW

COMPUTERS SINCE JUNE 1990¦Lighting¦HERCULES COTTAGES 141A¦CANYON HILLS PORTABLES¦Butterfield Trail Warehouse¦BRANON COTTAGES 955

|BLUE FLAME BLDG.|BARCELONA COTTAGES|ALL REFUNDS AND REBATES; ; Bill is Void Equals 0; Account is Active Equals 1; Bill is from External Vendor Equals 1; ;

Billing Period Equals Dec 2021

Record count: 0

2/6/2022 3:09:30PM Page 107 of 107