


Commodity	Common Use	Energy Use	Energy Use / Area	Total Cost	Cost / Unit	Cost / Area
Place Summary Report						
Area: 10,184,015 SqFt						
Billing Period: Dec 2022						
ELECTRIC	4,046,174.00 kWh	13,805,546 KBtu	1.278 KBtu/SqFt	\$619,805.42	\$0.153 /kWh	\$0.058 /SqFt
NATURALGAS	219,152.00 CCF	22,572,656 KBtu	2.178 KBtu/SqFt	\$287,778.65	\$1.313 /CCF	\$0.028 /SqFt
SEWER	13,152.00 CCF			\$67,892.85	\$5.162 /CCF	\$0.006 /SqFt
WATER	23,440.00 CCF			\$134,625.89	\$5.743 /CCF	\$0.013 /SqFt
Totals:		36,378,202 KBtu	3.457 KBtu/SqFt	\$1,110,102.81		

^{*} Please note per area calculations only include buildings with a floor area greater than 0.

1/20/2023 3:49:30PM Page 104 of 105

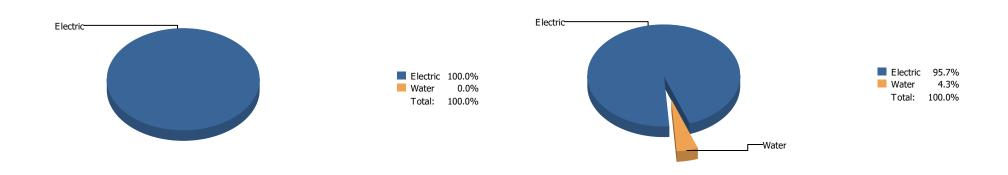




Commodity	Common Use	Energy Use	Energy Use / Area	Total Cost	Cost / Unit	Cost / Area
Place: [ALAMO] ALAMO	101 [BUILDING]					
Area: 58,978 SqFt						
Billing Period: Dec 2022						
ELECTRIC	3,500.00 kWh	11,942 KBtu	0.202 KBtu/SqFt	\$440.83	\$0.126 /kWh	\$0.007 /SqFt
Totals:		11,942 KBtu	0.202 KBtu/SqFt	\$440.83		

1/20/2023 3:49:30PM Page 1 of 105

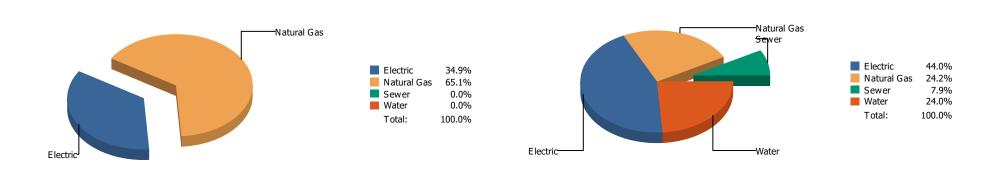




Commodity	Common Use	Energy Use	Energy Use / Area	Total Cost	Cost / Unit	Cost / Area
Place: [ALTA] ALTA VISTA	102 [BUILDING]					
Area: 68,463 SqFt						
Billing Period: Dec 2022						
ELECTRIC	5,550.00 kWh	18,937 KBtu	0.277 KBtu/SqFt	\$630.41	\$0.114 /kWh	\$0.009 /SqFt
WATER	0.00 CCF			\$28.61	\$0.000 /CCF	\$0.000 /SqFt
Totals:		18,937 KBtu	0.277 KBtu/SqFt	\$659.02		

1/20/2023 3:49:30PM Page 2 of 105

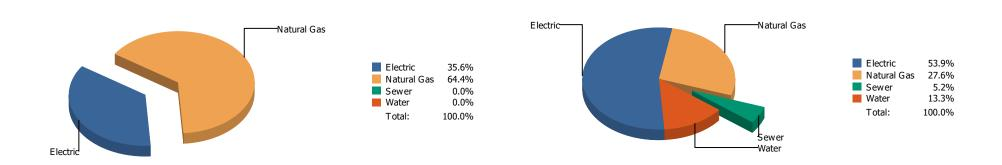




Commodity	Common Use	Energy Use	Energy Use / Area	Total Cost	Cost / Unit	Cost / Area
Place: [ANDRESS] ANDRESS	6 001 [BUILDING]					
Area: 266,968 SqFt						
Billing Period: Dec 2022						
ELECTRIC	118,723.00 kWh	405,083 KBtu	1.517 KBtu/SqFt	\$19,167.69	\$0.161 /kWh	\$0.071 /SqFt
NATURALGAS	7,337.00 CCF	755,711 KBtu	2.831 KBtu/SqFt	\$10,518.27	\$1.434 /CCF	\$0.039 /SqFt
SEWER	933.00 CCF			\$3,422.77	\$3.669 /CCF	\$0.013 /SqFt
WATER	2,248.00 CCF			\$10,435.10	\$4.642 /CCF	\$0.039 /SqFt
Totals:		1,160,794 KBtu	4.348 KBtu/SqFt	\$43,543.83		

1/20/2023 3:49:30PM Page 3 of 105

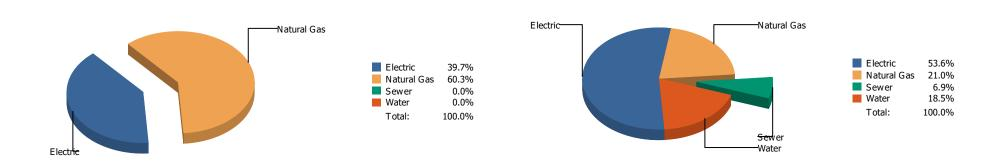




Commodity	Common Use	Energy Use	Energy Use / Area	Total Cost	Cost / Unit	Cost / Area
Place: [AOY] AOY	103 [BUILDING]					
Area: 105,486 SqFt						
Billing Period: Dec 2022						
ELECTRIC	42,483.00 kWh	144,952 KBtu	1.374 KBtu/SqFt	\$6,357.40	\$0.150 /kWh	\$0.060 /SqFt
NATURALGAS	2,542.00 CCF	261,826 KBtu	2.482 KBtu/SqFt	\$3,250.20	\$1.279 /CCF	\$0.031 /SqFt
SEWER	39.00 CCF			\$609.06	\$15.617 /CCF	\$0.006 /SqFt
WATER	160.00 CCF			\$1,568.95	\$9.806 /CCF	\$0.015 /SqFt
Totals:		406,778 KBtu	3.856 KBtu/SqFt	\$11,785.61		

1/20/2023 3:49:30PM Page 4 of 105

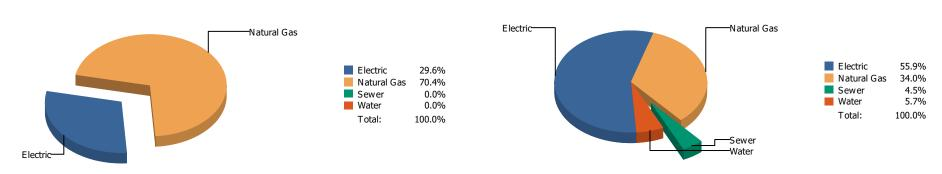




Commodity	Common Use	Energy Use	Energy Use / Area	Total Cost	Cost / Unit	Cost / Area
Place: [AUSTIN] AUSTIN	002 [BUILDING]					
Area: 269,216 SqFt						
Billing Period: Dec 2022						
ELECTRIC	101,477.00 kWh	346,240 KBtu	1.286 KBtu/SqFt	\$16,138.42	\$0.159 /kWh	\$0.059 /SqFt
NATURALGAS	5,115.00 CCF	526,845 KBtu	1.957 KBtu/SqFt	\$6,325.03	\$1.237 /CCF	\$0.023 /SqFt
SEWER	348.00 CCF			\$2,062.40	\$5.926 /CCF	\$0.008 /SqFt
WATER	603.00 CCF			\$5,572.44	\$9.241 /CCF	\$0.020 /SqFt
Totals:		873,085 KBtu	3.243 KBtu/SqFt	\$30,098.29		

1/20/2023 3:49:30PM Page 5 of 105

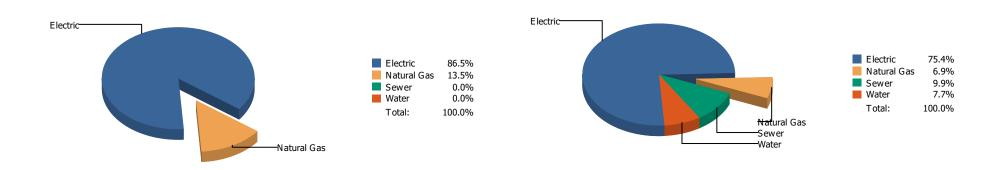




Commodity	Common Use	Energy Use	Energy Use / Area	Total Cost	Cost / Unit	Cost / Area
Place: [BARRONELEMENTAR	Y] BARRON ELEMENTARY 165	[BUILDING]				
Area: 87,818 SqFt						
Billing Period: Dec 2022						
ELECTRIC	45,733.00 kWh	156,041 KBtu	1.777 KBtu/SqFt	\$6,970.94	\$0.152 /kWh	\$0.079 /SqFt
NATURALGAS	3,610.00 CCF	371,830 KBtu	4.234 KBtu/SqFt	\$4,237.42	\$1.174 /CCF	\$0.048 /SqFt
SEWER	39.00 CCF			\$557.70	\$14.300 /CCF	\$0.006 /SqFt
WATER	60.00 CCF			\$711.67	\$11.861 /CCF	\$0.008 /SqFt
Totals:		527,871 KBtu	6.011 KBtu/SqFt	\$12,477.73		

1/20/2023 3:49:30PM Page 6 of 105






Commodity	Common Use	Energy Use	Energy Use / Area	Total Cost	Cost / Unit	Cost / Area
Place: [BASSETT] BASSETT	049 [BUILDING]					
Area: 174,250 SqFt						
Billing Period: Dec 2022						
ELECTRIC	76,450.00 kWh	260,847 KBtu	1.497 KBtu/SqFt	\$11,639.95	\$0.152 /kWh	\$0.067 /SqFt
NATURALGAS	395.00 CCF	40,685 KBtu	0.233 KBtu/SqFt	\$1,067.50	\$2.703 /CCF	\$0.006 /SqFt
SEWER	508.00 CCF			\$1,534.40	\$3.020 /CCF	\$0.009 /SqFt
WATER	332.00 CCF			\$1,187.80	\$3.578 /CCF	\$0.007 /SqFt
Totals:		301,532 KBtu	1.730 KBtu/SqFt	\$15,429.65		

1/20/2023 3:49:30PM Page 7 of 105

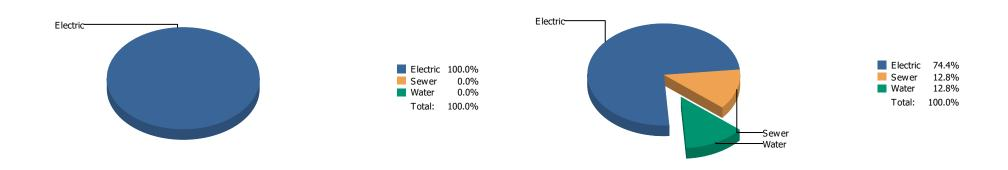




Commodity	Common Use	Energy Use	Energy Use / Area	Total Cost	Cost / Unit	Cost / Area
Place: [BEALL] BEALL	104 [BUILDING]					
Area: 74,454 SqFt						
Billing Period: Dec 2022						
ELECTRIC	1,331.00 kWh	4,541 KBtu	0.061 KBtu/SqFt	\$215.68	\$0.162 /kWh	\$0.003 /SqFt
Totals:		4,541 KBtu	0.061 KBtu/SqFt	\$215.68		

1/20/2023 3:49:30PM Page 8 of 105

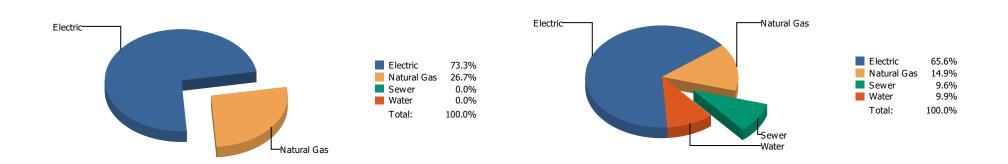




Commodity	Common Use	Energy Use	Energy Use / Area	Total Cost	Cost / Unit	Cost / Area
Place: [BLISS] BLISS	105 [BUILDING]					
Area: 78,820 SqFt						
Billing Period: Dec 2022						
ELECTRIC	19,163.00 kWh	65,384 KBtu	0.830 KBtu/SqFt	\$2,919.55	\$0.152 /kWh	\$0.037 /SqFt
SEWER	94.00 CCF			\$503.54	\$5.357 /CCF	\$0.006 /SqFt
WATER	92.00 CCF			\$503.13	\$5.469 /CCF	\$0.006 /SqFt
Totals:		65,384 KBtu	0.830 KBtu/SqFt	\$3,926.22		

1/20/2023 3:49:30PM Page 9 of 105

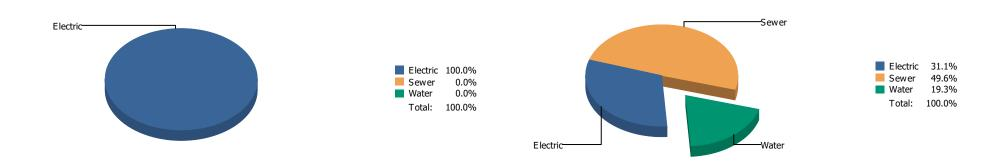




Commodity	Common Use	Energy Use	Energy Use / Area	Total Cost	Cost / Unit	Cost / Area
Place: [BOBBY_JOE_HILL]	BOBBY JOE HILL 059	[BUILDING]				
Area: 0 SqFt						
Billing Period: Dec 2022						
ELECTRIC	60,241.00 kWh	205,542 KBtu		\$6,713.03	\$0.111 /kWh	
NATURALGAS	728.00 CCF	74,984 KBtu		\$1,525.50	\$2.095 /CCF	
SEWER	118.00 CCF			\$978.36	\$8.291 /CCF	
WATER	148.00 CCF			\$1,012.29	\$6.840 /CCF	
Totals:		280,526 KBtu		\$10,229.18		

1/20/2023 3:49:30PM Page 10 of 105

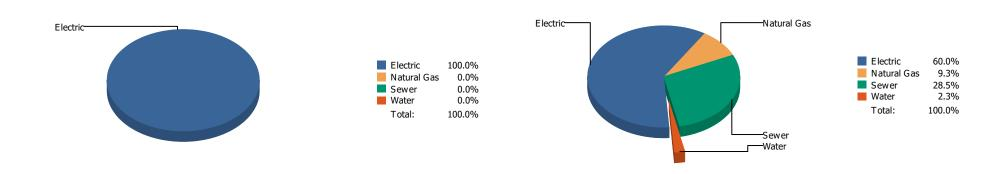




Commodity	Common Use	Energy Use	Energy Use / Area	Total Cost	Cost / Unit	Cost / Area
Place: [BOND_2] BOND	160 [BUILDING]					
Area: 89,988 SqFt						
Billing Period: Dec 2022						
ELECTRIC	2,492.00 kWh	8,503 KBtu	0.094 KBtu/SqFt	\$399.02	\$0.160 /kWh	\$0.004 /SqFt
SEWER	98.00 CCF			\$635.42	\$6.484 /CCF	\$0.007 /SqFt
WATER	8.00 CCF			\$247.66	\$30.958 /CCF	\$0.003 /SqFt
Totals:		8,503 KBtu	0.094 KBtu/SqFt	\$1,282.10		

1/20/2023 3:49:30PM Page 11 of 105

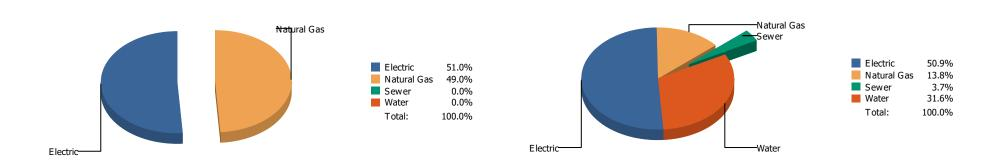




Commodity	Common Use	Energy Use	Energy Use / Area	Total Cost	Cost / Unit	Cost / Area
Place: [BONHAM] BONHAM	106 [BUILDING]					
Area: 53,522 SqFt						
Billing Period: Dec 2022						
ELECTRIC	8,847.00 kWh	30,186 KBtu	0.564 KBtu/SqFt	\$1,363.58	\$0.154 /kWh	\$0.025 /SqFt
NATURALGAS	0.00 CCF	0 KBtu	0.000 KBtu/SqFt	\$210.50	\$0.000 /CCF	\$0.004 /SqFt
SEWER	172.00 CCF			\$647.09	\$3.762 /CCF	\$0.012 /SqFt
WATER	0.00 CCF			\$51.24	\$0.000 /CCF	\$0.001 /SqFt
Totals:		30,186 KBtu	0.564 KBtu/SqFt	\$2,272.41		

1/20/2023 3:49:30PM Page 12 of 105

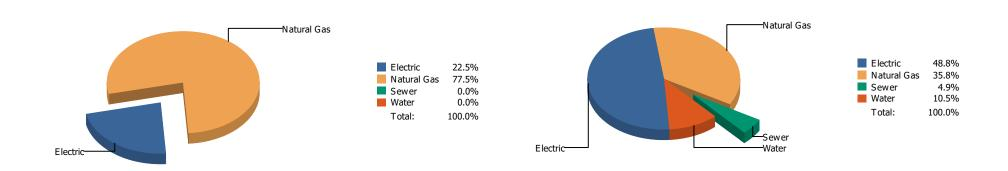




Commodity	Common Use	Energy Use	Energy Use / Area	Total Cost	Cost / Unit	Cost / Area
Place: [BOWIE] BOWIE	003 [BUILDING]					
Area: 282,931 SqFt	003 [BOILDING]					
, ,						
Billing Period: Dec 2022						
ELECTRIC	171,805.00 kWh	586,199 KBtu	2.072 KBtu/SqFt	\$23,994.69	\$0.140 /kWh	\$0.085 /SqFt
NATURALGAS	5,471.00 CCF	563,513 KBtu	1.992 KBtu/SqFt	\$6,499.05	\$1.188 /CCF	\$0.023 /SqFt
SEWER	377.00 CCF			\$1,745.19	\$4.629 /CCF	\$0.006 /SqFt
WATER	2,607.00 CCF			\$14,926.29	\$5.725 /CCF	\$0.053 /SqFt
Totals:		1,149,712 KBtu	4.064 KBtu/SqFt	\$47,165.22		

1/20/2023 3:49:30PM Page 13 of 105






Commodity	Common Use	Energy Use	Energy Use / Area	Total Cost	Cost / Unit	Cost / Area
Place: [BROWN] BROWN M	IDDLE SCHOOL 056 [BUILDIN	G]				
Area: 173,263 SqFt						
Billing Period: Dec 2022						
ELECTRIC	59,000.00 kWh	201,308 KBtu	1.162 KBtu/SqFt	\$10,468.13	\$0.177 /kWh	\$0.060 /SqFt
NATURALGAS	6,716.00 CCF	691,748 KBtu	3.992 KBtu/SqFt	\$7,667.66	\$1.142 /CCF	\$0.044 /SqFt
SEWER	254.00 CCF			\$1,047.52	\$4.124 /CCF	\$0.006 /SqFt
WATER	533.00 CCF			\$2,262.06	\$4.244 /CCF	\$0.013 /SqFt
Totals:		893,056 KBtu	5.154 KBtu/SqFt	\$21,445.37		

1/20/2023 3:49:30PM Page 14 of 105






Commodity	Common Use	Energy Use	Energy Use / Area	Total Cost	Cost / Unit	Cost / Area
Place: [BURGES] BURGES	004 [BUILDING]					
Area: 241,219 SqFt						
Billing Period: Dec 2022						
ELECTRIC	108,984.00 kWh	371,853 KBtu	1.542 KBtu/SqFt	\$15,779.29	\$0.145 /kWh	\$0.065 /SqFt
NATURALGAS	2,370.00 CCF	244,110 KBtu	1.012 KBtu/SqFt	\$3,935.88	\$1.661 /CCF	\$0.016 /SqFt
SEWER	187.00 CCF			\$1,474.87	\$7.887 /CCF	\$0.006 /SqFt
WATER	431.00 CCF			\$3,484.59	\$8.085 /CCF	\$0.014 /SqFt
Totals:		615,963 KBtu	2.554 KBtu/SqFt	\$24,674.63		

1/20/2023 3:49:30PM Page 15 of 105

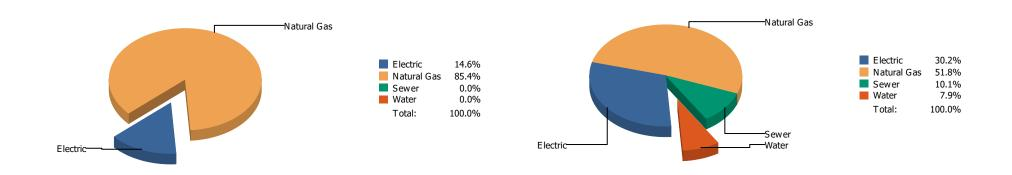




Commodity	Common Use	Energy Use	Energy Use / Area	Total Cost	Cost / Unit	Cost / Area
Place: [BURLESON] BURLES	ON 107 [BUILDING]				
Area: 73,772 SqFt						
Billing Period: Dec 2022						
ELECTRIC	1,859.00 kWh	6,343 KBtu	0.086 KBtu/SqFt	\$296.78	\$0.160 /kWh	\$0.004 /SqFt
Totals:		6,343 KBtu	0.086 KBtu/SqFt	\$296.78		

1/20/2023 3:49:30PM Page 16 of 105






Commodity	Common Use	Energy Use	Energy Use / Area	Total Cost	Cost / Unit	Cost / Area
Place: [BURNET] BURNET	108 [BUILDING]					
Area: 50,520 SqFt						
Billing Period: Dec 2022						
ELECTRIC	9,234.00 kWh	31,506 KBtu	0.624 KBtu/SqFt	\$1,416.64	\$0.153 /kWh	\$0.028 /SqFt
NATURALGAS	1,793.00 CCF	184,679 KBtu	3.656 KBtu/SqFt	\$2,428.37	\$1.354 /CCF	\$0.048 /SqFt
SEWER	92.00 CCF			\$472.92	\$5.140 /CCF	\$0.009 /SqFt
WATER	41.00 CCF			\$369.70	\$9.017 /CCF	\$0.007 /SqFt
Totals:		216,185 KBtu	4.279 KBtu/SqFt	\$4,687.63		

1/20/2023 3:49:30PM Page 17 of 105

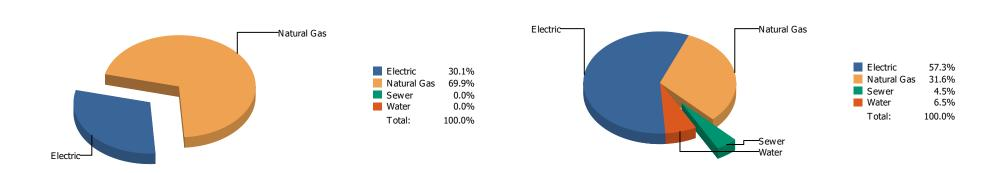




Commodity	Common Use	Energy Use	Energy Use / Area	Total Cost	Cost / Unit	Cost / Area
Place: [CANYON-HILLS]	CANYON HILLS	043 [BUILDING]				
Area: 133,149 SqFt						
Billing Period: Dec 2022						
ELECTRIC	29,850.00 kWh	101,848 KBtu	0.765 KBtu/SqFt	\$4,122.00	\$0.138 /kWh	\$0.031 /SqFt
NATURALGAS	2,685.00 CCF	276,555 KBtu	2.077 KBtu/SqFt	\$3,429.43	\$1.277 /CCF	\$0.026 /SqFt
SEWER	102.00 CCF			\$1,084.10	\$10.628 /CCF	\$0.008 /SqFt
WATER	46.00 CCF			\$985.09	\$21.415 /CCF	\$0.007 /SqFt
Totals:		378,403 KBtu	2.842 KBtu/SqFt	\$9,620.62		

1/20/2023 3:49:30PM Page 18 of 105

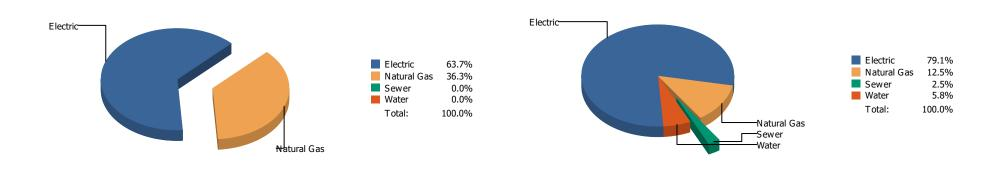




Commodity	Common Use	Energy Use	Energy Use / Area	Total Cost	Cost / Unit	Cost / Area
Place: [CAREER] CAREER AI	ND TECHNOLOGY [BUILDING]					
Area: 146,485 SqFt						
Billing Period: Dec 2022						
ELECTRIC	42,932.00 kWh	146,484 KBtu	1.000 KBtu/SqFt	\$7,054.66	\$0.164 /kWh	\$0.048 /SqFt
NATURALGAS	3,306.00 CCF	340,518 KBtu	2.325 KBtu/SqFt	\$3,887.16	\$1.176 /CCF	\$0.027 /SqFt
SEWER	76.00 CCF			\$555.61	\$7.311 /CCF	\$0.004 /SqFt
WATER	123.00 CCF			\$804.85	\$6.543 /CCF	\$0.005 /SqFt
Totals:		487,002 KBtu	3.325 KBtu/SqFt	\$12,302.28		

1/20/2023 3:49:30PM Page 19 of 105

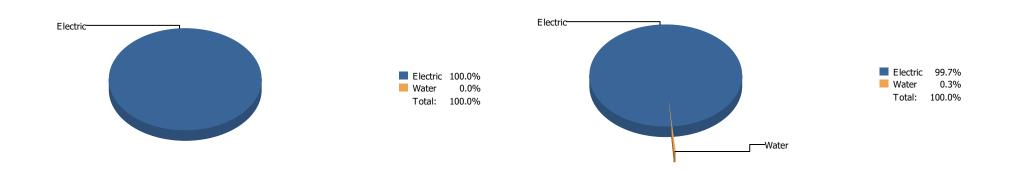




Commodity	Common Use	Energy Use	Energy Use / Area	Total Cost	Cost / Unit	Cost / Area
Place: [CENTRAL_OFFICE_ST	[ANTON] CENTRAL OFFICE STAN	NTON [BUILDING]				
Area: 131,287 SqFt						
Billing Period: Dec 2022						
ELECTRIC	100,207.00 kWh	341,906 KBtu	2.604 KBtu/SqFt	\$15,593.61	\$0.156 /kWh	\$0.119 /SqFt
NATURALGAS	1,892.00 CCF	194,876 KBtu	1.484 KBtu/SqFt	\$2,474.05	\$1.308 /CCF	\$0.019 /SqFt
SEWER	32.00 CCF			\$494.74	\$15.461 /CCF	\$0.004 /SqFt
WATER	84.00 CCF			\$1,151.15	\$13.704 /CCF	\$0.009 /SqFt
Totals:		536,782 KBtu	4.089 KBtu/SqFt	\$19,713.55		

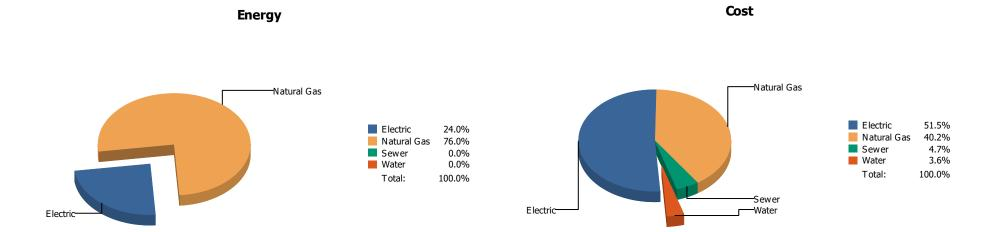
1/20/2023 3:49:30PM Page 20 of 105





Commodity	Common Use	Energy Use	Energy Use / Area	Total Cost	Cost / Unit	Cost / Area
Place: [CHAPIN] CHAPIN	012 [BUILDING]					
Area: 273,727 SqFt						
Billing Period: Dec 2022						
ELECTRIC	222,458.00 kWh	759,027 KBtu	2.773 KBtu/SqFt	\$31,513.94	\$0.142 /kWh	\$0.115 /SqFt
WATER	0.00 CCF			\$79.38	\$0.000 /CCF	\$0.000 /SqFt
Totals:		759,027 KBtu	2.773 KBtu/SqFt	\$31,593.32		

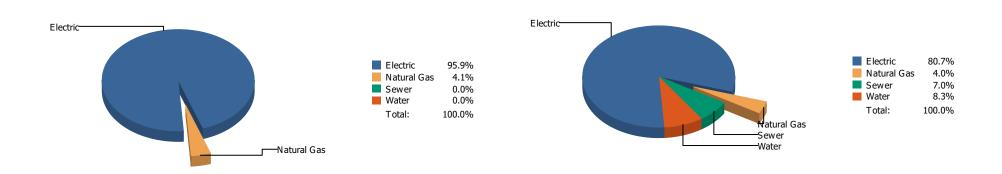
1/20/2023 3:49:30PM Page 21 of 105



Commodity	Common Use	Energy Use	Energy Use / Area	Total Cost	Cost / Unit	Cost / Area
Place: [CHARLES] H.E. CHA	RLES 045 [BUILDING]					
Area: 107,867 SqFt						
Billing Period: Dec 2022						
ELECTRIC	40,463.00 kWh	138,060 KBtu	1.280 KBtu/SqFt	\$6,604.60	\$0.163 /kWh	\$0.061 /SqFt
NATURALGAS	4,248.00 CCF	437,544 KBtu	4.056 KBtu/SqFt	\$5,161.48	\$1.215 /CCF	\$0.048 /SqFt
SEWER	77.00 CCF			\$606.79	\$7.880 /CCF	\$0.006 /SqFt
WATER	4.00 CCF			\$455.83	\$113.958 /CCF	\$0.004 /SqFt
Totals:		575,604 KBtu	5.336 KBtu/SqFt	\$12,828.70		


1/20/2023 3:49:30PM Page 22 of 105

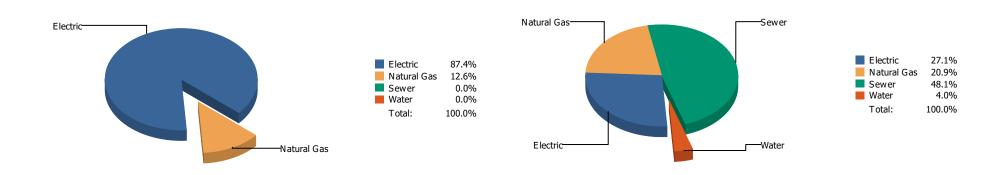




Commodity	Common Use	Energy Use	Energy Use / Area	Total Cost	Cost / Unit	Cost / Area
Place: [CIELO-VISTA] CIEL	O VISTA 151 [BUILD]	NG]				
Area: 66,034 SqFt						
Billing Period: Dec 2022						
ELECTRIC	29,500.00 kWh	100,654 KBtu	1.524 KBtu/SqFt	\$5,262.28	\$0.178 /kWh	\$0.080 /SqFt
NATURALGAS	42.00 CCF	4,326 KBtu	0.066 KBtu/SqFt	\$258.12	\$6.146 /CCF	\$0.004 /SqFt
SEWER	76.00 CCF			\$458.72	\$6.036 /CCF	\$0.007 /SqFt
WATER	39.00 CCF			\$537.70	\$13.787 /CCF	\$0.008 /SqFt
Totals:		104,980 KBtu	1.590 KBtu/SqFt	\$6,516.82		

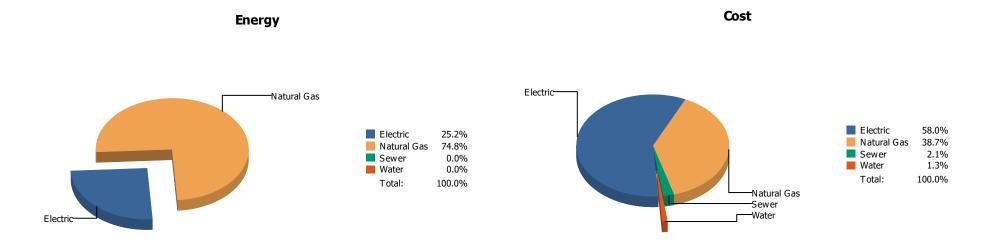
1/20/2023 3:49:30PM Page 23 of 105





Commodity	Common Use	Energy Use	Energy Use / Area	Total Cost	Cost / Unit	Cost / Area
Place: [CLARDY] CLARDY	109 [BUILDING]					
Area: 70,700 SqFt						
Billing Period: Dec 2022						
ELECTRIC	3,758.00 kWh	12,822 KBtu	0.181 KBtu/SqFt	\$571.81	\$0.152 /kWh	\$0.008 /SqFt
NATURALGAS	18.00 CCF	1,854 KBtu	0.026 KBtu/SqFt	\$441.32	\$24.518 /CCF	\$0.006 /SqFt
SEWER	251.00 CCF			\$1,016.39	\$4.049 /CCF	\$0.014 /SqFt
WATER	0.00 CCF			\$83.85	\$0.000 /CCF	\$0.001 /SqFt
Totals:		14,676 KBtu	0.208 KBtu/SqFt	\$2,113.37		

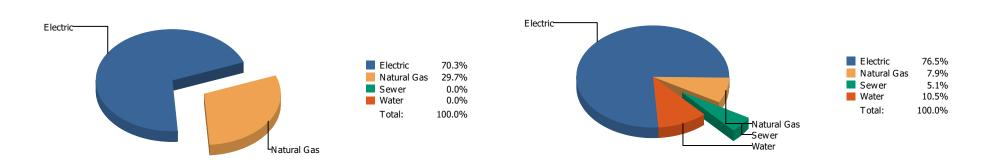
1/20/2023 3:49:30PM Page 24 of 105



Commodity	Common Use	Energy Use	Energy Use / Area	Total Cost	Cost / Unit	Cost / Area
Place: [CLENDENIN] CL	ENDENIN 149 [BUI	LDING]				
Area: 62,721 SqFt						
Billing Period: Dec 2022						
ELECTRIC	19,392.00 kWh	66,166 KBtu	1.055 KBtu/SqFt	\$3,504.78	\$0.181 /kWh	\$0.056 /SqFt
NATURALGAS	1,907.00 CCF	196,421 KBtu	3.132 KBtu/SqFt	\$2,335.65	\$1.225 /CCF	\$0.037 /SqFt
SEWER	1.00 CCF			\$124.41	\$124.410 /CCF	\$0.002 /SqFt
WATER	3.00 CCF			\$75.53	\$25.177 /CCF	\$0.001 /SqFt
Totals:		262,587 KBtu	4.187 KBtu/SqFt	\$6,040.37		


1/20/2023 3:49:30PM Page 25 of 105

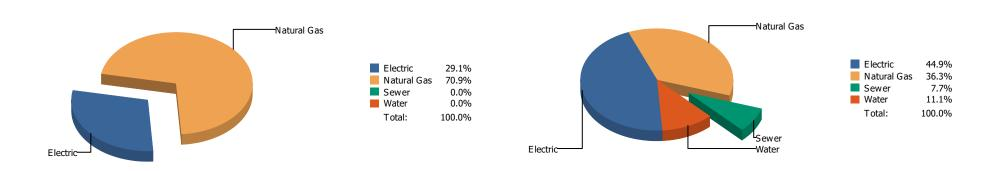




Commodity	Common Use	Energy Use	Energy Use / Area	Total Cost	Cost / Unit	Cost / Area
Place: [COACH_ARCHIE_DU	RAN] COACH ARCHIE DURAN	[BUILDING]				
Area: 0 SqFt						
Billing Period: Dec 2022						
ELECTRIC	49,800.00 kWh	169,918 KBtu		\$8,033.93	\$0.161 /kWh	
NATURALGAS	698.00 CCF	71,894 KBtu		\$827.09	\$1.185 /CCF	
SEWER	47.00 CCF			\$532.09	\$11.321 /CCF	
WATER	115.00 CCF			\$1,106.91	\$9.625 /CCF	
Totals:		241,812 KBtu		\$10,500.02		

1/20/2023 3:49:30PM Page 26 of 105

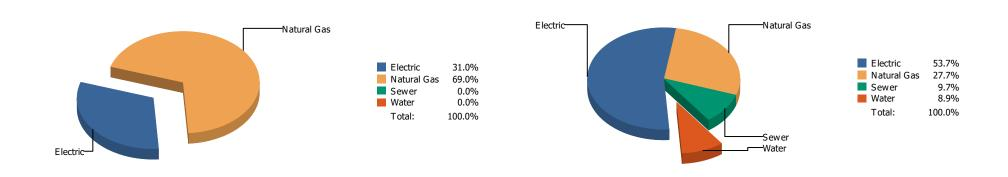




Commodity	Common Use	Energy Use	Energy Use / Area	Total Cost	Cost / Unit	Cost / Area
Place: [COLDWELL] COLDW	ELL 110 [BUILDIN	IG]				
Area: 67,310 SqFt						
Billing Period: Dec 2022						
ELECTRIC	19,582.00 kWh	66,814 KBtu	0.993 KBtu/SqFt	\$2,701.26	\$0.138 /kWh	\$0.040 /SqFt
NATURALGAS	1,577.00 CCF	162,431 KBtu	2.413 KBtu/SqFt	\$2,183.16	\$1.384 /CCF	\$0.032 /SqFt
SEWER	49.00 CCF			\$462.74	\$9.444 /CCF	\$0.007 /SqFt
WATER	68.00 CCF			\$666.46	\$9.801 /CCF	\$0.010 /SqFt
Totals:		229,245 KBtu	3.406 KBtu/SqFt	\$6,013.62		

1/20/2023 3:49:30PM Page 27 of 105

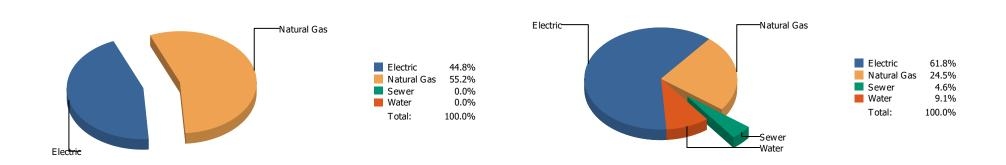




Commodity	Common Use	Energy Use	Energy Use / Area	Total Cost	Cost / Unit	Cost / Area
Place: [COOLEY] COOLEY	111 [BUILDING]					
Area: 95,590 SqFt						
Billing Period: Dec 2022						
ELECTRIC	38,600.00 kWh	131,703 KBtu	1.378 KBtu/SqFt	\$6,965.72	\$0.180 /kWh	\$0.073 /SqFt
NATURALGAS	2,842.00 CCF	292,726 KBtu	3.062 KBtu/SqFt	\$3,593.59	\$1.264 /CCF	\$0.038 /SqFt
SEWER	212.00 CCF			\$1,260.01	\$5.943 /CCF	\$0.013 /SqFt
WATER	198.00 CCF			\$1,158.84	\$5.853 /CCF	\$0.012 /SqFt
Totals:		424,429 KBtu	4.440 KBtu/SqFt	\$12,978.16		

1/20/2023 3:49:30PM Page 28 of 105

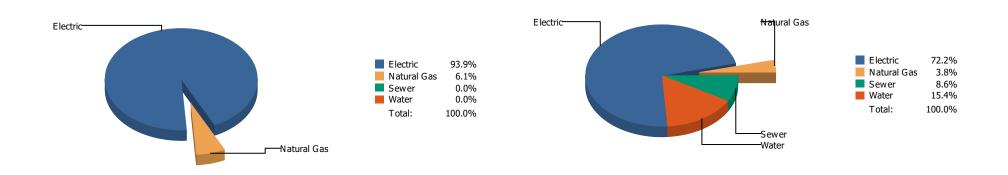




Commodity	Common Use	Energy Use	Energy Use / Area	Total Cost	Cost / Unit	Cost / Area
Place: [CORONADO] COR	ONADO 005 [BUILD	ING]				
Area: 406,757 SqFt						
Billing Period: Dec 2022						
ELECTRIC	181,171.00 kWh	618,155 KBtu	1.520 KBtu/SqFt	\$29,863.38	\$0.165 /kWh	\$0.072 /SqFt
NATURALGAS	7,400.00 CCF	762,200 KBtu	1.874 KBtu/SqFt	\$11,846.72	\$1.601 /CCF	\$0.028 /SqFt
SEWER	652.00 CCF			\$2,219.83	\$3.405 /CCF	\$0.005 /SqFt
WATER	1,456.00 CCF			\$4,376.17	\$3.006 /CCF	\$0.010 /SqFt
Totals:		1,380,355 KBtu	3.394 KBtu/SqFt	\$48,306.10		

1/20/2023 3:49:30PM Page 29 of 105

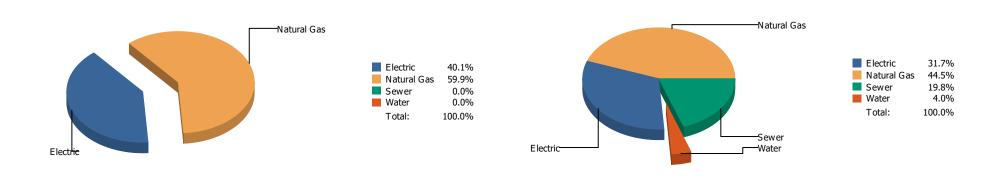




Commodity	Common Use	Energy Use	Energy Use / Area	Total Cost	Cost / Unit	Cost / Area
Place: [CROCKETT_1] CRO	CKETT 112 [BUILDIN	IG]				
Area: 92,585 SqFt						
Billing Period: Dec 2022						
ELECTRIC	33,603.00 kWh	114,653 KBtu	1.238 KBtu/SqFt	\$5,587.20	\$0.166 /kWh	\$0.060 /SqFt
NATURALGAS	72.00 CCF	7,416 KBtu	0.080 KBtu/SqFt	\$292.21	\$4.058 /CCF	\$0.003 /SqFt
SEWER	119.00 CCF			\$662.07	\$5.564 /CCF	\$0.007 /SqFt
WATER	210.00 CCF			\$1,192.76	\$5.680 /CCF	\$0.013 /SqFt
Totals:		122,069 KBtu	1.318 KBtu/SqFt	\$7,734.24		

1/20/2023 3:49:30PM Page 30 of 105

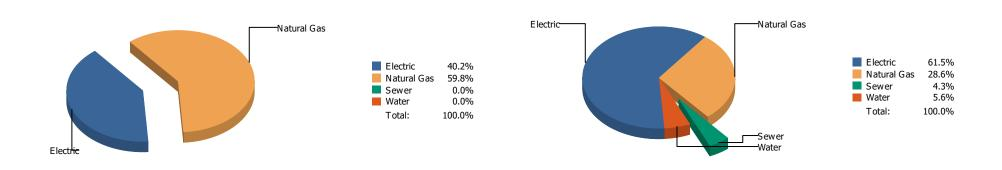




Commodity	Common Use	Energy Use	Energy Use / Area	Total Cost	Cost / Unit	Cost / Area
Place: [CROSBY] CROSBY	113 [BUILDING]					
Area: 83,100 SqFt						
Billing Period: Dec 2022						
ELECTRIC	3,480.00 kWh	11,874 KBtu	0.143 KBtu/SqFt	\$439.57	\$0.126 /kWh	\$0.005 /SqFt
NATURALGAS	172.00 CCF	17,716 KBtu	0.213 KBtu/SqFt	\$616.05	\$3.582 /CCF	\$0.007 /SqFt
SEWER	12.00 CCF			\$273.72	\$22.810 /CCF	\$0.003 /SqFt
WATER	0.00 CCF			\$55.96	\$0.000 /CCF	\$0.001 /SqFt
Totals:		29,590 KBtu	0.356 KBtu/SqFt	\$1,385.30		

1/20/2023 3:49:30PM Page 31 of 105

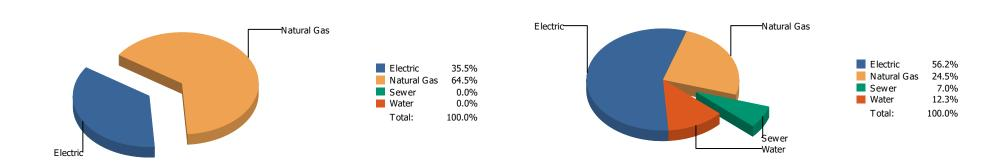




Commodity	Common Use	Energy Use	Energy Use / Area	Total Cost	Cost / Unit	Cost / Area
Place: [DELTA_OPERATIONS	S_CENTER_] DELTA OPERATION	S CENTER [BUILDING	5]			
Area: 0 SqFt						
Billing Period: Dec 2022						
ELECTRIC	47,280.00 kWh	161,319 KBtu		\$5,536.53	\$0.117 /kWh	
NATURALGAS	2,332.00 CCF	240,196 KBtu		\$2,577.13	\$1.105 /CCF	
SEWER	48.00 CCF			\$389.00	\$8.104 /CCF	
WATER	66.00 CCF			\$501.15	\$7.593 /CCF	
Totals:		401,515 KBtu		\$9,003.81		

1/20/2023 3:49:30PM Page 32 of 105

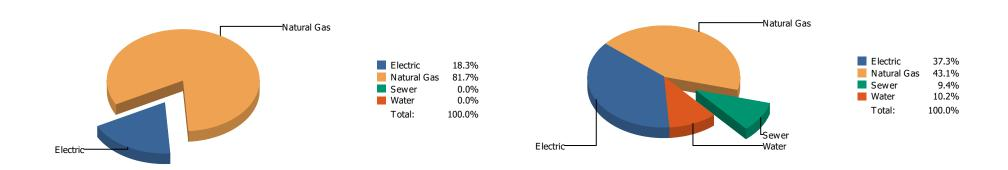




Commodity	Common Use	Energy Use	Energy Use / Area	Total Cost	Cost / Unit	Cost / Area
Place: [DONHASKINSPK8]	DON HASKINS PK-8 051 [B	UILDING]				
Area: 163,678 SqFt						
Billing Period: Dec 2022						
ELECTRIC	86,591.00 kWh	295,448 KBtu	1.805 KBtu/SqFt	\$13,775.45	\$0.159 /kWh	\$0.084 /SqFt
NATURALGAS	5,209.00 CCF	536,527 KBtu	3.278 KBtu/SqFt	\$5,996.75	\$1.151 /CCF	\$0.037 /SqFt
SEWER	319.00 CCF			\$1,706.66	\$5.350 /CCF	\$0.010 /SqFt
WATER	586.00 CCF			\$3,016.18	\$5.147 /CCF	\$0.018 /SqFt
Totals:		831,975 KBtu	5.083 KBtu/SqFt	\$24,495.04		

1/20/2023 3:49:30PM Page 33 of 105

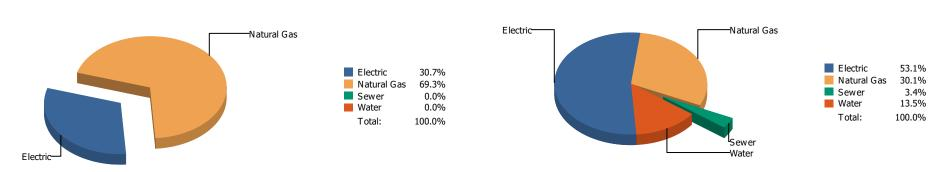




Commodity	Common Use	Energy Use	Energy Use / Area	Total Cost	Cost / Unit	Cost / Area
Place: [DOUGLASS] DOUGL	ASS 114 [BUILDIN	IG]				
Area: 86,903 SqFt						
Billing Period: Dec 2022						
ELECTRIC	18,008.00 kWh	61,443 KBtu	0.707 KBtu/SqFt	\$2,925.40	\$0.162 /kWh	\$0.034 /SqFt
NATURALGAS	2,658.00 CCF	273,774 KBtu	3.150 KBtu/SqFt	\$3,381.58	\$1.272 /CCF	\$0.039 /SqFt
SEWER	162.00 CCF			\$739.58	\$4.565 /CCF	\$0.008 /SqFt
WATER	200.00 CCF			\$800.75	\$4.004 /CCF	\$0.009 /SqFt
Totals:		335,217 KBtu	3.857 KBtu/SqFt	\$7,847.31		

1/20/2023 3:49:30PM Page 34 of 105

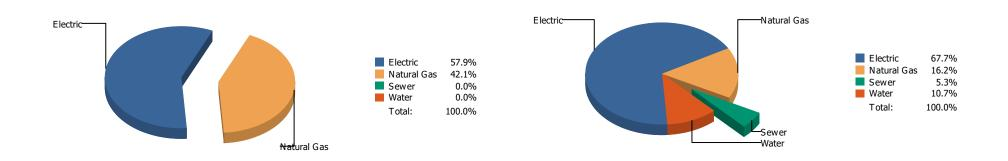




Commodity	Common Use	Energy Use	Energy Use / Area	Total Cost	Cost / Unit	Cost / Area
Place: [DRHORNEDOMIDDL	ESCHOOL_1] DR. HORNEDO MII	DDLE SCHOOL 058 [B	UILDING]			
Area: 184,871 SqFt						
Billing Period: Dec 2022						
ELECTRIC	74,800.00 kWh	255,218 KBtu	1.381 KBtu/SqFt	\$11,327.64	\$0.151 /kWh	\$0.061 /SqFt
NATURALGAS	5,590.00 CCF	575,770 KBtu	3.114 KBtu/SqFt	\$6,419.18	\$1.148 /CCF	\$0.035 /SqFt
SEWER	123.00 CCF			\$721.33	\$5.864 /CCF	\$0.004 /SqFt
WATER	475.00 CCF			\$2,881.24	\$6.066 /CCF	\$0.015 /SqFt
Totals:		830,988 KBtu	4.495 KBtu/SqFt	\$21,349.39		

1/20/2023 3:49:30PM Page 35 of 105






Commodity	Common Use	Energy Use	Energy Use / Area	Total Cost	Cost / Unit	Cost / Area
Place: [EL-PASO-HIGH]	EL PASO HIGH 00	6 [BUILDING]				
Area: 236,062 SqFt						
Billing Period: Dec 2022						
ELECTRIC	120,392.00 kWh	410,778 KBtu	1.740 KBtu/SqFt	\$20,666.95	\$0.172 /kWh	\$0.087 /SqFt
NATURALGAS	2,900.00 CCF	298,700 KBtu	1.265 KBtu/SqFt	\$4,939.56	\$1.703 /CCF	\$0.021 /SqFt
SEWER	270.00 CCF			\$1,624.34	\$6.016 /CCF	\$0.007 /SqFt
WATER	574.00 CCF			\$3,278.98	\$5.713 /CCF	\$0.014 /SqFt
Totals:		709,478 KBtu	3.005 KBtu/SqFt	\$30,509.83		

1/20/2023 3:49:30PM Page 36 of 105

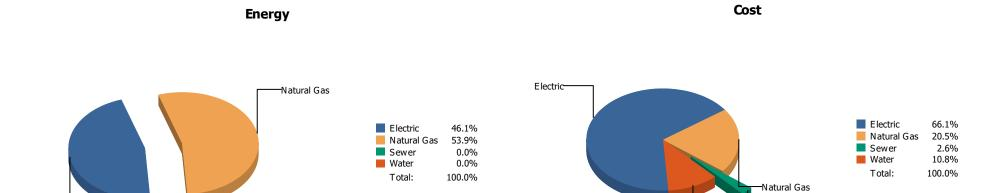




Commodity	Common Use	Energy Use	Energy Use / Area	Total Cost	Cost / Unit	Cost / Area
Place: [FANNIN] FANNIN	116 [BUILDING]					
Area: 73,291 SqFt						
Billing Period: Dec 2022						
ELECTRIC	3,250.00 kWh	11,089 KBtu	0.151 KBtu/SqFt	\$479.48	\$0.148 /kWh	\$0.006 /SqFt
Totals:		11,089 KBtu	0.151 KBtu/SqFt	\$479.48		

1/20/2023 3:49:30PM Page 37 of 105

-Sewer -Water



Electric


Commodity	Common Use	Energy Use	Energy Use / Area	Total Cost	Cost / Unit	Cost / Area
Place: [FRANKLIN] FRAN	IKLIN HIGH SCHOOL	010 [BUILDING]				
Area: 329,377 SqFt						
Billing Period: Dec 2022						
ELECTRIC	160,751.00 kWh	548,482 KBtu	1.665 KBtu/SqFt	\$23,650.94	\$0.147 /kWh	\$0.072 /SqFt
NATURALGAS	6,230.00 CCF	641,690 KBtu	1.948 KBtu/SqFt	\$7,342.37	\$1.179 /CCF	\$0.022 /SqFt
SEWER	207.00 CCF			\$930.49	\$4.495 /CCF	\$0.003 /SqFt
WATER	697.00 CCF			\$3,882.62	\$5.570 /CCF	\$0.012 /SqFt
Totals:		1,190,172 KBtu	3.613 KBtu/SqFt	\$35,806.42		

1/20/2023 3:49:30PM Page 38 of 105

Total:

-Water

100.0%



100.0%

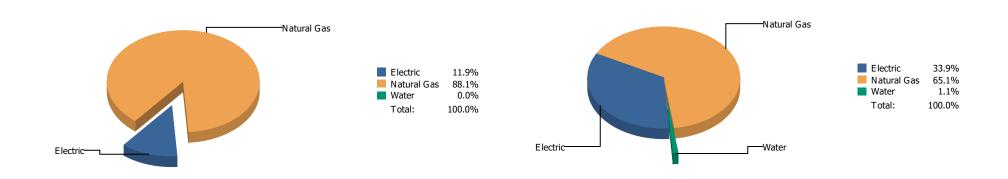
Total:

Electric

Commodity	Common Use	Energy Use	Energy Use / Area	Total Cost	Cost / Unit	Cost / Area
Place: [FRANKLIN9THGF	RADECENTER_2] FRANKLIN 9TI	H GRADE CENTER 053 [B	UILDING]			
Area: 193,158 SqFt						
Billing Period: Dec 2022						
ELECTRIC	70,917.00 kWh	241,969 KBtu	1.253 KBtu/SqFt	\$11,402.14	\$0.161 /kWh	\$0.059 /SqFt
NATURALGAS	4,639.00 CCF	477,817 KBtu	2.474 KBtu/SqFt	\$5,364.76	\$1.156 /CCF	\$0.028 /SqFt
SEWER	90.00 CCF			\$639.16	\$7.102 /CCF	\$0.003 /SqFt
WATER	679.00 CCF			\$2,116.78	\$3.117 /CCF	\$0.011 /SqFt
Totals:		719,786 KBtu	3.726 KBtu/SqFt	\$19,522.84		

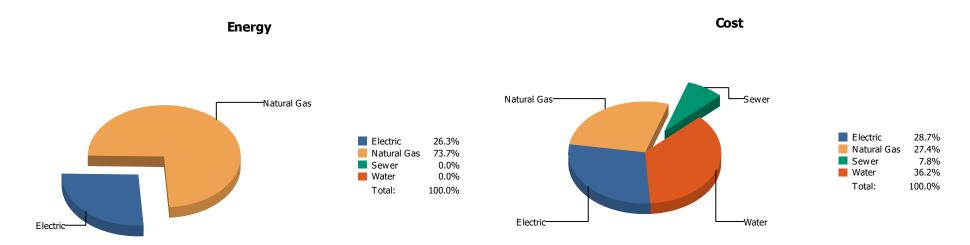
1/20/2023 3:49:30PM Page 39 of 105





Commodity	Common Use	Energy Use	Energy Use / Area	Total Cost	Cost / Unit	Cost / Area
Place: [GAMBLE] JAMES GA	MBLE WAREHOUSE [BUILDING]					
Area: 53,241 SqFt						
Billing Period: Dec 2022						
ELECTRIC	14,100.00 kWh	48,109 KBtu	0.904 KBtu/SqFt	\$2,121.30	\$0.150 /kWh	\$0.040 /SqFt
NATURALGAS	3,466.00 CCF	356,998 KBtu	6.705 KBtu/SqFt	\$4,077.11	\$1.176 /CCF	\$0.077 /SqFt
WATER	0.00 CCF			\$66.14	\$0.000 /CCF	\$0.001 /SqFt
Totals:		405,107 KBtu	7.609 KBtu/SqFt	\$6,264.55		

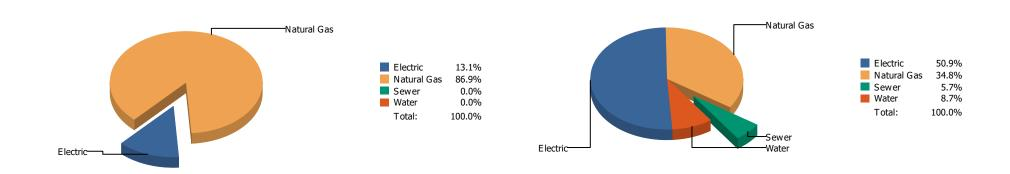
1/20/2023 3:49:30PM Page 40 of 105



Commodity	Common Use	Energy Use	Energy Use / Area	Total Cost	Cost / Unit	Cost / Area
Place: [GREEN] GREEN ELE	MENTARY SCHOOL	162 [BUILDING]				
Area: 88,156 SqFt						
Billing Period: Dec 2022						
ELECTRIC	21,000.00 kWh	71,652 KBtu	0.813 KBtu/SqFt	\$2,732.39	\$0.130 /kWh	\$0.031 /SqFt
NATURALGAS	1,952.00 CCF	201,056 KBtu	2.281 KBtu/SqFt	\$2,603.26	\$1.334 /CCF	\$0.030 /SqFt
SEWER	81.00 CCF			\$738.67	\$9.119 /CCF	\$0.008 /SqFt
WATER	539.00 CCF			\$3,442.04	\$6.386 /CCF	\$0.039 /SqFt
Totals:		272,708 KBtu	3.093 KBtu/SqFt	\$9,516.36		

1/20/2023 3:49:30PM Page 41 of 105

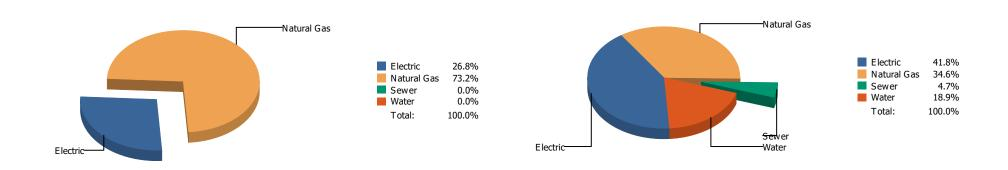




Commodity	Common Use	Energy Use	Energy Use / Area	Total Cost	Cost / Unit	Cost / Area
Place: [GUERRERO]	ROSA GUERRERO ELEMENTARY	163 [BUILDING]				
Area: 88,641 SqFt						
Billing Period: Dec 202	2					
ELECTRIC	11,060.00 kWh	37,737 KBtu	0.426 KBtu/SqFt	\$4,572.35	\$0.413 /kWh	\$0.052 /SqFt
NATURALGAS	2,421.00 CCF	249,363 KBtu	2.813 KBtu/SqFt	\$3,120.07	\$1.289 /CCF	\$0.035 /SqFt
SEWER	47.00 CCF			\$508.43	\$10.818 /CCF	\$0.006 /SqFt
WATER	171.00 CCF			\$777.47	\$4.547 /CCF	\$0.009 /SqFt
Totals:		287,100 KBtu	3.239 KBtu/SqFt	\$8,978.32		

1/20/2023 3:49:30PM Page 42 of 105

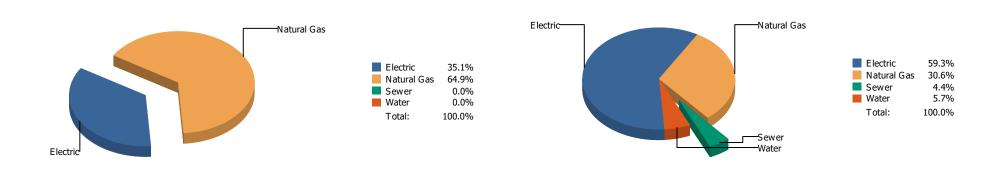




Commodity	Common Use	Energy Use	Energy Use / Area	Total Cost	Cost / Unit	Cost / Area
Place: [GUILLEN] GUILLEN	044 [BUILDING]					
Area: 223,773 SqFt						
Billing Period: Dec 2022						
ELECTRIC	43,745.00 kWh	149,258 KBtu	0.667 KBtu/SqFt	\$5,818.92	\$0.133 /kWh	\$0.026 /SqFt
NATURALGAS	3,949.00 CCF	406,747 KBtu	1.818 KBtu/SqFt	\$4,820.97	\$1.221 /CCF	\$0.021 /SqFt
SEWER	108.00 CCF			\$660.32	\$6.114 /CCF	\$0.003 /SqFt
WATER	576.00 CCF			\$2,629.42	\$4.565 /CCF	\$0.012 /SqFt
Totals:		556,005 KBtu	2.485 KBtu/SqFt	\$13,929.63		

1/20/2023 3:49:30PM Page 43 of 105

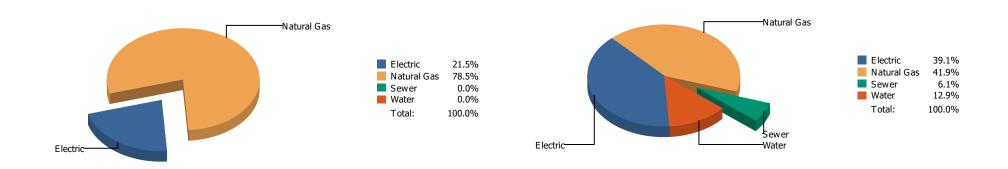




Commodity	Common Use	Energy Use	Energy Use / Area	Total Cost	Cost / Unit	Cost / Area
Place: [HART] HART	118 [BUILDING]					
Area: 63,357 SqFt						
Billing Period: Dec 2022						
ELECTRIC	41,400.00 kWh	141,257 KBtu	2.230 KBtu/SqFt	\$5,877.68	\$0.142 /kWh	\$0.093 /SqFt
NATURALGAS	2,537.00 CCF	261,311 KBtu	4.124 KBtu/SqFt	\$3,034.18	\$1.196 /CCF	\$0.048 /SqFt
SEWER	65.00 CCF			\$431.33	\$6.636 /CCF	\$0.007 /SqFt
WATER	89.00 CCF			\$562.94	\$6.325 /CCF	\$0.009 /SqFt
Totals:		402,568 KBtu	6.354 KBtu/SqFt	\$9,906.13		

1/20/2023 3:49:30PM Page 44 of 105

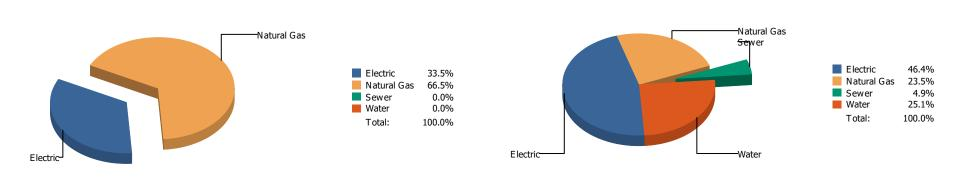




Commodity	Common Use	Energy Use	Energy Use / Area	Total Cost	Cost / Unit	Cost / Area
Place: [HAWKINS] HAWKIN	S 119 [BUILDING	;]				
Area: 57,207 SqFt						
Billing Period: Dec 2022						
ELECTRIC	19,317.00 kWh	65,910 KBtu	1.152 KBtu/SqFt	\$2,614.21	\$0.135 /kWh	\$0.045 /SqFt
NATURALGAS	2,331.00 CCF	240,093 KBtu	4.197 KBtu/SqFt	\$2,805.84	\$1.204 /CCF	\$0.049 /SqFt
SEWER	67.00 CCF			\$410.67	\$6.129 /CCF	\$0.007 /SqFt
WATER	168.00 CCF			\$862.88	\$5.136 /CCF	\$0.015 /SqFt
Totals:		306,003 KBtu	5.349 KBtu/SqFt	\$6,693.60		

1/20/2023 3:49:30PM Page 45 of 105






Commodity	Common Use	Energy Use	Energy Use / Area	Total Cost	Cost / Unit	Cost / Area
Disease (UEDDEDA 41 I	IEDDEDA ELEMENTADV	474 [PUTI DINC]				
Place: [HERRERA_1] H	1EKKEKA ELEMENTAKT	174 [BUILDING]				
Area: 86,275 SqFt						
Billing Period: Dec 2022						
ELECTRIC	41,600.00 kWh	141,939 KBtu	1.645 KBtu/SqFt	\$6,408.68	\$0.154 /kWh	\$0.074 /SqFt
NATURALGAS	2,732.00 CCF	281,396 KBtu	3.262 KBtu/SqFt	\$3,250.36	\$1.190 /CCF	\$0.038 /SqFt
SEWER	105.00 CCF			\$676.51	\$6.443 /CCF	\$0.008 /SqFt
WATER	566.00 CCF			\$3,471.32	\$6.133 /CCF	\$0.040 /SqFt
Totals:		423,335 KBtu	4.907 KBtu/SqFt	\$13,806.87		

1/20/2023 3:49:30PM Page 46 of 105

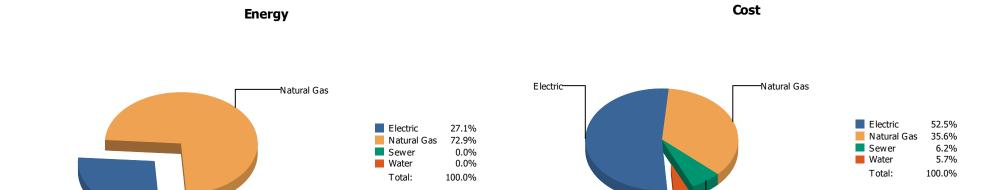




Commodity	Common Use	Energy Use	Energy Use / Area	Total Cost	Cost / Unit	Cost / Area
Place: [HIGHLAND] HI	GHLAND/ANNEX 120 [BUILDING]				
Area: 33,705 SqFt						
Billing Period: Dec 2022						
ELECTRIC	30,040.00 kWh	102,496 KBtu	3.041 KBtu/SqFt	\$2,962.26	\$0.099 /kWh	\$0.088 /SqFt
Totals:		102,496 KBtu	3.041 KBtu/SqFt	\$2,962.26		

1/20/2023 3:49:30PM Page 47 of 105

−Sewer −Water

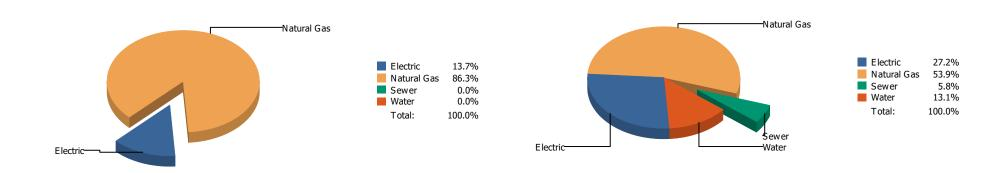


Electric-

Commodity	Common Use	Energy Use	Energy Use / Area	Total Cost	Cost / Unit	Cost / Area
Place: [HILLSIDE] HILLSID	E 121 [BUILDING]					
Area: 80,656 SqFt						
Billing Period: Dec 2022						
ELECTRIC	32,945.00 kWh	112,408 KBtu	1.394 KBtu/SqFt	\$5,773.80	\$0.175 /kWh	\$0.071 /SqFt
NATURALGAS	2,936.00 CCF	302,408 KBtu	3.749 KBtu/SqFt	\$3,922.14	\$1.336 /CCF	\$0.049 /SqFt
SEWER	117.00 CCF			\$682.73	\$5.835 /CCF	\$0.008 /SqFt
WATER	128.00 CCF			\$625.43	\$4.886 /CCF	\$0.008 /SqFt
Totals:		414,816 KBtu	5.143 KBtu/SqFt	\$11,004.10		

1/20/2023 3:49:30PM Page 48 of 105

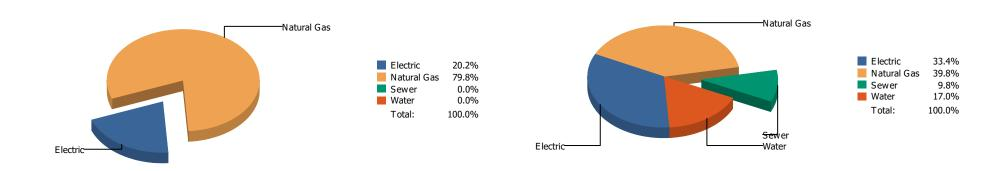




Commodity	Common Use	Energy Use	Energy Use / Area	Total Cost	Cost / Unit	Cost / Area
Place: [HOUSTON] HOUSTO	N 122 [BUILDING]					
Area: 84,178 SqFt						
Billing Period: Dec 2022						
ELECTRIC	16,080.00 kWh	54,865 KBtu	0.652 KBtu/SqFt	\$2,099.99	\$0.131 /kWh	\$0.025 /SqFt
NATURALGAS	3,356.00 CCF	345,668 KBtu	4.106 KBtu/SqFt	\$4,163.49	\$1.241 /CCF	\$0.049 /SqFt
SEWER	23.00 CCF			\$448.67	\$19.507 /CCF	\$0.005 /SqFt
WATER	154.00 CCF			\$1,009.10	\$6.553 /CCF	\$0.012 /SqFt
Totals:		400,533 KBtu	4.758 KBtu/SqFt	\$7,721.25		

1/20/2023 3:49:30PM Page 49 of 105

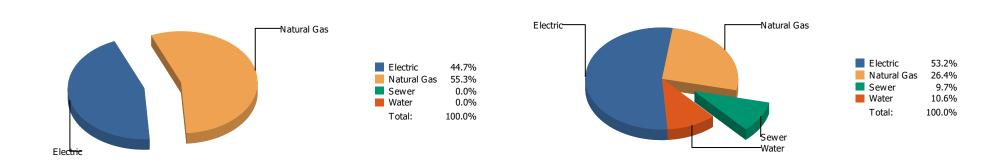




Commodity	Common Use	Energy Use	Energy Use / Area	Total Cost	Cost / Unit	Cost / Area
Place: [HUGHEY] HUGHEY	123 [BUILDING]					
Area: 74,815 SqFt						
Billing Period: Dec 2022						
ELECTRIC	16,778.00 kWh	57,247 KBtu	0.765 KBtu/SqFt	\$2,643.43	\$0.158 /kWh	\$0.035 /SqFt
NATURALGAS	2,192.00 CCF	225,776 KBtu	3.018 KBtu/SqFt	\$3,151.87	\$1.438 /CCF	\$0.042 /SqFt
SEWER	107.00 CCF			\$779.75	\$7.287 /CCF	\$0.010 /SqFt
WATER	238.00 CCF			\$1,345.80	\$5.655 /CCF	\$0.018 /SqFt
Totals:		283,023 KBtu	3.783 KBtu/SqFt	\$7,920.85		

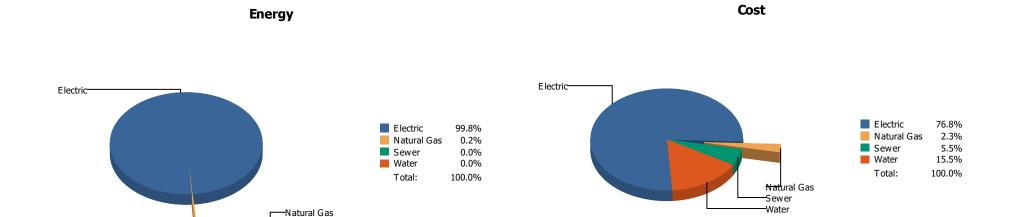
1/20/2023 3:49:30PM Page 50 of 105





Commodity	Common Use	Energy Use	Energy Use / Area	Total Cost	Cost / Unit	Cost / Area
Place: [IRVIN] IRVIN	008 [BUILDING]					
Area: 303,804 SqFt						
Billing Period: Dec 2022						
ELECTRIC	100,362.00 kWh	342,435 KBtu	1.127 KBtu/SqFt	\$13,587.67	\$0.135 /kWh	\$0.044 /SqFt
NATURALGAS	4,111.00 CCF	423,433 KBtu	1.394 KBtu/SqFt	\$6,741.42	\$1.640 /CCF	\$0.022 /SqFt
SEWER	887.00 CCF			\$2,478.11	\$2.794 /CCF	\$0.008 /SqFt
WATER	524.00 CCF			\$2,710.23	\$5.172 /CCF	\$0.009 /SqFt
Totals:		765,868 KBtu	2.521 KBtu/SqFt	\$25,517.43		


1/20/2023 3:49:30PM Page 51 of 105



Commodity	Common Use	Energy Use	Energy Use / Area	Total Cost	Cost / Unit	Cost / Area
Place: [J_V_TINAJERO] J.	. V. TINAJERO 000 [ORGANIZ	ATION]				
* Area Missing						
Billing Period: Dec 2022						
ELECTRIC	71,064.00 kWh	242,470 KBtu		\$9,525.31	\$0.134 /kWh	
NATURALGAS	5.00 CCF	515 KBtu		\$284.49	\$56.898 /CCF	
SEWER	57.00 CCF			\$678.91	\$11.911 /CCF	
WATER	246.00 CCF			\$1,918.14	\$7.797 /CCF	
Totals:		242,985 KBtu		\$12,406.85		

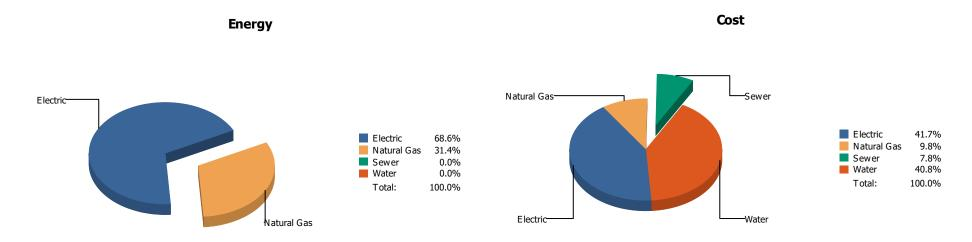
1/20/2023 3:49:30PM Page 52 of 105





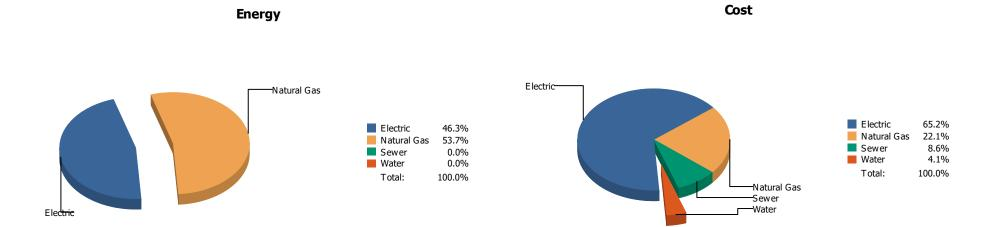
Commodity	Common Use	Energy Use	Energy Use / Area	Total Cost	Cost / Unit	Cost / Area
Place: [JEFFERSN] JEFFERS	ON 009 [BUILDING	6]				
Area: 257,708 SqFt						
Billing Period: Dec 2022						
ELECTRIC	88,227.00 kWh	301,031 KBtu	1.168 KBtu/SqFt	\$14,701.39	\$0.167 /kWh	\$0.057 /SqFt
NATURALGAS	3,773.00 CCF	388,619 KBtu	1.508 KBtu/SqFt	\$5,285.53	\$1.401 /CCF	\$0.020 /SqFt
SEWER	457.00 CCF			\$1,645.40	\$3.600 /CCF	\$0.006 /SqFt
WATER	217.00 CCF			\$1,108.40	\$5.108 /CCF	\$0.004 /SqFt
Totals:		689,650 KBtu	2.676 KBtu/SqFt	\$22,740.72		

1/20/2023 3:49:30PM Page 53 of 105



Commodity	Common Use	Energy Use	Energy Use / Area	Total Cost	Cost / Unit	Cost / Area
Place: [JOHNSON] L.B. JOH	INSON 155 [BUILDIN	IG]				
Area: 87,993 SqFt						
Billing Period: Dec 2022						
ELECTRIC	20,650.00 kWh	70,458 KBtu	0.801 KBtu/SqFt	\$2,406.57	\$0.117 /kWh	\$0.027 /SqFt
NATURALGAS	313.00 CCF	32,239 KBtu	0.366 KBtu/SqFt	\$564.26	\$1.803 /CCF	\$0.006 /SqFt
SEWER	73.00 CCF			\$451.25	\$6.182 /CCF	\$0.005 /SqFt
WATER	380.00 CCF			\$2,354.77	\$6.197 /CCF	\$0.027 /SqFt
Totals:		102,697 KBtu	1.167 KBtu/SqFt	\$5,776.85		

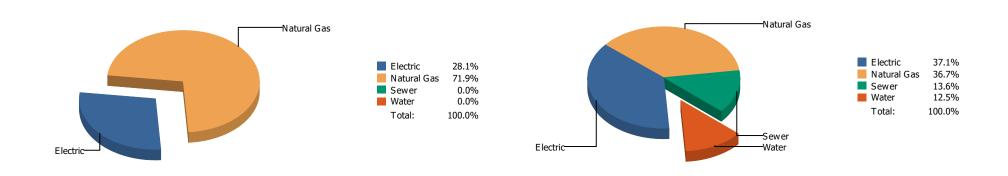
1/20/2023 3:49:30PM Page 54 of 105



Commodity	Common Use	Energy Use	Energy Use / Area	Total Cost	Cost / Unit	Cost / Area
Place: [KOHLBERG] KOHLB	ERG ELEMENTARY [BUILDING]					
Area: 99,884 SqFt						
Billing Period: Dec 2022						
ELECTRIC	40,980.00 kWh	139,824 KBtu	1.400 KBtu/SqFt	\$6,428.77	\$0.157 /kWh	\$0.064 /SqFt
NATURALGAS	1,574.00 CCF	162,122 KBtu	1.623 KBtu/SqFt	\$2,180.83	\$1.386 /CCF	\$0.022 /SqFt
SEWER	195.00 CCF			\$851.92	\$4.369 /CCF	\$0.008 /SqFt
WATER	29.00 CCF			\$401.02	\$13.828 /CCF	\$0.004 /SqFt
Totals:		301,946 KBtu	3.023 KBtu/SqFt	\$9,862.54		

1/20/2023 3:49:30PM Page 55 of 105






Commodity	Common Use	Energy Use	Energy Use / Area	Total Cost	Cost / Unit	Cost / Area
Place: [LAMAR] LAMAR	125 [BUILDING]					
Area: 76,252 SqFt						
Billing Period: Dec 2022						
ELECTRIC	18,000.00 kWh	61,416 KBtu	0.805 KBtu/SqFt	\$2,362.00	\$0.131 /kWh	\$0.031 /SqFt
NATURALGAS	1,525.00 CCF	157,075 KBtu	2.060 KBtu/SqFt	\$2,336.85	\$1.532 /CCF	\$0.031 /SqFt
SEWER	83.00 CCF			\$867.55	\$10.452 /CCF	\$0.011 /SqFt
WATER	92.00 CCF			\$793.20	\$8.622 /CCF	\$0.010 /SqFt
Totals:		218,491 KBtu	2.865 KBtu/SqFt	\$6,359.60		

1/20/2023 3:49:30PM Page 56 of 105

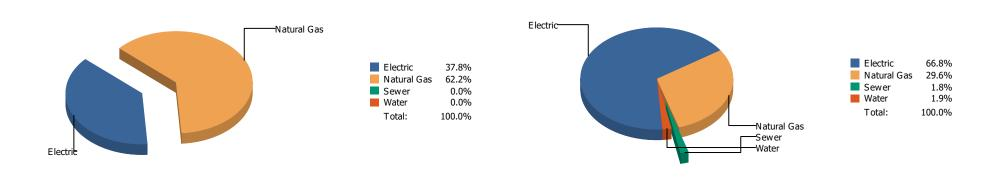




Commodity	Common Use	Energy Use	Energy Use / Area	Total Cost	Cost / Unit	Cost / Area
Discon FLINE MATE LINE M	ATERIAL CENTER 020 F	DUZI DZNOJ				
Place: [LIVE-MAT] LIVE M	ATERIAL CENTER 929 [BUILDING]				
Area: 2,483 SqFt						
Billing Period: Dec 2022						
ELECTRIC	117.00 kWh	399 KBtu	0.161 KBtu/SqFt	\$69.31	\$0.592 /kWh	\$0.028 /SqFt
NATURALGAS	70.00 CCF	7,210 KBtu	2.904 KBtu/SqFt	\$500.36	\$7.148 /CCF	\$0.201 /SqFt
SEWER	1.00 CCF			\$42.07	\$42.070 /CCF	\$0.017 /SqFt
WATER	0.00 CCF			\$20.02	\$0.000 /CCF	\$0.008 /SqFt
Totals:		7,609 KBtu	3.065 KBtu/SqFt	\$631.76		

1/20/2023 3:49:30PM Page 57 of 105

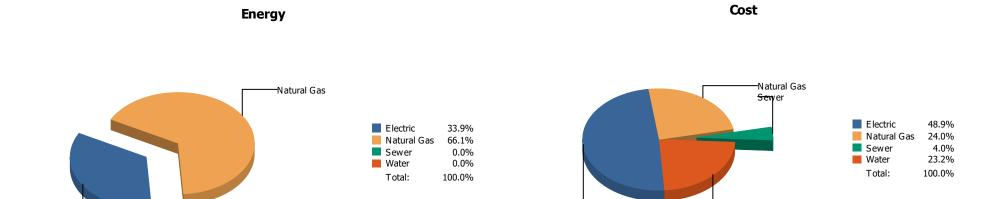




Commodity	Common Use	Energy Use	Energy Use / Area	Total Cost	Cost / Unit	Cost / Area
Place: [LOGAN] LOGAN	128 [BUILDING]					
Area: 72,248 SqFt						
Billing Period: Dec 2022						
ELECTRIC	35,400.00 kWh	120,785 KBtu	1.672 KBtu/SqFt	\$5,337.15	\$0.151 /kWh	\$0.074 /SqFt
NATURALGAS	1,926.00 CCF	198,378 KBtu	2.746 KBtu/SqFt	\$2,363.93	\$1.227 /CCF	\$0.033 /SqFt
SEWER	8.00 CCF			\$141.84	\$17.730 /CCF	\$0.002 /SqFt
WATER	8.00 CCF			\$152.10	\$19.013 /CCF	\$0.002 /SqFt
Totals:		319,163 KBtu	4.418 KBtu/SqFt	\$7,995.02		

1/20/2023 3:49:30PM Page 58 of 105

-Water



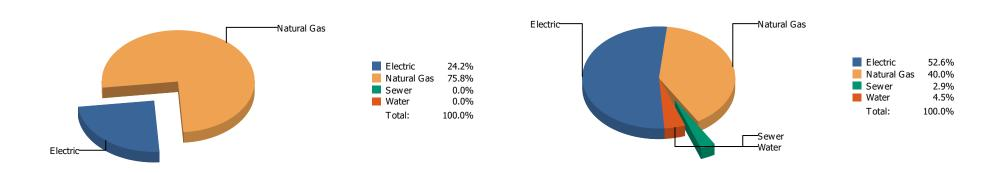
Electric

E lectric-

Commodity	Common Use	Energy Use	Energy Use / Area	Total Cost	Cost / Unit	Cost / Area
Place: [LUNDY_2] LUNDY	177 [BUI	[LDING]				
Area: 112,731 SqFt						
Billing Period: Dec 2022						
ELECTRIC	47,200.00 kWh	161,046 KBtu	1.429 KBtu/SqFt	\$7,789.56	\$0.165 /kWh	\$0.069 /SqFt
NATURALGAS	3,052.00 CCF	314,356 KBtu	2.789 KBtu/SqFt	\$3,822.51	\$1.252 /CCF	\$0.034 /SqFt
SEWER	87.00 CCF			\$631.69	\$7.261 /CCF	\$0.006 /SqFt
WATER	572.00 CCF			\$3,694.68	\$6.459 /CCF	\$0.033 /SqFt
Totals:		475,402 KBtu	4.217 KBtu/SqFt	\$15,938.44		

1/20/2023 3:49:30PM Page 59 of 105






Commodity	Common Use	Energy Use	Energy Use / Area	Total Cost	Cost / Unit	Cost / Area
Place: [MAC] MACARTHUR	129 [BUILDING]					
Area: 143,341 SqFt						
Billing Period: Dec 2022						
ELECTRIC	61,600.00 kWh	210,179 KBtu	1.466 KBtu/SqFt	\$9,643.96	\$0.157 /kWh	\$0.067 /SqFt
NATURALGAS	6,385.00 CCF	657,655 KBtu	4.588 KBtu/SqFt	\$7,324.58	\$1.147 /CCF	\$0.051 /SqFt
SEWER	103.00 CCF			\$525.95	\$5.106 /CCF	\$0.004 /SqFt
WATER	151.00 CCF			\$824.65	\$5.461 /CCF	\$0.006 /SqFt
Totals:		867,834 KBtu	6.054 KBtu/SqFt	\$18,319.14		

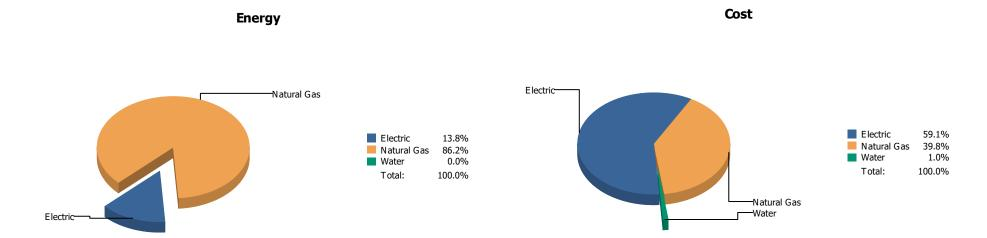
1/20/2023 3:49:30PM Page 60 of 105





Commodity	Common Use	Energy Use	Energy Use / Area	Total Cost	Cost / Unit	Cost / Area
Place: [MAGOFFIN] MAGOF	FIN CUSTODIAL	047 [BUILDING]				
Area: 76,378 SqFt						
Billing Period: Dec 2022						
ELECTRIC	118.00 kWh	403 KBtu	0.005 KBtu/SqFt	\$47.87	\$0.406 /kWh	\$0.001 /SqFt
SEWER	21.00 CCF			\$467.35	\$22.255 /CCF	\$0.006 /SqFt
WATER	53.00 CCF			\$981.38	\$18.517 /CCF	\$0.013 /SqFt
Totals:		403 KBtu	0.005 KBtu/SqFt	\$1,496.60		

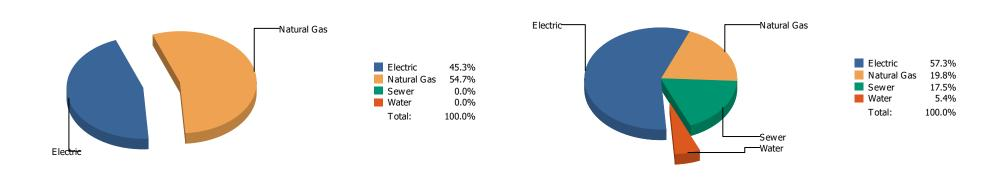
1/20/2023 3:49:30PM Page 61 of 105



Commodity	Common Use	Energy Use	Energy Use / Area	Total Cost	Cost / Unit	Cost / Area
Place: [MAGOFFINNEWM	IIDDLESCHOOL] MAGOFFIN MI	DDLE SCHOOL [BUILDING	5]			
Area: 116,136 SqFt						
Billing Period: Dec 2022						
ELECTRIC	18,300.00 kWh	62,440 KBtu	0.538 KBtu/SqFt	\$6,935.99	\$0.379 /kWh	\$0.060 /SqFt
NATURALGAS	3,800.00 CCF	391,400 KBtu	3.370 KBtu/SqFt	\$4,670.46	\$1.229 /CCF	\$0.040 /SqFt
WATER	0.00 CCF			\$123.09	\$0.000 /CCF	\$0.001 /SqFt
Totals:		453,840 KBtu	3.908 KBtu/SqFt	\$11,729.54		

1/20/2023 3:49:30PM Page 62 of 105

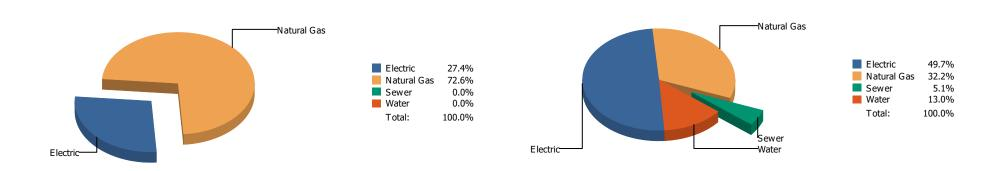




Commodity	Common Use	Energy Use	Energy Use / Area	Total Cost	Cost / Unit	Cost / Area
Place: [MAXINE] MAXINE S	ILVA HEALTH MAGNET 01:	L [BUILDING]				
Area: 80,909 SqFt						
Billing Period: Dec 2022						
ELECTRIC	40,800.00 kWh	139,210 KBtu	1.721 KBtu/SqFt	\$5,894.59	\$0.144 /kWh	\$0.073 /SqFt
NATURALGAS	1,634.00 CCF	168,302 KBtu	2.080 KBtu/SqFt	\$2,032.98	\$1.244 /CCF	\$0.025 /SqFt
SEWER	616.00 CCF			\$1,803.32	\$2.927 /CCF	\$0.022 /SqFt
WATER	97.00 CCF			\$555.92	\$5.731 /CCF	\$0.007 /SqFt
Totals:		307,512 KBtu	3.801 KBtu/SqFt	\$10,286.81		

1/20/2023 3:49:30PM Page 63 of 105






Commodity	Common Use	Energy Use	Energy Use / Area	Total Cost	Cost / Unit	Cost / Area
Place: [MESITA] MESITA	130 [BUILDING]					
Area: 100,583 SqFt						
Billing Period: Dec 2022						
ELECTRIC	37,920.00 kWh	129,383 KBtu	1.286 KBtu/SqFt	\$6,378.53	\$0.168 /kWh	\$0.063 /SqFt
NATURALGAS	3,330.00 CCF	342,990 KBtu	3.410 KBtu/SqFt	\$4,123.89	\$1.238 /CCF	\$0.041 /SqFt
SEWER	94.00 CCF			\$649.12	\$6.906 /CCF	\$0.006 /SqFt
WATER	197.00 CCF			\$1,672.47	\$8.490 /CCF	\$0.016 /SqFt
Totals:		472,373 KBtu	4.696 KBtu/SqFt	\$12,824.01		

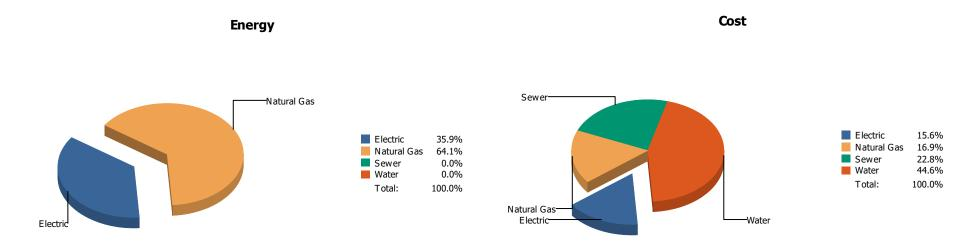
1/20/2023 3:49:30PM Page 64 of 105





Commodity	Common Use	Energy Use	Energy Use / Area	Total Cost	Cost / Unit	Cost / Area
Place: [MILAM] MILAM	131 [BUILDING]					
Area: 63,641 SqFt						
Billing Period: Dec 2022						
ELECTRIC	12,480.00 kWh	42,582 KBtu	0.669 KBtu/SqFt	\$1,853.10	\$0.148 /kWh	\$0.029 /SqFt
Totals:		42,582 KBtu	0.669 KBtu/SqFt	\$1,853.10		

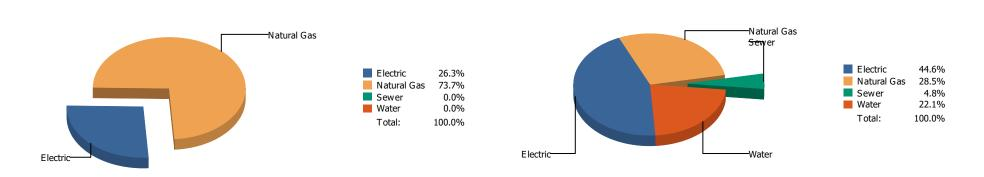
1/20/2023 3:49:30PM Page 65 of 105



Commodity	Common Use	Energy Use	Energy Use / Area	Total Cost	Cost / Unit	Cost / Area
Place: [MOREHEAD] MORE	HEAD 046 [BUILDI	NG]				
Area: 119,353 SqFt						
Billing Period: Dec 2022						
ELECTRIC	8,190.00 kWh	27,944 KBtu	0.234 KBtu/SqFt	\$893.86	\$0.109 /kWh	\$0.007 /SqFt
NATURALGAS	484.00 CCF	49,852 KBtu	0.418 KBtu/SqFt	\$968.04	\$2.000 /CCF	\$0.008 /SqFt
SEWER	191.00 CCF			\$1,305.71	\$6.836 /CCF	\$0.011 /SqFt
WATER	670.00 CCF			\$2,549.48	\$3.805 /CCF	\$0.021 /SqFt
Totals:		77,796 KBtu	0.652 KBtu/SqFt	\$5,717.09		

1/20/2023 3:49:30PM Page 66 of 105

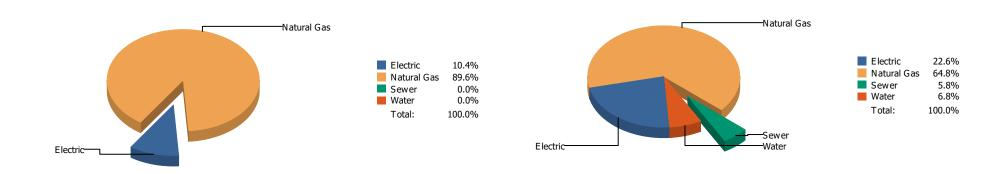




Commodity	Common Use	Energy Use	Energy Use / Area	Total Cost	Cost / Unit	Cost / Area
Place: [MOYE_2] MOYE [B	UILDING]					
Area: 93,197 SqFt						
Billing Period: Dec 2022						
ELECTRIC	27,120.00 kWh	92,533 KBtu	0.993 KBtu/SqFt	\$4,730.68	\$0.174 /kWh	\$0.051 /SqFt
NATURALGAS	2,518.00 CCF	259,354 KBtu	2.783 KBtu/SqFt	\$3,022.51	\$1.200 /CCF	\$0.032 /SqFt
SEWER	39.00 CCF			\$512.17	\$13.133 /CCF	\$0.005 /SqFt
WATER	583.00 CCF			\$2,347.70	\$4.027 /CCF	\$0.025 /SqFt
Totals:		351,887 KBtu	3.776 KBtu/SqFt	\$10,613.06		

1/20/2023 3:49:30PM Page 67 of 105






Commodity	Common Use	Energy Use	Energy Use / Area	Total Cost	Cost / Unit	Cost / Area
Place: [MULTI-MEDIACENTE	R] MULTI-MEDIA CENTER	[BUILDING]				
Area: 27,633 SqFt						
Billing Period: Dec 2022						
ELECTRIC	8,557.00 kWh	29,196 KBtu	1.057 KBtu/SqFt	\$1,017.57	\$0.119 /kWh	\$0.037 /SqFt
NATURALGAS	2,433.00 CCF	250,599 KBtu	9.069 KBtu/SqFt	\$2,918.82	\$1.200 /CCF	\$0.106 /SqFt
SEWER	55.00 CCF			\$258.87	\$4.707 /CCF	\$0.009 /SqFt
WATER	67.00 CCF			\$306.68	\$4.577 /CCF	\$0.011 /SqFt
Totals:		279,795 KBtu	10.125 KBtu/SqFt	\$4,501.94		

1/20/2023 3:49:30PM Page 68 of 105

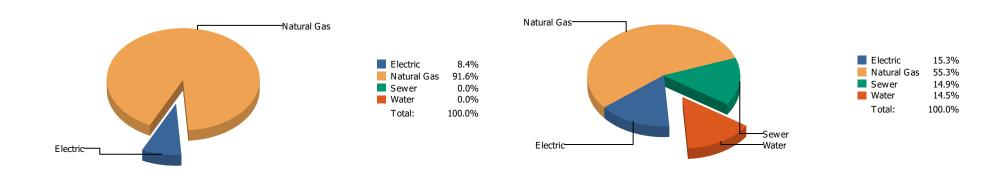




Commodity	Common Use	Energy Use	Energy Use / Area	Total Cost	Cost / Unit	Cost / Area
Place: [NE-AREA-OFFICES	6] N.E. AREA OFFICES	882 [BUILDING]				
Area: 7,328 SqFt						
Billing Period: Dec 2022						
ELECTRIC	80.00 kWh	273 KBtu	0.037 KBtu/SqFt	\$37.39	\$0.467 /kWh	\$0.005 /SqFt
Totals:		273 KBtu	0.037 KBtu/SqFt	\$37.39		

1/20/2023 3:49:30PM Page 69 of 105

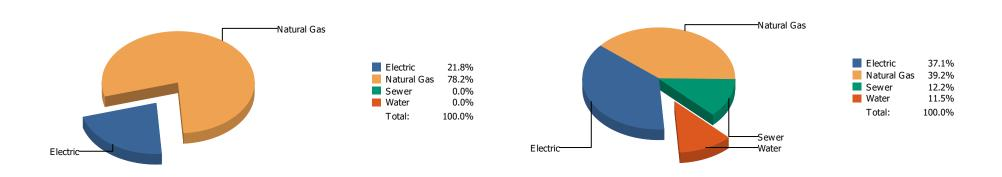




Commodity	Common Use	Energy Use	Energy Use / Area	Total Cost	Cost / Unit	Cost / Area
Place: [NETRANSPORTATION	I N.E. IRANSPORTATION	826 [BUILDING]				
Area: 5,995 SqFt						
Billing Period: Dec 2022						
ELECTRIC	3,943.00 kWh	13,454 KBtu	2.244 KBtu/SqFt	\$498.72	\$0.126 /kWh	\$0.083 /SqFt
NATURALGAS	1,424.00 CCF	146,672 KBtu	24.466 KBtu/SqFt	\$1,805.45	\$1.268 /CCF	\$0.301 /SqFt
SEWER	28.00 CCF			\$484.78	\$17.314 /CCF	\$0.081 /SqFt
WATER	26.00 CCF			\$473.78	\$18.222 /CCF	\$0.079 /SqFt
Totals:		160,126 KBtu	26.710 KBtu/SqFt	\$3,262.73		

1/20/2023 3:49:30PM Page 70 of 105

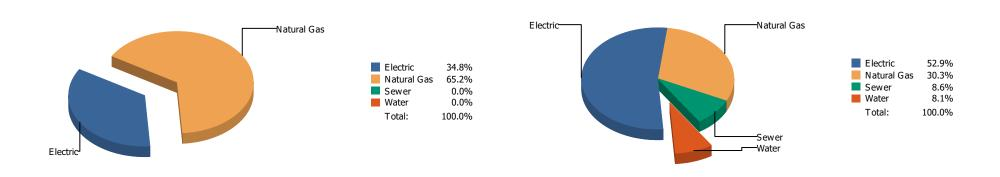




Commodity	Common Use	Energy Use	Energy Use / Area	Total Cost	Cost / Unit	Cost / Area
Place: [NEWMAN] NEWMAN	N ELEMENTARY	133 [BUILDING]				
Area: 73,291 SqFt						
Billing Period: Dec 2022						
ELECTRIC	16,699.00 kWh	56,977 KBtu	0.777 KBtu/SqFt	\$2,709.84	\$0.162 /kWh	\$0.037 /SqFt
NATURALGAS	1,990.00 CCF	204,970 KBtu	2.797 KBtu/SqFt	\$2,860.02	\$1.437 /CCF	\$0.039 /SqFt
SEWER	271.00 CCF			\$893.60	\$3.297 /CCF	\$0.012 /SqFt
WATER	230.00 CCF			\$836.38	\$3.636 /CCF	\$0.011 /SqFt
Totals:		261,947 KBtu	3.574 KBtu/SqFt	\$7,299.84		

1/20/2023 3:49:30PM Page 71 of 105

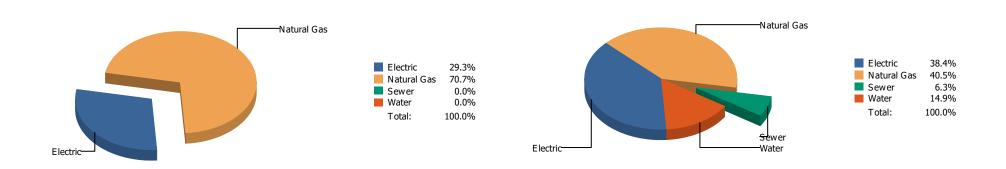




Commodity	Common Use	Energy Use	Energy Use / Area	Total Cost	Cost / Unit	Cost / Area
Place: [NIXON] L.A. NIXON	161 [BUILDING]					
Area: 76,873 SqFt						
Billing Period: Dec 2022						
ELECTRIC	28,680.00 kWh	97,856 KBtu	1.273 KBtu/SqFt	\$4,222.74	\$0.147 /kWh	\$0.055 /SqFt
NATURALGAS	1,783.00 CCF	183,649 KBtu	2.389 KBtu/SqFt	\$2,420.44	\$1.358 /CCF	\$0.031 /SqFt
SEWER	81.00 CCF			\$689.98	\$8.518 /CCF	\$0.009 /SqFt
WATER	63.00 CCF			\$646.02	\$10.254 /CCF	\$0.008 /SqFt
Totals:		281,505 KBtu	3.662 KBtu/SqFt	\$7,979.18		

1/20/2023 3:49:30PM Page 72 of 105

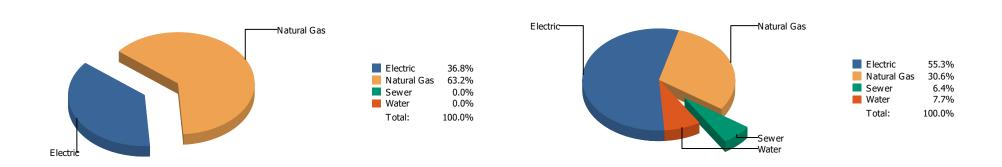




Commodity	Common Use	Energy Use	Energy Use / Area	Total Cost	Cost / Unit	Cost / Area
Place: [OCC-CTR] OCCUPAT	IONAL CTR. [BUILDING]					
Area: 11,845 SqFt						
Billing Period: Dec 2022						
ELECTRIC	5,300.00 kWh	18,084 KBtu	1.527 KBtu/SqFt	\$654.99	\$0.124 /kWh	\$0.055 /SqFt
NATURALGAS	424.00 CCF	43,672 KBtu	3.687 KBtu/SqFt	\$689.73	\$1.627 /CCF	\$0.058 /SqFt
SEWER	4.00 CCF			\$106.85	\$26.713 /CCF	\$0.009 /SqFt
WATER	38.00 CCF			\$253.24	\$6.664 /CCF	\$0.021 /SqFt
Totals:		61,756 KBtu	5.214 KBtu/SqFt	\$1,704.81		

1/20/2023 3:49:30PM Page 73 of 105

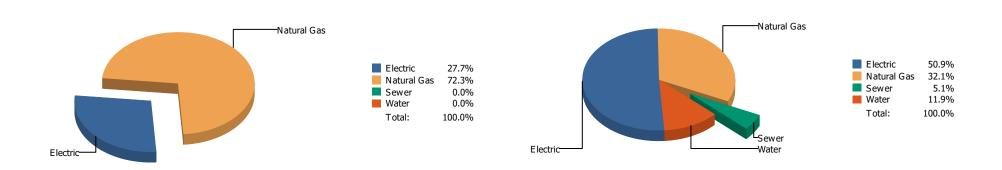




Commodity	Common Use	Energy Use	Energy Use / Area	Total Cost	Cost / Unit	Cost / Area
Place: [PARK] PARK	134 [BUILDING]					
Area: 63,609 SqFt						
Billing Period: Dec 2022						
ELECTRIC	33,404.00 kWh	113,974 KBtu	1.792 KBtu/SqFt	\$4,608.36	\$0.138 /kWh	\$0.072 /SqFt
NATURALGAS	1,897.00 CCF	195,391 KBtu	3.072 KBtu/SqFt	\$2,549.24	\$1.344 /CCF	\$0.040 /SqFt
SEWER	77.00 CCF			\$532.46	\$6.915 /CCF	\$0.008 /SqFt
WATER	108.00 CCF			\$640.13	\$5.927 /CCF	\$0.010 /SqFt
Totals:		309,365 KBtu	4.864 KBtu/SqFt	\$8,330.19		

1/20/2023 3:49:30PM Page 74 of 105

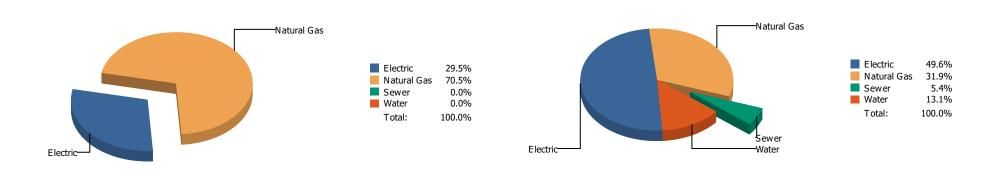




Commodity	Common Use	Energy Use	Energy Use / Area	Total Cost	Cost / Unit	Cost / Area
Place: [PAUL-MORENO_1]	PAUL MORENO	167 [BUILDING]				
Area: 87,824 SqFt						
Billing Period: Dec 2022						
ELECTRIC	33,200.00 kWh	113,278 KBtu	1.290 KBtu/SqFt	\$5,738.56	\$0.173 /kWh	\$0.065 /SqFt
NATURALGAS	2,866.00 CCF	295,198 KBtu	3.361 KBtu/SqFt	\$3,614.48	\$1.261 /CCF	\$0.041 /SqFt
SEWER	84.00 CCF			\$575.53	\$6.852 /CCF	\$0.007 /SqFt
WATER	255.00 CCF			\$1,338.91	\$5.251 /CCF	\$0.015 /SqFt
Totals:		408,476 KBtu	4.651 KBtu/SqFt	\$11,267.48		

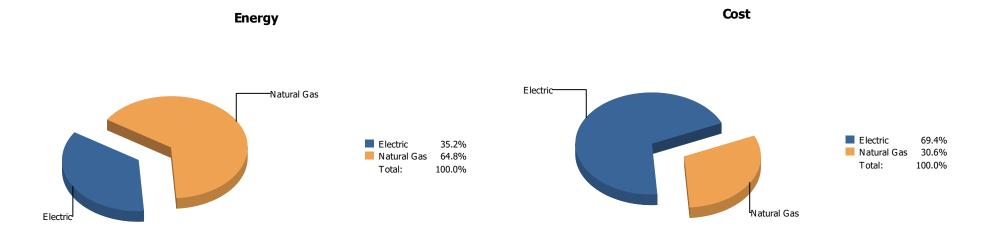
1/20/2023 3:49:30PM Page 75 of 105





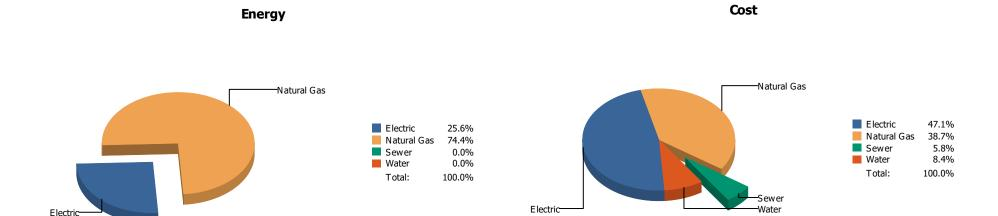
Commodity	Common Use	Energy Use	Energy Use / Area	Total Cost	Cost / Unit	Cost / Area
Place: [POLK] POLK	159 [BUILDING]					
Area: 67,321 SqFt						
Billing Period: Dec 2022						
ELECTRIC	38,060.00 kWh	129,861 KBtu	1.929 KBtu/SqFt	\$5,880.60	\$0.155 /kWh	\$0.087 /SqFt
NATURALGAS	3,011.00 CCF	310,133 KBtu	4.607 KBtu/SqFt	\$3,780.97	\$1.256 /CCF	\$0.056 /SqFt
SEWER	149.00 CCF			\$640.49	\$4.299 /CCF	\$0.010 /SqFt
WATER	353.00 CCF			\$1,559.27	\$4.417 /CCF	\$0.023 /SqFt
Totals:		439,994 KBtu	6.536 KBtu/SqFt	\$11,861.33		

1/20/2023 3:49:30PM Page 76 of 105



Commodity	Common Use	Energy Use	Energy Use / Area	Total Cost	Cost / Unit	Cost / Area
Place: [POWELL 2] POWEL	L	175 [BUILDING]				
Area: 79,770 SqFt						
Billing Period: Dec 2022						
ELECTRIC	33,000.00 kWh	112,596 KBtu	1.412 KBtu/SqFt	\$5,574.97	\$0.169 /kWh	\$0.070 /SqFt
NATURALGAS	2,014.00 CCF	207,442 KBtu	2.601 KBtu/SqFt	\$2,461.84	\$1.222 /CCF	\$0.031 /SqFt
Totals:		320,038 KBtu	4.012 KBtu/SqFt	\$8,036.81		

1/20/2023 3:49:30PM Page 77 of 105



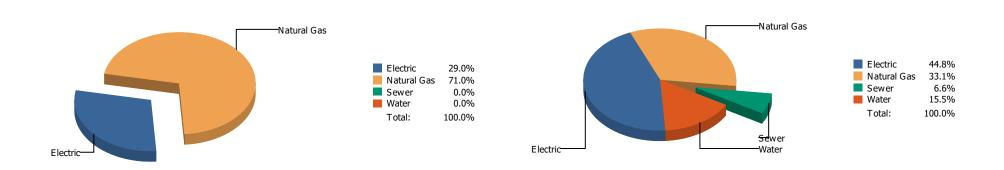
Electric-

E lectric-

Commodity	Common Use	Energy Use	Energy Use / Area	Total Cost	Cost / Unit	Cost / Area
Place: [PROFESSIONAL-DEV] EPISD PROF DEVELOPMENT	CENTER931 [BUILDING	G]			
Area: 18,400 SqFt						
Billing Period: Dec 2022						
ELECTRIC	6,160.00 kWh	21,018 KBtu	1.142 KBtu/SqFt	\$1,072.05	\$0.174 /kWh	\$0.058 /SqFt
NATURALGAS	593.00 CCF	61,079 KBtu	3.320 KBtu/SqFt	\$880.95	\$1.486 /CCF	\$0.048 /SqFt
SEWER	14.00 CCF			\$131.75	\$9.411 /CCF	\$0.007 /SqFt
WATER	24.00 CCF			\$190.30	\$7.929 /CCF	\$0.010 /SqFt
Totals:		82,097 KBtu	4.462 KBtu/SqFt	\$2,275.05		

1/20/2023 3:49:30PM Page 78 of 105

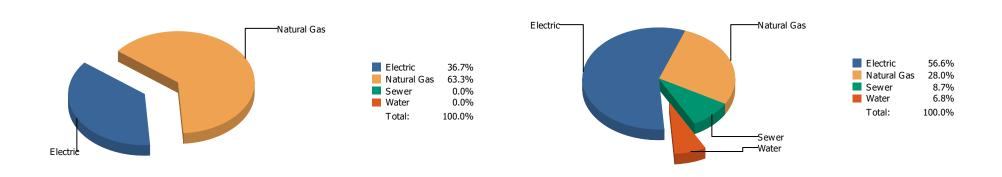




Commodity	Common Use	Energy Use	Energy Use / Area	Total Cost	Cost / Unit	Cost / Area
Place: [PUTNAM] PUTNAM	135 [BUILDING]					
Area: 61,978 SqFt						
Billing Period: Dec 2022						
ELECTRIC	22,340.00 kWh	76,224 KBtu	1.230 KBtu/SqFt	\$3,313.25	\$0.148 /kWh	\$0.053 /SqFt
NATURALGAS	1,809.00 CCF	186,327 KBtu	3.006 KBtu/SqFt	\$2,446.56	\$1.352 /CCF	\$0.039 /SqFt
SEWER	90.00 CCF			\$488.44	\$5.427 /CCF	\$0.008 /SqFt
WATER	231.00 CCF			\$1,143.46	\$4.950 /CCF	\$0.018 /SqFt
Totals:		262,551 KBtu	4.236 KBtu/SqFt	\$7,391.71		

1/20/2023 3:49:30PM Page 79 of 105

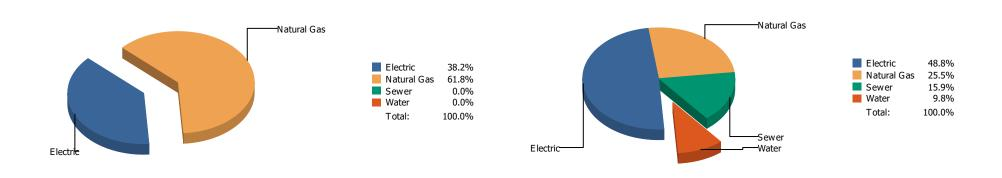




Commodity	Common Use	Energy Use	Energy Use / Area	Total Cost	Cost / Unit	Cost / Area
Place: [RICHARDS] RICHAR	RDSON [BUILDING]					
Area: 115,872 SqFt						
Billing Period: Dec 2022						
ELECTRIC	49,800.00 kWh	169,918 KBtu	1.466 KBtu/SqFt	\$6,844.42	\$0.137 /kWh	\$0.059 /SqFt
NATURALGAS	2,843.00 CCF	292,829 KBtu	2.527 KBtu/SqFt	\$3,384.08	\$1.190 /CCF	\$0.029 /SqFt
SEWER	314.00 CCF			\$1,051.34	\$3.348 /CCF	\$0.009 /SqFt
WATER	161.00 CCF			\$819.16	\$5.088 /CCF	\$0.007 /SqFt
Totals:		462,747 KBtu	3.994 KBtu/SqFt	\$12,099.00		

1/20/2023 3:49:30PM Page 80 of 105






Commodity	Common Use	Energy Use	Energy Use / Area	Total Cost	Cost / Unit	Cost / Area
Place: [RIVERA] RIVERA	156 [BUILDING]					
Area: 77,562 SqFt						
Billing Period: Dec 2022						
ELECTRIC	34,032.00 kWh	116,117 KBtu	1.497 KBtu/SqFt	\$4,713.41	\$0.138 /kWh	\$0.061 /SqFt
NATURALGAS	1,827.00 CCF	188,181 KBtu	2.426 KBtu/SqFt	\$2,461.68	\$1.347 /CCF	\$0.032 /SqFt
SEWER	459.00 CCF			\$1,534.31	\$3.343 /CCF	\$0.020 /SqFt
WATER	84.00 CCF			\$948.82	\$11.295 /CCF	\$0.012 /SqFt
Totals:		304,298 KBtu	3.923 KBtu/SqFt	\$9,658.22		

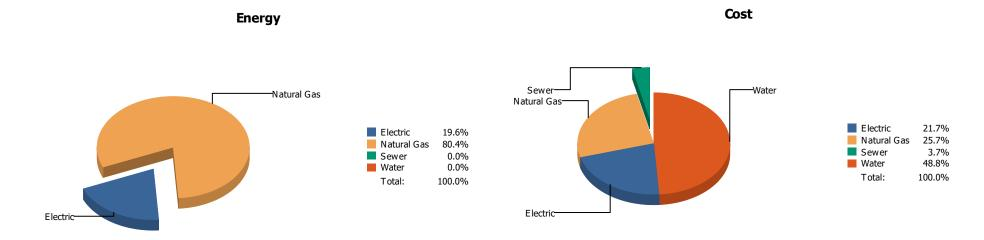
1/20/2023 3:49:30PM Page 81 of 105





Commodity	Common Use	Energy Use	Energy Use / Area	Total Cost	Cost / Unit	Cost / Area
Place: [ROBERTS] ROBERTS	136 [BUILDING]					
Area: 81,457 SqFt						
Billing Period: Dec 2022						
ELECTRIC	7,900.00 kWh	26,955 KBtu	0.331 KBtu/SqFt	\$745.11	\$0.094 /kWh	\$0.009 /SqFt
Totals:		26,955 KBtu	0.331 KBtu/SqFt	\$745.11		

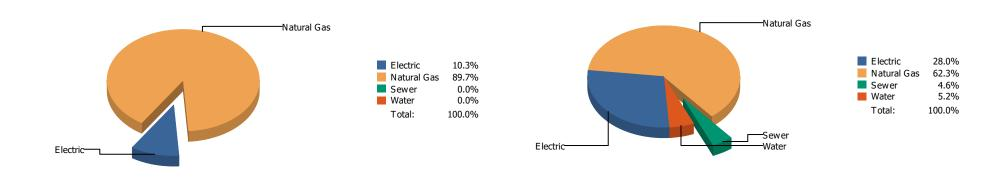
1/20/2023 3:49:30PM Page 82 of 105



Commodity	Common Use	Energy Use	Energy Use / Area	Total Cost	Cost / Unit	Cost / Area
Place: [RUSK] RUSK	138 [BUILDING]					
Area: 67,240 SqFt						
Billing Period: Dec 2022						
ELECTRIC	14,496.00 kWh	49,460 KBtu	0.736 KBtu/SqFt	\$2,213.78	\$0.153 /kWh	\$0.033 /SqFt
NATURALGAS	1,972.00 CCF	203,116 KBtu	3.021 KBtu/SqFt	\$2,620.93	\$1.329 /CCF	\$0.039 /SqFt
SEWER	54.00 CCF			\$378.30	\$7.006 /CCF	\$0.006 /SqFt
WATER	621.00 CCF			\$4,966.68	\$7.998 /CCF	\$0.074 /SqFt
Totals:		252,576 KBtu	3.756 KBtu/SqFt	\$10,179.69		

1/20/2023 3:49:30PM Page 83 of 105






Commodity	Common Use	Energy Use	Energy Use / Area	Total Cost	Cost / Unit	Cost / Area
Place: [SAN-JAC] SAN JACI	INTO 139 [BUILDING	1				
Area: 29,589 SqFt						
Billing Period: Dec 2022						
ELECTRIC	5,700.00 kWh	19,448 KBtu	0.657 KBtu/SqFt	\$922.11	\$0.162 /kWh	\$0.031 /SqFt
NATURALGAS	1,653.00 CCF	170,259 KBtu	5.754 KBtu/SqFt	\$2,054.22	\$1.243 /CCF	\$0.069 /SqFt
SEWER	12.00 CCF			\$151.80	\$12.650 /CCF	\$0.005 /SqFt
WATER	15.00 CCF			\$170.44	\$11.363 /CCF	\$0.006 /SqFt
Totals:		189,707 KBtu	6.411 KBtu/SqFt	\$3,298.57		

1/20/2023 3:49:30PM Page 84 of 105

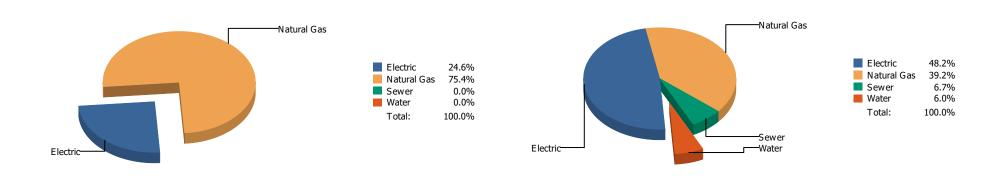




Commodity	Common Use	Energy Use	Energy Use / Area	Total Cost	Cost / Unit	Cost / Area
Place: [SCHUSTER] SCHUST	TER 140 [BUILDING]					
Area: 34,371 SqFt						
Billing Period: Dec 2022						
ELECTRIC	175.00 kWh	597 KBtu	0.017 KBtu/SqFt	\$268.78	\$1.536 /kWh	\$0.008 /SqFt
Totals:		597 KBtu	0.017 KBtu/SqFt	\$268.78		

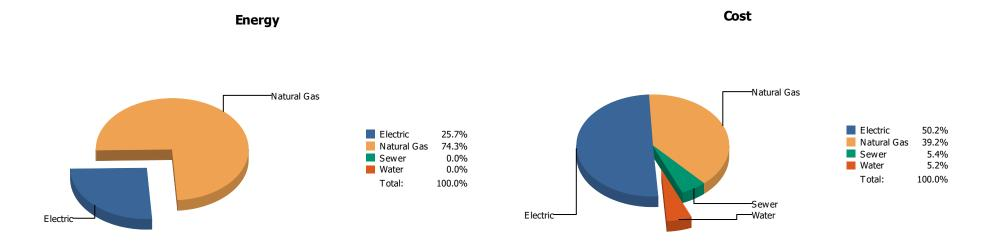
1/20/2023 3:49:30PM Page 85 of 105





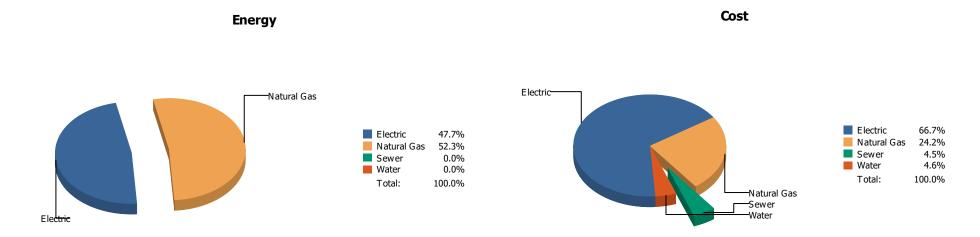
Commodity	Common Use	Energy Use	Energy Use / Area	Total Cost	Cost / Unit	Cost / Area
Place: [STANTON] STANTON	141 [BUILDING]					
Area: 75,957 SqFt						
Billing Period: Dec 2022						
ELECTRIC	16,532.00 kWh	56,407 KBtu	0.743 KBtu/SqFt	\$2,827.98	\$0.171 /kWh	\$0.037 /SqFt
NATURALGAS	1,676.00 CCF	172,628 KBtu	2.273 KBtu/SqFt	\$2,300.53	\$1.373 /CCF	\$0.030 /SqFt
SEWER	69.00 CCF			\$390.62	\$5.661 /CCF	\$0.005 /SqFt
WATER	51.00 CCF			\$352.49	\$6.912 /CCF	\$0.005 /SqFt
Totals:		229,035 KBtu	3.015 KBtu/SqFt	\$5,871.62		

1/20/2023 3:49:30PM Page 86 of 105




Commodity	Common Use	Energy Use	Energy Use / Area	Total Cost	Cost / Unit	Cost / Area
Place: [SUNRISEMOUNT]	SUNRISE MOUNTAIN ELEMEN	TARY 150 [BUILDING]			_	
Area: 78,368 SqFt						
Billing Period: Dec 2022						
ELECTRIC	31,810.00 kWh	108,536 KBtu	1.385 KBtu/SqFt	\$4,620.09	\$0.145 /kWh	\$0.059 /SqFt
NATURALGAS	3,041.00 CCF	313,223 KBtu	3.997 KBtu/SqFt	\$3,604.35	\$1.185 /CCF	\$0.046 /SqFt
SEWER	53.00 CCF			\$498.34	\$9.403 /CCF	\$0.006 /SqFt
WATER	43.00 CCF			\$481.41	\$11.196 /CCF	\$0.006 /SqFt
Totals:		421,759 KBtu	5.382 KBtu/SqFt	\$9,204.19		

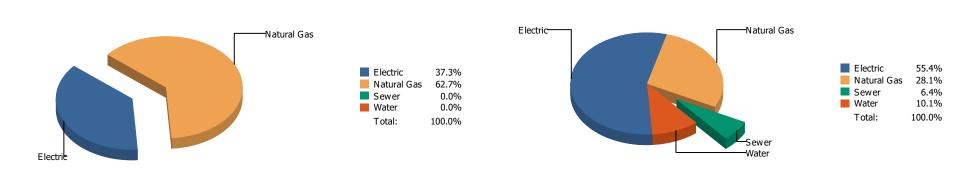
1/20/2023 3:49:30PM Page 87 of 105



Commodity	Common Use	Energy Use	Energy Use / Area	Total Cost	Cost / Unit	Cost / Area
Place: [SUNSET-HIGH_1]	TECHNOLOGY SERVICES [B	UILDING]				
Area: 33,263 SqFt						
Billing Period: Dec 2022						
ELECTRIC	22,200.00 kWh	75,746 KBtu	2.277 KBtu/SqFt	\$3,068.68	\$0.138 /kWh	\$0.092 /SqFt
NATURALGAS	805.00 CCF	82,915 KBtu	2.493 KBtu/SqFt	\$1,113.53	\$1.383 /CCF	\$0.033 /SqFt
SEWER	34.00 CCF			\$206.58	\$6.076 /CCF	\$0.006 /SqFt
WATER	30.00 CCF			\$209.74	\$6.991 /CCF	\$0.006 /SqFt
Totals:		158,661 KBtu	4.770 KBtu/SqFt	\$4,598.53		

1/20/2023 3:49:30PM Page 88 of 105

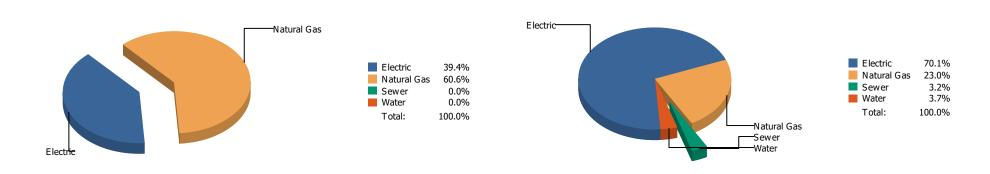




Commodity	Common Use	Energy Use	Energy Use / Area	Total Cost	Cost / Unit	Cost / Area
Place: [TIPPENELEMENTARY] TIPPIN ELEMENTARY	168 [BUILDING]				
Area: 88,360 SqFt						
Billing Period: Dec 2022						
ELECTRIC	56,880.00 kWh	194,075 KBtu	2.196 KBtu/SqFt	\$7,370.92	\$0.130 /kWh	\$0.083 /SqFt
NATURALGAS	3,173.00 CCF	326,819 KBtu	3.699 KBtu/SqFt	\$3,738.97	\$1.178 /CCF	\$0.042 /SqFt
SEWER	234.00 CCF			\$852.14	\$3.642 /CCF	\$0.010 /SqFt
WATER	271.00 CCF			\$1,345.19	\$4.964 /CCF	\$0.015 /SqFt
Totals:		520,894 KBtu	5.895 KBtu/SqFt	\$13,307.22		

1/20/2023 3:49:30PM Page 89 of 105

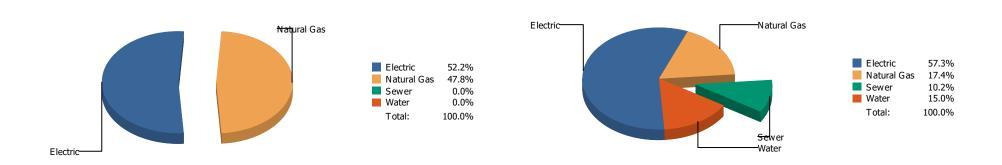




Commodity	Common Use	Energy Use	Energy Use / Area	Total Cost	Cost / Unit	Cost / Area
Place: [TOMLEA_2] TOM LE	A 178 [BUILDING]					
Area: 88,828 SqFt						
Billing Period: Dec 2022						
ELECTRIC	55,920.00 kWh	190,799 KBtu	2.148 KBtu/SqFt	\$10,344.58	\$0.185 /kWh	\$0.116 /SqFt
NATURALGAS	2,853.00 CCF	293,859 KBtu	3.308 KBtu/SqFt	\$3,395.23	\$1.190 /CCF	\$0.038 /SqFt
SEWER	84.00 CCF			\$478.64	\$5.698 /CCF	\$0.005 /SqFt
WATER	82.00 CCF			\$544.60	\$6.641 /CCF	\$0.006 /SqFt
Totals:		484,658 KBtu	5.456 KBtu/SqFt	\$14,763.05		

1/20/2023 3:49:30PM Page 90 of 105

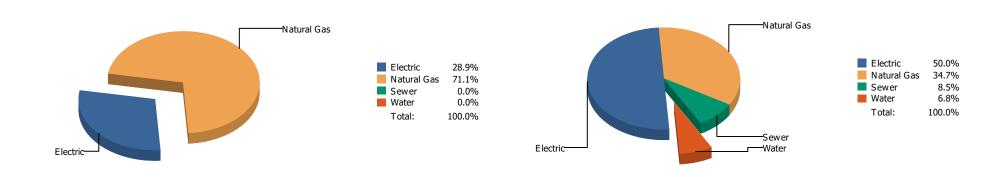




Commodity	Common Use	Energy Use	Energy Use / Area	Total Cost	Cost / Unit	Cost / Area
Place: [TORRES] TORRES	158 [BUILDING]					
Area: 59,142 SqFt						
Billing Period: Dec 2022						
ELECTRIC	37,120.00 kWh	126,653 KBtu	2.142 KBtu/SqFt	\$5,076.80	\$0.137 /kWh	\$0.086 /SqFt
NATURALGAS	1,128.00 CCF	116,184 KBtu	1.964 KBtu/SqFt	\$1,541.87	\$1.367 /CCF	\$0.026 /SqFt
SEWER	31.00 CCF			\$907.31	\$29.268 /CCF	\$0.015 /SqFt
WATER	103.00 CCF			\$1,330.50	\$12.917 /CCF	\$0.022 /SqFt
Totals:		242,837 KBtu	4.106 KBtu/SqFt	\$8,856.48		

1/20/2023 3:49:30PM Page 91 of 105

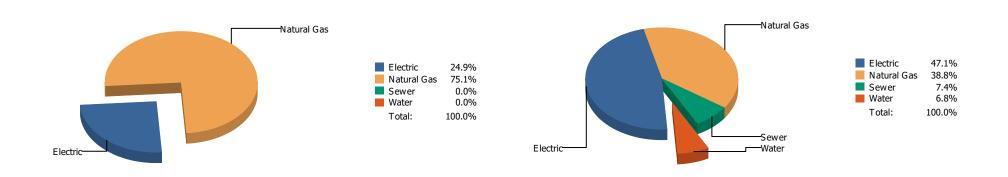




Commodity	Common Use	Energy Use	Energy Use / Area	Total Cost	Cost / Unit	Cost / Area
Place: [TRAVIS] TRAVIS	143 [BUILDING]					
Area: 78,925 SqFt						
Billing Period: Dec 2022						
ELECTRIC	13,323.00 kWh	45,458 KBtu	0.576 KBtu/SqFt	\$2,056.85	\$0.154 /kWh	\$0.026 /SqFt
NATURALGAS	1,088.00 CCF	112,064 KBtu	1.420 KBtu/SqFt	\$1,428.11	\$1.313 /CCF	\$0.018 /SqFt
SEWER	52.00 CCF			\$348.29	\$6.698 /CCF	\$0.004 /SqFt
WATER	54.00 CCF			\$280.45	\$5.194 /CCF	\$0.003 /SqFt
Totals:		157,522 KBtu	1.996 KBtu/SqFt	\$4,113.70		

1/20/2023 3:49:30PM Page 92 of 105

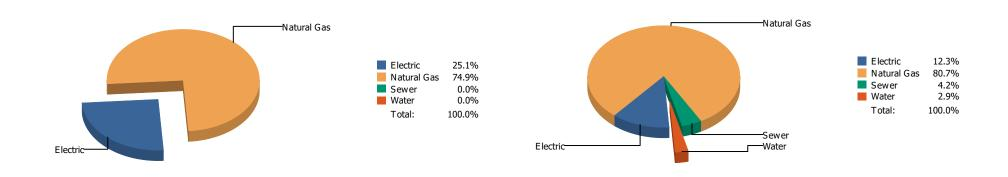




Commodity	Common Use	Energy Use	Energy Use / Area	Total Cost	Cost / Unit	Cost / Area
Place: [VILAS] VILAS	144 [BUILDING]					
Area: 66,992 SqFt						
Billing Period: Dec 2022						
ELECTRIC	25,663.00 kWh	87,562 KBtu	1.307 KBtu/SqFt	\$4,252.87	\$0.166 /kWh	\$0.063 /SqFt
NATURALGAS	2,569.00 CCF	264,607 KBtu	3.950 KBtu/SqFt	\$3,504.59	\$1.364 /CCF	\$0.052 /SqFt
SEWER	71.00 CCF			\$664.47	\$9.359 /CCF	\$0.010 /SqFt
WATER	72.00 CCF			\$610.04	\$8.473 /CCF	\$0.009 /SqFt
Totals:		352,169 KBtu	5.257 KBtu/SqFt	\$9,031.97		

1/20/2023 3:49:30PM Page 93 of 105

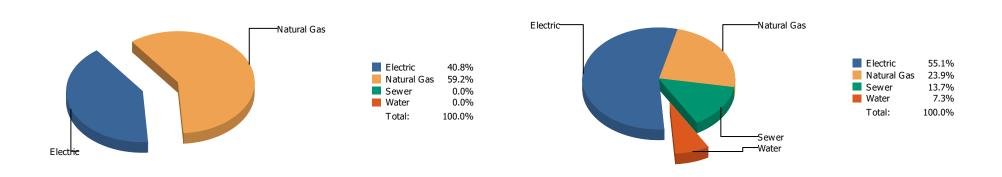




Commodity	Common Use	Energy Use	Energy Use / Area	Total Cost	Cost / Unit	Cost / Area
Place: [WAINWRIG] WAI	NWRIGHT 145 [BU	JILDING]				
Area: 38,227 SqFt						
Billing Period: Dec 2022						
ELECTRIC	6,562.00 kWh	22,390 KBtu	0.586 KBtu/SqFt	\$762.89	\$0.116 /kWh	\$0.020 /SqFt
NATURALGAS	648.00 CCF	66,744 KBtu	1.746 KBtu/SqFt	\$5,013.14	\$7.736 /CCF	\$0.131 /SqFt
SEWER	6.00 CCF			\$258.78	\$43.130 /CCF	\$0.007 /SqFt
WATER	8.00 CCF			\$180.08	\$22.510 /CCF	\$0.005 /SqFt
Totals:		89,134 KBtu	2.332 KBtu/SqFt	\$6,214.89		

1/20/2023 3:49:30PM Page 94 of 105






Commodity	Common Use	Energy Use	Energy Use / Area	Total Cost	Cost / Unit	Cost / Area
Place: [WALLY-HARTLEY-PK	-8] WALLY HARTLEY PK-8 042	[BUILDING]				
Area: 131,497 SqFt						
Billing Period: Dec 2022						
ELECTRIC	74,094.00 kWh	252,809 KBtu	1.923 KBtu/SqFt	\$9,967.02	\$0.135 /kWh	\$0.076 /SqFt
NATURALGAS	3,565.00 CCF	367,195 KBtu	2.792 KBtu/SqFt	\$4,314.43	\$1.210 /CCF	\$0.033 /SqFt
SEWER	719.00 CCF			\$2,474.85	\$3.442 /CCF	\$0.019 /SqFt
WATER	226.00 CCF			\$1,326.01	\$5.867 /CCF	\$0.010 /SqFt
Totals:		620,004 KBtu	4.715 KBtu/SqFt	\$18,082.31		

1/20/2023 3:49:30PM Page 95 of 105

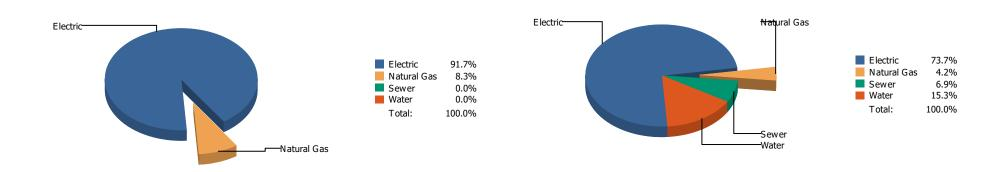




Commodity	Common Use	Energy Use	Energy Use / Area	Total Cost	Cost / Unit	Cost / Area
	WESTSIDE TRANSPORTATION	951 [BUILDING]				
Area: 4,040 SqFt						
Billing Period: Dec 202	22					
ELECTRIC	2,316.00 kWh	7,902 KBtu	1.956 KBtu/SqFt	\$349.41	\$0.151 /kWh	\$0.086 /SqFt
Totals:		7,902 KBtu	1.956 KBtu/SqFt	\$349.41		

1/20/2023 3:49:30PM Page 96 of 105

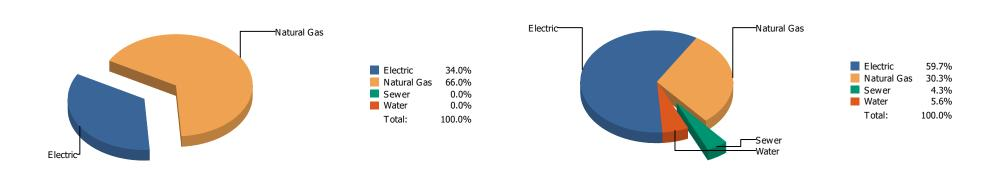




Commodity	Common Use	Energy Use	Energy Use / Area	Total Cost	Cost / Unit	Cost / Area
Place: [W-HILLS] WESTERN	HILLS 146 [BU	JILDING]				
Area: 77,753 SqFt						
Billing Period: Dec 2022						
ELECTRIC	30,000.00 kWh	102,360 KBtu	1.316 KBtu/SqFt	\$5,537.05	\$0.185 /kWh	\$0.071 /SqFt
NATURALGAS	90.00 CCF	9,270 KBtu	0.119 KBtu/SqFt	\$312.21	\$3.469 /CCF	\$0.004 /SqFt
SEWER	41.00 CCF			\$517.15	\$12.613 /CCF	\$0.007 /SqFt
WATER	290.00 CCF			\$1,146.07	\$3.952 /CCF	\$0.015 /SqFt
Totals:		111,630 KBtu	1.436 KBtu/SqFt	\$7,512.48		

1/20/2023 3:49:30PM Page 97 of 105

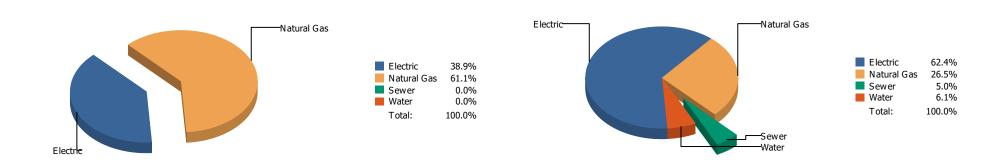




Commodity	Common Use	Energy Use	Energy Use / Area	Total Cost	Cost / Unit	Cost / Area
Place: [WHITAKER] WHITA	KER 153 [BUI	LDING]				
Area: 89,458 SqFt						
Billing Period: Dec 2022						
ELECTRIC	43,200.00 kWh	147,398 KBtu	1.648 KBtu/SqFt	\$6,509.42	\$0.151 /kWh	\$0.073 /SqFt
NATURALGAS	2,772.00 CCF	285,516 KBtu	3.192 KBtu/SqFt	\$3,305.11	\$1.192 /CCF	\$0.037 /SqFt
SEWER	33.00 CCF			\$473.57	\$14.351 /CCF	\$0.005 /SqFt
WATER	31.00 CCF			\$609.70	\$19.668 /CCF	\$0.007 /SqFt
Totals:		432,914 KBtu	4.839 KBtu/SqFt	\$10,897.80		

1/20/2023 3:49:30PM Page 98 of 105

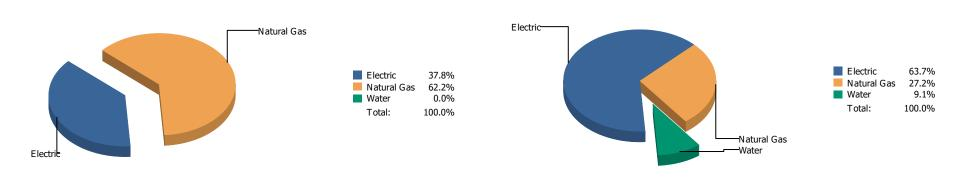




Commodity	Common Use	Energy Use	Energy Use / Area	Total Cost	Cost / Unit	Cost / Area
Place: [WHITE] ZACH WHIT	TE ELEMENTARY NEW-1997	[BUILDING]				
Area: 92,458 SqFt						
Billing Period: Dec 2022						
ELECTRIC	32,400.00 kWh	110,549 KBtu	1.196 KBtu/SqFt	\$5,426.09	\$0.167 /kWh	\$0.059 /SqFt
NATURALGAS	1,689.00 CCF	173,967 KBtu	1.882 KBtu/SqFt	\$2,307.70	\$1.366 /CCF	\$0.025 /SqFt
SEWER	77.00 CCF			\$435.57	\$5.657 /CCF	\$0.005 /SqFt
WATER	77.00 CCF			\$531.69	\$6.905 /CCF	\$0.006 /SqFt
Totals:		284,516 KBtu	3.077 KBtu/SqFt	\$8,701.05		

1/20/2023 3:49:30PM Page 99 of 105

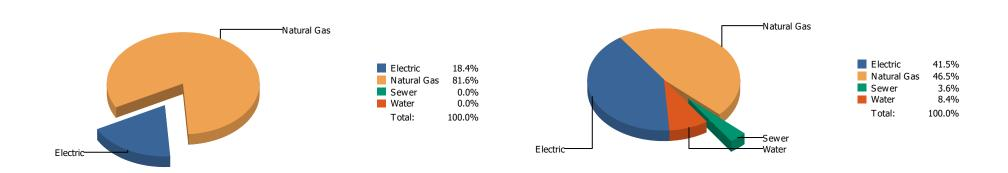




Commodity	Common Use	Energy Use	Energy Use / Area	Total Cost	Cost / Unit	Cost / Area
Place: [WIGGS] WIGGS	052 [BUILDING]					
Area: 110,689 SqFt						
Billing Period: Dec 2022						
ELECTRIC	31,680.00 kWh	108,092 KBtu	0.977 KBtu/SqFt	\$4,996.33	\$0.158 /kWh	\$0.045 /SqFt
NATURALGAS	1,724.00 CCF	177,572 KBtu	1.604 KBtu/SqFt	\$2,132.75	\$1.237 /CCF	\$0.019 /SqFt
WATER	95.00 CCF			\$716.31	\$7.540 /CCF	\$0.006 /SqFt
Totals:		285,664 KBtu	2.581 KBtu/SqFt	\$7,845.39		

1/20/2023 3:49:30PM Page 100 of 105






Commodity	Common Use	Energy Use	Energy Use / Area	Total Cost	Cost / Unit	Cost / Area
Place: [YOUNG/WOMENS/AG	CADEMY/1] YOUNG WOME	NS ACADEMY [BUILDING]				
Area: 133,779 SqFt						
Billing Period: Dec 2022						
ELECTRIC	52,500.00 kWh	179,130 KBtu	1.339 KBtu/SqFt	\$7,841.05	\$0.149 /kWh	\$0.059 /SqFt
NATURALGAS	7,726.00 CCF	795,778 KBtu	5.948 KBtu/SqFt	\$8,787.46	\$1.137 /CCF	\$0.066 /SqFt
SEWER	106.00 CCF			\$679.00	\$6.406 /CCF	\$0.005 /SqFt
WATER	324.00 CCF			\$1,582.86	\$4.885 /CCF	\$0.012 /SqFt
Totals:		974,908 KBtu	7.287 KBtu/SqFt	\$18,890.37		

1/20/2023 3:49:30PM Page 101 of 105

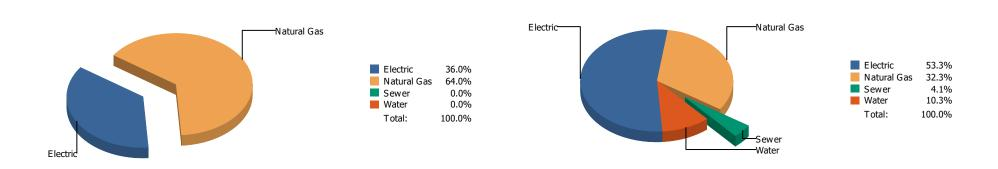




Commodity	Common Use	Energy Use	Energy Use / Area	Total Cost	Cost / Unit	Cost / Area
Place: [ZANEGREYWAREHOU	JSE] ZANE GREY WAREHOUSE	[BUILDING]				
Area: 0 SqFt						
Billing Period: Dec 2022						
ELECTRIC	1,853.00 kWh	6,322 KBtu		\$388.15	\$0.209 /kWh	
NATURALGAS	0.00 CCF	0 KBtu		\$210.50	\$0.000 /CCF	
Totals:		6,322 KBtu		\$598.65		

1/20/2023 3:49:30PM Page 102 of 105





Commodity	Common Use	Energy Use	Energy Use / Area	Total Cost	Cost / Unit	Cost / Area
DI FERMALAT MANALA	440 [BUT DTNG]					
Place: [ZAVALA] ZAVALA	148 [BUILDING]					
Area: 53,356 SqFt						
Billing Period: Dec 2022						
ELECTRIC	20,345.00 kWh	69,417 KBtu	1.301 KBtu/SqFt	\$2,665.97	\$0.131 /kWh	\$0.050 /SqFt
NATURALGAS	1,200.00 CCF	123,600 KBtu	2.317 KBtu/SqFt	\$1,614.09	\$1.345 /CCF	\$0.030 /SqFt
SEWER	34.00 CCF			\$206.58	\$6.076 /CCF	\$0.004 /SqFt
WATER	73.00 CCF			\$515.98	\$7.068 /CCF	\$0.010 /SqFt
Totals:		193,017 KBtu	3.618 KBtu/SqFt	\$5,002.62		

1/20/2023 3:49:30PM Page 103 of 105

Requested by: eagarci2

Client version: Report version: 9

Filters: Meters in Building Name: Not one of ZACH WHITE MODULAR SCHOOL 147|START SCHOOL EARLY 1 DAY VALUE|STADIUM RATE CHANGES|SKY PARK IB1|S

KY PARK I 200¦SKY PARK¦ROOSEVELT 137¦REMCON COTTAGES¦PARKDALE COTTAGES 957¦NORTHEAST BOOK DEPOSITORY 814¦NEW

COMPUTERS SINCE JUNE 1990¦Lighting¦HERCULES COTTAGES 141A¦CANYON HILLS PORTABLES¦Butterfield Trail Warehouse¦BRANON COTTAGES 955

|BLUE FLAME BLDG.|BARCELONA COTTAGES|ALL REFUNDS AND REBATES; ; Bill is Void Equals 0; Account is Active Equals 1; Bill is from External Vendor Equals 1; ;

Billing Period Equals Dec 2022

Record count: 0

1/20/2023 3:49:30PM Page 105 of 105