


Commodity	Common Use	Energy Use	Energy Use / Area	Total Cost	Cost / Unit	Cost / Area
Place Summary Report						
Area: 10,184,015 SqFt						
Billing Period: Nov 2022						
ELECTRIC	4,227,125.00 kWh	14,422,951 KBtu	1.347 KBtu/SqFt	\$655,005.26	\$0.155 /kWh	\$0.062 /SqFt
NATURALGAS	97,584.00 CCF	10,051,152 KBtu	0.967 KBtu/SqFt	\$126,684.96	\$1.298 /CCF	\$0.012 /SqFt
SEWER	13,152.00 CCF			\$67,892.85	\$5.162 /CCF	\$0.006 /SqFt
WATER	27,519.00 CCF			\$148,814.99	\$5.408 /CCF	\$0.014 /SqFt
Totals:		24,474,103 KBtu	2.315 KBtu/SqFt	\$998,398.06		

<sup>\*</sup> Please note per area calculations only include buildings with a floor area greater than 0.

1/5/2023 11:34:00AM Page 104 of 105

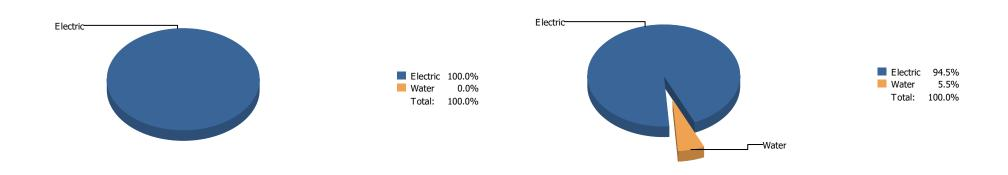




Commodity	Common Use	Energy Use	Energy Use / Area	<b>Total Cost</b>	Cost / Unit	Cost / Area
Place: [ALAMO] ALAMO	101 [BUILDING]					
Area: 58,978 SqFt						
Billing Period: Nov 2022						
ELECTRIC	3,200.00 kWh	10,918 KBtu	0.185 KBtu/SqFt	\$421.92	\$0.132 /kWh	\$0.007 /SqFt
Totals:		10,918 KBtu	0.185 KBtu/SqFt	\$421.92		

1/5/2023 11:34:00AM Page 1 of 105

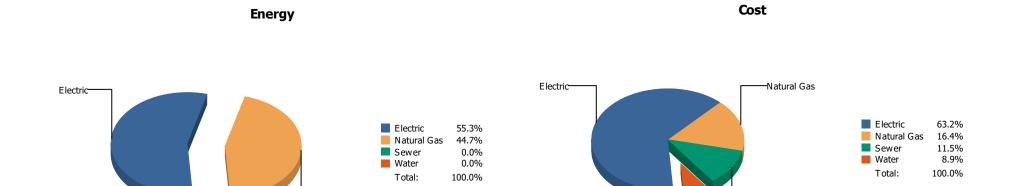




Commodity	Common Use	Energy Use	Energy Use / Area	Total Cost	Cost / Unit	Cost / Area
Place: [ALTA] ALTA VISTA	102 [BUILDING]					
Area: 68,463 SqFt						
Billing Period: Nov 2022						
ELECTRIC	4,350.00 kWh	14,842 KBtu	0.217 KBtu/SqFt	\$494.36	\$0.114 /kWh	\$0.007 /SqFt
WATER	0.00 CCF			\$28.61	\$0.000 /CCF	\$0.000 /SqFt
Totals:		14,842 KBtu	0.217 KBtu/SqFt	\$522.97		

1/5/2023 11:34:00AM Page 2 of 105

-Sewer -Water

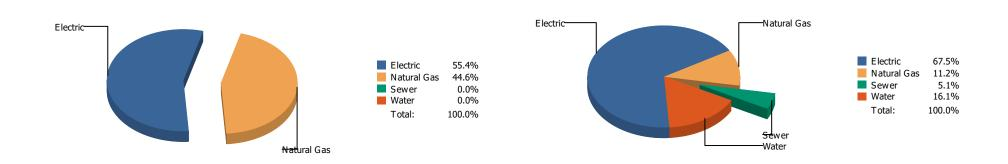


Natural Gas

Commodity	Common Use	Energy Use	Energy Use / Area	Total Cost	Cost / Unit	Cost / Area
Place: [ANDRESS] ANDRESS	6 001 [BUILDING]					
Area: 266,968 SqFt						
Billing Period: Nov 2022						
ELECTRIC	108,847.00 kWh	371,386 KBtu	1.391 KBtu/SqFt	\$18,839.57	\$0.173 /kWh	\$0.070 /SqFt
NATURALGAS	2,913.00 CCF	300,039 KBtu	1.124 KBtu/SqFt	\$4,900.24	\$1.682 /CCF	\$0.018 /SqFt
SEWER	933.00 CCF			\$3,422.77	\$3.669 /CCF	\$0.013 /SqFt
WATER	590.00 CCF			\$2,658.90	\$4.507 /CCF	\$0.010 /SqFt
Totals:		671,425 KBtu	2.515 KBtu/SqFt	\$29,821.48		

1/5/2023 11:34:00AM Page 3 of 105

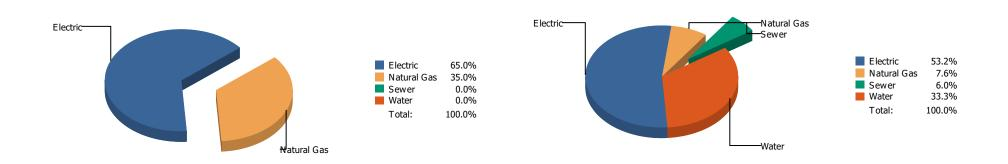




Commodity	Common Use	Energy Use	Energy Use / Area	Total Cost	Cost / Unit	Cost / Area
Place: [AOY] AOY	103 [BUILDING]					
Area: 105,486 SqFt						
Billing Period: Nov 2022						
ELECTRIC	38,599.00 kWh	131,700 KBtu	1.249 KBtu/SqFt	\$8,061.13	\$0.209 /kWh	\$0.076 /SqFt
NATURALGAS	1,031.00 CCF	106,193 KBtu	1.007 KBtu/SqFt	\$1,342.40	\$1.302 /CCF	\$0.013 /SqFt
SEWER	39.00 CCF			\$609.06	\$15.617 /CCF	\$0.006 /SqFt
WATER	223.00 CCF			\$1,927.33	\$8.643 /CCF	\$0.018 /SqFt
Totals:		237,893 KBtu	2.255 KBtu/SqFt	\$11,939.92		

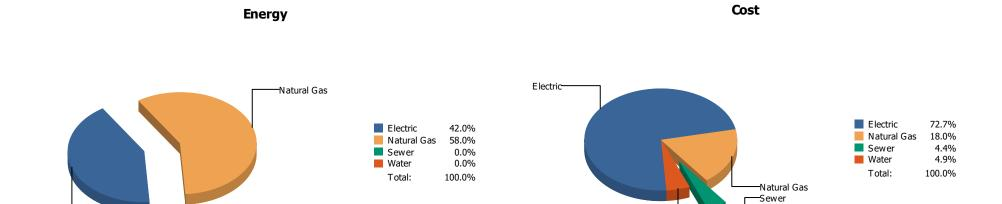
1/5/2023 11:34:00AM Page 4 of 105





Commodity	Common Use	Energy Use	Energy Use / Area	Total Cost	Cost / Unit	Cost / Area
Place: [AUSTIN] AUSTIN	002 [BUILDING]					
Area: 269,216 SqFt						
Billing Period: Nov 2022						
ELECTRIC	124,357.00 kWh	424,306 KBtu	1.576 KBtu/SqFt	\$18,359.90	\$0.148 /kWh	\$0.068 /SqFt
NATURALGAS	2,216.00 CCF	228,248 KBtu	0.848 KBtu/SqFt	\$2,613.48	\$1.179 /CCF	\$0.010 /SqFt
SEWER	348.00 CCF			\$2,062.40	\$5.926 /CCF	\$0.008 /SqFt
WATER	1,632.00 CCF			\$11,503.72	\$7.049 /CCF	\$0.042 /SqFt
Totals:		652,554 KBtu	2.424 KBtu/SqFt	\$34,539.50		

1/5/2023 11:34:00AM Page 5 of 105

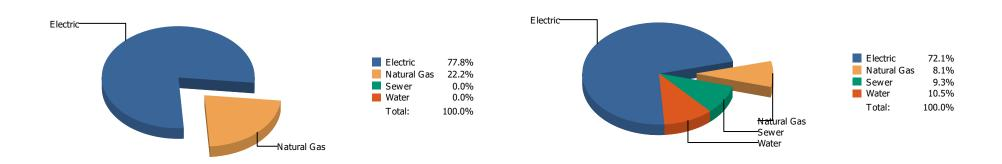


Electric

Commodity	Common Use	Energy Use	Energy Use / Area	Total Cost	Cost / Unit	Cost / Area
Place: [BARRONELEMENTAR	Y] BARRON ELEMENTARY 16	5 [BUILDING]				
Area: 87,818 SqFt						
Billing Period: Nov 2022						
ELECTRIC	51,734.00 kWh	176,516 KBtu	2.010 KBtu/SqFt	\$9,304.57	\$0.180 /kWh	\$0.106 /SqFt
NATURALGAS	2,367.00 CCF	243,801 KBtu	2.776 KBtu/SqFt	\$2,297.62	\$0.971 /CCF	\$0.026 /SqFt
SEWER	39.00 CCF			\$557.70	\$14.300 /CCF	\$0.006 /SqFt
WATER	29.00 CCF			\$630.45	\$21.740 /CCF	\$0.007 /SqFt
Totals:		420,317 KBtu	4.786 KBtu/SqFt	\$12,790.34		

1/5/2023 11:34:00AM Page 6 of 105






Commodity	Common Use	Energy Use	Energy Use / Area	Total Cost	Cost / Unit	Cost / Area
Place: [BASSETT] BASSETT	049 [BUILDING]					
Area: 174,250 SqFt						
Billing Period: Nov 2022						
ELECTRIC	83,100.00 kWh	283,537 KBtu	1.627 KBtu/SqFt	\$11,898.27	\$0.143 /kWh	\$0.068 /SqFt
NATURALGAS	786.00 CCF	80,958 KBtu	0.465 KBtu/SqFt	\$1,331.53	\$1.694 /CCF	\$0.008 /SqFt
SEWER	508.00 CCF			\$1,534.40	\$3.020 /CCF	\$0.009 /SqFt
WATER	442.00 CCF			\$1,736.17	\$3.928 /CCF	\$0.010 /SqFt
Totals:		364,495 KBtu	2.092 KBtu/SqFt	\$16,500.37		

1/5/2023 11:34:00AM Page 7 of 105






Commodity	Common Use	Energy Use	Energy Use / Area	Total Cost	Cost / Unit	Cost / Area
Place: [BEALL] BEALL	104 [BUILDING]					
Area: 74,454 SqFt						
Billing Period: Nov 2022						
ELECTRIC	957.00 kWh	3,265 KBtu	0.044 KBtu/SqFt	\$166.81	\$0.174 /kWh	\$0.002 /SqFt
Totals:		3,265 KBtu	0.044 KBtu/SqFt	\$166.81		

1/5/2023 11:34:00AM Page 8 of 105

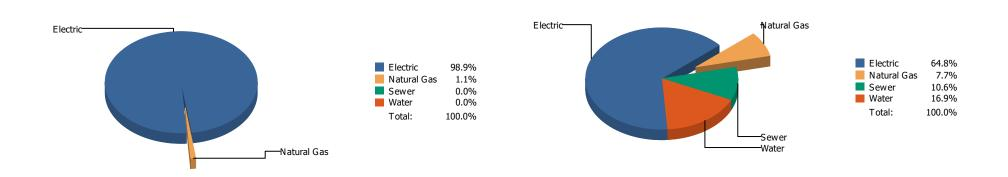




Commodity	Common Use	Energy Use	Energy Use / Area	Total Cost	Cost / Unit	Cost / Area
Place: [BLISS] BLISS	105 [BUILDING]					
Area: 78,820 SqFt						
Billing Period: Nov 2022						
ELECTRIC	22,123.00 kWh	75,484 KBtu	0.958 KBtu/SqFt	\$3,448.61	\$0.156 /kWh	\$0.044 /SqFt
SEWER	94.00 CCF			\$503.54	\$5.357 /CCF	\$0.006 /SqFt
WATER	257.00 CCF			\$1,286.27	\$5.005 /CCF	\$0.016 /SqFt
Totals:		75,484 KBtu	0.958 KBtu/SqFt	\$5,238.42		

1/5/2023 11:34:00AM Page 9 of 105






Commodity	Common Use	Energy Use	Energy Use / Area	Total Cost	Cost / Unit	Cost / Area
Place: [BOBBY_JOE_HILL]	BOBBY JOE HILL 059	[BUILDING]				
Area: 0 SqFt						
Billing Period: Nov 2022						
ELECTRIC	44,112.00 kWh	150,510 KBtu		\$6,001.88	\$0.136 /kWh	
NATURALGAS	17.00 CCF	1,751 KBtu		\$715.15	\$42.068 /CCF	
SEWER	118.00 CCF			\$978.36	\$8.291 /CCF	
WATER	284.00 CCF			\$1,567.79	\$5.520 /CCF	
Totals:		152,261 KBtu		\$9,263.18		

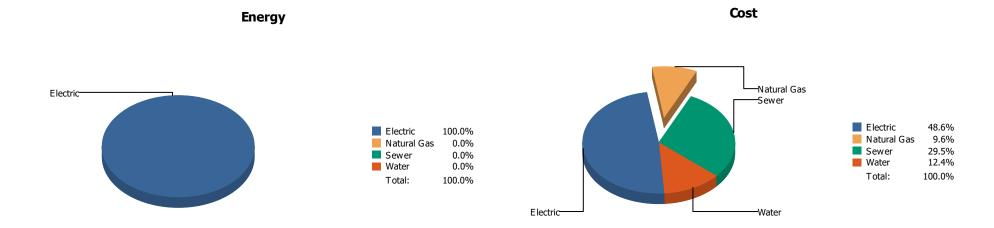
1/5/2023 11:34:00AM Page 10 of 105





Commodity	Common Use	Energy Use	Energy Use / Area	Total Cost	Cost / Unit	Cost / Area
Place: [BOND_2] BOND	160 [BUILDING]					
Area: 89,988 SqFt						
Billing Period: Nov 2022						
ELECTRIC	2,660.00 kWh	9,076 KBtu	0.101 KBtu/SqFt	\$420.40	\$0.158 /kWh	\$0.005 /SqFt
SEWER	98.00 CCF			\$635.42	\$6.484 /CCF	\$0.007 /SqFt
WATER	58.00 CCF			\$378.66	\$6.529 /CCF	\$0.004 /SqFt
Totals:		9,076 KBtu	0.101 KBtu/SqFt	\$1,434.48		

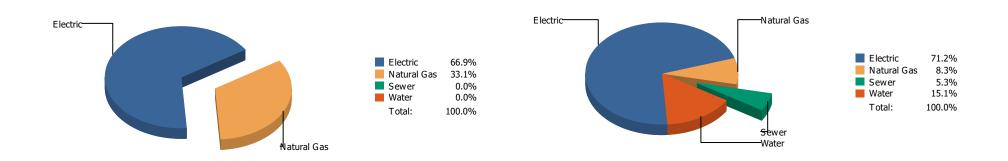
1/5/2023 11:34:00AM Page 11 of 105



Commodity	Common Use	Energy Use	Energy Use / Area	Total Cost	Cost / Unit	Cost / Area
Place: [BONHAM] BONHAM	106 [BUILDING]					
Area: 53,522 SqFt						
Billing Period: Nov 2022						
ELECTRIC	6,760.00 kWh	23,065 KBtu	0.431 KBtu/SqFt	\$1,067.14	\$0.158 /kWh	\$0.020 /SqFt
NATURALGAS	0.00 CCF	0 KBtu	0.000 KBtu/SqFt	\$210.50	\$0.000 /CCF	\$0.004 /SqFt
SEWER	172.00 CCF			\$647.09	\$3.762 /CCF	\$0.012 /SqFt
WATER	45.00 CCF			\$272.30	\$6.051 /CCF	\$0.005 /SqFt
Totals:		23,065 KBtu	0.431 KBtu/SqFt	\$2,197.03		

1/5/2023 11:34:00AM Page 12 of 105

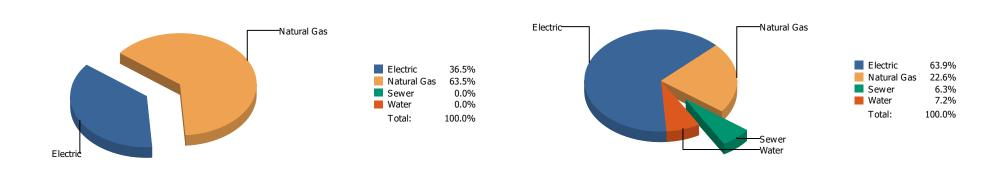




Commodity	Common Use	Energy Use	Energy Use / Area	Total Cost	Cost / Unit	Cost / Area
Place: [BOWIE] BOWIE	003 [BUILDING]					
Area: 282,931 SqFt						
Billing Period: Nov 2022						
ELECTRIC	160,221.00 kWh	546,674 KBtu	1.932 KBtu/SqFt	\$23,472.33	\$0.147 /kWh	\$0.083 /SqFt
NATURALGAS	2,626.00 CCF	270,478 KBtu	0.956 KBtu/SqFt	\$2,751.37	\$1.048 /CCF	\$0.010 /SqFt
SEWER	377.00 CCF			\$1,745.19	\$4.629 /CCF	\$0.006 /SqFt
WATER	1,455.00 CCF			\$4,987.85	\$3.428 /CCF	\$0.017 /SqFt
Totals:		817,152 KBtu	2.888 KBtu/SqFt	\$32,956.74		

1/5/2023 11:34:00AM Page 13 of 105

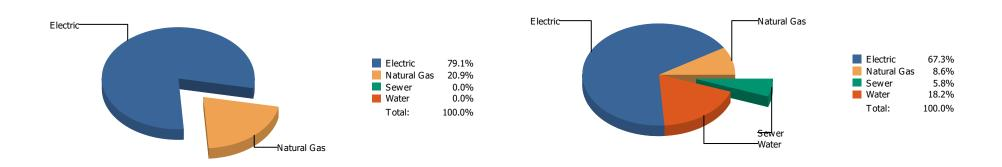




Commodity	Common Use	Energy Use	Energy Use / Area	Total Cost	Cost / Unit	Cost / Area
Place: [BROWN] BROWN M	IDDLE SCHOOL 056 [BUILDING	1				
Area: 173,263 SqFt						
Billing Period: Nov 2022						
ELECTRIC	69,600.00 kWh	237,475 KBtu	1.371 KBtu/SqFt	\$10,631.62	\$0.153 /kWh	\$0.061 /SqFt
NATURALGAS	4,003.00 CCF	412,309 KBtu	2.380 KBtu/SqFt	\$3,756.99	\$0.939 /CCF	\$0.022 /SqFt
SEWER	254.00 CCF			\$1,047.52	\$4.124 /CCF	\$0.006 /SqFt
WATER	280.00 CCF			\$1,205.40	\$4.305 /CCF	\$0.007 /SqFt
Totals:		649,784 KBtu	3.750 KBtu/SqFt	\$16,641.53		

1/5/2023 11:34:00AM Page 14 of 105






Commodity	Common Use	Energy Use	Energy Use / Area	Total Cost	Cost / Unit	Cost / Area
Place: [BURGES] BURGES	004 [BUILDING]					
Area: 241,219 SqFt						
Billing Period: Nov 2022						
ELECTRIC	117,785.00 kWh	401,882 KBtu	1.666 KBtu/SqFt	\$17,102.58	\$0.145 /kWh	\$0.070 /SqFt
NATURALGAS	1,031.00 CCF	106,193 KBtu	0.440 KBtu/SqFt	\$2,195.86	\$2.130 /CCF	\$0.009 /SqFt
SEWER	187.00 CCF			\$1,474.87	\$7.887 /CCF	\$0.006 /SqFt
WATER	614.00 CCF			\$4,626.35	\$7.535 /CCF	\$0.019 /SqFt
Totals:		508,075 KBtu	2.106 KBtu/SqFt	\$25,399.66		

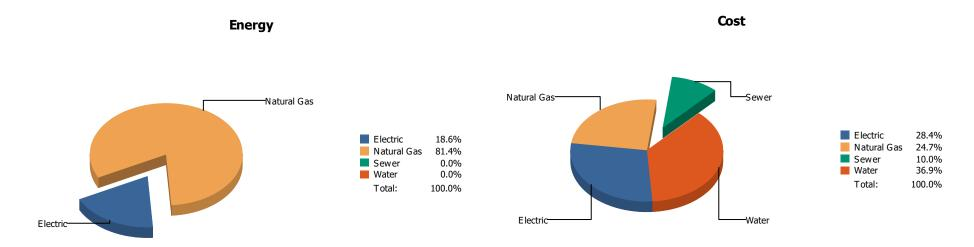
1/5/2023 11:34:00AM Page 15 of 105





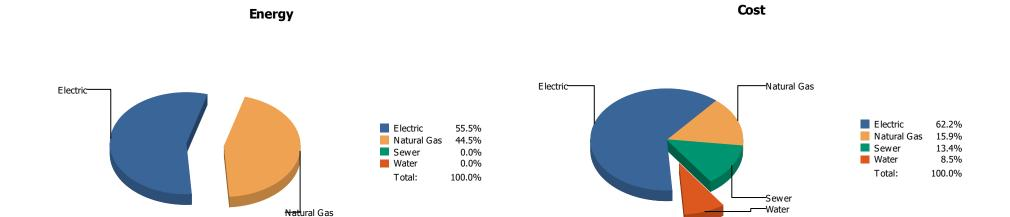
Commodity	Common Use	Energy Use	Energy Use / Area	Total Cost	Cost / Unit	Cost / Area
Place: [BURLESON] BURLES	ON 107 [BUILDING	]				
Area: 73,772 SqFt						
Billing Period: Nov 2022						
ELECTRIC	2,723.00 kWh	9,291 KBtu	0.126 KBtu/SqFt	\$406.01	\$0.149 /kWh	\$0.005 /SqFt
Totals:		9,291 KBtu	0.126 KBtu/SqFt	\$406.01		

1/5/2023 11:34:00AM Page 16 of 105



Commodity	Common Use	Energy Use	Energy Use / Area	Total Cost	Cost / Unit	Cost / Area
Place: [BURNET] BURNET	108 [BUILDING]					
Area: 50,520 SqFt						
Billing Period: Nov 2022						
ELECTRIC	5,721.00 kWh	19,520 KBtu	0.386 KBtu/SqFt	\$1,341.19	\$0.234 /kWh	\$0.026 /SqFt
NATURALGAS	828.00 CCF	85,284 KBtu	1.688 KBtu/SqFt	\$1,165.88	\$1.408 /CCF	\$0.023 /SqFt
SEWER	92.00 CCF			\$472.92	\$5.140 /CCF	\$0.009 /SqFt
WATER	274.00 CCF			\$1,743.06	\$6.362 /CCF	\$0.034 /SqFt
Totals:		104,804 KBtu	2.075 KBtu/SqFt	\$4,723.05		

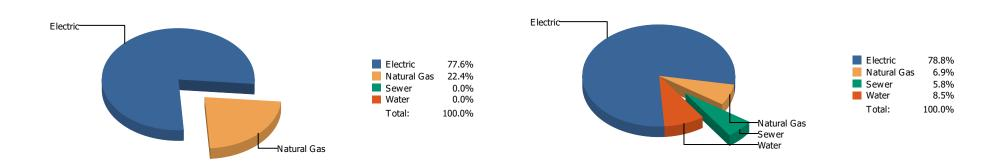
1/5/2023 11:34:00AM Page 17 of 105



Commodity	Common Use	Energy Use	Energy Use / Area	Total Cost	Cost / Unit	Cost / Area
Place: [CANYON-HILLS]	CANYON HILLS	043 [BUILDING]				
Area: 133,149 SqFt						
<b>Billing Period: Nov 2022</b>						
ELECTRIC	36,570.00 kWh	124,777 KBtu	0.937 KBtu/SqFt	\$5,049.20	\$0.138 /kWh	\$0.038 /SqFt
NATURALGAS	972.00 CCF	100,116 KBtu	0.752 KBtu/SqFt	\$1,294.25	\$1.332 /CCF	\$0.010 /SqFt
SEWER	102.00 CCF			\$1,084.10	\$10.628 /CCF	\$0.008 /SqFt
WATER	57.00 CCF			\$691.65	\$12.134 /CCF	\$0.005 /SqFt
Totals:		224,893 KBtu	1.689 KBtu/SqFt	\$8,119.20		


1/5/2023 11:34:00AM Page 18 of 105

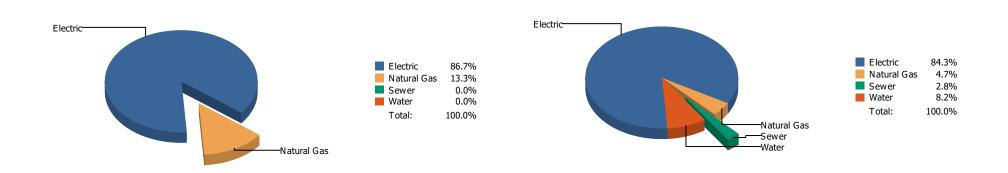




Commodity	Common Use	Energy Use	Energy Use / Area	Total Cost	Cost / Unit	Cost / Area
Place: [CAREER] CAREER A	ND TECHNOLOGY [BUILDING]					
Area: 146,485 SqFt						
Billing Period: Nov 2022						
ELECTRIC	52,093.00 kWh	177,741 KBtu	1.213 KBtu/SqFt	\$7,570.39	\$0.145 /kWh	\$0.052 /SqFt
NATURALGAS	499.00 CCF	51,397 KBtu	0.351 KBtu/SqFt	\$662.19	\$1.327 /CCF	\$0.005 /SqFt
SEWER	76.00 CCF			\$555.61	\$7.311 /CCF	\$0.004 /SqFt
WATER	140.00 CCF			\$820.75	\$5.863 /CCF	\$0.006 /SqFt
Totals:		229,138 KBtu	1.564 KBtu/SqFt	\$9,608.94		

1/5/2023 11:34:00AM Page 19 of 105

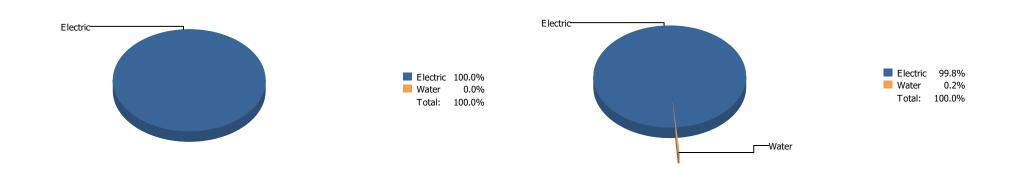




Commodity	Common Use	Energy Use	Energy Use / Area	Total Cost	Cost / Unit	Cost / Area
Place: [CENTRAL_OFFICE_S]	[ANTON] CENTRAL OFFICE STAP	NTON [BUILDING]				
Area: 131,287 SqFt						
Billing Period: Nov 2022						
ELECTRIC	88,613.00 kWh	302,348 KBtu	2.303 KBtu/SqFt	\$14,908.14	\$0.168 /kWh	\$0.113 /SqFt
NATURALGAS	451.00 CCF	46,453 KBtu	0.354 KBtu/SqFt	\$825.61	\$1.831 /CCF	\$0.006 /SqFt
SEWER	32.00 CCF			\$494.74	\$15.461 /CCF	\$0.004 /SqFt
WATER	96.00 CCF			\$1,448.87	\$15.092 /CCF	\$0.011 /SqFt
Totals:		348,801 KBtu	2.657 KBtu/SqFt	\$17,677.36		

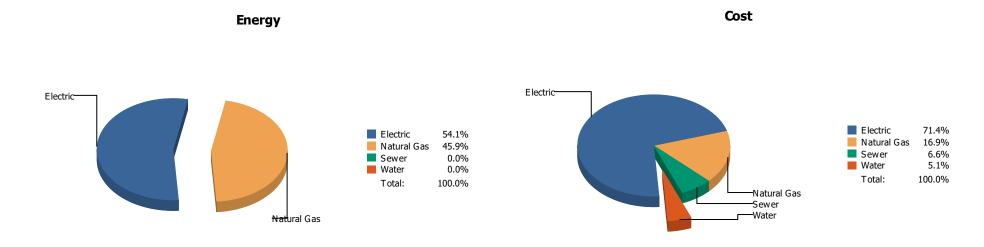
1/5/2023 11:34:00AM Page 20 of 105





Commodity	Common Use	Energy Use	Energy Use / Area	Total Cost	Cost / Unit	Cost / Area
Place: [CHAPIN] CHAPIN	012 [BUILDING]					
Area: 273,727 SqFt						
Billing Period: Nov 2022						
ELECTRIC	271,427.00 kWh	926,109 KBtu	3.383 KBtu/SqFt	\$34,014.72	\$0.125 /kWh	\$0.124 /SqFt
WATER	0.00 CCF			\$79.38	\$0.000 /CCF	\$0.000 /SqFt
Totals:		926,109 KBtu	3.383 KBtu/SqFt	\$34,094.10		

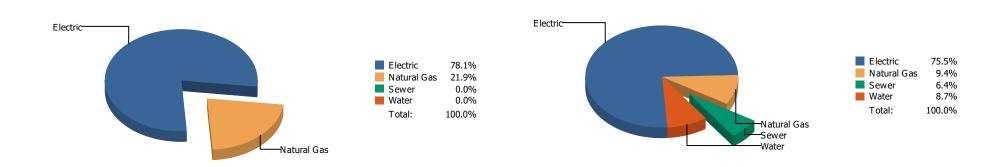
1/5/2023 11:34:00AM Page 21 of 105



Commodity	Common Use	Energy Use	Energy Use / Area	Total Cost	Cost / Unit	Cost / Area
Place: [CHARLES] H.E. CHA	RLES 045 [BUILDING	G]				
Area: 107,867 SqFt						
Billing Period: Nov 2022						
ELECTRIC	44,803.00 kWh	152,868 KBtu	1.417 KBtu/SqFt	\$6,513.02	\$0.145 /kWh	\$0.060 /SqFt
NATURALGAS	1,261.00 CCF	129,883 KBtu	1.204 KBtu/SqFt	\$1,539.05	\$1.221 /CCF	\$0.014 /SqFt
SEWER	77.00 CCF			\$606.79	\$7.880 /CCF	\$0.006 /SqFt
WATER	9.00 CCF			\$468.93	\$52.103 /CCF	\$0.004 /SqFt
Totals:		282,751 KBtu	2.621 KBtu/SqFt	\$9,127.79		

1/5/2023 11:34:00AM Page 22 of 105

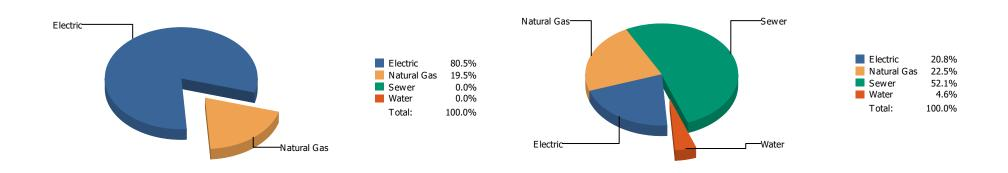




Commodity	Common Use	Energy Use	Energy Use / Area	Total Cost	Cost / Unit	Cost / Area
Place: [CIELO-VISTA] CIEL	O VISTA 151 [BUILD]	ING]				
Area: 66,034 SqFt						
Billing Period: Nov 2022						
ELECTRIC	29,360.00 kWh	100,176 KBtu	1.517 KBtu/SqFt	\$5,394.59	\$0.184 /kWh	\$0.082 /SqFt
NATURALGAS	273.00 CCF	28,119 KBtu	0.426 KBtu/SqFt	\$668.00	\$2.447 /CCF	\$0.010 /SqFt
SEWER	76.00 CCF			\$458.72	\$6.036 /CCF	\$0.007 /SqFt
WATER	68.00 CCF			\$620.18	\$9.120 /CCF	\$0.009 /SqFt
Totals:		128,295 KBtu	1.943 KBtu/SqFt	\$7,141.49		

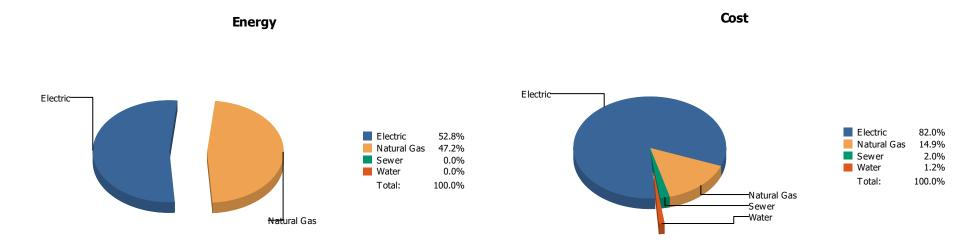
1/5/2023 11:34:00AM Page 23 of 105





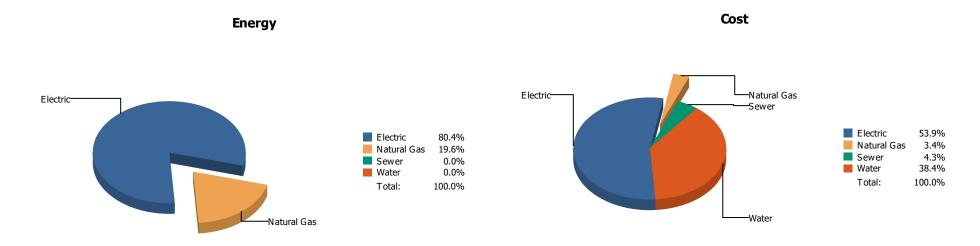
Commodity	Common Use	Energy Use	Energy Use / Area	Total Cost	Cost / Unit	Cost / Area
Place: [CLARDY] CLARDY	109 [BUILDING]					
Area: 70,700 SqFt						
Billing Period: Nov 2022						
ELECTRIC	2,490.00 kWh	8,496 KBtu	0.120 KBtu/SqFt	\$406.44	\$0.163 /kWh	\$0.006 /SqFt
NATURALGAS	20.00 CCF	2,060 KBtu	0.029 KBtu/SqFt	\$439.09	\$21.955 /CCF	\$0.006 /SqFt
SEWER	251.00 CCF			\$1,016.39	\$4.049 /CCF	\$0.014 /SqFt
WATER	2.00 CCF			\$89.09	\$44.545 /CCF	\$0.001 /SqFt
Totals:		10,556 KBtu	0.149 KBtu/SqFt	\$1,951.01		

1/5/2023 11:34:00AM Page 24 of 105



Commodity	Common Use	Energy Use	Energy Use / Area	Total Cost	Cost / Unit	Cost / Area
Place: [CLENDENIN] CLE	NDENIN 149 [BUILI	DING]				
Area: 62,721 SqFt						
Billing Period: Nov 2022						
ELECTRIC	27,139.00 kWh	92,598 KBtu	1.476 KBtu/SqFt	\$5,137.20	\$0.189 /kWh	\$0.082 /SqFt
NATURALGAS	803.00 CCF	82,709 KBtu	1.319 KBtu/SqFt	\$930.52	\$1.159 /CCF	\$0.015 /SqFt
SEWER	1.00 CCF			\$124.41	\$124.410 /CCF	\$0.002 /SqFt
WATER	2.00 CCF			\$72.91	\$36.455 /CCF	\$0.001 /SqFt
Totals:		175,307 KBtu	2.795 KBtu/SqFt	\$6,265.04		

1/5/2023 11:34:00AM Page 25 of 105



Commodity	Common Use	Energy Use	Energy Use / Area	Total Cost	Cost / Unit	Cost / Area
Place: [COACH_ARCHIE_DU	RAN] COACH ARCHIE DURA	N [BUILDING]				
Area: 0 SqFt						
Billing Period: Nov 2022						
ELECTRIC	48,800.00 kWh	166,506 KBtu		\$6,660.47	\$0.136 /kWh	
NATURALGAS	394.00 CCF	40,582 KBtu		\$415.53	\$1.055 /CCF	
SEWER	47.00 CCF			\$532.09	\$11.321 /CCF	
WATER	711.00 CCF			\$4,751.99	\$6.684 /CCF	
Totals:		207,088 KBtu		\$12,360.08		

1/5/2023 11:34:00AM Page 26 of 105

Natural Gas

Sewer

Water

-Water

Total:

17.9%

8.6%

26.1%

100.0%



48.4%

0.0%

0.0%

100.0%

Natural Gas

Sewer

Water

Electric-

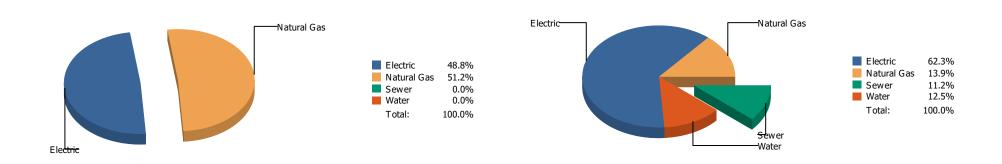
Total:

Commodity	Common Use	Energy Use	Energy Use / Area	Total Cost	Cost / Unit	Cost / Area
Place: [COLDWELL]	COLDWELL 110	[BUILDING]				
Area: 67,310 SqFt						
Billing Period: Nov 202	2					
ELECTRIC	19,324.00 kWh	65,933 KBtu	0.980 KBtu/SqFt	\$2,536.11	\$0.131 /kWh	\$0.038 /SqFt
NATURALGAS	600.00 CCF	61,800 KBtu	0.918 KBtu/SqFt	\$962.17	\$1.604 /CCF	\$0.014 /SqFt
SEWER	49.00 CCF			\$462.74	\$9.444 /CCF	\$0.007 /SqFt
WATER	270.00 CCF			\$1,401.59	\$5.191 /CCF	\$0.021 /SqFt
Totals:		127,733 KBtu	1.898 KBtu/SqFt	\$5,362.61		

E lectric-

1/5/2023 11:34:00AM Page 27 of 105

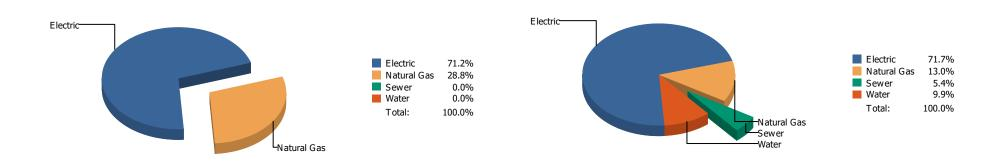




Commodity	Common Use	Energy Use	Energy Use / Area	Total Cost	Cost / Unit	Cost / Area
Place: [COOLEY] COOLEY	111 [BUILDING]					
Area: 95,590 SqFt						
Billing Period: Nov 2022						
ELECTRIC	36,800.00 kWh	125,562 KBtu	1.314 KBtu/SqFt	\$6,993.51	\$0.190 /kWh	\$0.073 /SqFt
NATURALGAS	1,279.00 CCF	131,737 KBtu	1.378 KBtu/SqFt	\$1,562.63	\$1.222 /CCF	\$0.016 /SqFt
SEWER	212.00 CCF			\$1,260.01	\$5.943 /CCF	\$0.013 /SqFt
WATER	292.00 CCF			\$1,405.12	\$4.812 /CCF	\$0.015 /SqFt
Totals:		257,299 KBtu	2.692 KBtu/SqFt	\$11,221.27		

1/5/2023 11:34:00AM Page 28 of 105

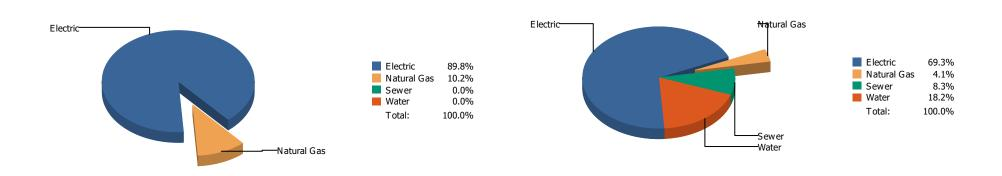




Commodity	Common Use	Energy Use	Energy Use / Area	Total Cost	Cost / Unit	Cost / Area
Place: [CORONADO] (	CORONADO 005 [BUIL	DING]				
Area: 406,757 SqFt						
Billing Period: Nov 2022	2					
ELECTRIC	154,116.00 kWh	525,844 KBtu	1.293 KBtu/SqFt	\$29,345.50	\$0.190 /kWh	\$0.071 /SqFt
NATURALGAS	2,070.00 CCF	213,210 KBtu	0.524 KBtu/SqFt	\$5,311.13	\$2.566 /CCF	\$0.012 /SqFt
SEWER	652.00 CCF			\$2,219.83	\$3.405 /CCF	\$0.005 /SqFt
WATER	1,318.00 CCF			\$4,057.11	\$3.078 /CCF	\$0.009 /SqFt
Totals:		739,054 KBtu	1.817 KBtu/SqFt	\$40,933.57		

1/5/2023 11:34:00AM Page 29 of 105

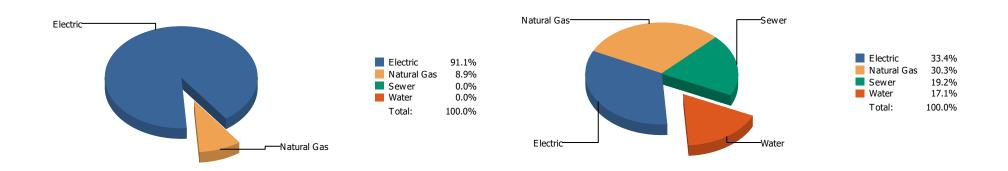




Commodity	Common Use	Energy Use	Energy Use / Area	Total Cost	Cost / Unit	Cost / Area
Place: [CROCKETT_1] CROC	CKETT 112 [BUILDII	NG]				
Area: 92,585 SqFt						
Billing Period: Nov 2022						
ELECTRIC	34,650.00 kWh	118,226 KBtu	1.277 KBtu/SqFt	\$5,520.67	\$0.159 /kWh	\$0.060 /SqFt
NATURALGAS	130.00 CCF	13,390 KBtu	0.145 KBtu/SqFt	\$326.97	\$2.515 /CCF	\$0.004 /SqFt
SEWER	119.00 CCF			\$662.07	\$5.564 /CCF	\$0.007 /SqFt
WATER	275.00 CCF			\$1,452.56	\$5.282 /CCF	\$0.015 /SqFt
Totals:		131,616 KBtu	1.422 KBtu/SqFt	\$7,962.27		

1/5/2023 11:34:00AM Page 30 of 105






Commodity	Common Use	Energy Use	Energy Use / Area	Total Cost	Cost / Unit	Cost / Area
Place: [CROSBY] CROSBY	113 [BUILDING]					
Area: 83,100 SqFt						
Billing Period: Nov 2022						
ELECTRIC	3,720.00 kWh	12,693 KBtu	0.153 KBtu/SqFt	\$474.83	\$0.128 /kWh	\$0.006 /SqFt
NATURALGAS	12.00 CCF	1,236 KBtu	0.015 KBtu/SqFt	\$431.87	\$35.989 /CCF	\$0.005 /SqFt
SEWER	12.00 CCF			\$273.72	\$22.810 /CCF	\$0.003 /SqFt
WATER	32.00 CCF			\$242.96	\$7.593 /CCF	\$0.003 /SqFt
Totals:		13,929 KBtu	0.168 KBtu/SqFt	\$1,423.38		

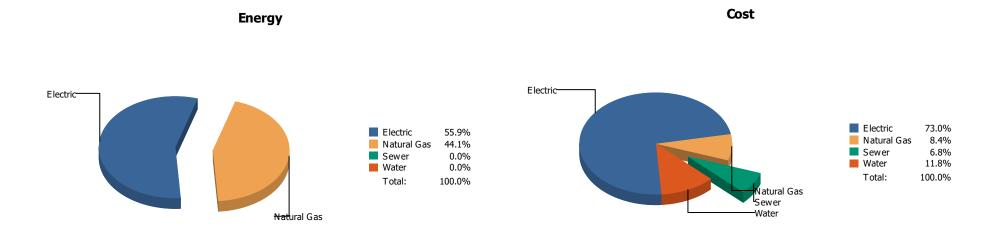
1/5/2023 11:34:00AM Page 31 of 105





Commodity	Common Use	Energy Use	Energy Use / Area	Total Cost	Cost / Unit	Cost / Area
Place: [DELTA_OPERATIONS	CENTER_] DELTA OPERATION	S CENTER [BUILDING	[i]			
Area: 0 SqFt						
Billing Period: Nov 2022						
ELECTRIC	41,920.00 kWh	143,031 KBtu		\$4,654.61	\$0.111 /kWh	
NATURALGAS	883.00 CCF	90,949 KBtu		\$837.73	\$0.949 /CCF	
SEWER	48.00 CCF			\$389.00	\$8.104 /CCF	
WATER	172.00 CCF			\$825.41	\$4.799 /CCF	
Totals:		233,980 KBtu		\$6,706.75		

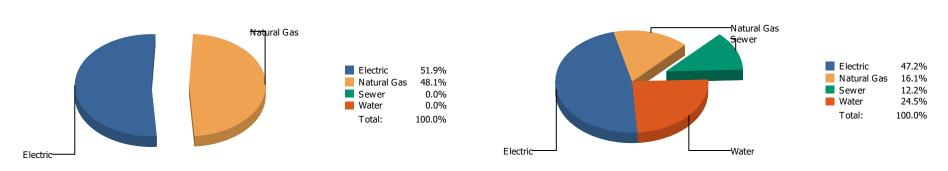
1/5/2023 11:34:00AM Page 32 of 105



Commodity	Common Use	Energy Use	Energy Use / Area	Total Cost	Cost / Unit	Cost / Area
Place: [DONHASKINSPK8]	DON HASKINS PK-8 051 [E	BUILDING]				
Area: 163,678 SqFt						
Billing Period: Nov 2022						
ELECTRIC	81,969.00 kWh	279,678 KBtu	1.709 KBtu/SqFt	\$18,262.64	\$0.223 /kWh	\$0.111 /SqFt
NATURALGAS	2,141.00 CCF	220,523 KBtu	1.347 KBtu/SqFt	\$2,112.36	\$0.987 /CCF	\$0.013 /SqFt
SEWER	319.00 CCF			\$1,706.66	\$5.350 /CCF	\$0.010 /SqFt
WATER	642.00 CCF			\$2,948.10	\$4.592 /CCF	\$0.018 /SqFt
Totals:		500,201 KBtu	3.056 KBtu/SqFt	\$25,029.76		

1/5/2023 11:34:00AM Page 33 of 105

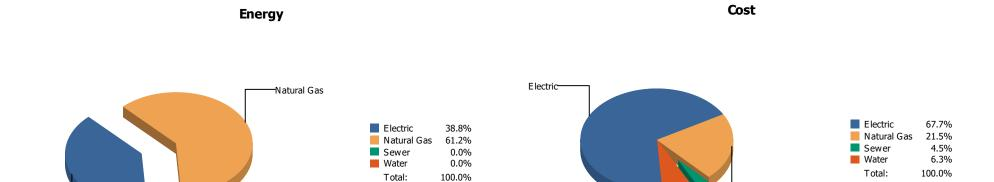




Commodity	Common Use	Energy Use	Energy Use / Area	Total Cost	Cost / Unit	Cost / Area
Place: [DOUGLASS] DOUGL	ASS 114 [BUILDIN	G]				
Area: 86,903 SqFt						
Billing Period: Nov 2022						
ELECTRIC	19,990.00 kWh	68,206 KBtu	0.785 KBtu/SqFt	\$2,847.43	\$0.142 /kWh	\$0.033 /SqFt
NATURALGAS	613.00 CCF	63,139 KBtu	0.727 KBtu/SqFt	\$974.70	\$1.590 /CCF	\$0.011 /SqFt
SEWER	162.00 CCF			\$739.58	\$4.565 /CCF	\$0.008 /SqFt
WATER	332.00 CCF			\$1,476.37	\$4.447 /CCF	\$0.017 /SqFt
Totals:		131,345 KBtu	1.511 KBtu/SqFt	\$6,038.08		

1/5/2023 11:34:00AM Page 34 of 105

-Natural Gas -Sewer

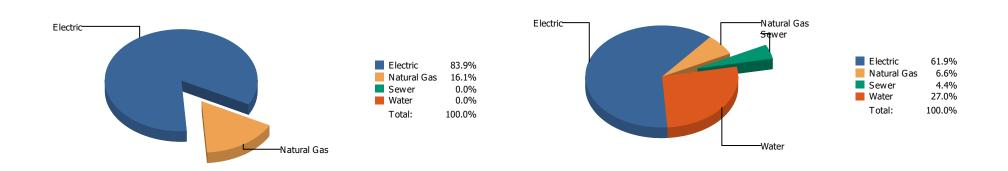


Electr<del>ic</del>

Commodity	Common Use	Energy Use	Energy Use / Area	Total Cost	Cost / Unit	Cost / Area			
Place: [DRHORNEDOMIDDLESCHOOL_1] DR. HORNEDO MIDDLE SCHOOL 058 [BUILDING]									
Area: 184,871 SqFt									
Billing Period: Nov 2022									
ELECTRIC	70,400.00 kWh	240,205 KBtu	1.299 KBtu/SqFt	\$10,943.33	\$0.155 /kWh	\$0.059 /SqFt			
NATURALGAS	3,682.00 CCF	379,246 KBtu	2.051 KBtu/SqFt	\$3,473.48	\$0.943 /CCF	\$0.019 /SqFt			
SEWER	123.00 CCF			\$721.33	\$5.864 /CCF	\$0.004 /SqFt			
WATER	201.00 CCF			\$1,026.40	\$5.106 /CCF	\$0.005 /SqFt			
Totals:		619,451 KBtu	3.351 KBtu/SqFt	\$16,164.54					

1/5/2023 11:34:00AM Page 35 of 105






Commodity	Common Use	Energy Use	Energy Use / Area	Total Cost	Cost / Unit	Cost / Area
Place: [EL-PASO-HIGH] E	L PASO HIGH 006	[BUILDING]				
Area: 236,062 SqFt						
Billing Period: Nov 2022						
ELECTRIC	129,725.00 kWh	442,622 KBtu	1.875 KBtu/SqFt	\$22,672.98	\$0.175 /kWh	\$0.095 /SqFt
NATURALGAS	822.00 CCF	84,666 KBtu	0.359 KBtu/SqFt	\$2,428.45	\$2.954 /CCF	\$0.010 /SqFt
SEWER	270.00 CCF			\$1,624.34	\$6.016 /CCF	\$0.007 /SqFt
WATER	1,498.00 CCF			\$9,893.72	\$6.605 /CCF	\$0.042 /SqFt
Totals:		527,288 KBtu	2.234 KBtu/SqFt	\$36,619.49		

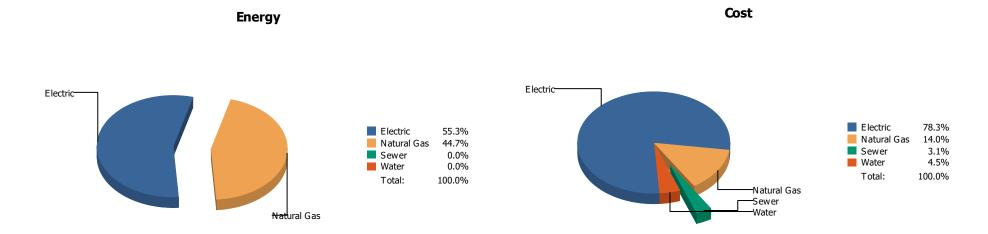
1/5/2023 11:34:00AM Page 36 of 105





Commodity	Common Use	Energy Use	Energy Use / Area	Total Cost	Cost / Unit	Cost / Area
Place: [FANNIN] FANNIN	116 [BUILDING]					
Area: 73,291 SqFt						
Billing Period: Nov 2022						
ELECTRIC	2,750.00 kWh	9,383 KBtu	0.128 KBtu/SqFt	\$431.89	\$0.157 /kWh	\$0.006 /SqFt
Totals:		9,383 KBtu	0.128 KBtu/SqFt	\$431.89		

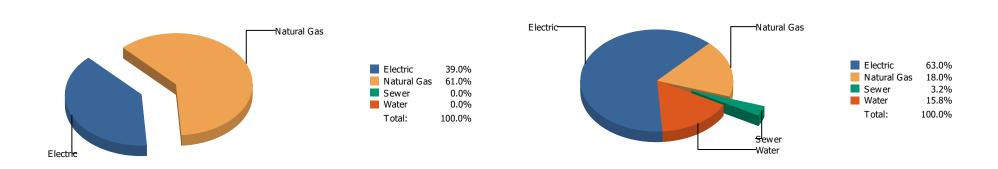
1/5/2023 11:34:00AM Page 37 of 105



Commodity	Common Use	Energy Use	Energy Use / Area	Total Cost	Cost / Unit	Cost / Area
Place: [FRANKLIN]	FRANKLIN HIGH SCHOOL	010 [BUILDING]				
Area: 329,377 SqFt						
Billing Period: Nov 20	022					
ELECTRIC	156,684.00 kWh	534,606 KBtu	1.623 KBtu/SqFt	\$23,156.55	\$0.148 /kWh	\$0.070 /SqFt
NATURALGAS	4,201.00 CCF	432,703 KBtu	1.314 KBtu/SqFt	\$4,145.64	\$0.987 /CCF	\$0.013 /SqFt
SEWER	207.00 CCF			\$930.49	\$4.495 /CCF	\$0.003 /SqFt
WATER	333.00 CCF			\$1,344.26	\$4.037 /CCF	\$0.004 /SqFt
Totals:		967,309 KBtu	2.937 KBtu/SqFt	\$29,576.94		

1/5/2023 11:34:00AM Page 38 of 105

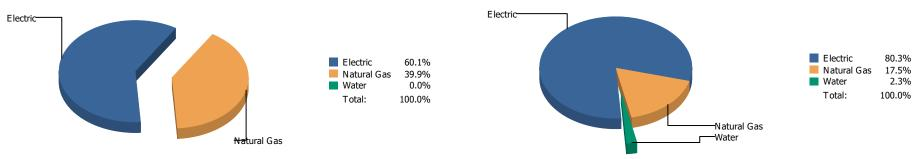




Commodity	Common Use	Energy Use	Energy Use / Area	Total Cost	Cost / Unit	Cost / Area
Place: [FRANKLIN9THGRAD	ECENTER_2] FRANKLIN 9TH G	RADE CENTER 053 [BI	UILDING]			
Area: 193,158 SqFt						
Billing Period: Nov 2022						
ELECTRIC	74,100.00 kWh	252,829 KBtu	1.309 KBtu/SqFt	\$12,626.75	\$0.170 /kWh	\$0.065 /SqFt
NATURALGAS	3,841.00 CCF	395,623 KBtu	2.048 KBtu/SqFt	\$3,613.89	\$0.941 /CCF	\$0.019 /SqFt
SEWER	90.00 CCF			\$639.16	\$7.102 /CCF	\$0.003 /SqFt
WATER	1,011.00 CCF			\$3,158.50	\$3.124 /CCF	\$0.016 /SqFt
Totals:		648,452 KBtu	3.357 KBtu/SqFt	\$20,038.30		

1/5/2023 11:34:00AM Page 39 of 105

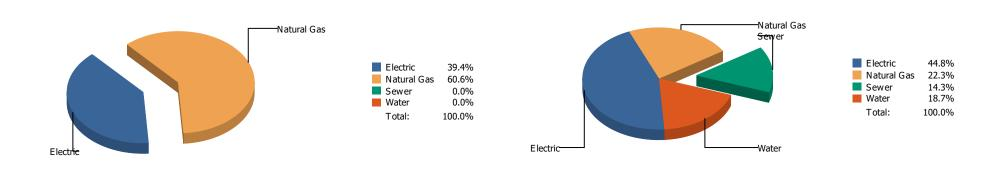




Commodity	Common Use	Energy Use	Energy Use / Area	Total Cost	Cost / Unit	Cost / Area
Place: [GAMBLE] JAMES GA	MBLE WAREHOUSE [BUILDIN	G]				
Area: 53,241 SqFt						
Billing Period: Nov 2022						
ELECTRIC	15,000.00 kWh	51,180 KBtu	0.961 KBtu/SqFt	\$2,332.86	\$0.156 /kWh	\$0.044 /SqFt
NATURALGAS	330.00 CCF	33,990 KBtu	0.638 KBtu/SqFt	\$507.15	\$1.537 /CCF	\$0.010 /SqFt
WATER	0.00 CCF			\$66.14	\$0.000 /CCF	\$0.001 /SqFt
Totals:		85,170 KBtu	1.600 KBtu/SqFt	\$2,906.15		

1/5/2023 11:34:00AM Page 40 of 105

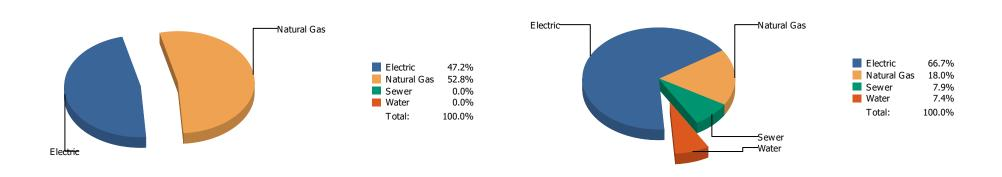




Commodity	Common Use	Energy Use	Energy Use / Area	Total Cost	Cost / Unit	Cost / Area
Place: [GREEN] GREEN EL	EMENTARY SCHOOL	162 [BUILDING]				
Area: 88,156 SqFt						
Billing Period: Nov 2022						
ELECTRIC	15,900.00 kWh	54,251 KBtu	0.615 KBtu/SqFt	\$2,310.42	\$0.145 /kWh	\$0.026 /SqFt
NATURALGAS	809.00 CCF	83,327 KBtu	0.945 KBtu/SqFt	\$1,148.39	\$1.420 /CCF	\$0.013 /SqFt
SEWER	81.00 CCF			\$738.67	\$9.119 /CCF	\$0.008 /SqFt
WATER	177.00 CCF			\$963.52	\$5.444 /CCF	\$0.011 /SqFt
Totals:		137,578 KBtu	1.561 KBtu/SqFt	\$5,161.00		

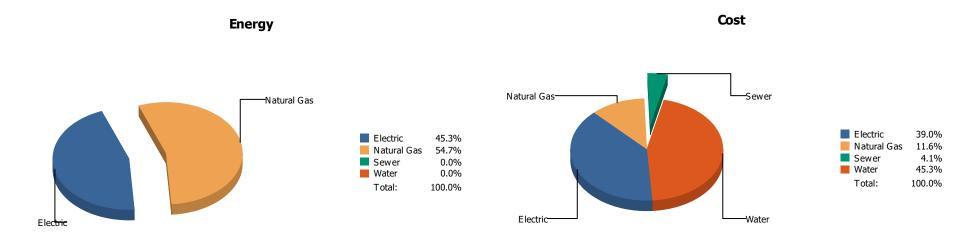
1/5/2023 11:34:00AM Page 41 of 105





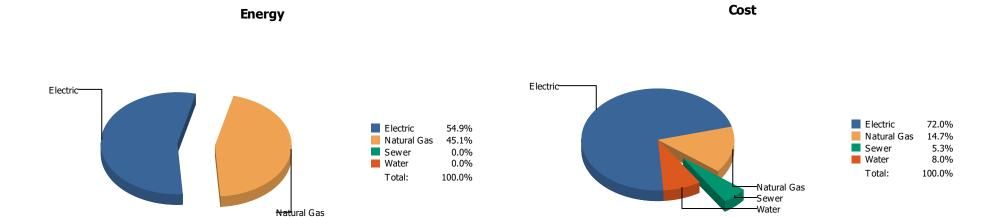
Commodity	Common Use	Energy Use	Energy Use / Area	Total Cost	Cost / Unit	Cost / Area
Place: [GUERRERO]	ROSA GUERRERO ELEMENTARY	163 [BUILDING]				
Area: 88,641 SqFt						
Billing Period: Nov 202	22					
ELECTRIC	22,220.00 kWh	75,815 KBtu	0.855 KBtu/SqFt	\$4,298.32	\$0.193 /kWh	\$0.048 /SqFt
NATURALGAS	824.00 CCF	84,872 KBtu	0.957 KBtu/SqFt	\$1,160.18	\$1.408 /CCF	\$0.013 /SqFt
SEWER	47.00 CCF			\$508.43	\$10.818 /CCF	\$0.006 /SqFt
WATER	70.00 CCF			\$473.47	\$6.764 /CCF	\$0.005 /SqFt
Totals:		160,687 KBtu	1.813 KBtu/SqFt	\$6,440.40		

1/5/2023 11:34:00AM Page 42 of 105



Commodity	Common Use	Energy Use	Energy Use / Area	Total Cost	Cost / Unit	Cost / Area
Place: [GUILLEN] GUILLEN	044 [BUILDING]					
Area: 223,773 SqFt						
Billing Period: Nov 2022						
ELECTRIC	40,634.00 kWh	138,643 KBtu	0.620 KBtu/SqFt	\$6,306.90	\$0.155 /kWh	\$0.028 /SqFt
NATURALGAS	1,625.00 CCF	167,375 KBtu	0.748 KBtu/SqFt	\$1,877.85	\$1.156 /CCF	\$0.008 /SqFt
SEWER	108.00 CCF			\$660.32	\$6.114 /CCF	\$0.003 /SqFt
WATER	1,122.00 CCF			\$7,338.80	\$6.541 /CCF	\$0.033 /SqFt
Totals:		306,018 KBtu	1.368 KBtu/SqFt	\$16,183.87		

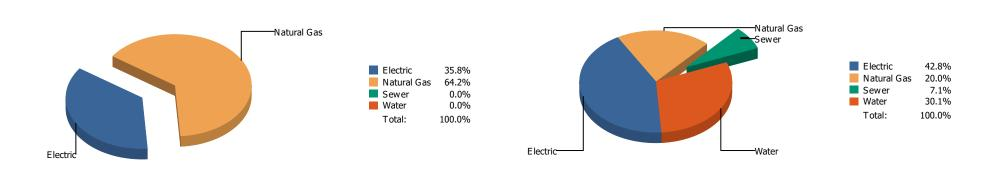
1/5/2023 11:34:00AM Page 43 of 105



Commodity	Common Use	Energy Use	Energy Use / Area	Total Cost	Cost / Unit	Cost / Area
Place: [HART] HART	118 [BUILDING]					
Area: 63,357 SqFt						
Billing Period: Nov 2022						
ELECTRIC	40,680.00 kWh	138,800 KBtu	2.191 KBtu/SqFt	\$5,852.95	\$0.144 /kWh	\$0.092 /SqFt
NATURALGAS	1,106.00 CCF	113,918 KBtu	1.798 KBtu/SqFt	\$1,198.34	\$1.083 /CCF	\$0.019 /SqFt
SEWER	65.00 CCF			\$431.33	\$6.636 /CCF	\$0.007 /SqFt
WATER	119.00 CCF			\$648.70	\$5.451 /CCF	\$0.010 /SqFt
Totals:		252,718 KBtu	3.989 KBtu/SqFt	\$8,131.32		

1/5/2023 11:34:00AM Page 44 of 105

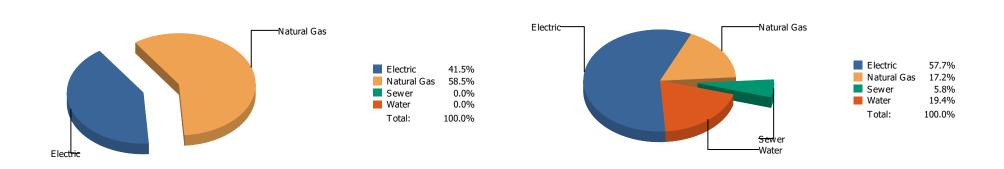




Commodity	Common Use	Energy Use	Energy Use / Area	Total Cost	Cost / Unit	Cost / Area
Place: [HAWKINS] HAWKIN	S 119 [BUILDING					
Area: 57,207 SqFt						
Billing Period: Nov 2022						
ELECTRIC	17,619.00 kWh	60,116 KBtu	1.051 KBtu/SqFt	\$2,457.28	\$0.139 /kWh	\$0.043 /SqFt
NATURALGAS	1,048.00 CCF	107,944 KBtu	1.887 KBtu/SqFt	\$1,146.55	\$1.094 /CCF	\$0.020 /SqFt
SEWER	67.00 CCF			\$410.67	\$6.129 /CCF	\$0.007 /SqFt
WATER	394.00 CCF			\$1,730.11	\$4.391 /CCF	\$0.030 /SqFt
Totals:		168,060 KBtu	2.938 KBtu/SqFt	\$5,744.61		

1/5/2023 11:34:00AM Page 45 of 105






Commodity	Common Use	Energy Use	Energy Use / Area	Total Cost	Cost / Unit	Cost / Area
Place: [HERRERA_1] HERR	RERA ELEMENTARY	174 [BUILDING]				
Area: 86,275 SqFt						
Billing Period: Nov 2022						
ELECTRIC	43,600.00 kWh	148,763 KBtu	1.724 KBtu/SqFt	\$6,776.56	\$0.155 /kWh	\$0.079 /SqFt
NATURALGAS	2,038.00 CCF	209,914 KBtu	2.433 KBtu/SqFt	\$2,021.36	\$0.992 /CCF	\$0.023 /SqFt
SEWER	105.00 CCF			\$676.51	\$6.443 /CCF	\$0.008 /SqFt
WATER	371.00 CCF			\$2,276.64	\$6.136 /CCF	\$0.026 /SqFt
Totals:		358,677 KBtu	4.157 KBtu/SqFt	\$11,751.07		


1/5/2023 11:34:00AM Page 46 of 105

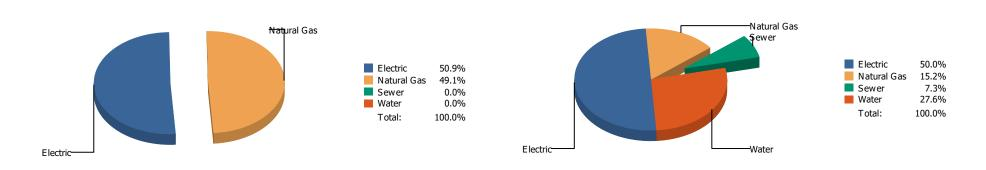




Commodity	Common Use	Energy Use	Energy Use / Area	Total Cost	Cost / Unit	Cost / Area
Place: [HIGHLAND] HI	GHLAND/ANNEX 120 [	BUILDING]				
Area: 33,705 SqFt						
<b>Billing Period: Nov 2022</b>						
ELECTRIC	28,120.00 kWh	95,945 KBtu	2.847 KBtu/SqFt	\$2,813.42	\$0.100 /kWh	\$0.083 /SqFt
Totals:		95,945 KBtu	2.847 KBtu/SqFt	\$2,813.42		

1/5/2023 11:34:00AM Page 47 of 105

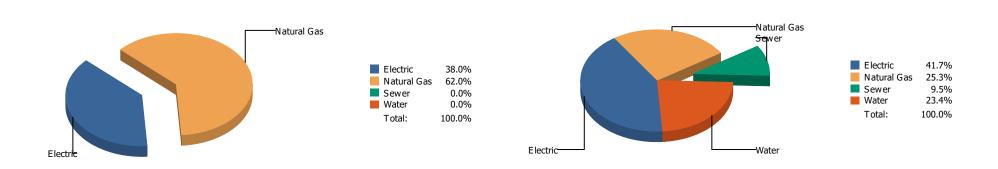




Commodity	Common Use	Energy Use	Energy Use / Area	Total Cost	Cost / Unit	Cost / Area
Place: [HILLSIDE] HILLSIDE	121 [BUILDING]					
Area: 80,656 SqFt						
Billing Period: Nov 2022						
ELECTRIC	27,786.00 kWh	94,806 KBtu	1.175 KBtu/SqFt	\$4,699.97	\$0.169 /kWh	\$0.058 /SqFt
NATURALGAS	889.00 CCF	91,567 KBtu	1.135 KBtu/SqFt	\$1,431.81	\$1.611 /CCF	\$0.018 /SqFt
SEWER	117.00 CCF			\$682.73	\$5.835 /CCF	\$0.008 /SqFt
WATER	426.00 CCF			\$2,594.25	\$6.090 /CCF	\$0.032 /SqFt
Totals:		186,373 KBtu	2.311 KBtu/SqFt	\$9,408.76		

1/5/2023 11:34:00AM Page 48 of 105

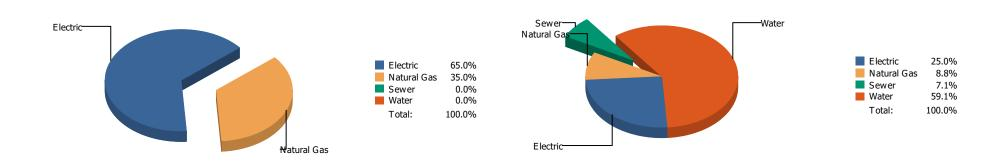




Commodity	Common Use	Energy Use	Energy Use / Area	Total Cost	Cost / Unit	Cost / Area
Place: [HOUSTON] HOUSTO	N 122 [BUILDING]					
Area: 84,178 SqFt						
Billing Period: Nov 2022						
ELECTRIC	15,840.00 kWh	54,046 KBtu	0.642 KBtu/SqFt	\$1,963.90	\$0.124 /kWh	\$0.023 /SqFt
NATURALGAS	856.00 CCF	88,168 KBtu	1.047 KBtu/SqFt	\$1,192.31	\$1.393 /CCF	\$0.014 /SqFt
SEWER	23.00 CCF			\$448.67	\$19.507 /CCF	\$0.005 /SqFt
WATER	186.00 CCF			\$1,102.04	\$5.925 /CCF	\$0.013 /SqFt
Totals:		142,214 KBtu	1.689 KBtu/SqFt	\$4,706.92		

1/5/2023 11:34:00AM Page 49 of 105

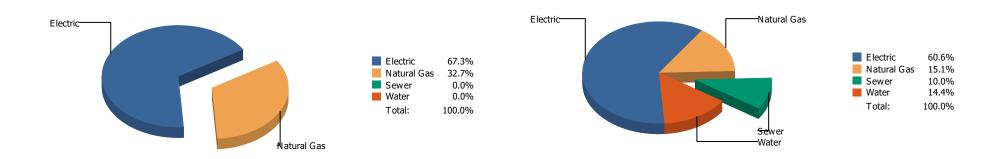




Commodity	Common Use	Energy Use	Energy Use / Area	Total Cost	Cost / Unit	Cost / Area
Place: [HUGHEY] HUGHEY	123 [BUILDING]					
Area: 74,815 SqFt						
Billing Period: Nov 2022						
ELECTRIC	16,853.00 kWh	57,502 KBtu	0.769 KBtu/SqFt	\$2,738.12	\$0.162 /kWh	\$0.037 /SqFt
NATURALGAS	300.00 CCF	30,900 KBtu	0.413 KBtu/SqFt	\$969.21	\$3.231 /CCF	\$0.013 /SqFt
SEWER	107.00 CCF			\$779.75	\$7.287 /CCF	\$0.010 /SqFt
WATER	843.00 CCF			\$6,477.10	\$7.683 /CCF	\$0.086 /SqFt
Totals:		88,402 KBtu	1.182 KBtu/SqFt	\$10,964.18		

1/5/2023 11:34:00AM Page 50 of 105

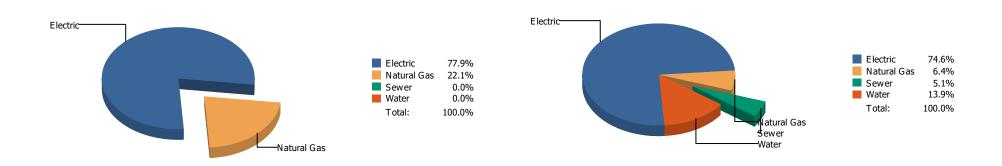




Commodity	Common Use	Energy Use	Energy Use / Area	Total Cost	Cost / Unit	Cost / Area
Place: [IRVIN] IRVIN	008 [BUILDING]					
Area: 303,804 SqFt						
Billing Period: Nov 2022						
ELECTRIC	113,757.00 kWh	388,139 KBtu	1.278 KBtu/SqFt	\$15,055.32	\$0.132 /kWh	\$0.049 /SqFt
NATURALGAS	1,831.00 CCF	188,593 KBtu	0.621 KBtu/SqFt	\$3,759.73	\$2.053 /CCF	\$0.012 /SqFt
SEWER	887.00 CCF			\$2,478.11	\$2.794 /CCF	\$0.008 /SqFt
WATER	700.00 CCF			\$3,568.73	\$5.098 /CCF	\$0.012 /SqFt
Totals:		576,732 KBtu	1.898 KBtu/SqFt	\$24,861.89		

1/5/2023 11:34:00AM Page 51 of 105

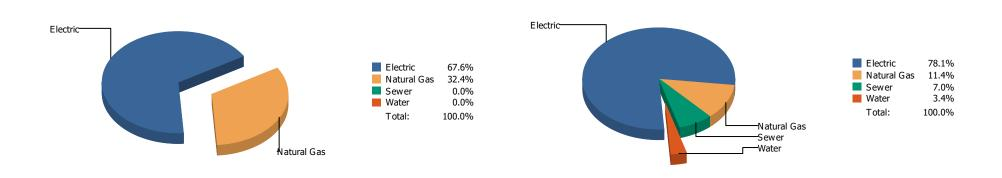




Commodity	Common Use	Energy Use	Energy Use / Area	Total Cost	Cost / Unit	Cost / Area
Place: [J_V_TINAJERO] J. V	/. TINAJERO 000 [ORGANIZATI	ON]				
* Area Missing						
Billing Period: Nov 2022						
ELECTRIC	69,242.00 kWh	236,254 KBtu		\$9,960.91	\$0.144 /kWh	
NATURALGAS	649.00 CCF	66,847 KBtu		\$858.99	\$1.324 /CCF	
SEWER	57.00 CCF			\$678.91	\$11.911 /CCF	
WATER	252.00 CCF			\$1,851.53	\$7.347 /CCF	
Totals:		303,101 KBtu		\$13,350.34		

1/5/2023 11:34:00AM Page 52 of 105

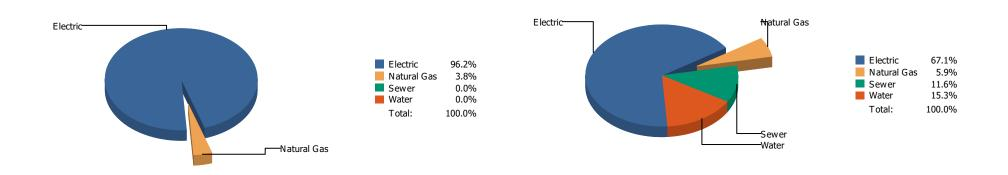




Commodity	Common Use	Energy Use	Energy Use / Area	Total Cost	Cost / Unit	Cost / Area
Place: [JEFFERSN] JEFFERS	ON 009 [BUILDING	5]				
Area: 257,708 SqFt						
Billing Period: Nov 2022						
ELECTRIC	113,151.00 kWh	386,071 KBtu	1.498 KBtu/SqFt	\$18,281.73	\$0.162 /kWh	\$0.071 /SqFt
NATURALGAS	1,794.00 CCF	184,782 KBtu	0.717 KBtu/SqFt	\$2,672.74	\$1.490 /CCF	\$0.010 /SqFt
SEWER	457.00 CCF			\$1,645.40	\$3.600 /CCF	\$0.006 /SqFt
WATER	147.00 CCF			\$803.41	\$5.465 /CCF	\$0.003 /SqFt
Totals:		570,853 KBtu	2.215 KBtu/SqFt	\$23,403.28		

1/5/2023 11:34:00AM Page 53 of 105

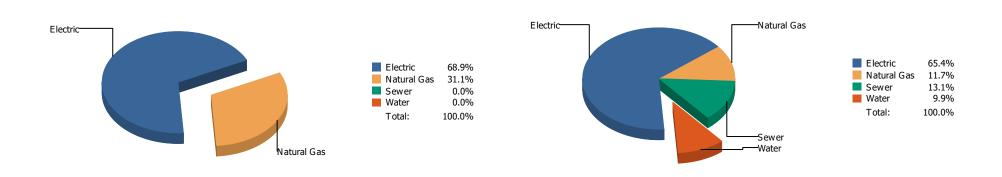




Commodity	Common Use	Energy Use	Energy Use / Area	Total Cost	Cost / Unit	Cost / Area
Place: [JOHNSON] L.B. JOH	NSON 155 [BUILDIN	<b>G</b> ]				
Area: 87,993 SqFt						
Billing Period: Nov 2022						
ELECTRIC	17,000.00 kWh	58,004 KBtu	0.659 KBtu/SqFt	\$2,600.10	\$0.153 /kWh	\$0.030 /SqFt
NATURALGAS	22.00 CCF	2,266 KBtu	0.026 KBtu/SqFt	\$230.40	\$10.473 /CCF	\$0.003 /SqFt
SEWER	73.00 CCF			\$451.25	\$6.182 /CCF	\$0.005 /SqFt
WATER	129.00 CCF			\$594.82	\$4.611 /CCF	\$0.007 /SqFt
Totals:		60,270 KBtu	0.685 KBtu/SqFt	\$3,876.57		

1/5/2023 11:34:00AM Page 54 of 105

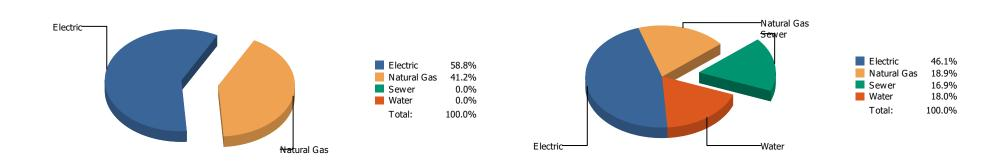




Commodity	Common Use	Energy Use	Energy Use / Area	Total Cost	Cost / Unit	Cost / Area
Place: [KOHLBERG] KOHLE	BERG ELEMENTARY [BUILDING]					
Area: 99,884 SqFt						
Billing Period: Nov 2022						
ELECTRIC	25,040.00 kWh	85,436 KBtu	0.855 KBtu/SqFt	\$4,255.60	\$0.170 /kWh	\$0.043 /SqFt
NATURALGAS	374.00 CCF	38,522 KBtu	0.386 KBtu/SqFt	\$759.40	\$2.030 /CCF	\$0.008 /SqFt
SEWER	195.00 CCF			\$851.92	\$4.369 /CCF	\$0.008 /SqFt
WATER	122.00 CCF			\$644.68	\$5.284 /CCF	\$0.006 /SqFt
Totals:		123,958 KBtu	1.241 KBtu/SqFt	\$6,511.60		

1/5/2023 11:34:00AM Page 55 of 105

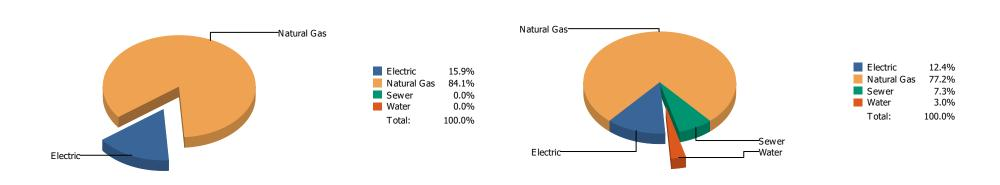




Commodity	Common Use	Energy Use	Energy Use / Area	Total Cost	Cost / Unit	Cost / Area
Place: [LAMAR] LAMAR	125 [BUILDING]					
Area: 76,252 SqFt						
Billing Period: Nov 2022						
ELECTRIC	16,200.00 kWh	55,274 KBtu	0.725 KBtu/SqFt	\$2,369.63	\$0.146 /kWh	\$0.031 /SqFt
NATURALGAS	376.00 CCF	38,728 KBtu	0.508 KBtu/SqFt	\$971.68	\$2.584 /CCF	\$0.013 /SqFt
SEWER	83.00 CCF			\$867.55	\$10.452 /CCF	\$0.011 /SqFt
WATER	143.00 CCF			\$926.82	\$6.481 /CCF	\$0.012 /SqFt
Totals:		94,002 KBtu	1.233 KBtu/SqFt	\$5,135.68		

1/5/2023 11:34:00AM Page 56 of 105

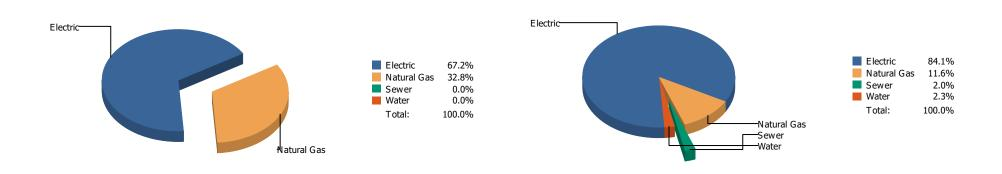




Commodity	Common Use	Energy Use	Energy Use / Area	Total Cost	Cost / Unit	Cost / Area
Place: [LIVE-MAT] LIVE MA	ATERIAL CENTER 929	[BUILDING]				
Area: 2,483 SqFt						
Billing Period: Nov 2022						
ELECTRIC	131.00 kWh	447 KBtu	0.180 KBtu/SqFt	\$71.10	\$0.543 /kWh	\$0.029 /SqFt
NATURALGAS	23.00 CCF	2,369 KBtu	0.954 KBtu/SqFt	\$441.82	\$19.210 /CCF	\$0.178 /SqFt
SEWER	1.00 CCF			\$42.07	\$42.070 /CCF	\$0.017 /SqFt
WATER	0.00 CCF			\$17.40	\$0.000 /CCF	\$0.007 /SqFt
Totals:		2,816 KBtu	1.134 KBtu/SqFt	\$572.39		

1/5/2023 11:34:00AM Page 57 of 105

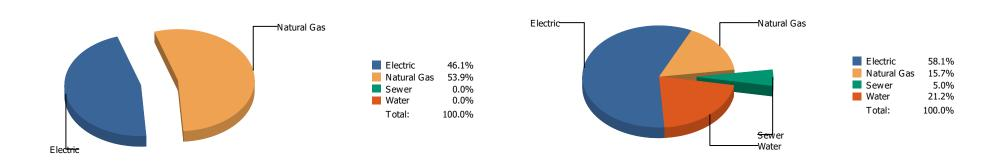




Commodity	Common Use	Energy Use	Energy Use / Area	Total Cost	Cost / Unit	Cost / Area
Place: [LOGAN] LOGAN	128 [BUILDING]					
Area: 72,248 SqFt						
Billing Period: Nov 2022						
ELECTRIC	40,800.00 kWh	139,210 KBtu	1.927 KBtu/SqFt	\$5,820.60	\$0.143 /kWh	\$0.081 /SqFt
NATURALGAS	660.00 CCF	67,980 KBtu	0.941 KBtu/SqFt	\$804.22	\$1.219 /CCF	\$0.011 /SqFt
SEWER	8.00 CCF			\$141.84	\$17.730 /CCF	\$0.002 /SqFt
WATER	10.00 CCF			\$157.34	\$15.734 /CCF	\$0.002 /SqFt
Totals:		207,190 KBtu	2.868 KBtu/SqFt	\$6,924.00		

1/5/2023 11:34:00AM Page 58 of 105

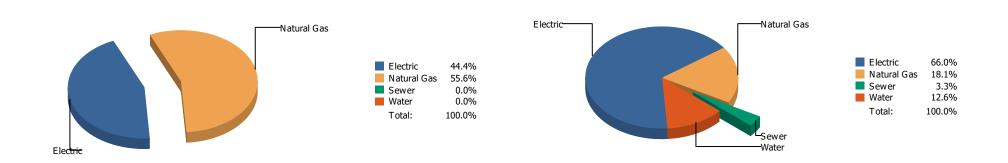




Commodity	Common Use	Energy Use	Energy Use / Area	Total Cost	Cost / Unit	Cost / Area
Place: [LUNDY_2] LUNDY	177 [BU	[LDING]				
Area: 112,731 SqFt						
Billing Period: Nov 2022						
ELECTRIC	45,200.00 kWh	154,222 KBtu	1.368 KBtu/SqFt	\$7,341.03	\$0.162 /kWh	\$0.065 /SqFt
NATURALGAS	1,752.00 CCF	180,456 KBtu	1.601 KBtu/SqFt	\$1,985.12	\$1.133 /CCF	\$0.018 /SqFt
SEWER	87.00 CCF			\$631.69	\$7.261 /CCF	\$0.006 /SqFt
WATER	428.00 CCF			\$2,683.74	\$6.270 /CCF	\$0.024 /SqFt
Totals:		334,678 KBtu	2.969 KBtu/SqFt	\$12,641.58		

1/5/2023 11:34:00AM Page 59 of 105






Commodity	Common Use	Energy Use	Energy Use / Area	Total Cost	Cost / Unit	Cost / Area
Place: [MAC] MACARTHUR	129 [BUILDING]					
Area: 143,341 SqFt						
Billing Period: Nov 2022						
ELECTRIC	73,600.00 kWh	251,123 KBtu	1.752 KBtu/SqFt	\$10,641.58	\$0.145 /kWh	\$0.074 /SqFt
NATURALGAS	3,050.00 CCF	314,150 KBtu	2.192 KBtu/SqFt	\$2,915.24	\$0.956 /CCF	\$0.020 /SqFt
SEWER	103.00 CCF			\$525.95	\$5.106 /CCF	\$0.004 /SqFt
WATER	332.00 CCF			\$2,032.77	\$6.123 /CCF	\$0.014 /SqFt
Totals:		565,273 KBtu	3.944 KBtu/SqFt	\$16,115.54		

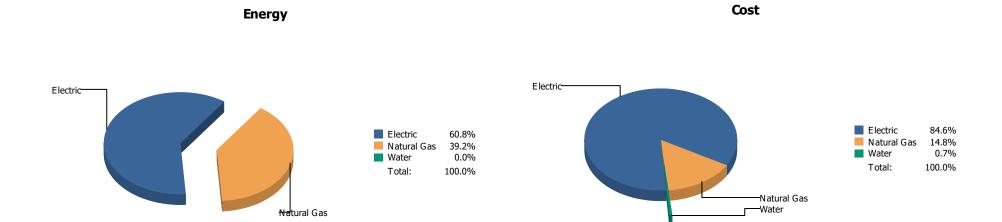
1/5/2023 11:34:00AM Page 60 of 105





Commodity	Common Use	Energy Use	Energy Use / Area	Total Cost	Cost / Unit	Cost / Area
Place: [MAGOFFIN]	MAGOFFIN CUSTODIAL	047 [BUILDING]				
Area: 76,378 SqFt						
Billing Period: Nov 20	22					
ELECTRIC	270.00 kWh	921 KBtu	0.012 KBtu/SqFt	\$67.86	\$0.251 /kWh	\$0.001 /SqFt
SEWER	21.00 CCF			\$467.35	\$22.255 /CCF	\$0.006 /SqFt
WATER	91.00 CCF			\$1,103.04	\$12.121 /CCF	\$0.014 /SqFt
Totals:		921 KBtu	0.012 KBtu/SqFt	\$1,638.25		

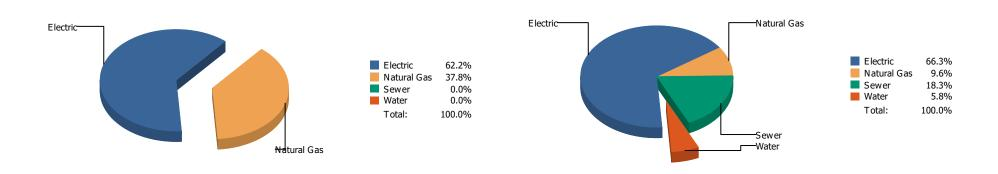
1/5/2023 11:34:00AM Page 61 of 105



Commodity	Common Use	Energy Use	Energy Use / Area	Total Cost	Cost / Unit	Cost / Area		
Place: [MAGOFFINNEWMIDDLESCHOOL] MAGOFFIN MIDDLE SCHOOL [BUILDING]								
Area: 116,136 SqFt								
Billing Period: Nov 2022								
ELECTRIC	117,700.00 kWh	401,592 KBtu	3.458 KBtu/SqFt	\$15,252.05	\$0.130 /kWh	\$0.131 /SqFt		
NATURALGAS	2,519.00 CCF	259,457 KBtu	2.234 KBtu/SqFt	\$2,663.73	\$1.057 /CCF	\$0.023 /SqFt		
WATER	0.00 CCF			\$123.09	\$0.000 /CCF	\$0.001 /SqFt		
Totals:		661,049 KBtu	5.692 KBtu/SqFt	\$18,038.87				

1/5/2023 11:34:00AM Page 62 of 105

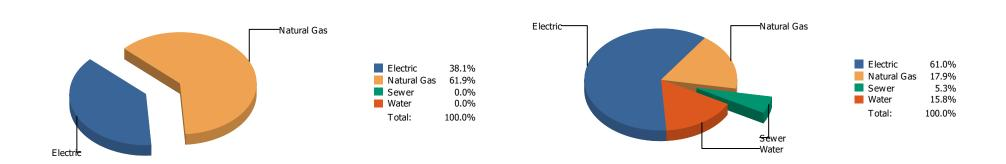




Commodity	Common Use	Energy Use	Energy Use / Area	Total Cost	Cost / Unit	Cost / Area
Place: [MAXINE] MAXINE S	SILVA HEALTH MAGNET 01:	1 [BUILDING]				
Area: 80,909 SqFt						
Billing Period: Nov 2022						
ELECTRIC	40,500.00 kWh	138,186 KBtu	1.708 KBtu/SqFt	\$6,520.86	\$0.161 /kWh	\$0.081 /SqFt
NATURALGAS	815.00 CCF	83,945 KBtu	1.038 KBtu/SqFt	\$941.11	\$1.155 /CCF	\$0.012 /SqFt
SEWER	616.00 CCF			\$1,803.32	\$2.927 /CCF	\$0.022 /SqFt
WATER	102.00 CCF			\$569.02	\$5.579 /CCF	\$0.007 /SqFt
Totals:		222,131 KBtu	2.745 KBtu/SqFt	\$9,834.31		

1/5/2023 11:34:00AM Page 63 of 105






Commodity	Common Use	Energy Use	Energy Use / Area	Total Cost	Cost / Unit	Cost / Area
Place: [MESITA] MESITA	130 [BUILDING]					
Area: 100,583 SqFt						
Billing Period: Nov 2022						
ELECTRIC	36,840.00 kWh	125,698 KBtu	1.250 KBtu/SqFt	\$7,419.41	\$0.201 /kWh	\$0.074 /SqFt
NATURALGAS	1,981.00 CCF	204,043 KBtu	2.029 KBtu/SqFt	\$2,181.53	\$1.101 /CCF	\$0.022 /SqFt
SEWER	94.00 CCF			\$649.12	\$6.906 /CCF	\$0.006 /SqFt
WATER	322.00 CCF			\$1,921.21	\$5.966 /CCF	\$0.019 /SqFt
Totals:		329,741 KBtu	3.278 KBtu/SqFt	\$12,171.27		

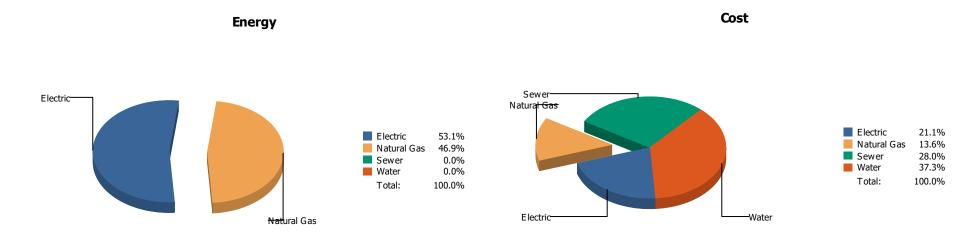
1/5/2023 11:34:00AM Page 64 of 105





Commodity	Common Use	Energy Use	Energy Use / Area	Total Cost	Cost / Unit	Cost / Area
Place: [MILAM] MILAM	131 [BUILDING]					
Area: 63,641 SqFt						
Billing Period: Nov 2022						
ELECTRIC	12,600.00 kWh	42,991 KBtu	0.676 KBtu/SqFt	\$2,243.71	\$0.178 /kWh	\$0.035 /SqFt
Totals:		42,991 KBtu	0.676 KBtu/SqFt	\$2,243.71		

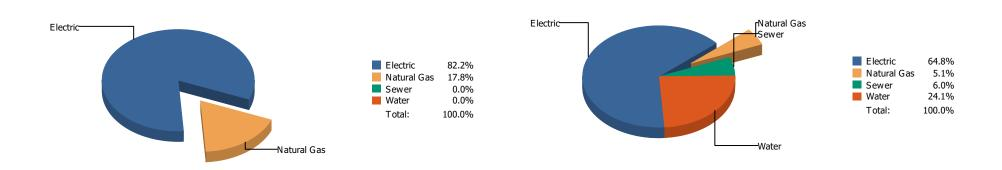
1/5/2023 11:34:00AM Page 65 of 105



Commodity	Common Use	Energy Use	Energy Use / Area	Total Cost	Cost / Unit	Cost / Area
Place: [MOREHEAD] MORE	HEAD 046 [BUILDI	NG]				
Area: 119,353 SqFt						
Billing Period: Nov 2022						
ELECTRIC	8,059.00 kWh	27,497 KBtu	0.230 KBtu/SqFt	\$984.27	\$0.122 /kWh	\$0.008 /SqFt
NATURALGAS	236.00 CCF	24,308 KBtu	0.204 KBtu/SqFt	\$634.54	\$2.689 /CCF	\$0.005 /SqFt
SEWER	191.00 CCF			\$1,305.71	\$6.836 /CCF	\$0.011 /SqFt
WATER	446.00 CCF			\$1,741.18	\$3.904 /CCF	\$0.014 /SqFt
Totals:		51,805 KBtu	0.434 KBtu/SqFt	\$4,665.70		

1/5/2023 11:34:00AM Page 66 of 105

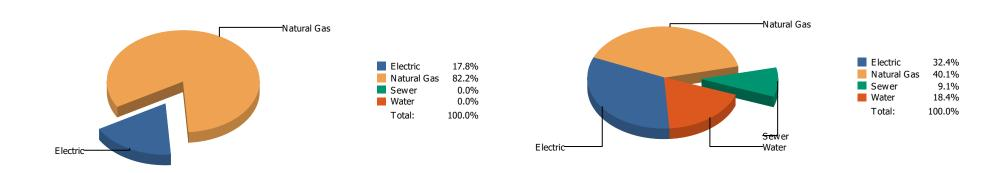




Commodity	Common Use	Energy Use	Energy Use / Area	Total Cost	Cost / Unit	Cost / Area
Place: [MOYE_2] MOYE [B	UILDING]					
Area: 93,197 SqFt						
Billing Period: Nov 2022						
ELECTRIC	34,560.00 kWh	117,919 KBtu	1.265 KBtu/SqFt	\$5,501.63	\$0.159 /kWh	\$0.059 /SqFt
NATURALGAS	248.00 CCF	25,544 KBtu	0.274 KBtu/SqFt	\$434.89	\$1.754 /CCF	\$0.005 /SqFt
SEWER	39.00 CCF			\$512.17	\$13.133 /CCF	\$0.005 /SqFt
WATER	481.00 CCF			\$2,047.31	\$4.256 /CCF	\$0.022 /SqFt
Totals:		143,463 KBtu	1.539 KBtu/SqFt	\$8,496.00		

1/5/2023 11:34:00AM Page 67 of 105






Commodity	Common Use	Energy Use	Energy Use / Area	Total Cost	Cost / Unit	Cost / Area
Place: [MULTI-MEDIACENTE	R] MULTI-MEDIA CENTER	[BUILDING]				
Area: 27,633 SqFt						
Billing Period: Nov 2022						
ELECTRIC	6,766.00 kWh	23,086 KBtu	0.835 KBtu/SqFt	\$920.34	\$0.136 /kWh	\$0.033 /SqFt
NATURALGAS	1,037.00 CCF	106,811 KBtu	3.865 KBtu/SqFt	\$1,137.22	\$1.097 /CCF	\$0.041 /SqFt
SEWER	55.00 CCF			\$258.87	\$4.707 /CCF	\$0.009 /SqFt
WATER	116.00 CCF			\$520.98	\$4.491 /CCF	\$0.019 /SqFt
Totals:		129,897 KBtu	4.701 KBtu/SqFt	\$2,837.41		

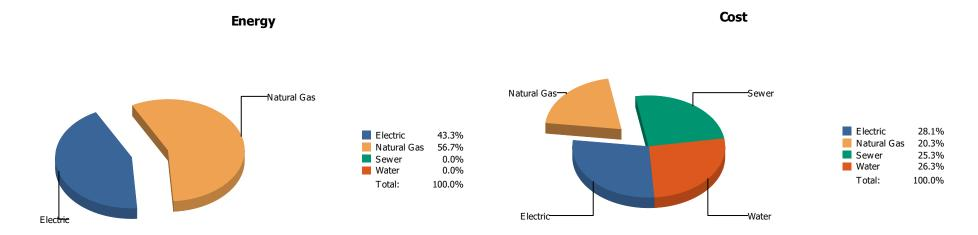
1/5/2023 11:34:00AM Page 68 of 105





Commodity	Common Use	Energy Use	Energy Use / Area	Total Cost	Cost / Unit	Cost / Area
Place: [NE-AREA-OFFICES]	N.E. AREA OFFICES	882 [BUILDING]				
Area: 7,328 SqFt						
Billing Period: Nov 2022						
ELECTRIC	120.00 kWh	409 KBtu	0.056 KBtu/SqFt	\$42.49	\$0.354 /kWh	\$0.006 /SqFt
Totals:		409 KBtu	0.056 KBtu/SqFt	\$42.49		

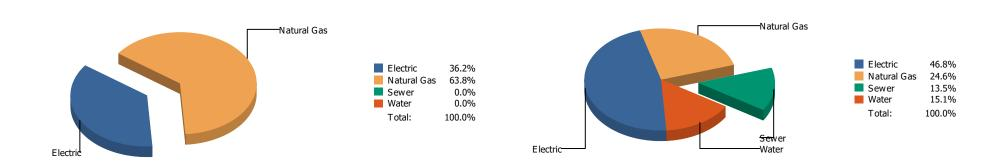
1/5/2023 11:34:00AM Page 69 of 105



Commodity	Common Use	Energy Use	Energy Use / Area	Total Cost	Cost / Unit	Cost / Area
Place: [NETRANSPORTATION	N] N.E. TRANSPORTATION	826 [BUILDING]				
Area: 5,995 SqFt						
Billing Period: Nov 2022						
ELECTRIC	4,582.00 kWh	15,634 KBtu	2.608 KBtu/SqFt	\$539.46	\$0.118 /kWh	\$0.090 /SqFt
NATURALGAS	199.00 CCF	20,497 KBtu	3.419 KBtu/SqFt	\$389.35	\$1.957 /CCF	\$0.065 /SqFt
SEWER	28.00 CCF			\$484.78	\$17.314 /CCF	\$0.081 /SqFt
WATER	38.00 CCF			\$505.22	\$13.295 /CCF	\$0.084 /SqFt
Totals:		36,131 KBtu	6.027 KBtu/SqFt	\$1,918.81		

1/5/2023 11:34:00AM Page 70 of 105

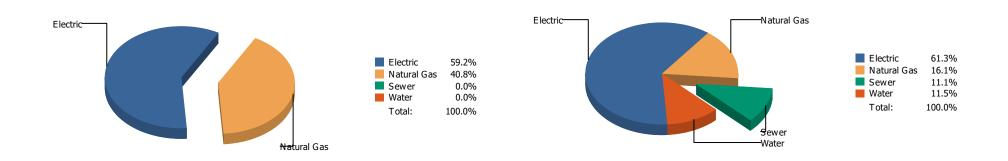




Commodity	Common Use	Energy Use	Energy Use / Area	Total Cost	Cost / Unit	Cost / Area
Place: [NEWMAN] NEWMAN	N ELEMENTARY	133 [BUILDING]				
Area: 73,291 SqFt						
Billing Period: Nov 2022						
ELECTRIC	19,263.00 kWh	65,725 KBtu	0.897 KBtu/SqFt	\$3,095.19	\$0.161 /kWh	\$0.042 /SqFt
NATURALGAS	1,124.00 CCF	115,772 KBtu	1.580 KBtu/SqFt	\$1,629.61	\$1.450 /CCF	\$0.022 /SqFt
SEWER	271.00 CCF			\$893.60	\$3.297 /CCF	\$0.012 /SqFt
WATER	291.00 CCF			\$996.20	\$3.423 /CCF	\$0.013 /SqFt
Totals:		181,497 KBtu	2.476 KBtu/SqFt	\$6,614.60		

1/5/2023 11:34:00AM Page 71 of 105

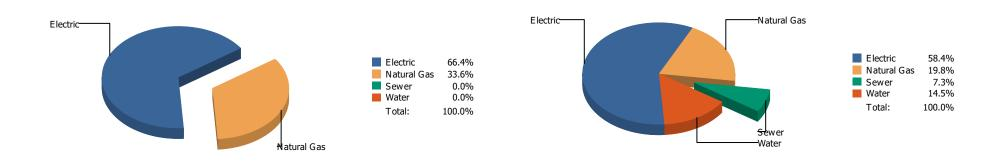




Commodity	Common Use	Energy Use	Energy Use / Area	Total Cost	Cost / Unit	Cost / Area
Place: [NIXON] L.A. NIXON	161 [BUILDING]					
Area: 76,873 SqFt						
Billing Period: Nov 2022						
ELECTRIC	28,520.00 kWh	97,310 KBtu	1.266 KBtu/SqFt	\$3,809.41	\$0.134 /kWh	\$0.049 /SqFt
NATURALGAS	650.00 CCF	66,950 KBtu	0.871 KBtu/SqFt	\$1,002.05	\$1.542 /CCF	\$0.013 /SqFt
SEWER	81.00 CCF			\$689.98	\$8.518 /CCF	\$0.009 /SqFt
WATER	89.00 CCF			\$714.14	\$8.024 /CCF	\$0.009 /SqFt
Totals:		164,260 KBtu	2.137 KBtu/SqFt	\$6,215.58		

1/5/2023 11:34:00AM Page 72 of 105

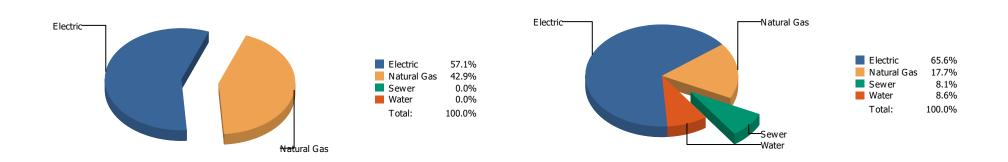




Commodity	Common Use	Energy Use	Energy Use / Area	Total Cost	Cost / Unit	Cost / Area
Place: [OCC-CTR] OCCUPAT	IONAL CTR. [BUILDING]					
Area: 11,845 SqFt						
Billing Period: Nov 2022						
ELECTRIC	5,300.00 kWh	18,084 KBtu	1.527 KBtu/SqFt	\$856.60	\$0.162 /kWh	\$0.072 /SqFt
NATURALGAS	89.00 CCF	9,167 KBtu	0.774 KBtu/SqFt	\$291.03	\$3.270 /CCF	\$0.025 /SqFt
SEWER	4.00 CCF			\$106.85	\$26.713 /CCF	\$0.009 /SqFt
WATER	25.00 CCF			\$212.03	\$8.481 /CCF	\$0.018 /SqFt
Totals:		27,251 KBtu	2.301 KBtu/SqFt	\$1,466.51		

1/5/2023 11:34:00AM Page 73 of 105

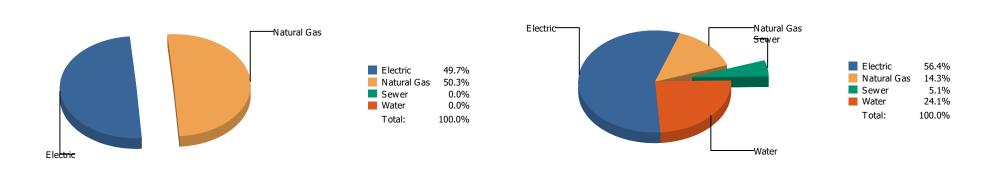




Commodity	Common Use	Energy Use	Energy Use / Area	Total Cost	Cost / Unit	Cost / Area
Place: [PARK] PARK	134 [BUILDING]					
Area: 63,609 SqFt						
Billing Period: Nov 2022						
ELECTRIC	33,050.00 kWh	112,767 KBtu	1.773 KBtu/SqFt	\$4,294.33	\$0.130 /kWh	\$0.067 /SqFt
NATURALGAS	824.00 CCF	84,872 KBtu	1.334 KBtu/SqFt	\$1,161.33	\$1.409 /CCF	\$0.018 /SqFt
SEWER	77.00 CCF			\$532.46	\$6.915 /CCF	\$0.008 /SqFt
WATER	119.00 CCF			\$562.21	\$4.724 /CCF	\$0.009 /SqFt
Totals:		197,639 KBtu	3.107 KBtu/SqFt	\$6,550.33		

1/5/2023 11:34:00AM Page 74 of 105

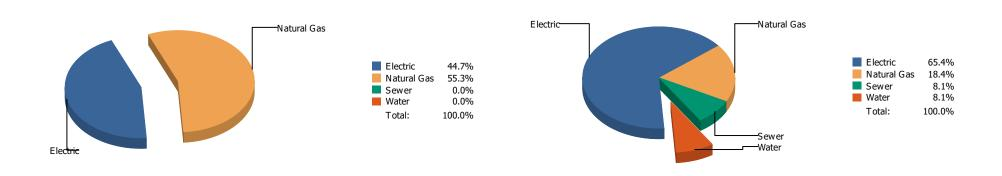




Commodity	Common Use	Energy Use	Energy Use / Area	Total Cost	Cost / Unit	Cost / Area
Place: [PAUL-MORENO_1]	PAUL MORENO	167 [BUILDING]				
Area: 87,824 SqFt						
Billing Period: Nov 2022						
ELECTRIC	39,800.00 kWh	135,798 KBtu	1.546 KBtu/SqFt	\$6,335.64	\$0.159 /kWh	\$0.072 /SqFt
NATURALGAS	1,335.00 CCF	137,505 KBtu	1.566 KBtu/SqFt	\$1,611.01	\$1.207 /CCF	\$0.018 /SqFt
SEWER	84.00 CCF			\$575.53	\$6.852 /CCF	\$0.007 /SqFt
WATER	680.00 CCF			\$2,712.41	\$3.989 /CCF	\$0.031 /SqFt
Totals:		273,303 KBtu	3.112 KBtu/SqFt	\$11,234.59		

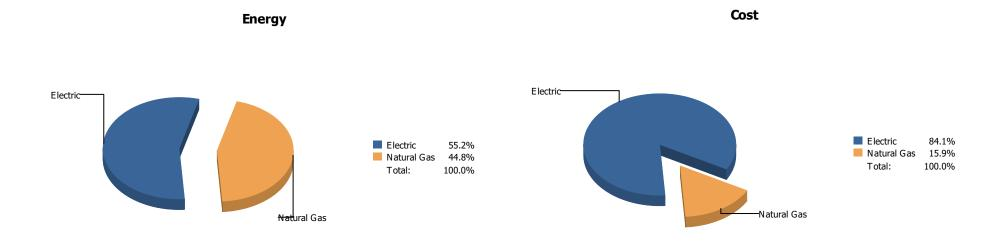
1/5/2023 11:34:00AM Page 75 of 105






Commodity	Common Use	Energy Use	Energy Use / Area	Total Cost	Cost / Unit	Cost / Area
Place: [POLK] POLK	159 [BUILDING]					
Area: 67,321 SqFt						
Billing Period: Nov 2022						
ELECTRIC	28,240.00 kWh	96,355 KBtu	1.431 KBtu/SqFt	\$5,167.33	\$0.183 /kWh	\$0.077 /SqFt
NATURALGAS	1,158.00 CCF	119,274 KBtu	1.772 KBtu/SqFt	\$1,455.69	\$1.257 /CCF	\$0.022 /SqFt
SEWER	149.00 CCF			\$640.49	\$4.299 /CCF	\$0.010 /SqFt
WATER	143.00 CCF			\$636.75	\$4.453 /CCF	\$0.009 /SqFt
Totals:		215,629 KBtu	3.203 KBtu/SqFt	\$7,900.26		

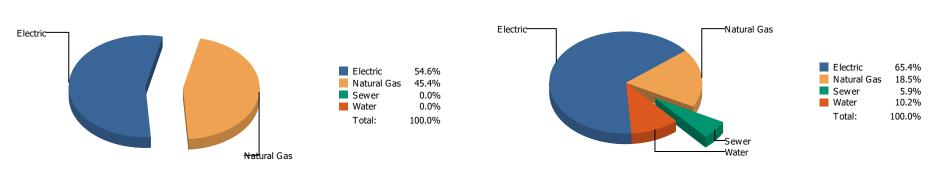
1/5/2023 11:34:00AM Page 76 of 105



Commodity	Common Use	Energy Use	Energy Use / Area	Total Cost	Cost / Unit	Cost / Area
Place: [POWELL_2] POWEL	L	175 [BUILDING]				
Area: 79,770 SqFt						
Billing Period: Nov 2022						
ELECTRIC	39,360.00 kWh	134,296 KBtu	1.684 KBtu/SqFt	\$6,134.65	\$0.156 /kWh	\$0.077 /SqFt
NATURALGAS	1,060.00 CCF	109,180 KBtu	1.369 KBtu/SqFt	\$1,157.53	\$1.092 /CCF	\$0.015 /SqFt
Totals:		243,476 KBtu	3.052 KBtu/SqFt	\$7,292.18		

1/5/2023 11:34:00AM Page 77 of 105

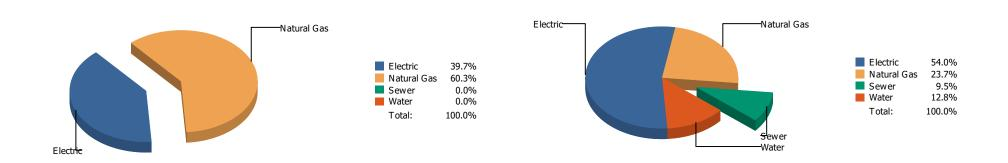




Commodity	Common Use	Energy Use	Energy Use / Area	Total Cost	Cost / Unit	Cost / Area
Place: [PROFESSIONAL-DEV]	EPISD PROF DEVELOPMENT CE	ENTER931 [BUILDING	G]			
Area: 18,400 SqFt						
Billing Period: Nov 2022						
ELECTRIC	8,000.00 kWh	27,296 KBtu	1.483 KBtu/SqFt	\$1,450.01	\$0.181 /kWh	\$0.079 /SqFt
NATURALGAS	220.00 CCF	22,660 KBtu	1.232 KBtu/SqFt	\$409.54	\$1.862 /CCF	\$0.022 /SqFt
SEWER	14.00 CCF			\$131.75	\$9.411 /CCF	\$0.007 /SqFt
WATER	38.00 CCF			\$226.98	\$5.973 /CCF	\$0.012 /SqFt
Totals:		49,956 KBtu	2.715 KBtu/SqFt	\$2,218.28		

1/5/2023 11:34:00AM Page 78 of 105

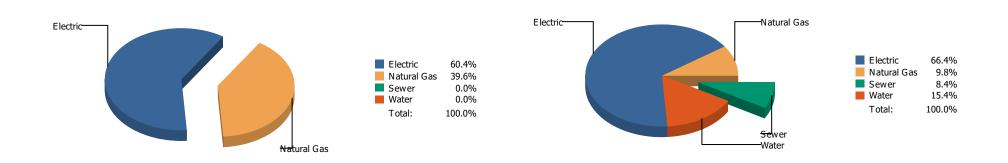




Commodity	Common Use	Energy Use	Energy Use / Area	Total Cost	Cost / Unit	Cost / Area
Place: [PUTNAM] PUTNAM	135 [BUILDING]					
Area: 61,978 SqFt						
Billing Period: Nov 2022						
ELECTRIC	17,628.00 kWh	60,147 KBtu	0.970 KBtu/SqFt	\$2,777.88	\$0.158 /kWh	\$0.045 /SqFt
NATURALGAS	886.00 CCF	91,258 KBtu	1.472 KBtu/SqFt	\$1,216.15	\$1.373 /CCF	\$0.020 /SqFt
SEWER	90.00 CCF			\$488.44	\$5.427 /CCF	\$0.008 /SqFt
WATER	157.00 CCF			\$659.08	\$4.198 /CCF	\$0.011 /SqFt
Totals:		151,405 KBtu	2.443 KBtu/SqFt	\$5,141.55		

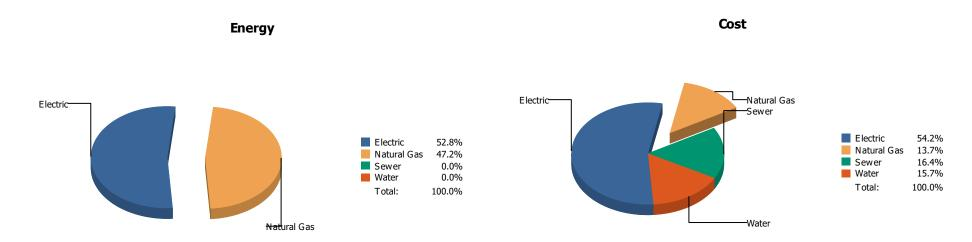
1/5/2023 11:34:00AM Page 79 of 105





Commodity	Common Use	Energy Use	Energy Use / Area	Total Cost	Cost / Unit	Cost / Area
Place: [RICHARDS] RICHAR	RDSON [BUILDING]					
Area: 115,872 SqFt						
Billing Period: Nov 2022						
ELECTRIC	52,500.00 kWh	179,130 KBtu	1.546 KBtu/SqFt	\$8,304.76	\$0.158 /kWh	\$0.072 /SqFt
NATURALGAS	1,140.00 CCF	117,420 KBtu	1.013 KBtu/SqFt	\$1,221.29	\$1.071 /CCF	\$0.011 /SqFt
SEWER	314.00 CCF			\$1,051.34	\$3.348 /CCF	\$0.009 /SqFt
WATER	550.00 CCF			\$1,931.42	\$3.512 /CCF	\$0.017 /SqFt
Totals:		296,550 KBtu	2.559 KBtu/SqFt	\$12,508.81		


1/5/2023 11:34:00AM Page 80 of 105



Commodity	Common Use	Energy Use	Energy Use / Area	Total Cost	Cost / Unit	Cost / Area
Place: [RIVERA] RIVERA	156 [BUILDING]					
Area: 77,562 SqFt						
Billing Period: Nov 2022						
ELECTRIC	32,564.00 kWh	111,108 KBtu	1.433 KBtu/SqFt	\$5,071.03	\$0.156 /kWh	\$0.065 /SqFt
NATURALGAS	965.00 CCF	99,395 KBtu	1.281 KBtu/SqFt	\$1,284.87	\$1.331 /CCF	\$0.017 /SqFt
SEWER	459.00 CCF			\$1,534.31	\$3.343 /CCF	\$0.020 /SqFt
WATER	211.00 CCF			\$1,471.96	\$6.976 /CCF	\$0.019 /SqFt
Totals:		210,503 KBtu	2.714 KBtu/SqFt	\$9,362.17		

1/5/2023 11:34:00AM Page 81 of 105

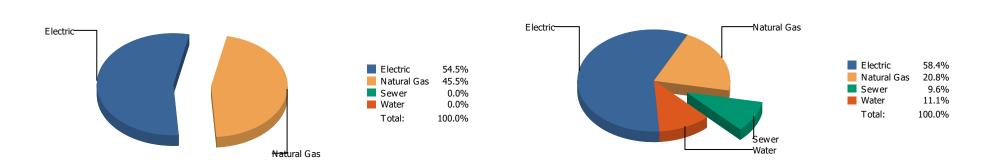




Commodity	Common Use	Energy Use	Energy Use / Area	Total Cost	Cost / Unit	Cost / Area
Place: [ROBERTS] ROBERTS	136 [BUILDING]					
Area: 81,457 SqFt						
Billing Period: Nov 2022						
ELECTRIC	5,400.00 kWh	18,425 KBtu	0.226 KBtu/SqFt	\$587.68	\$0.109 /kWh	\$0.007 /SqFt
Totals:		18,425 KBtu	0.226 KBtu/SqFt	\$587.68		

1/5/2023 11:34:00AM Page 82 of 105

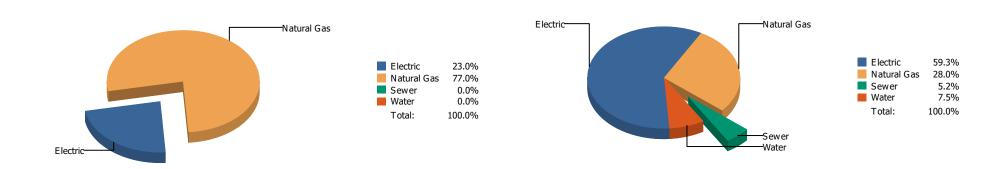




Commodity	Common Use	Energy Use	Energy Use / Area	Total Cost	Cost / Unit	Cost / Area
Place: [RUSK] RUSK	138 [BUILDING]					
Area: 67,240 SqFt						
Billing Period: Nov 2022						
ELECTRIC	15,831.00 kWh	54,015 KBtu	0.803 KBtu/SqFt	\$2,295.60	\$0.145 /kWh	\$0.034 /SqFt
NATURALGAS	438.00 CCF	45,114 KBtu	0.671 KBtu/SqFt	\$817.31	\$1.866 /CCF	\$0.012 /SqFt
SEWER	54.00 CCF			\$378.30	\$7.006 /CCF	\$0.006 /SqFt
WATER	67.00 CCF			\$437.82	\$6.535 /CCF	\$0.006 /SqFt
Totals:		99,129 KBtu	1.474 KBtu/SqFt	\$3,929.03		

1/5/2023 11:34:00AM Page 83 of 105






Commodity	Common Use	Energy Use	Energy Use / Area	Total Cost	Cost / Unit	Cost / Area
Place: [SAN-JAC] SAN JACII	NTO 139 [BUILDING	1				
Area: 29,589 SqFt						
Billing Period: Nov 2022						
ELECTRIC	6,100.00 kWh	20,813 KBtu	0.703 KBtu/SqFt	\$1,733.59	\$0.284 /kWh	\$0.059 /SqFt
NATURALGAS	678.00 CCF	69,834 KBtu	2.360 KBtu/SqFt	\$820.05	\$1.210 /CCF	\$0.028 /SqFt
SEWER	12.00 CCF			\$151.80	\$12.650 /CCF	\$0.005 /SqFt
WATER	34.00 CCF			\$220.22	\$6.477 /CCF	\$0.007 /SqFt
Totals:		90,647 KBtu	3.064 KBtu/SqFt	\$2,925.66		

1/5/2023 11:34:00AM Page 84 of 105

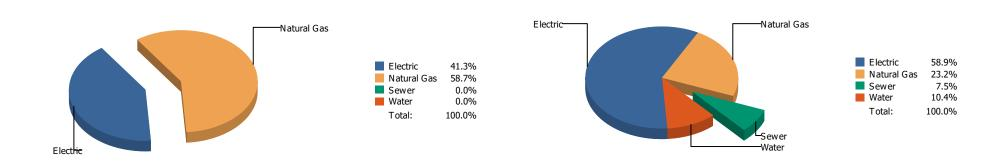




Commodity	Common Use	Energy Use	Energy Use / Area	Total Cost	Cost / Unit	Cost / Area
Place: [SCHUSTER] SCHUST	TER 140 [BUILDING]	]				
Area: 34,371 SqFt						
Billing Period: Nov 2022						
ELECTRIC	80.00 kWh	273 KBtu	0.008 KBtu/SqFt	\$258.60	\$3.233 /kWh	\$0.007 /SqFt
Totals:		273 KBtu	0.008 KBtu/SqFt	\$258.60		

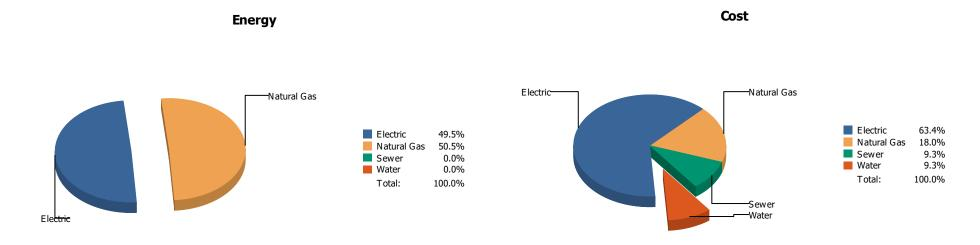
1/5/2023 11:34:00AM Page 85 of 105





Commodity	Common Use	Energy Use	Energy Use / Area	Total Cost	Cost / Unit	Cost / Area
Place: [STANTON] STANTON	141 [BUILDING]					
Area: 75,957 SqFt						
Billing Period: Nov 2022						
ELECTRIC	18,660.00 kWh	63,668 KBtu	0.838 KBtu/SqFt	\$3,064.05	\$0.164 /kWh	\$0.040 /SqFt
NATURALGAS	878.00 CCF	90,434 KBtu	1.191 KBtu/SqFt	\$1,208.28	\$1.376 /CCF	\$0.016 /SqFt
SEWER	69.00 CCF			\$390.62	\$5.661 /CCF	\$0.005 /SqFt
WATER	117.00 CCF			\$543.31	\$4.644 /CCF	\$0.007 /SqFt
Totals:		154,102 KBtu	2.029 KBtu/SqFt	\$5,206.26		


1/5/2023 11:34:00AM Page 86 of 105



Commodity	Common Use	Energy Use	Energy Use / Area	Total Cost	Cost / Unit	Cost / Area
Place: [SUNRISEMOUNT]	SUNRISE MOUNTAIN ELEMENT	FARY 150 [BUILDING]				
Area: 78,368 SqFt						
Billing Period: Nov 2022						
ELECTRIC	24,990.00 kWh	85,266 KBtu	1.088 KBtu/SqFt	\$3,404.31	\$0.136 /kWh	\$0.043 /SqFt
NATURALGAS	844.00 CCF	86,932 KBtu	1.109 KBtu/SqFt	\$966.75	\$1.145 /CCF	\$0.012 /SqFt
SEWER	53.00 CCF			\$498.34	\$9.403 /CCF	\$0.006 /SqFt
WATER	49.00 CCF			\$497.78	\$10.159 /CCF	\$0.006 /SqFt
Totals:		172,198 KBtu	2.197 KBtu/SqFt	\$5,367.18		

1/5/2023 11:34:00AM Page 87 of 105

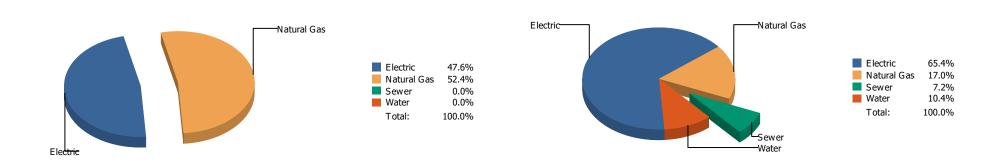




Commodity	Common Use	Energy Use	Energy Use / Area	Total Cost	Cost / Unit	Cost / Area
Place: [SUNSET-HIGH_1]	TECHNOLOGY SERVICES [BU	JILDING]				
Area: 33,263 SqFt						
Billing Period: Nov 2022						
ELECTRIC	17,760.00 kWh	60,597 KBtu	1.822 KBtu/SqFt	\$2,406.01	\$0.135 /kWh	\$0.072 /SqFt
NATURALGAS	288.00 CCF	29,664 KBtu	0.892 KBtu/SqFt	\$470.90	\$1.635 /CCF	\$0.014 /SqFt
SEWER	34.00 CCF			\$206.58	\$6.076 /CCF	\$0.006 /SqFt
WATER	33.00 CCF			\$217.60	\$6.594 /CCF	\$0.007 /SqFt
Totals:		90,261 KBtu	2.714 KBtu/SqFt	\$3,301.09		

1/5/2023 11:34:00AM Page 88 of 105

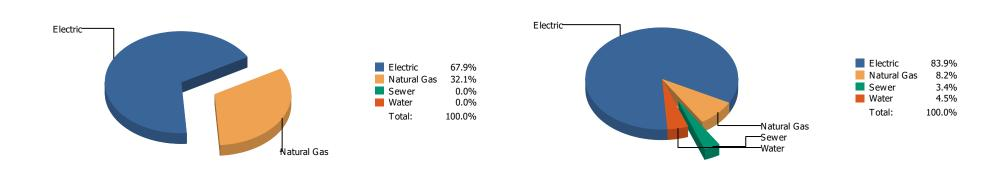




Commodity	Common Use	Energy Use	Energy Use / Area	Total Cost	Cost / Unit	Cost / Area
Place: [TIPPENELEMENTARY	TIPPIN ELEMENTARY	168 [BUILDING]				
Area: 88,360 SqFt						
Billing Period: Nov 2022						
ELECTRIC	55,200.00 kWh	188,342 KBtu	2.132 KBtu/SqFt	\$7,708.67	\$0.140 /kWh	\$0.087 /SqFt
NATURALGAS	2,016.00 CCF	207,648 KBtu	2.350 KBtu/SqFt	\$2,001.93	\$0.993 /CCF	\$0.023 /SqFt
SEWER	234.00 CCF			\$852.14	\$3.642 /CCF	\$0.010 /SqFt
WATER	217.00 CCF			\$1,221.91	\$5.631 /CCF	\$0.014 /SqFt
Totals:		395,990 KBtu	4.482 KBtu/SqFt	\$11,784.65		

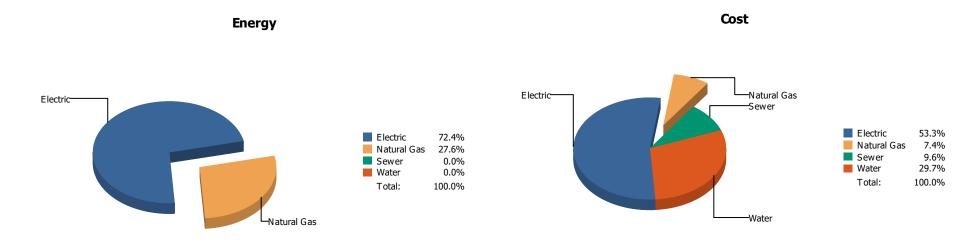
1/5/2023 11:34:00AM Page 89 of 105





Commodity	Common Use	Energy Use	Energy Use / Area	Total Cost	Cost / Unit	Cost / Area
Place: [TOMLEA_2] TOM LEA	A 178 [BUILDING]					
Area: 88,828 SqFt						
Billing Period: Nov 2022						
ELECTRIC	67,440.00 kWh	230,105 KBtu	2.590 KBtu/SqFt	\$11,789.19	\$0.175 /kWh	\$0.133 /SqFt
NATURALGAS	1,058.00 CCF	108,974 KBtu	1.227 KBtu/SqFt	\$1,149.33	\$1.086 /CCF	\$0.013 /SqFt
SEWER	84.00 CCF			\$478.64	\$5.698 /CCF	\$0.005 /SqFt
WATER	115.00 CCF			\$631.06	\$5.487 /CCF	\$0.007 /SqFt
Totals:		339,079 KBtu	3.817 KBtu/SqFt	\$14,048.22		

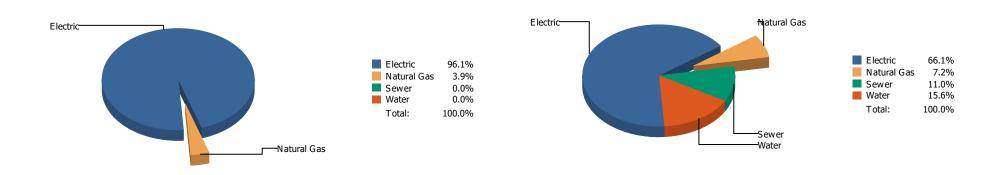
1/5/2023 11:34:00AM Page 90 of 105



Commodity	Common Use	Energy Use	Energy Use / Area	Total Cost	Cost / Unit	Cost / Area
Place: [TORRES] TORRES	158 [BUILDING]					
Area: 59,142 SqFt						
Billing Period: Nov 2022						
ELECTRIC	36,880.00 kWh	125,835 KBtu	2.128 KBtu/SqFt	\$5,021.37	\$0.136 /kWh	\$0.085 /SqFt
NATURALGAS	465.00 CCF	47,895 KBtu	0.810 KBtu/SqFt	\$694.96	\$1.495 /CCF	\$0.012 /SqFt
SEWER	31.00 CCF			\$907.31	\$29.268 /CCF	\$0.015 /SqFt
WATER	491.00 CCF			\$2,794.15	\$5.691 /CCF	\$0.047 /SqFt
Totals:		173,730 KBtu	2.937 KBtu/SqFt	\$9,417.79		

1/5/2023 11:34:00AM Page 91 of 105

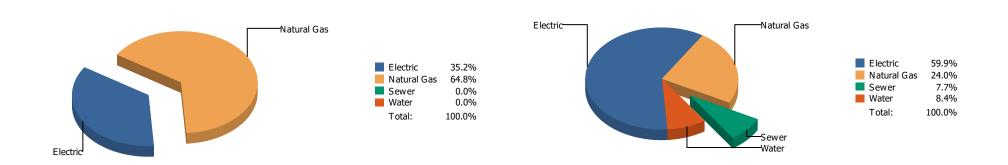




Commodity	Common Use	Energy Use	Energy Use / Area	Total Cost	Cost / Unit	Cost / Area
Place: [TRAVIS] TRAVIS	143 [BUILDING]					
Area: 78,925 SqFt						
Billing Period: Nov 2022						
ELECTRIC	15,602.00 kWh	53,234 KBtu	0.674 KBtu/SqFt	\$2,099.49	\$0.135 /kWh	\$0.027 /SqFt
NATURALGAS	21.00 CCF	2,163 KBtu	0.027 KBtu/SqFt	\$229.49	\$10.928 /CCF	\$0.003 /SqFt
SEWER	52.00 CCF			\$348.29	\$6.698 /CCF	\$0.004 /SqFt
WATER	102.00 CCF			\$496.68	\$4.869 /CCF	\$0.006 /SqFt
Totals:		55,397 KBtu	0.702 KBtu/SqFt	\$3,173.95		


1/5/2023 11:34:00AM Page 92 of 105

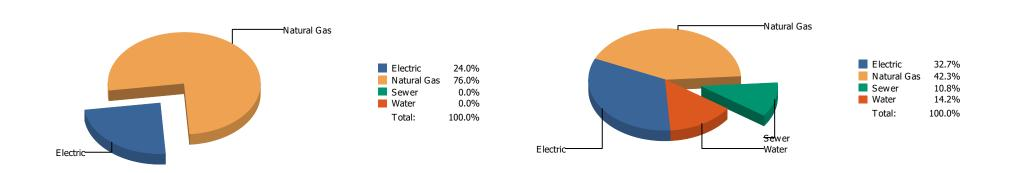




Commodity	Common Use	Energy Use	Energy Use / Area	Total Cost	Cost / Unit	Cost / Area
Place: [VILAS] VILAS	144 [BUILDING]					
Area: 66,992 SqFt						
Billing Period: Nov 2022						
ELECTRIC	26,369.00 kWh	89,971 KBtu	1.343 KBtu/SqFt	\$5,157.03	\$0.196 /kWh	\$0.077 /SqFt
NATURALGAS	1,605.00 CCF	165,315 KBtu	2.468 KBtu/SqFt	\$2,065.96	\$1.287 /CCF	\$0.031 /SqFt
SEWER	71.00 CCF			\$664.47	\$9.359 /CCF	\$0.010 /SqFt
WATER	77.00 CCF			\$726.30	\$9.432 /CCF	\$0.011 /SqFt
Totals:		255,286 KBtu	3.811 KBtu/SqFt	\$8,613.76		

1/5/2023 11:34:00AM Page 93 of 105

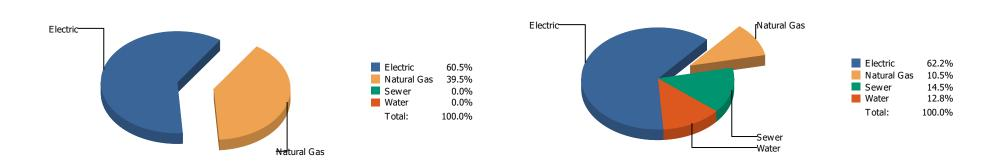




Commodity	Common Use	Energy Use	Energy Use / Area	Total Cost	Cost / Unit	Cost / Area
Place: [WAINWRIG] WAII	NWRIGHT 145 [BU	ILDING]				
Area: 38,227 SqFt						
Billing Period: Nov 2022						
ELECTRIC	6,247.00 kWh	21,315 KBtu	0.558 KBtu/SqFt	\$783.25	\$0.125 /kWh	\$0.020 /SqFt
NATURALGAS	657.00 CCF	67,671 KBtu	1.770 KBtu/SqFt	\$1,012.07	\$1.540 /CCF	\$0.026 /SqFt
SEWER	6.00 CCF			\$258.78	\$43.130 /CCF	\$0.007 /SqFt
WATER	30.00 CCF			\$340.88	\$11.363 /CCF	\$0.009 /SqFt
Totals:		88,986 KBtu	2.328 KBtu/SqFt	\$2,394.98		

1/5/2023 11:34:00AM Page 94 of 105






Commodity	Common Use	Energy Use	Energy Use / Area	Total Cost	Cost / Unit	Cost / Area
Place: [WALLY-HARTLEY-PK	(-8] WALLY HARTLEY PK-8 042	[BUILDING]				
Area: 131,497 SqFt						
Billing Period: Nov 2022						
ELECTRIC	75,113.00 kWh	256,286 KBtu	1.949 KBtu/SqFt	\$10,625.73	\$0.141 /kWh	\$0.081 /SqFt
NATURALGAS	1,622.00 CCF	167,066 KBtu	1.270 KBtu/SqFt	\$1,790.39	\$1.104 /CCF	\$0.014 /SqFt
SEWER	719.00 CCF			\$2,474.85	\$3.442 /CCF	\$0.019 /SqFt
WATER	579.00 CCF			\$2,184.73	\$3.773 /CCF	\$0.017 /SqFt
Totals:		423,352 KBtu	3.219 KBtu/SqFt	\$17,075.70		

1/5/2023 11:34:00AM Page 95 of 105

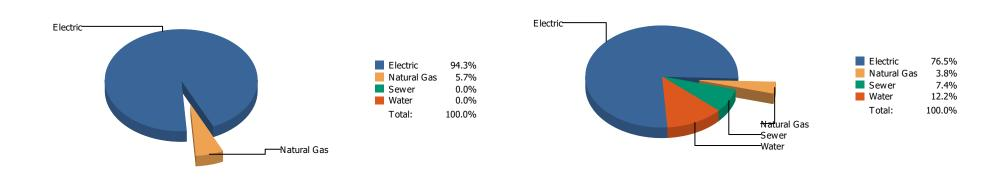




Commodity	Common Use	Energy Use	Energy Use / Area	Total Cost	Cost / Unit	Cost / Area
Place: [WESTSIDE]	WESTSIDE TRANSPORTATION	951 [BUILDING]				
Area: 4,040 SqFt						
Billing Period: Nov 20	22					
ELECTRIC	1,731.00 kWh	5,906 KBtu	1.462 KBtu/SqFt	\$274.91	\$0.159 /kWh	\$0.068 /SqFt
Totals:		5,906 KBtu	1.462 KBtu/SqFt	\$274.91		

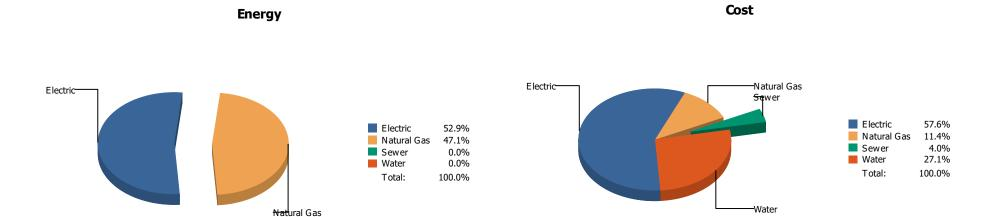
1/5/2023 11:34:00AM Page 96 of 105





Commodity	Common Use	Energy Use	Energy Use / Area	Total Cost	Cost / Unit	Cost / Area
Place: [W-HILLS] WESTERN	HILLS 146 [BUILDIN	NG]				
Area: 77,753 SqFt						
Billing Period: Nov 2022						
ELECTRIC	30,840.00 kWh	105,226 KBtu	1.353 KBtu/SqFt	\$5,348.01	\$0.173 /kWh	\$0.069 /SqFt
NATURALGAS	62.00 CCF	6,386 KBtu	0.082 KBtu/SqFt	\$266.61	\$4.300 /CCF	\$0.003 /SqFt
SEWER	41.00 CCF			\$517.15	\$12.613 /CCF	\$0.007 /SqFt
WATER	170.00 CCF			\$855.92	\$5.035 /CCF	\$0.011 /SqFt
Totals:		111,612 KBtu	1.435 KBtu/SqFt	\$6,987.69		

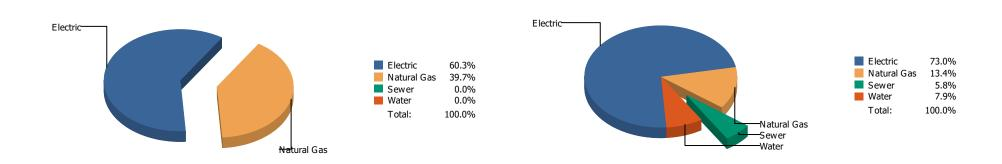
1/5/2023 11:34:00AM Page 97 of 105



Commodity	Common Use	Energy Use	Energy Use / Area	Total Cost	Cost / Unit	Cost / Area
Place: [WHITAKER] WHIT	AKER 153 [BU]	ILDING]				
Area: 89,458 SqFt						
Billing Period: Nov 2022						
ELECTRIC	43,200.00 kWh	147,398 KBtu	1.648 KBtu/SqFt	\$6,811.84	\$0.158 /kWh	\$0.076 /SqFt
NATURALGAS	1,274.00 CCF	131,222 KBtu	1.467 KBtu/SqFt	\$1,346.55	\$1.057 /CCF	\$0.015 /SqFt
SEWER	33.00 CCF			\$473.57	\$14.351 /CCF	\$0.005 /SqFt
WATER	794.00 CCF			\$3,201.27	\$4.032 /CCF	\$0.036 /SqFt
Totals:		278,620 KBtu	3.115 KBtu/SqFt	\$11,833.23		

1/5/2023 11:34:00AM Page 98 of 105

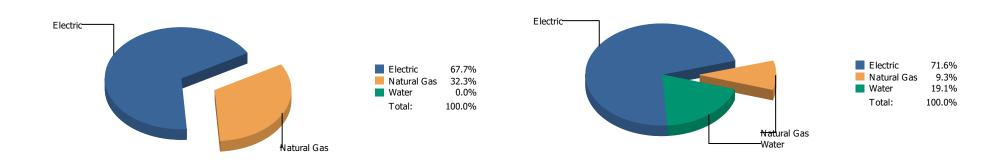




Commodity	Common Use	Energy Use	Energy Use / Area	Total Cost	Cost / Unit	Cost / Area
Place: [WHITE] ZACH WHI	TE ELEMENTARY NEW-1997	[BUILDING]				
Area: 92,458 SqFt						
Billing Period: Nov 2022						
ELECTRIC	30,000.00 kWh	102,360 KBtu	1.107 KBtu/SqFt	\$5,516.89	\$0.184 /kWh	\$0.060 /SqFt
NATURALGAS	655.00 CCF	67,465 KBtu	0.730 KBtu/SqFt	\$1,011.49	\$1.544 /CCF	\$0.011 /SqFt
SEWER	77.00 CCF			\$435.57	\$5.657 /CCF	\$0.005 /SqFt
WATER	102.00 CCF			\$597.19	\$5.855 /CCF	\$0.006 /SqFt
Totals:		169,825 KBtu	1.837 KBtu/SqFt	\$7,561.14		

1/5/2023 11:34:00AM Page 99 of 105





Commodity	Common Use	Energy Use	Energy Use / Area	Total Cost	Cost / Unit	Cost / Area
DI FINITOGO MITOGO						
Place: [WIGGS] WIGGS	052 [BUILDING]					
Area: 110,689 SqFt						
Billing Period: Nov 2022						
ELECTRIC	28,120.00 kWh	95,945 KBtu	0.867 KBtu/SqFt	\$4,726.65	\$0.168 /kWh	\$0.043 /SqFt
NATURALGAS	445.00 CCF	45,835 KBtu	0.414 KBtu/SqFt	\$613.15	\$1.378 /CCF	\$0.006 /SqFt
WATER	261.00 CCF			\$1,259.13	\$4.824 /CCF	\$0.011 /SqFt
Totals:		141,780 KBtu	1.281 KBtu/SqFt	\$6,598.93		


1/5/2023 11:34:00AM Page 100 of 105

Total:

<del>Sew</del>er

-Water

100.0%



E lectric-

100.0%


Total:

Electric

Commodity	Common Use	Energy Use	Energy Use / Area	Total Cost	Cost / Unit	Cost / Area
Place: [YOUNG/WOMENS	6/ACADEMY/1] YOUNG WOME	NS ACADEMY [BUILDING]				
Area: 133,779 SqFt						
Billing Period: Nov 2022						
ELECTRIC	64,000.00 kWh	218,368 KBtu	1.632 KBtu/SqFt	\$8,565.25	\$0.134 /kWh	\$0.064 /SqFt
NATURALGAS	4,640.00 CCF	477,920 KBtu	3.572 KBtu/SqFt	\$4,319.65	\$0.931 /CCF	\$0.032 /SqFt
SEWER	106.00 CCF			\$679.00	\$6.406 /CCF	\$0.005 /SqFt
WATER	653.00 CCF			\$3,511.50	\$5.377 /CCF	\$0.026 /SqFt
Totals:		696,288 KBtu	5.205 KBtu/SqFt	\$17,075.40		

1/5/2023 11:34:00AM Page 101 of 105

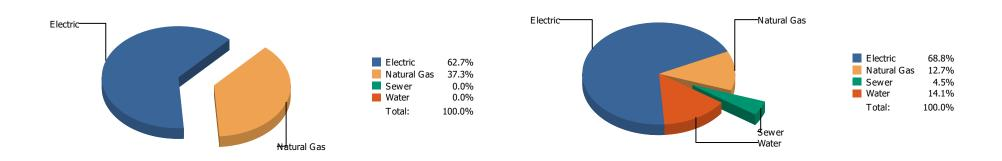
Natural Gas



Commodity	Common Use	Energy Use	Energy Use / Area	Total Cost	Cost / Unit	Cost / Area
Place: [ZANEGREYWARE	HOUSE] ZANE GREY WAREHO	USE [BUILDING]				
Area: 0 SqFt						
Billing Period: Nov 2022						
ELECTRIC	1,858.00 kWh	6,339 KBtu		\$388.58	\$0.209 /kWh	
NATURALGAS	0.00 CCF	0 KBtu		\$210.50	\$0.000 /CCF	
Totals:		6,339 KBtu		\$599.08		

1/5/2023 11:34:00AM Page 102 of 105





Commodity	Common Use	Energy Use	Energy Use / Area	Total Cost	Cost / Unit	Cost / Area
Place: [ZAVALA] ZAVALA	148 [BUILDING]					
Area: 53,356 SqFt						
Billing Period: Nov 2022						
ELECTRIC	16,817.00 kWh	57,380 KBtu	1.075 KBtu/SqFt	\$3,142.09	\$0.187 /kWh	\$0.059 /SqFt
NATURALGAS	331.00 CCF	34,093 KBtu	0.639 KBtu/SqFt	\$578.35	\$1.747 /CCF	\$0.011 /SqFt
SEWER	34.00 CCF			\$206.58	\$6.076 /CCF	\$0.004 /SqFt
WATER	114.00 CCF			\$642.59	\$5.637 /CCF	\$0.012 /SqFt
Totals:		91,473 KBtu	1.714 KBtu/SqFt	\$4,569.61		

1/5/2023 11:34:00AM Page 103 of 105

Requested by: eagarci2

Client version: Report version: 9

Filters: Meters in Building Name: Not one of ZACH WHITE MODULAR SCHOOL 147|START SCHOOL EARLY 1 DAY VALUE|STADIUM RATE CHANGES|SKY PARK IB1|S

KY PARK I 200¦SKY PARK¦ROOSEVELT 137¦REMCON COTTAGES¦PARKDALE COTTAGES 957¦NORTHEAST BOOK DEPOSITORY 814¦NEW

COMPUTERS SINCE JUNE 1990¦Lighting¦HERCULES COTTAGES 141A¦CANYON HILLS PORTABLES¦Butterfield Trail Warehouse|BRANON COTTAGES 955

|BLUE FLAME BLDG.|BARCELONA COTTAGES|ALL REFUNDS AND REBATES; ; Bill is Void Equals 0; Account is Active Equals 1; Bill is from External Vendor Equals 1; ;

Billing Period Equals Nov 2022

Record count: 0

1/5/2023 11:34:00AM Page 105 of 105